

Oregon Department of Revenue 955 Center Street NE Salem OR 97301-2555

# Oregon Combined Payroll Tax Report

2017

Oregon Department of Revenue Oregon Employment Department

**Oregon Department of Consumer & Business Services** 

## Forms and instructions for Oregon employers

- Oregon Annual Withholding Tax Reconciliation Report (Form OR-WR)
- Order Form
- Business Change in Status Form
- Business Contact Change Form

2017 Oregon Combined Payroll Tax Payment Coupons (Form OR-OTC ) are not in this booklet. They are mailed separately.

#### How to ensure that your report is processed on time

- ✓ File electronically. See page 8 for details.
- ✓ Do you use a tax preparer? If so, they may need this booklet to file your reports.
- ✓ Double-check your math.
- ✓ When sending a payment by check, you must include Form OR-OTC.
- ✓ If you have no payroll or subject hours worked during a quarter, enter a "0" in the boxes on lines 1, 5, 9, and 11 of Form OQ for each tax program to which you are subject.

### **Contact Information**

#### State withholding, TriMet, LTD taxes

#### **Oregon Department of Revenue (DOR)**

Salem:	503-945-8100 or 1-800-356-4222
	503-945-8617 or 1-800-886-7204
Fax:	503-945-8772
Email:	payroll.help.dor@oregon.gov
Mail:	Oregon Department of Revenue
iviali.	955 Center Street NE
	Salem OR 97301-2555
	Sulein OK 77001 2000

#### Internet: www.oregon.gov/dor/bus

- Sign up for "Payroll Tax News"
- Payroll tax basics
- Oregon transit payroll taxes for employers, including transit rates
- Withholding tables & formula

#### **TriMet Boundaries**

Phone:	TriMet, 503-962-6466 or
	DOR, 503-945-8100
-	

Internet: www.trimet.org/taxinfo

#### Lane Transit District (LTD) Boundaries

Phone: LTD, 541-682-6100 or DOR, 503-945-8100 Internet: www.ltd.org/payroll-selfemployment-tax-information

#### Reporting forms:

Oregon Quarterly Tax Report (Form OQ) Oregon Schedule B State Withholding Tax (Schedule B) Employee Detail Report (Form 132) Oregon Annual Withholding Tax Reconciliation Report (Form OR-WR) Business Change in Status Form Business Contact Change Form

#### Payments for all tax programs

#### **Order Form OR-OTCs:**

Salem: 503-945-8100 or 503-378-4988 Internet: www.oregon.gov/employ/businesses/tax

Oregon Combined Payroll Tax Payment Coupons (Form OR-OTC) are mailed separately to employers. You must include one with each payment. You don't need to send Form OR-OTC if you use Revenue Online.

#### **Revenue Online (ROL)**

#### Internet: www.oregon.gov/dor

EFT is being replaced by ROL. ROL provides convenient, secure access to tools for paying and managing your tax account.

#### Workers' Benefit Fund (WBF) assessment

## Oregon Department of Consumer & Business Services (DCBS)

Assessment questions:		
Salem:	503-378-2372	
Fax:	503-378-3134	
Email:	wbfassess.fabs@oregon.gov	
Mail:	WC Assessments Unit	
	DCBS/CSD/Financial Services	
	PO Box 14480	
	Salem OR 97309-0405	
Internet:	www.oregon.gov/dcbs/pages/wbf.aspx	
	• What is the Workers' Benefit Fund?	
	Determining WBF hours worked	
	• Calculating the WBF assessment	
Subjectivity q	iestions:	
Salem:	503-947-7815 or 1-888-877-5670	
Email:	wcd.employerinfo@oregon.gov	

#### Reporting forms:

Oregon Quarterly Tax Report (Form OQ) Business Change in Status Form Business Contact Change Form

#### State Unemployment Insurance tax

#### **Oregon Employment Department (OED)**

Salem:	503-947-1488
TTY users:	711
Fax:	503-947-1700
OTTER:	503-947-1544
Email:	oed_taxinfo_user@oregon.gov
Mail:	Tax Section
	Employment Department
	875 Union St NE
	Salem OR 97311-0030
Internet:	www.oregon.gov/employ/businesses/tax
	Electronic reporting
	<ul> <li>Order or download forms</li> </ul>

• UI account information

#### Reporting forms:

Oregon Quarterly Tax Report (Form OQ) Employee Detail Report (Form 132) Order form (paper report forms) Business Change in Status Form Business Contact Change Form

#### Employer new hire reporting program

#### **Oregon Department of Justice**

Salem:	503-378-2868 or 1-866-907-2857
Fax:	503-378-2863 or 503-378-2864 1-877-877-7415 or 1-877-877-7416
Email:	emplnewhire.help@doj.state.or.us
Mail:	Department of Justice Division of Child Support Employer New Hire Reporting Program 4600 25th Ave NE, Suite 180 Salem OR 97301

Internet: www.oregonchildsupport.gov

Oregon Employer Services Portal: employerportal.oregonchildsupport.gov

All Oregon employers must report new and rehired employees to the Oregon Department of Justice's Division of Child Support no later than 20 days from their hire date.

#### Online resources

#### www.wcd.oregon.gov

- Do I need Workers' Compensation (WC) insurance?
- Employer incentives to hire an injured worker
- Insurers authorized to write Oregon WC policies

#### sos.oregon.gov/business

- *Starting a Business*
- Employer's Guide for Doing Business in Oregon
- Electronic Business Registration forms
- Electronic Business Update Registration forms

#### www.irs.gov/businesses

- Contracting payroll service
- Acquiring a Federal Employer Identification Number (FEIN)
- Federal payroll tax forms

#### www.oregon.gov/boli

• Technical assistance for employers

#### www.oregon.gov/boli/whd

- Minimum wage
- Overtime

### Table of Contents

Contact Information	2
Tips for Successful Reporting	
Filing Due Dates for Quarterly Reports; Where to File and Pay	
New Information; Important Information	
Required Forms; Amended Forms; Other Forms	
Filing the Combined Quarterly Tax Report	
Payment Instructions	
Guidelines for Oregon Withholding Payment Due Dates; Penalties	
Interest; Credits	
Oregon Quarterly Tax Report (Form OQ) Instructions	
Employee Detail Report (Form 132) Instructions	
Oregon Schedule B State Withholding Instructions	
Unemployment Insurance Tax Information	16
Withholding Tax Information	
Withholding Tax Information Transit District Excise Tax Information	
Workers' Benefit Fund Assessment Information	

## **Tips for Successful Reporting**

When you report all required information correctly, you can avoid delays in the processing of your forms. Delays may result in penalties, interest charges, and other fees you may be required to pay if you don't report accurately and on time. If you use a payroll service, remember you are ultimately responsible for providing accurate and timely reporting and payments.

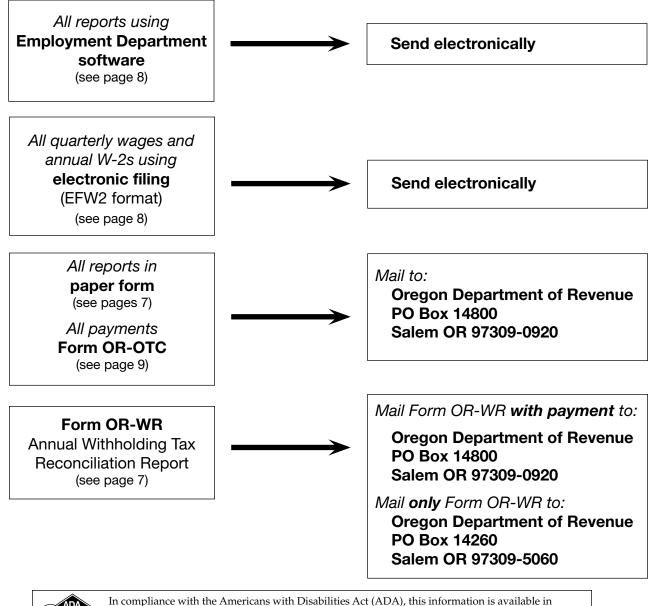
#### How to avoid common problems

- Use the correct Oregon Business Identification Number (BIN).
- Put the BIN and quarter/year on each report form in the appropriate box.
- Use the correct tax and assessment rates.
- If using non-prefilled forms, make sure to include name and address.
- Keep copies of Form OQ, Schedule B, Form 132, and Form OR-OTC for your records.
- Report whole hours on Form OQ (WBF assessment) and on Form 132.
- Reduce calculation errors and other mistakes by filing your report electronically. See Filing Options on page 8.

Filing Due Dates for Quarterly Reports		
Quarter Quarter Ending Date Report		Report Due Date
1st — Jan-Feb-Mar	March 31, 2017	April 30, 2017
2nd — Apr-May-Jun	June 30, 2017	July 31, 2017
3rd — Jul–Aug–Sep	September 30, 2017	October 31, 2017
4th — Oct–Nov–Dec December 31, 2017 January 31, 2018		January 31, 2018

If the due date is on a weekend or holiday, the report is due the next business day.

## Where to File and Pay



In compliance with the Americans with Disabilities Act (ADA), this information is available in alternative formats by calling the **Oregon Department of Revenue**, 503-378-4988, or 1-800-356-4222 (toll free from an Oregon prefix) or the **Oregon Employment Department**, 503-947-1488.

#### Tax rates

- The Workers' Benefit Fund (WBF) assessment rate is **0.028**.
- The taxable wage base for Unemployment Insurance (UI) is **\$38,400**.
- Tri-County Metropolitan Transportation District (TriMet) tax rate is **0.007437**.
- Lane Transit District (LTD) tax rate is 0.0072.

#### **Required reporting**

On Form 132, there's a new column to be used by employers subject to UI. The new column six is to report Oregon withholding tax.

#### **Employers of Oregon nonresidents**

You must withhold Oregon income tax from all wages earned by nonresident employees for their services performed in Oregon, unless their Oregon earnings for the year will be less than the standard deduction amount for their filing status. The Oregon standard deduction amounts for tax year 2017 are:

Single, married or RDP* filing separately	\$2,175
Head of household	\$3,500
Married/RDP filing jointly	\$4,350
Qualifying widow(er)	\$4,305
*D 1 D	

\*Registered Domestic Partner

Nonresident employees with wages more than their standard deduction amount must file an Oregon nonresident income tax return. Nonresident employees with Oregon wages less than their standard deduction still may ask you to withhold tax. Usually, this is because they have additional Oregon income from other sources.

#### **Oregon Retirement Savings Plan**

Starting in mid-2017, the Oregon Retirement Savings Plan will offer a savings option for people lacking one through their employer. The plan will be simple and let workers save part of their pay into their own professionally-managed accounts. The plan will benefit small employers, who won't need to establish a company retirement program. For more information, go to www.oregon.gov/retire.

#### **Revenue Online (ROL)**

ROL, our new self-service site, is now available for combined payroll taxpayers. ROL provides convenient, secure access to tools for managing your tax account—and it's free! With ROL, you can:

- View your tax account.
- Make payments.
- View and print letters from us.
- Send us secure messages.
- Check your account balance and more!

For more information or to sign up for an account, go to www.oregon.gov/dor.

**Note:** The W-2 filing date has changed to **January 31** of each year. 1099s with information in box 7 will be due January 31.

## **Important Information**

Oregon Department of Revenue (DOR), Oregon Employment Department (OED), and Department of Consumer and Business Services (DCBS) rules may be different from each other. *Read all instructions carefully. If you have questions, contact the appropriate agency* (see page 2).

#### What is a filed return?

Only columns on Form OQ that are filled in with numerical information are considered a filed return (for example, using a 0 rather than a blank space).

You don't need to file Form 132 or Schedule B if you file a non-payroll report.

#### **Oregon identification numbers**

Your Oregon Business Identification Number (BIN) is not the same as your registry number issued by the Oregon Secretary of State's Corporation Division. **If you don't know your BIN, contact DOR** (see page 2).

The correct format for a BIN is NNNNNNN (for example, 1234567-8).

You must include your BIN at the top of all correspondence, returns, and payments that you file with DOR, OED, and DCBS.

**Important:** If the structure of your business has changed, contact DOR (see page 2).

#### Withholding tax tables and formulas

The Oregon withholding tax tables and formulas will be updated each year by December 1, with an effective date of January 1. DOR will send information through the Payroll Tax News. Contact DOR for more information (see page 2).

#### Small employers and withholding

Small employers must file quarterly with DOR using Form OQ, unless they qualify for annual reporting as an agricultural or domestic household employer under Oregon law. Contact DOR for more information (see page 2).

#### Sole corporate officer UI exclusion

Effective January 1, 2016, if you're a sole corporate officer who is also a corporate director and owns a substantial part of your corporation, you may elect out of UI coverage for yourself. You must apply to OED in writing and OED must approve the exclusion prior to it going into effect [ORS 657.044 (1)(b)].

#### W-2 informational returns

All businesses and payroll service providers must report W-2 information electronically to DOR using iWire (see page 8). The filing due date is **January 31** of each year.

#### 1099 electronic filing requirements

If your business reports Forms 1099-MISC, 1099-G, 1099-R, or W-2G, you **must submit them electronically** by March 31 of each year. 1099s with information in box 7 will be due January 31.

**You're required** to file electronically if you have 10 or more information returns. An information return is a tax document you must file to report certain business transactions to DOR and the IRS, such as 1099s. (ORS 314.360)

#### **Penalties assessed**

House Bill (HB) 2464 allows DOR to assess penalties for employers who do not file a timely information return (Form W2 or 1099) or file an incorrect or incomplete information return. DOR may assess \$50 per information return, up to an annual maximum amount of \$2,500. DOR may raise the penalty to \$250 per information return, up to an annual maximum amount of \$25,000, for employers who knowingly fail to file a timely information return or knowingly file an incomplete, false or misleading information return.

## Unemployment Insurance—Alternate base year

Individuals that file a claim for Unemployment Insurance benefits might qualify using an Alternate Base Year. To determine if they qualify, OED will send a request for information to the last known employer. The response to this notice doesn't replace Form OQ. You need to include the wages and hours for all subject employees, whether using a Regular or Alternate Base Year on your Forms OQ and 132. Contact OED for more information (see page 2).

#### Independent contractors

To be an independent contractor, workers must meet the statutory definition in ORS 670.600. This law covers DOR, OED, Construction Contractors Board, and Landscape Contractors Board.

The laws covering the WC Division of DCBS and the Bureau of Labor and Industries (BOLI) differ from ORS 670.600.

Misclassifying employees as independent contractors can be costly to an employer. For more information about independent contractors, visit **www.oregon.gov/ic**.

#### Bankruptcy

If you file for bankruptcy, you need to notify **separately** each state agency that administers the payroll taxes or assessments to which you are subject.

#### Common pay agent

Oregon law doesn't allow Oregon combined payroll taxes to be reported by a "common pay agent" as defined in IRS Section 3504.

#### Keep your records

You must keep WBF assessment-related payroll records for at least four years.

You must keep all other payroll records for at least six years after filing the required reports.

### **Required Forms**

If you file paper forms, using the forms in this booklet ensures faster and more accurate processing.

We process paper forms electronically. It's critical for successful reporting to use the correct format and color of ink.

To avoid problems:

- Use only blue or black ink.
- Use only original forms. Don't photocopy or fax your reports.
- Use **CAPITAL LETTERS ONLY** when filling out your reports.

**If you use a tax preparer**, check with them to see if they need this booklet to file your reports. Your forms can be sent directly to your tax preparer. Fill out the *Business Contact Change Form* to change the mailing address to your tax preparer's address.

Use the order form at the back of this booklet to order more reporting forms.

#### Forms needed for reporting

**Form OQ**—File this form each quarter to document how you calculate the amounts of withholding tax, UI tax, TriMet and Lane Transit District taxes, and WBF assessment you owe.

Also use it to report withholding on pension/annuity payments.

**Schedule B**—For withholding tax only. Use this form only if you must make semi-weekly or daily state income tax withholding deposits. File Schedule B with Form OQ to document withholding tax deposit amounts by deposit date.

#### NOTE:

Form OQ, Schedule B, and Form 132 are processed by OED using automated equipment. Form OR-OTC and payments are processed by DOR. To correctly apply payments, send a Form OR-OTC with every payment, including payments made with your Form OQ. Form OR-OTC is not required for payments made by EFT.

## **Form 132—Use only if you are reporting UI subject wages.** Form 132 is filed with Form OQ on a quarterly basis.

You must include:

1. Total UI subject wages

Detailed information for each employee:

- 2. Social Security number
- 3. First initial
- 4. Last name
- 5. Whole hours worked
- 6. Total UI subject wages
- 7. State withholding taxes

**Form OR-OTC**—File with each payroll tax payment to show how the amount paid is to be distributed among withholding tax, UI tax, TriMet and Lane Transit District taxes, and WBF assessment.

#### Amended forms

Use fillable amended report forms available at OEDs website (see page 2):

- Form OQ/OA–AMENDED
- Schedule B-AMENDED
- Form 132–AMENDED

**DOR:** You may make changes as far back as necessary to make corrections and report the proper amount of withholding and transit taxes. However, if that correction results in a refund, you have three years from the due date of the return, or two years from the date the tax was paid, whichever is later, to request that refund.

**OED:** You may make changes to the UI tax portion of the reports for any quarter between the first quarter three years back and the current quarter.

**DCBS:** You may make changes to the WBF assessment portion of the reports for any quarter between the first quarter three years back and the current quarter.

#### Other forms

Because we process reports and payments electronically, our systems won't pick up special instructions or notations you write on Form OQ or Form OR-OTC. Use the following forms, located in the back of this booklet, to make updates: Business Change in Status Form—Use this form to update your business information, such as: changing a business name, correcting an FEIN, selling or closing a business, no longer working in a transit district, and starting a business in a transit district.

If the structure of your business changes, you may need to complete a *Combined Employers Registration*.

*Business Contact Change Form*—Use this form to update your contact information, such as: physical, mailing, or email address; phone or fax number; and off site payroll service, accountant, or bookkeeper.

**Form OR-WR**—Required by all employers who withhold state income tax from their employees. It is filed annually by employers to reconcile the Oregon state withholding taxes reported to DOR with all Oregon W-2s and 1099s issued to your employees. If you stop doing business or no longer have employees, Form OR-WR is due 30 days after your final payroll.

## Filing the Combined Quarterly Tax Report

#### Who must file

#### You must file a Form OQ each quarter if you:

- Are registered as an active employer with DOR or OED, even if you had no payroll during the quarter. Reimbursing employers and Local Government Employers Benefit Trust Fund employers also must file Form OQ.
- Have paid workers subject to Oregon's WC law, or any paid individuals covered by WC insurance, whether or not required by law.
- Withhold on a distribution of pensions or annuities.

#### You must file Schedule B if you:

• Are required to deposit withholding taxes on a semi-weekly or a one-banking-day basis.

#### You must file Form 132 if you:

- Are an employer subject to UI law,
- Are a reimbursing employer, or
- Are a Local Government Employers Benefit Trust Fund employer.

#### When to file

See page 4 for report due dates.

#### Failure to file

If you don't file a correct, complete report, you may receive an assessment from each agency based on available information. Each agency may charge penalties and interest on the amount assessed (see pages 10-11).

#### **Filing options**

Instead of filing by paper, consider filing electronically. Electronic filing is more efficient, accurate and takes less time than paper. Check for updates on electronic filing options at: www.oregon.gov/employ/businesses/tax.

- Telephone (IVR). If you are an employer who has no payroll or subject hours to report for all programs for a particular quarter, you can file a "no-payroll/no-hours worked" report by telephone. IVR is available 24 hours a day, seven days a week. Call 503-378-3981. Confirmation numbers aren't issued. Stay on the line until you're notified at the end of the call that your report was accepted.
- Electronic wages only. Using the federal EFW2 format, larger employers can upload UI wages to a secure site. You'll need to file a paper Form OQ and Schedule B.

#### **Oregon annual filing**

- iWire—Income and Wage Information Return E-services. File Form W-2s electronically to DOR using the EFW2 format provided by the Social Security Administration. File Forms 1099-MISC, 1099-G, 1099-R, and W-2G electronically for Oregon purposes using the same file specifications used by the IRS. For more information, go to the IRS website (Publication 1220) (see page 3).
- If you file federal Form 943, you may file your Oregon withholding reports once a year using Form WA. Agricultural employers subject to UI tax, WBF assessment, or transit tax must file Form OQ in addition to Form WA. Contact DOR for more information (see page 2).
- Domestic household employers with employees doing only in-home services may file the combined payroll tax reports annually using Form OA Domestic. The forms are sent by November 15 of each year. Contact OED for more information (see page 2).

### **Payment Instructions**

#### To make sure your payment is correctly applied:

- Complete and send in Form OR-OTC with every payment when due, including payments made with your Form OQ.
- Show the amount paid to each tax program in the appropriate boxes on Form OR-OTC. Don't include credits (see page 11).
- Enter the quarter for which you are making payment.
- If amending your reports, include Form OR-OTC with payment.
- If paying more than one quarter, use a separate coupon for each quarter.
- Use current-year personalized coupons. Changes to the coupons or using the wrong coupon could result in misapplied payments.
- Payments for UI tax, WBF assessment, and transit taxes are due when reports are due.
- Payments for withholding tax are based on federal deposit schedule (see page 10).
- Don't staple or tape check to Form OR-OTC.
- Make checks payable to Oregon Department of Revenue. Send Form OR-OTC and your check to:

Oregon Department of Revenue PO Box 14800 Salem OR 97309-0920

• Keep all payment records (see page 6).

#### **Revenue Online (ROL)**

ROL is now available. ROL provides convenient, secure access to tools for managing your tax account—and it's free! With ROL, you can:

- View your tax account.
- Make payments.
- View and print letters from us.
- Send us secure messages.

• Check your account balance and more!

For more information or to sign up for an account, go to www.oregon.gov/dor.

#### Alternate withholding method

Multi-state employers with small payrolls in Oregon must deposit following the same schedule as the federal deposit schedule. Multi-state employers who find that following the federal tax deposit schedule will cause a burden may request a different method of withholding tax payments. To do this, send a letter that includes your business name, BIN, nature of the burden, your proposed withholding method, and proposed effective date of modified withholding method.

Send this information to:


Withholding Manager Department of Revenue 955 Center Street NE Salem OR 97301-2555

Continue using the federal requirements until DOR approves your request and designates the change date (ORS 316.191).

#### Federal Form 944 filers

As an employer, Oregon law requires you to file tax returns quarterly with DOR. You're also required to pay taxes using federal deposit schedules. If you're an employer instructed by the IRS to file Form 944 and deposit annually, please continue to deposit your Oregon withholding tax payment quarterly.

You will receive a penalty if you file your Oregon return quarterly and deposit your withholding tax payment annually, unless you tell us that you pay annually for the IRS. To avoid penalty, send us a copy of your IRS notification before your first DOR payment is due. Contact DOR for more information on small employers (see page 2).



### **Guidelines for Oregon Withholding Payment Due Dates**

Oregon withholding tax due dates are the same as the dates for depositing **federal** tax liability. New employers must deposit monthly until they have a lookback period\* established.

If your total FEDERA tax liability is:	•	Oregon withholding tax payments are due:		
• Less than \$2,500 for the quarter <i>Example: If your federal tax lia</i> <i>deposit quarterly.</i>		By the quarterly report due date s \$2,300 and your state income tax liability is \$1,500, you		
• \$50,000 or less in the lookback period* <i>Example: If your federal tax lia</i> <i>deposit monthly.</i>	By the 15th of the month following payroll <i>wility is \$5,000 and your state income tax liability is \$2,500, you</i>		<b>Quarter 2</b> April May June	
• More than \$50,000 in the lookback period*		posit schedule	<b>Quarter 3</b> July August	
	If the day falls on a:	Then pay taxes by:	September	
	Wednesday, Thursday, or Friday	The next Wednesday	Quarter 4	
	Saturday, Sunday, Monday, or Tuesday	The next Friday	October November December	
Example: If your federal tax liabi deposit semi-weekly.	lity is \$60,000 and your state inc	ome tax liability is \$25,000, you	* The lookback period is the	
• \$100,000 in a single pay period	Within one banking day  Within one banking day  University of the previous of			
Example: If your federal tax liabi deposit the next business day.	lity is \$120,000 and your state in	come tax liability is \$75,000, you	dar year before the calendar year that just ended.	

### **Penalties**

#### **Unemployment Insurance (UI) tax**

A late-filing penalty may be assessed if you file Form OQ or Form 132 more than 10 calendar days after the due date and received a warning or had a penalty assessed within the past 3 years. Incomplete or incorrectly formatted forms may be returned to you. You must resubmit these forms by the 10th day after the due date to avoid a penalty.

The UI tax late-filing penalty is \$7 for each employee reported, with a \$100 minimum and \$1,800 maximum penalty. If no subject wages are reportable, but you file the report late, you may be assessed a penalty up to \$100.

OED may assess a penalty if you fail to pay a tax assessment. The penalty will be 10 percent of the unpaid tax for that assessment. OED may assess a 50 percent penalty of the unpaid tax balance if the agency finds out that an employer is intentionally avoiding paying UI tax. [ORS 657.515(5)]

OED may charge an employer an additional 1 percent penalty if, as of September 1, the employer hasn't:

• Filed all UI tax reports:

—Form OQ, or —Form 132, or

• Paid all UI taxes due.

The penalty is 1 percent of the employer's previous year's taxable payroll.

Note: These penalties are in addition to interest.

Under OED law, an employer may not engage in or advise another employer to engage in activity to transfer or acquire, or attempt to transfer or acquire, a trade or business or any part of a trade or business solely or primarily for the purpose of getting a lower UI tax rate.

If an employer knowingly engages in such activity, the highest UI tax rate (currently 5.4 percent) will be assigned to that trade or business for the tax year in which the activity occurred and for the next three years. However, if the employer is already subject to the highest tax rate for the year, or if the amount of increase in the tax rate is less than 2 percent, an additional penalty tax rate of 2 percent will be added to the calculated tax rate.

Also, if any person advises an employer to engage in this activity, the adviser may be charged a civil penalty of up to \$10,000. Criminal penalties for engaging in tax avoidance schemes also may be imposed.

#### State withholding and transit taxes

- DOR charges a 5 percent late-payment penalty on any unpaid tax after the return's (Form OQ) due date.
- DOR charges an additional 20 percent penalty on any tax due as of the due date if you file Form OQ more than one month late.
- DOR may charge a 100 percent penalty on any tax due if you don't file Form OQ for 12 quarters in a row.

#### Interest

#### **Unemployment Insurance (UI) tax**

**General employers.** OED assesses interest on unpaid or late UI tax. The rate is 1.5 percent per month or fraction of a month after the payment is due.

Payments are due by the last day of the month after the quarter ends. Interest is assessed if the payment is one day late. Interest is calculated on unpaid tax only. Previously assessed interest or penalties are not included in the calculation.

**Local Government Employers Benefit Trust Fund participants.** Use the "General employers" calculation above.

**Reimbursing employers.** OED will bill these accounts for interest due on unpaid balances.

#### State withholding and transit taxes

DOR charges interest on any remaining tax left unpaid after the due date. DOR will bill for this interest, so you don't need to calculate interest due.

#### Workers' Benefit Fund (WBF) assessment

DCBS charges interest on unpaid WBF assessments. If your account is assigned for collection, you will be responsible for paying the collection fee and interest of 9 percent per year, charged on all overdue balances effective back to the original due date. If the debt is assigned to DOR or a private collection firm, a fee of up to 28 percent will be added to your debt (ORS 293.231).

#### Credits

## To apply a credit to a quarter in the same tax program:

You may use Form OQ to apply an amount that you overpaid in a previous quarter if you haven't already requested or been issued a refund. Add the credit to any prepaid amount in the correct box on Form OQ (box 6A, 6B, 6C, 6D, or 12) to reduce the balance owing.

#### To apply a credit to another tax program:

Send a written request to each agency with a credit. Include your account name, address, BIN, tax program, quarter, year, and amount of the credit. Write the tax program, quarter and year to which you want the credit applied. Attach any notices or memos you received about the credit. Don't use Form OQ to transfer credits between programs.

#### To request a refund:

Send a written request to each agency with a credit. Include your account name, address, BIN, the word "**Refund**," and the amount to refund. Attach any notices or memos you received about the credit. Don't use Form OQ to request a refund.

## **Oregon Quarterly Tax Report (Form OQ) Instructions**

#### **Employer information section**

Before you complete Form OQ, review the business name, mailing address, BIN, and FEIN to make sure they are correct. Make corrections on the *Business Change in Status Form* included at the end of this booklet.

The North American Industry Classification System (NAICS) code is assigned by OED. Coding is based on the information you gave OED. The code reflects the main activity for your company in Oregon. If you have questions about these codes, call 1-800-262-3912, ext. 7-1248 (toll-free from an Oregon prefix), or 503-947-1248.

#### Number of covered workers for Unemployment Insurance (UI)

Complete this section if you are subject to UI law. If you have questions about how to count workers, call 1-800-262-3912, ext. 7-1248 (toll-free from an Oregon prefix), or 503-947-1248.

**Monthly number of covered workers**. Include all full-time and part-time workers who worked or received pay subject to UI law during the payroll period that includes the 12th of the month. Some examples are:

- **Daily pay period**. Enter the number of workers on the daily payroll for the workday nearest the 12th of the month.
- Weekly, biweekly, or semi-monthly pay period. Enter the number of workers on the payroll for the period that includes the 12th of the month.
- Monthly pay period. Enter the number of workers on your monthly payroll.
- If there were no covered workers during any pay period, enter "0" in the appropriate boxes. Don't leave these boxes blank.

Add the numbers for the three months and place the sum in the **Total** (M1 + M2 + M3) box.

#### **OQ** columns

In each column:

• Enter the total subject wages paid for each tax program during the quarter. Total wages reported for UI and for withholding may differ depending on the subjectivity requirements for each program (see page 16, OED; page 17, DOR); and

• Enter the total tax owed to each state program. If any of the amounts are equal to or less than zero, enter "0." If you have credits, see the Credits section on page 11.

#### **Column A. Unemployment Insurance (UI)**

**Box 1. Subject wages**. This amount must be the same as line 1 (total subject wages) on Form 132. Include excess wages (see box 2).

Enter "0" if you had no UI subject wages this quarter.

**Box 2.** Excess wages. Excess wages are wages above the taxable wage base for the year, *per employee*. Yearly taxable wage bases are:

2017 =	\$38,400	2014 =	\$35,000
2016 =	\$36,900	2013 =	\$34,100
2015 =	\$35,700	2012 =	\$33,000

Reimbursing employers and Local Government Employers Benefit Trust Fund participants, leave this box blank.

Box 3. Taxable wages. Enter box 1A minus box 2A.

Reimbursing employers, leave this box blank.

**Box 4**. **Tax rate**. Use your current year's UI tax rate. If you are subject to UI tax and no rate is printed, look up the rate at OEDs website (see page 2).

Reimbursing employers, leave this box blank.

**Box 5. Total tax**. Multiply box 3A by box 4A. Round down to the nearest cent and enter the tax amount. Enter "0" if you had no UI tax this quarter.

**Box 6**. Tax prepaid this quarter. Enter the amount of UI tax prepaid or credits used this quarter. Include any credit amount that may have been overpaid in previous quarters where no refund was requested or issued (see page 11).

UI tax payments are due once per quarter on the same day as the tax reports.

**Box 7. UI penalty and interest owed**. Enter the amount of penalty and interest owed if the report is submitted more than 10 days after the due date. To calculate the penalty, multiply the number of employees by \$8. The minimum penalty is \$100. The maximum penalty is \$1,900. If there were no employees, the penalty is up to \$100.

Penalties are:

2017 =	\$8	2014	=	\$7
2016 =	\$7	2013	=	\$7
2015 =	\$7	2012	=	\$7

The minimum and maximum penalties are:

<u>Minimum</u>		<u>Maximum</u>
2017 =	\$100	\$1,900
2016 =	\$100	\$1,800
2015 =	\$100	\$1,800
2014 =	\$100	\$1,800
2013 =	\$85	\$1,700
2012 =	\$85	\$1,700

To calculate interest owed, multiply the unpaid tax owed by 0.015 for each month or fraction of a month after the date the payment is due. Interest is assessed even if the payment is one day late.

When calculating interest, use only the amount of unpaid tax. Don't calculate interest on previously assessed interest or penalties.

**Box 8**. **Total due**. Enter box 5A **minus** box 6A **plus** box 7A. If the amount is less than zero, enter "0."

#### Column B. State withholding

**Box 1. Subject wages**. Enter total wages subject to income tax (salaries, commissions, and bonuses), paid to Oregon employees this quarter (see page 17).

- If you are reporting withholding on pension or annuity distributions, enter the amount of distributions with Oregon withholding.
- This amount need not match box 1A.
- Enter "0" if you had no subject payroll this quarter.

**Box 5. Total tax.** Enter total Oregon income tax withheld this quarter. Enter "0" on the wage and tax line of the appropriate column if you had subject payroll but no withholding tax to pay this quarter. Only numerical information entered in the state withholding tax column will be considered a filed return for that program.

If you deposit:

- Quarterly—complete only box 5B.
- Monthly—complete boxes on line 15 (M1, M2, and M3) on Form OQ. Add the amounts and enter the total into box 5B. Note: Box 5B and the total box on line 15 must be the same amounts.
- Semi-weekly or one-banking-day depositors complete and file Schedule B. Enter the total in

box 5B. **Note**: Box 5B and the total box on Schedule B **must** be the same amounts.

**Box 6**. **Tax prepaid this quarter**. Enter the amount of withholding tax prepaid this quarter. Include any withholding credits used (see page 11).

**Box 8**. **Total due**. Enter box 5B minus box 6B. If the amount is less than zero, enter "0."

#### Column C. Tri-County Metropolitan Transportation District (TriMet)

**Box 1. Subject wages**. Enter wages paid for work done in the TriMet District. Enter "0" if there was no subject payroll in the district this quarter (see page 18-19).

Box 4. Tax rate. TriMet yearly tax rates are:

2017 =	0.007437	2014 =	0.007237
2016 =	0.007337	2013 =	0.007137
2015 =	0.007237	2012 =	0.007018

**Box 5. Total tax**. Multiply box 1C by box 4C. Round down to the nearest cent and enter the tax amount. If you are subject to TriMet District tax but had no tax this quarter, enter "0" on the wage and tax line of the appropriate column.

Only numerical information entered in the TriMet District tax column will be considered a filed return for that program.

**Box 6. Tax prepaid this quarter**. Enter the amount of TriMet District tax prepaid this quarter. Include any TriMet credits used (see page 11).

**Box 8. Total due**. Enter box 5C minus box 6C. If the amount is less than zero, enter "0."

#### Column D. Lane Transit District (LTD)

**Box 1. Subject wages**. Enter wages paid for work done in LTD. Enter "0" if there was no subject payroll in the district this quarter (see page 18-19).

Box 4. Tax rate. LTD yearly tax rates are:

filed return for that program.

2017 =	0.0072	2014 =	0.0070
2016 =	0.0071	2013 =	0.0069
2015 =	0.0070	2012 =	0.0068

**Box 5. Total tax**. Multiply box 1D by box 4D. Round down to the nearest cent and enter the tax amount. If you are subject to LTD tax but had no tax this quarter, enter "0" on the wage and tax line of the appropriate column. Only numerical information entered in the Lane Transit District tax column will be considered a **Box 6**. **Tax prepaid this quarter**. Enter the amount of LTD tax prepaid this quarter. Include any LTD credits used (see page 11).

**Box 8. Total due**. Enter box 5D minus box 6D. If the amount is less than zero, enter "0."

#### Workers' Benefit Fund (WBF) assessment

**Box 9**. Like wages, report hours in the quarter that they are paid. Total all full and partial hours worked by all paid individuals subject to Oregon's WC law or covered by WC insurance through personal election. You must include hours worked by individuals paid by salary or on a basis other than by the hour.

Enter the total hours rounded down to the nearest whole (no fractions or decimals). If you have no hours to report for the quarter, enter "0."

**Note:** The hours you report for the WBF assessment won't necessarily equal the hours you report for UI tax purposes on Form 132. In part, this is because there may be differences in who is subject to which tax. Contact DCBS for more information (see page 2).

Box 10. Assessment rate. WBF assessment rates are:

2017	= 0.028	2015	= 0.033
2016	= 0.033	2014	= 0.033

Employers contribute one-half of the hourly assessment amount and deduct one-half from workers' wages.

**Box 11**. Multiply box 9 times box 10. Round down to the nearest cent. This is the total WBF assessment due for the quarter. If no assessment is due for the quarter, enter "0."

**Box 12**. Enter the amount of prepaid WBF assessment or WBF assessment credits used this quarter (see page 11).

**Box 13**. Subtract box 12 from box 11. This is the net WBF assessment amount due for the quarter. It should match the amount you enter in the "Workers' Benefit Fund Assessment" box on Form OR-OTC. If the amount is zero or less, enter "0."

#### Box 14. Total payment due

- Enter total payment due
- Add boxes 8A, 8B, 8C, 8D, and 13
- If you have credits, see page 11

Make your payment to DOR using ROL, or make your check payable to Oregon Department of

Revenue. If you pay by check, include a payment coupon (Form OR-OTC) with your check.

## Box 15. Monthly summary of state withholding tax liability

This line is for employers who must deposit withholding taxes monthly. Show the amount of income tax withheld each month of the quarter. Add those amounts to get the total amount withheld that quarter. The total must equal the total withholding tax reported in box 5B.

## Don't include payments you made for UI tax, WBF assessment, or transit taxes.

If you deposit only once a quarter, enter the total amount withheld in box 5B.

If you are required to deposit withholding on a daily or semi-weekly basis, don't complete this line (see page 10). Report withholding on Schedule B (see page 15).

#### Box 16. Special payroll tax

Multiply box 3A by the amount listed for each quarter. Don't add or subtract this amount from boxes 5A or 14.

Quarterly rates are:

	1st <u>Quarter</u>	2nd <u>Quarter</u>	3rd <u>Quarter</u>	4th <u>Quarter</u>
2017	0.0012	0.0009	0.0009	0.0009
2016	0.0009	0.0009	0.0009	0.0009
2015	0.0012	0.0009	0.0009	0.0009
2014	0.0009	0.0009	0.0009	0.0009
2013	0.0012	0.0009	0.0009	0.0009
2012	0.0009	0.0009	0.0009	0.0009

Don't complete this section if you're a reimbursing employer, a Local Government Employers Benefit Trust Fund (LGEBTF) employer, or an employer not required to pay Federal Unemployment Tax Act (FUTA). For additional information see page 16.

#### Signature

The tax preparer needs to sign Form OQ on the signature line and include a telephone number and the date they fill out the form. A signature is required even if you file a "0" report.

## **Employee Detail Report (Form 132) Instructions**

Subject to UI law, employers are required to complete this form.

**Line 1. Total subject wages**. Enter the total subject wages paid to employees during the quarter. If you use more than one page of Form 132, enter the total from all pages on page 1 only. This figure must equal the amount in box 1A, Form OQ.

**Column 2**. **Social Security number**. Enter the Social Security number for each employee reported.

**Column 3. Employee name**. Enter the first initial and last name of each employee reported.

**Column 4. Hours worked during this quarter**. Enter the number of hours each employee worked in the quarter. If you don't track hours for a full-time employee, use 520 hours for the report. For fractions or portions of an hour worked by an employee, round up any portion of an hour to the nearest whole hour.

Report the actual number of hours worked, both straight time and overtime. Don't report hours paid for sick leave, vacation leave, or any other hours paid where no work was performed. Even though these hours aren't reported in column 4, wages paid are still included in the subject wages in column 5.

Although you report wages in the quarter they are paid, report hours in the quarter they are worked.

**Note:** The hours you report for UI tax purposes on Form 132 won't necessarily equal the hours you report for the WBF assessment on Form OQ, box 9. In part, this is because there may be differences in who is subject to which tax. Also, hours for the WBF assessment should be reported, like wages, in the quarter they are paid. The hours for UI tax purposes should be reported in the quarter they are worked.

Enter "0" for an employee who didn't work during the quarter but received wages. **Don't leave blank**.

**Column 5. Total subject wages paid this quarter**. Wages are reported in the quarter paid to the employee regardless of when earned. Enter the total subject wages paid to each employee during the quarter regardless of whether the employee's wages were more than the taxable wage base.

**Column 6. State Withholding Taxes.** Enter the amount of withholding tax for employees who are subject to UI law. Report whole dollars only.

**Example:** If the total withholding for John Smith for quarter 1 is \$550.43, enter \$550 on column 6.

**Box 7. Column totals**. Enter the total subject wages for all employees reported on the page. Don't include the totals from other pages of this form.

## **Oregon Schedule B State Withholding Instructions**

		A. I	Daily	Oregon Wit	thholo	ding	Tax Liability	— Fi	rst N	Nonth of the	Quar	ter		
1	2500	00	8			15	1600	00	22			29		
2			9			16			23	300	00	30		
3			10			17			24			31		
4			11			18			25					
5			12	1450	00	19			26					
6			13			20			27					
7	450	00	14			21			28					
Α.	A. Total Withholding Tax Liability for the First Month of the Quarter.								Α	6300	00			

#### Example: How to complete Schedule B

#### Line instructions-Schedule B

Complete Schedule B if you are required to deposit on a semi-weekly or one-banking-day basis. This form includes a box for every day of the quarter. Find the boxes that match your payroll dates. Enter the amount of Oregon tax withheld from your employees during each payroll period. Enter the total tax withheld for each month in boxes A, B, and C. Enter the total of all the amounts in box D. The total should equal the total withholding tax reported in box 5B on Form OQ. **Don't enter credits** (see page 11).

#### Subject wages

Generally, wages reportable for FUTA purposes are reportable for UI tax. All wages, including draws, are reportable when paid to the employee. For example, wages paid April 1 for work performed in March are reportable in the second quarter (April–June).

An employee is any person (including aliens and minors) employed for pay by any employer subject to OED law (ORS 657.015). This includes contract, casual, or temporary labor.

"Wages" means all compensation for service, unless specifically excluded by law. Payments other than cash are reportable at cash value in the quarter in which they are available to the employee.

Examples of subject wages include:

- Payments for services to officers and employees of any type of corporation, except those officers electing to be excluded under the family corporation provision (see excluded wages, this page).
- Payments for agricultural and domestic (in-home services) labor by qualified employers.
- Payments for services to employees of nonprofit organizations or political subdivisions.
- Payments for services to clergy and employees of churches or other religious organizations.
- Special payments for services, such as commissions, fees, gifts, bonuses, prizes, separation allowances, guaranteed wage payments, vacation pay, holiday pay, and sick pay.
- Employee tips reported by the employer as directed by Internal Revenue Code Section 3306.
- Board provided to employees as part of their pay has a minimum value of 30 percent of the standard per diem meal rate within the continental United States. Round the per-diem rate to the nearest dollar. The rate per month will be 30 times the rounded daily rate.

If room is also furnished, no additional value will be placed upon it. If room and board are furnished at hotels, resorts, or lodges, or if a room only, an apartment, a house, or any other consideration is provided, the value for tax purposes will be the fair market value.

#### **Excluded wages**

Examples of payments that aren't subject to UI tax under UI law are:

- Payments to a sole proprietor or the sole proprietor's child under 18, spouse, or parent.
- Payments to legally responsible and registered general partner(s) of a Limited Liability Partnership (LLP) or to members of a Limited Liability Company (LLC).
- Payments by nonprofit or public educational institute to full-time students attending said institution.
- Noncash payments to workers in agricultural or domestic (in-home services) employment.
- Sick pay under WC law.
- Effective January 1, 2016, certain sole corporate officers and closely held famly corporations that elect in writing to exclude payments for services to corporate offices who:
  - —Are directors;
  - —Have a substantial ownership interest in the corporation; **and**
  - —Are members of the same family, as parents, stepparents, grandparents, spouses, sonsin-law, daughters-in-law, brothers, sisters, children, stepchildren, adopted children, or grandchildren.

An election to exclude corporate officers must be in writing and will be effective the first day of the current or preceding calendar quarter in which the request was submitted. To download the form visit OED's website (see page 2).

The exclusion doesn't go into effect until you receive written approval.

**Note:** Those excluded from state UI tax may be subject to higher FUTA tax.

#### **UI tax payments**

UI tax payments are due quarterly when reports are due (see page 4). When there is more owed than taxes, payments are applied first to legal fees, penalties, and interest. The remainder is applied to tax owed.

#### **Special payroll tax**

The UI tax program is authorized to collect a special payroll tax that is calculated every quarter. This isn't an additional tax. Employers subject to FUTA must deduct the special payroll tax from the total state unemployment tax to determine the amount reported as "contributions paid to the state unemployment fund" on FUTA Form 940.

The special payroll tax funds the Wage Security Fund (BOLI) and the Supplemental Employment Department Administration Fund (SEDAF). The BOLI fund pays final wages when a business closes and doesn't have enough money to make final payroll. The SEDAF fund provides OED services.

Don't include the special payroll tax to calculate a credit when reporting on federal Form 940. To calculate "contributions paid to the state," use two lines in item 3 on Form 940 (computation of tentative credit)—see the table on page 14 for the correct amounts.

**Example 1:** An employer has a tax rate of 3 percent (0.03). In the second quarter, the experience rate will be 2.91 percent (0.0291), which is the tax rate less the 0.09 percent (0.0009) special payroll tax offset.

**Example 2:** Employers with the highest state unemployment tax rate, 5.4 percent (0.054), should not calculate the amount of the special payroll tax offset. The employer should use the unadjusted amount of taxes paid to the state as "contributions paid to your state unemployment fund."

"Contributions actually paid to the state" should equal the amounts on line 17, Form OQ for each quarter. If the amounts paid were less than owed, report the amount **actually** paid. To download Form 940 visit the IRS website (see page 3).

#### Exemption from UI tax

An employer who doesn't have enough employment or payroll may qualify for exemption from UI tax per ORS 657.415. To apply for the exemption, file a written request with the director of OED. If approved, the exemption will continue until the employer again qualifies as an employer as defined in ORS 657.

#### **Election of coverage**

An employer who has employees not subject to UI tax may file a written election to cover such employees under ORS 657.425. To apply for the election, file a *Notice of Election to Cover Employees* form with the director of OED. You will need to receive written notification of approval to begin coverage. To download the form visit OEDs website (see page 2).

## Withholding Tax Information

#### Subject wages

Examples of taxable wages include:

- Salaries, commissions, bonuses, wages, tips, fees, prizes, separation allowances, guaranteed wage payments, and vacation and holiday pay.
- Payments by a corporation, including S corporations and professional corporations, to a corporate officer for services, including guaranteed wage payments for services.
- Wages paid when an employer-employee relationship exists between spouses, domestic partners, or a parent and child.

#### **Exempt wages**

Oregon withholding law exempts wages paid for certain kinds of services, labor, employee allowances for the benefit of employer, and reimbursed employee business expenses. A list of exempt wages is in the *Employer's Guide For Doing Business in Oregon* (see page 3).

#### **Figuring allowances**

Use the number of allowances claimed by an employee on IRS Form W-4, *Employee's Withholding Allowance Certificate*. Oregon doesn't have its own W-4 or W-4P.

Use "single 0" allowances if:

- An employee didn't file a Form W-4 or W-4P.
- The employee claims exempt status for state withholding tax only.
- DOR or the IRS tells you not to permit the allowances.
- There are more than 10 allowances.
- Exempt from federal or state tax, and the employee's income is expected to be more than \$200 per week.

Make sure that Form W-4 has complete information about the employer (including FEIN) and employee. Employees who owe tax when they file their personal tax return may not have enough state tax withheld during the year. To prevent this in the future, they may choose to have more state tax withheld than is required under the law.

To do this, they must complete a federal Form W-4 for Oregon purposes **only**. For information on how to use the federal form for Oregon purposes contact DOR (see page 2).

## Withholding on IRAs, annuities, and compensation plans

A payer of commercial annuities, employerdeferred compensation plans, and retirement plans must withhold tax from the distributions on behalf of the individual payee unless the individual payee chooses to have no withholding.

The payee must give federal Form W-4P to the payer to show the number of exemptions the payer should use to calculate state withholding. A payee may also use Form W-4P if they choose to have no withholding.

The payer must withhold as if the payments were wages, using the tax tables furnished by DOR. The amount of withholding per payee must be \$10 or more. Withholding on pension and annuities requires a different BIN than your payroll account BIN because these are not payroll wages.

State withholding requirements on IRAs, annuities, and deferred compensation plans are similar to federal withholding requirements (IRC Section 3405). The difference is that state withholding isn't required for a rollover from one qualifying plan to another. Oregon doesn't follow the federal backup withholding rules for pension and annuities distributions.

The payer issues 1099s to the individual payees at the end of the year, and files Form OR-WR with DOR.

Contact DOR for more information (see page 2).

#### Figuring withholding tax

All Oregon employers must withhold tax from employee wages (including draws) at the time employees are paid. Taxes are withheld and reported in the quarter the employee is paid.

To figure the amount of tax to withhold from an employee's wages:

- Use the Oregon withholding tax tables (see DOR on page 2).
- For computer payroll systems, use the percentage formula in the Oregon withholding formula publication on DORs website (see DOR on page 2).

## **Transit District Excise Tax Information**

These tax programs are administered by DOR for the Tri-County Metropolitan Transportation District (TriMet) and the Lane Transit District (LTD). They provide revenue for mass transit (ORS Chapter 267). Transit payroll (excise) tax is imposed on most employers who pay wages for services performed in the TriMet or LTD districts. If you use a payroll service, you may need to inform them of this tax.

#### Who must file a report?

Unless exempt (see page 19), employers who have resident or nonresident employees working in the TriMet or LTD districts must register and file with DOR. If an employer doesn't have employees working within the transit district boundaries, the payroll isn't subject to the transit tax.

#### Wages subject to transit districts

Wages means all salaries, commissions, bonuses, fees, or other items of value paid to a person for services performed within a transit district (ORS 267.380).

Transit district wages also include:

- Contributions to a Simplified Employee Pension (SEP) made at the election of the employee.
- Payments for the purchase of IRC Section 403(b) annuities under salary-reduction agreements.
- Contributions to 401(k) retirement plans chosen by the employee, including employer-matched contributions.
- Pick-up payments to governmental retirement plans under salary-reduction agreements.
- Amount deferred under governmental deferred compensation plans.

- Any amount deferred under a non-qualified deferred compensation plan.
- Payment to an IRC Section 408 Individual Retirement Account under salary-reduction agreement.

#### **Exempt payroll**

The following are exempt from TriMet and LTD excise taxes:

- Federal government units
- Federal credit unions
- Public school districts
- Organizations, except hospitals, that qualify for exemption under ORS 267.380(1)(b)
- All foreign insurers
- 501(c)(3) nonprofit institutions (except hospitals)
- Insurance adjusters, agents, and agencies and their office support staff, are exempt from transit tax if the business income is from insurancerelated activity. Non-insurance income is taxable (ORS 731.840).
- Domestic service in a private home
- Cafeteria plans
- Casual labor

- Services performed outside the district
- Seamen who are exempt from garnishment
- Employee trusts that are exempt from taxation
- Wages paid to employees whose labor is solely connected to planting, cultivating, or harvesting seasonal agricultural crops

These apply only to the TriMet District:

- Public education districts
- Public special service and utility districts
- Port authorities
- Fire districts
- City, county, and other local government units

#### How to figure the transit tax

The transit tax is an employer-paid tax. It's based on the amount of gross payroll paid for services their employees perform within the TriMet or LTD district.

Use the current TriMet or LTD tax rates. If you are subject to TriMet or LTD transit tax and no tax rate is printed on the Form OQ, visit DORs website (see page 2).

#### **TriMet District service area**

TriMet serves the Portland metropolitan area, which includes parts of Multnomah, Washington, and Clackamas counties. For information see page 2.

#### ZIP codes completely in TriMet District

97034 97205 97216 97227 9726	97035 97206 97217 97229 97267	97008 97024 97027 97030 97034			···	97233 97236 97239 97256 97258 97266
------------------------------	-------------------------------	---	--	--	-----	--

#### **ZIP** codes partially in TriMet District

97007	97023	97070	97089	97124
97009	97045	97078	97113	97140
97015	97060	97080	97116	97224
97019	97062	97086	97123	97231
97019 97022	97062	97086	97123	97231

#### Lane Transit District (LTD) service area

LTD serves the entire Eugene-Springfield urban area and several rural areas. Some ZIP codes may not line up with district boundaries. For information see page 2.

#### **ZIP** codes in Lane Transit District

97401	97413	97452
97402	97424	97455
97403	97426	97477
97404	97431	97478
97405	97437	97482
97406	97438	97487
97407	97440	97488
97408	97448	97489

#### Workers' Benefit Fund

The Workers' Benefit Fund (WBF) supports programs that benefit injured workers and the employers who help them return to the work force. Visit the DCBS website for more information about programs supported by the fund (see page 2).

**Note:** The WBF assessment is separate from WC insurance premium and doesn't provide insurance coverage.

#### Workers subject to WBF assessment

Individuals subject to the WBF assessment are:

- All paid workers for who the employer is required by Oregon law to provide WC insurance coverage; and
- All paid individuals (workers, owners, officers) who may otherwise be non-subject, but the employer chooses to cover under WC insurance; and
- All paid individuals performing personal support work who are eligible for WC insurance coverage under HB 3618 (2010).

To clarify whether a worker is subject to Oregon's WC law and WBF assessment, call the subjectivity phone (see page 2).

#### WBF assessment reporting exemptions

As a business, you may qualify for exemption from reporting the WBF assessment if you don't have any paid individuals (including yourself) covered by your WC insurance policy. To request an exemption from WBF assessment reporting, complete and mail to DCBS a *Corrections and Changes Notification* form. To download the form, visit the DCBS website (see page 2).

#### Hourly assessment

This assessment is based on hours worked by all paid individuals subject to the assessment. If you don't track hours, use the flat rate calculation or calculate reasonable hours worked. For details, visit the DCBS website (see page 2).

Hours are reportable in the quarter they are paid. For example, report hours worked in March, but not paid until April 1, in the second quarter.

## How to update or close your WBF assessment account

If your business changes ownership, discontinues business, or no longer employs workers, complete a *Business Change in Status Form*. In addition, contact your WC insurer with the corrected information.

#### 2017 Form OR-WR

Page 1 of 1, 150-206-012 (Rev. 12-16)

Oregon Department of Revenue



03781701010000

#### **Oregon Annual Withholding Tax Reconciliation Report**

#### Return Due Date: January 31, 2018

Submit original form—do no	t submit photocopy
Business Name	Business Identification Number (BIN)
Federal Employer Identification Number (FEIN)	Number of W-2s and 1099s

#### Please read the instructions on the back of this report.

Use your 2017 OQ forms. See the instructions on the back.	Tax Reported
1. 1st Quarter	
2. 2nd Quarter	
3. 3rd Quarter	
4. 4th Quarter	
5. <b>Total</b>	
6. Total Oregon tax shown on <b>W-2s</b> or <b>1099s</b> *6.	
7. Enter the difference between box 5 and box 67.	
<ul> <li>If box 6 is larger than box 5, you owe tax. Pay the amount in box 7. Include a payment coupon (Form OR-OTC) with your check.</li> <li>If box 6 is smaller than box 5, you may have a credit for the amount in box 7. If the amount in box 7 is -0-, your withholding account balances.</li> </ul>	
Explanation of difference	

#### \*Include the amount of tax on your 1099s unless they are reported on a different BIN.

I certify that this report is true and correct and is filed under penalty of false swearing.			
Signature		Date	Phone
X			
Name	Title		

#### Important: Mail Form OR-WR separately from your 4th quarter Form OQ.

If no payment is Oregon Department of Revenue included, mail PO Box 14260 Form OR-WR to: Salem OR 97309-5060

Mail Form OR-WR Oregon Department of Revenue with payment to: PO Box 14800 Salem OR 97309-0920

#### **Form OR-WR Instructions**

#### **Filing requirements**

All Oregon employers who pay state withholding tax must file Form OR-WR, *Oregon Annual Withholding Tax Reconciliation Report*. The 2017 form is due January 31, 2018. If you stop doing business during 2017 or no longer have employees, Form OR-WR is due 30 days **after** your final payroll.

To amend data on Form OR-WR, make a copy of the original Form OR-WR and make the necessary changes on the copy. Write **"Amended"** at the top of the form. Attach any necessary amended OQ forms to the amended Form OR-WR. Send your amended forms to the address below.

Oregon employers who fail to file Form OR-WR may be charged a \$100 penalty.

#### How to fill out Form OR-WR

Write your business name and Oregon business identification number (BIN) in the spaces shown. If you received a personalized booklet, your name and BIN will be filled in. Follow the instructions below for each line number.

**Line 1 through Line 4.** Fill in the total Oregon tax **reported** for each quarter (use the amount from box 5B of your 2017 OQ forms). Form OR-WR requires information in the Quarterly boxes. If you report your Oregon withholding taxes on Form OA, please enter the yearly total for your withholding in Box 4 and Box 5. If you report your Oregon withholding taxes on Form WA, please enter the amounts withheld for each quarter in that quarter's box.

**Line 5. Total.** Total amount from all quarters reported. If you report your Oregon withholding tax on Form OA, this should be the same as Box 4.

**Line 6.** Enter the total Oregon tax withheld from your employees' W-2s or 1099 forms.

**Line 7.** Enter the difference between line 5 (total tax paid) and line 6 (total tax shown from W-2s or 1099s).

If line 6 is **larger** than line 5, you owe additional tax (shown on line 7). If line 6 is **smaller** than line 5, you overpaid your tax and have a credit. If the amount on line 7 is zero, your state withholding account balances.

Please give an explanation of the difference on the lines provided.

If you have overpaid, the credit may be applied to a future quarter. **The credit may not be used for another tax program.** If you want the credit refunded, send a written request, or you may use the explanation lines on Form OR-WR to request your refund.

Sign and date your completed Form OR-WR. Print your name and telephone number.

If you owe tax, please include a payment. Don't staple or tape your payment to Form OR-WR. Remove and keep any check stubs.

#### File Form OR-WR

File Form OR-WR on Revenue Online (ROL) at www.oregon.gov/dor. Click the "Revenue Online" link.

#### — IMPORTANT —

Mail your Form OR-WR separately from your 2017 4th quarter Form OQ.

If you amend Form OR-WR, you will also need to amend Form OQ.


Make a copy for your records.

#### **Request for additional forms**

www.oregon.gov/employ/businesses/tax. 503-947-1488 or fax, 503-947-1487. To order Form OR-OTC (Oregon Tax Coupon), call 503-945-8100.

Use this order form to request additional original forms. Check the appropriate boxes below or enter the number of copies you need.

	Personalized preprinted forms
	Current-year report packet (specify quantity) What quarters do you need forms? Check boxes belo 1st quarter 2nd quarter 3rd quarter 4th quarter Extra current-year Form 132 (specify quantity)
old in here first †	Blank Oregon Combined Payroll Tax forms (specify quantity)* Form OQ Schedule B Form 132
2017 forms will be mailed around February 15, 2017. If you haven't received them by mid-March, you may request forms at that time.	<ul> <li>Large orders may require payment. The cost is \$0.04 per page. If you order more than 100 copies, we'll contact you before sending. Include your telephone number below.</li> </ul>
	Your contact telephone number: ( )



Oregon Con	nbined Pay	roll Tax	
Business	Change	in Status	Form

#### To update business status and employment information

Attach additional sheets if needed.

Business name		BIN (Oregon business identification	number)	Owner/Officer updates:
Other names (ABN/DBA) General updates (check all that apply)		FEIN (Federal employer identification number)		To update owner/officer informa- tion, attach a complete list of current owners/officers including position, social security number (SSN), home address, and phone.
	11.37			
Update/Change FEIN to:	Update/Change business name to:			doing business in TriMet/Lane t District as of:

#### Closing account (check all that apply)

Closed pension/annuity account as of:	No longer doing business in TriMet/Lane Transit District as of:					
All or						
🗌 Part 🛛 of the business was 🕨 🗌 Closed 🔲 No longer doing business in Oregon 🗌 Sold 🔲 Leased 🗌 Transferred						
Was business operating at the time it was sold, leased or transfe	rred? 🗌 Yes 🔲 No Effective date:					
How many employees were transferred?	Date of final payroll:					
Describe what was transferred						
New business name						

New owner's name	New owner's phone				
New owner's address	City	State	ZIP code		
Where are the recercle of the termineted hubiness? (Include contect name, phane, address, city, state, ZID, add)					

Where are the records of the terminated business? (Include contact name, phone, address, city, state, ZIP code)

#### Changing entity (check all that apply)

Effective dat	te: Note: A new Combined Employer's I	Registration form, 150-211-055, is required when there is an entity change.		
Change	□ Corporation—"C" □ Corporation—Subchapter "S"	LLP (Limited Liability Partnership)		
from:	□ Individual (Sole Proprietor)	LLC (Limited Liability Company) Recognized by IRS as:		
	Partnership—General     Partnership—Limited	□ Corporation □ Sole Proprietor/Single Member □ Partnership		
Change	□ Corporation—"C" □ Corporation—Subchapter "S"	LLP (Limited Liability Partnership)		
to:	□ Individual (Sole Proprietor)	LLC (Limited Liability Company) Recognized by IRS as:		
	Partnership—General     Partnership—Limited	Corporation Sole Proprietor/Single Member Partnership		

#### Employment status updates (check all that apply)

Still in business, but have no paid employees (corporate officers are still subject to payroll taxes). Effective date:							
Only have workers' compensation insurance		Only LLC members or officers	Only using independent contractors				
to cover owners, officers or members.		Courtesy withholding					
Employing Oregon residents in another state.	State:	Now working in Oregor	n. Effective date:				

#### Using leased employees

Name of leasing company		Worker leasing company license number		Date employees leased		
Address		City		State	ZIP code	
Leasing company contact name		Phone				
Number of leased employees:	Number of non-leased en	mployees: Leasing corporate c		officers/owners? 🗌 Yes 🛛 No		

#### Submitted by

Print name	Title		
Signature	Date	Phone	

**Fax to: 503-947-1700** or mail to: Employment Department, 875 Union St NE Rm 107, Salem OR 97311-0030

### **Business Change in Status Form Instructions**

Use this form to notify the Employment Department (OED), Department of Revenue (DOR), and Department of Consumer and Business Services (DCBS) of changes to your business or employment status. Attach additonal sheets if needed.

#### **General updates**

**NOTE:** Some federal employer identification number (FEIN) and name changes may require a new *Combined Employer's Registration*, 150-211-055, form to be completed.

- Provide the correct FEIN for your business.
- Correct the business name and spelling errors as needed.
- Check the "Now doing business in TriMet/Lane Transit District" box and include the effective date if you're an employer paying wages earned in the TriMet or Lane Transit District. You must register and file with the Oregon Department of Revenue. Wages include salaries, commissions, bonuses, fees, payments to a deferred compensation plan, or other items of value.
- For boundary questions, see the *Oregon Combined Payroll Tax* booklet, 150-211-155, for the list of cities and ZIP codes.
  - The TriMet district includes parts of Multnomah, Washington, and Clackamas counties. For TriMet boundary questions call 503-962-6466.
  - Lane Transit District serves the Eugene-Springfield area. For Lane Transit District boundary questions call 541-682-6100.

#### **Re-opened business**

To re-open your business that you've closed for:

- Less than one year, file a: — Business Change in Status Form, 150-211-156.
- One year or more, file a:
   Combined Employer's Registration, 150-211-055.

For more questions contact DOR at 503-945-8091.

#### **Owner/officer updates**

Attach a separate sheet to update or change corporate officer or owner information.

Compensation for services performed by corporate officers and shareholders is subject to payroll taxes (withholding, transit, and unemployment). If owners and officers are covered by Workers' Compensation insurance, the hours worked are also subject to Workers' Benefit Fund (WBF) assessment.

#### Fax to: 503-947-1700 or

#### Mail to: Employment Department 875 Union St NE Rm 107 Salem OR 97311-0030

For additional copies of this form, download at: www.oregon.gov/dor/bus or call: 503-947-1488

#### **Employment status updates**

- Check each box that applies to your business and include the effective date of change.
- If Oregon residents are working out of Oregon, indicate which state.
- Check box and indicate effective date of employees now working in Oregon that previously worked in another state.

#### Using leased employees

If you lease your employees from a Professional Employer Organization (PEO)/Worker Leasing Company, fill in the information requested.

#### **Changing entity**

Include the effective date of change, check the box of the entity you're changing from and the box of the entity changing to.

**NOTE:** Entity changes require the completion of a new *Combined Employer's Registration* form.

Examples include, but aren't limited to:

- Changing from a sole proprietorship to a partnership or corporation.
- Changing from a partnership to a sole proprietorship or corporation.
- Changing from a corporation to a sole proprietorship or partnership.
- Changing of members in a partnership of five or fewer partners.
- Adding or removing a spouse as a liable owner.
- Changing from a sole proprietorship, corporation, or partnership to a limited liability company.

#### **Closing account**

- Check the box if you closed a pension and annuity account. Include the effective date of change.
- Check the "No longer doing business in TriMet/Lane Transit District" box and include the effective date if you moved your business from the TriMet or Lane transit district and are no longer subject to this tax.
- Check the box if you closed the business or dissolved a sole proprietorship, partnership, corporation, or limited liability company, and no longer have payroll to report. Fill in the date of final payroll.
- If you sold your business, leased your employees, or transferred your business assets, indicate whether the transaction applied to all or part of the business.
- If you leased all or part of the business, fill out the section "Using Leased Employees."

**NOTE:** New or reorganized businesses must complete a *Combined Employer's Registration*, 150-211-055, which can be found in pdf format at: **www.oregon.gov/dor/bus** or electronically at **sos.oregon.gov/business**.

#### Oregon Combined Payroll Tax Business Contact Change Form

#### To update contact and address information

Current information will ensure that you receive tax forms and other important information.

#### Form available electronically at: https://secure.sos.state.or.us/ABNWeb

Business name	BIN (Oregon business identification number)
	_
Other names (ABN/DBA)	FEIN (Federal employer identification number)
	_

#### Update mailing address

(attach additional sheet if necessary)						
Check all that apply:	Billings	Business mail	Payroll tax forms			
Address						
City				State	Zip	
Telephone	Extension	Cell	Extension	Fax	Extension	
( ) –		( )	-	( )	-	
E-mail			Check here to authorize exchange of tax inform		Revoke all prior e-mail addresses	

#### **Update physical locations**

(attach additional sheet if necessary)

#1	Add location	Delete location	on	#2	Add location	Delete locati	on
Reason				Reason			
							-
Street address				Street address	3		
City		State	Zip	City		State	Zip
🗌 Is this ar	employee's home add	lress?		🗌 Is this ar	n employee's home add	ress?	

#### Update offsite payroll services, accountants or bookkeepers

(attach a Power of Attorney for Authorized Representative)

Name of service, accountant or bookkeeper			Effective date
Contact		Telephone ( ) –	Extension
Address			
		City	State Zip
Fax ( ) -	E-mail		

#### Submitted by:

Print name	Title	Telephone ( ) –
Signature		Date

#### Fax to: 503-947-1700

Or mail to: Employment Department, 875 Union St NE Rm 107, Salem OR 97311-0030