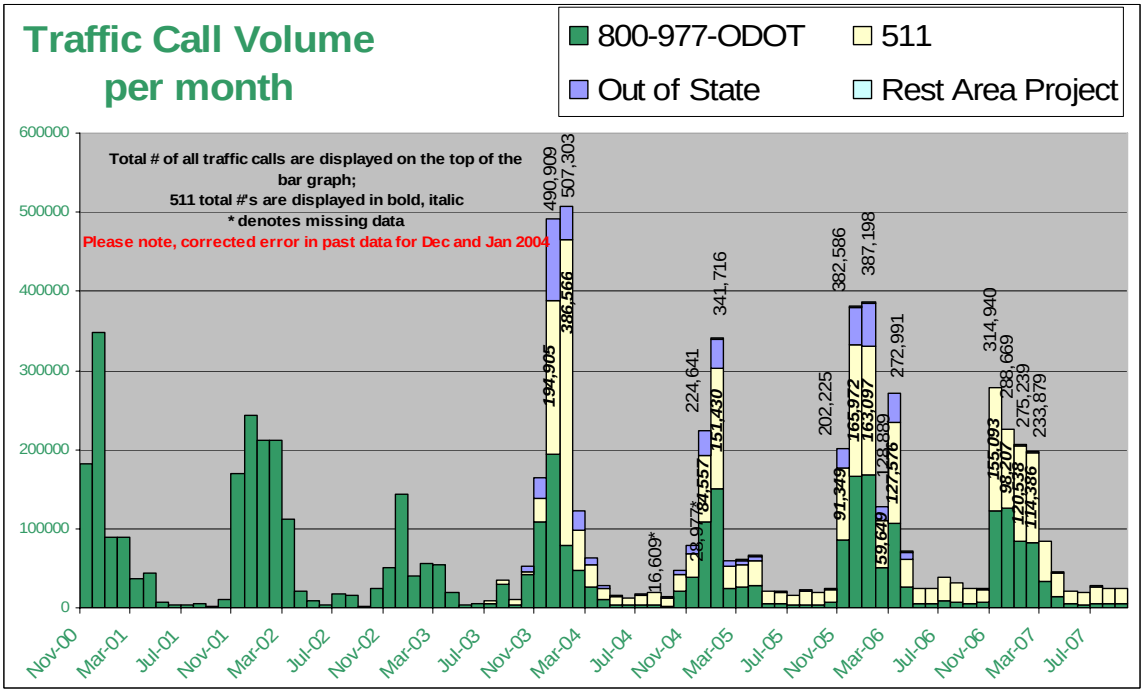

All Road Condition Calls
Month to Month comparison

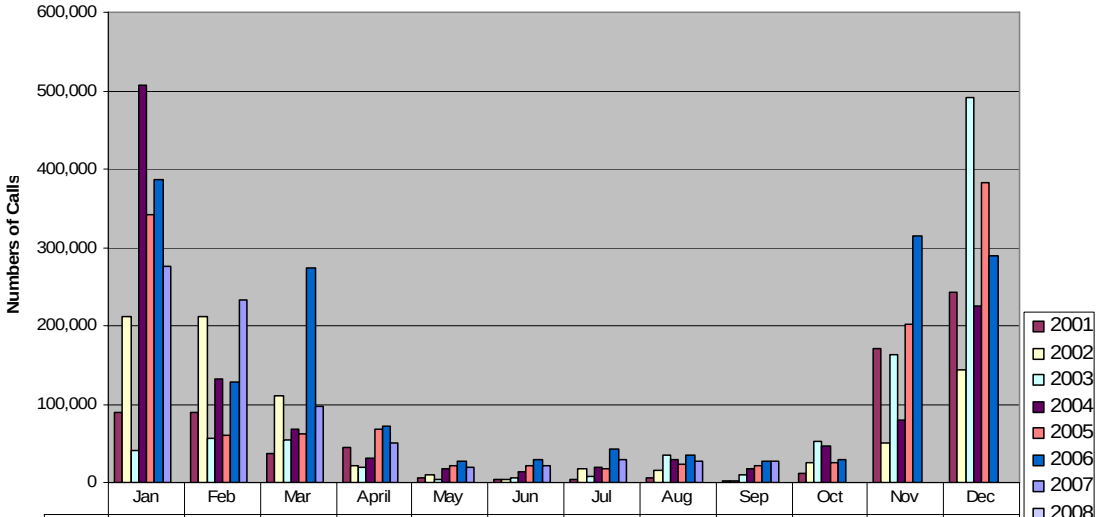

	Jan	Feb	Mar	April	May	Jun	Jul	Aug	Sep	Oct	Nov	Dec
2001	89,174	90,010	36,506	44,524	6,212	3,687	3,690	5,485	2,407	10,838	170,008	243,666
2002	212,191	212,191	111,649	20,640	8,859	3,498	16,908	15,526	1,344	24,549	51,068	142,920
2003	40,184	55,517	55,027	19,371	3,980	5,883	8,151	34,317	10,145	52,970	163,703	490,909
2004	507,303	131,999	68,442	30,645	17,029	13,644	18,782	28,977	16,609	47,294	79,454	224,641
2005	341,716	60,566	61,314	67,154	21,004	21,635	16,980	22,819	20,529	24,789	202,225	382,586
2006	387,198	128,889	272,991	71,799	27,869	29,640	42,330	35,660	27,535	28,182	314,940	288,669
2007	275,245	233,889	97,946	51,391	18,951	22,003	30,056	27,888	26,820			
2008												

All Herbicide Calls
Month to Month comparison

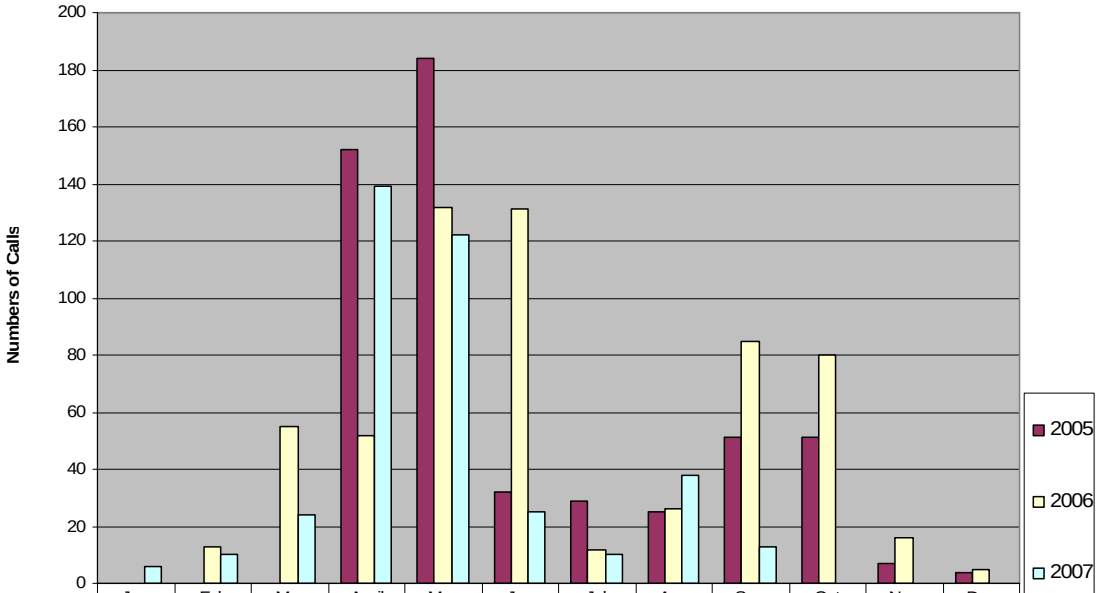

	Jan	Feb	Mar	April	May	Jun	Jul	Aug	Sep	Oct	Nov	Dec
2005	0	0	0	152	184	32	29	25	51	51	7	4
2006	-	13	55	52	132	131	12	26	85	80	16	5
2007	6	10	24	139	122	25	10	38	13			