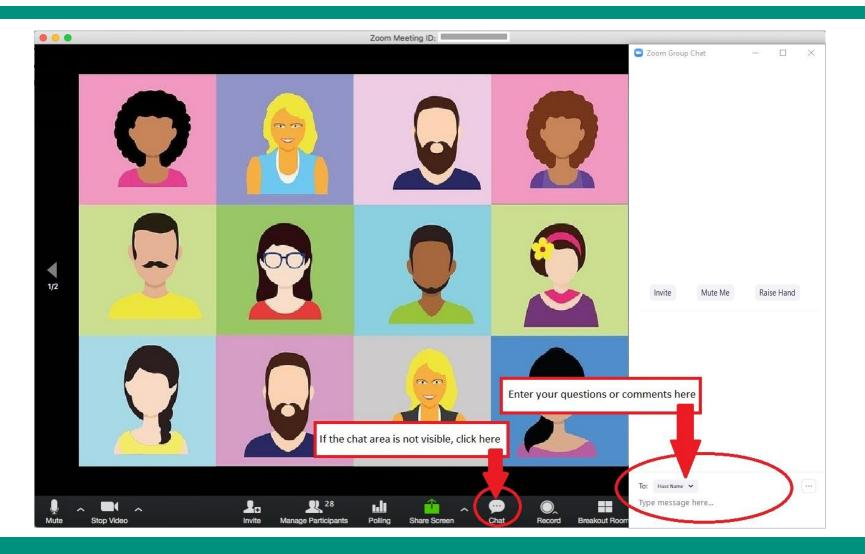
#### Paint Stewardship Program Annual Public Meeting Materials Management Program

June 12, 2023 Zoom Virtual Meeting







#### Agenda

- PaintCare
  - Presentation of 2022 Annual Report
- DEQ
  - Presentation of 2022 Wasteshed Volumes
- Comments and Questions





# **Oregon PaintCare Program**

Oregon DEQ Annual Stakeholder Meeting

June 12, 2023 | Portland, OR







- Our Team
- Paint drop-off sites and services
- PaintCare drop-off events
- Paint collected
- Program finances
- Program awareness and source reduction studies
- Looking ahead







- Lauren Scher OR and WA Program Manager
- Kim Harless OR and WA Program Coordinator (Multnomah, Clatsop, Columbia Counties)
- Aaron Scott OR Program Coordinator (all other Oregon Counties)



#### YEAR-ROUND DROP-OFF SITES

Site Type	2020	2021	2022
Environmental Services Company	0	1	1
Household Hazardous Waste Facility	6	6	6
Paint Recycler	0	1	1
Paint Retailer	125	132	133
Reuse Store	24	24	23
Transfer Station	19	19	18
Total Sites	174	183	182



#### SUPPLEMENTAL DROP-OFF SITES

Site Type	2020	2021	2022
Household Hazardous Waste Event Site/Number of Events	20/23	26/31	28/35
Household Hazardous Waste Facility (Seasonal)	3	3	4
PaintCare Event Site/Number of Events	4/4	5/5	5/5
Paint Retailer (Partial Year)	2	0	4
Reuse Store (Partial Year)	2	1	2
Transfer Station (Partial Year)	0	0	1
Transfer Station (Seasonal)	0	0	1
Total Sites	31	35	45



#### LARGE VOLUME PICKUPS

Site Type	2020	2021	2022
Direct Large Volume Pickup Site/Number of Pickups	46/63	61/70	59/67
Recurring Large Volume Pickup Site	14	15	15



- 182 year-round sites
  - 133 paint retailers
- 98.3% of Oregonians live within 15 miles of a drop-off site (supplemental sites included)




## **PaintCare Drop-Off Events**

- PaintCare hosted 5 collection events in 2022.
- Events included free giveaway of some paint in good condition.






# **Rogue River(Jackson County)**









### **Paint Collected**

- A total of 697,872 gallons of paint were collected during the year
- Latex paint recycling rate was 74%







#### GALLONS COLLECTED, SOLD, AND RECOVERY RATE

Description	2020	2021	2022	
Paint Collected (gallons)	706,270	740,102	697,872	
New Paint Sold (gallons)	9,707,796	9,324,208	9,077,186	
Recovery Rate	7.3%	7.9%	7.7%	





#### **COLLECTION VOLUME BY SITE TYPE OR SERVICE**

Site Type/Service	2020 Gallons	2020 Percent	2021 Gallons	2021 Percent	2022 Gallons	2022 Percent
Environmental Services Company	0	0	835	<1	0	0
HHW Facility/Event	272,900	39	270,693	37	232,490	33
LVP/RLVP	29,450	4	41,223	6	27,883	4
Paint Recycler	0	0	5253	1	33,218	5
Paint Retailer	276,968	39	290,740	39	274,193	39
PaintCare Event	2,694	<1	2,380	<1	3,392	1
Reuse Store	53,148	8	59,697	8	61,275	9
Transfer Station	71,110	10	69,282	9	65,421	9
Total	706,270	100	740,103	100	697,872	100



#### **Program Finances**

Revenue	2020	2021	2022
Total Revenue	6,391,504	6,004,763	5,553,008
Expenses	2020	2021	2022
Paint Processing and Transportation	4,280,130	4,724,976	4,133,896
Paint Collection Supplies and Support	16,389	73,523	52,293
Communications	33,851	44,445	205,028
Personnel, Professional Fees, Other	133,535	141,454	140,360
State Agency Administrative Fees	40,000	40,000	40,000
Loan Interest	8,782	0	0
Allocation of Corporate Activity	286,341	305,546	313,177
Total Expenses	4,799,028	5,329,944	4,884,754



### Program Awareness and Source Reduction Studies

- Amendments were conditionally approved, pending adjustments to survey distribution
  - Updated amendment to be submitted by November 1, 2023



- PaintCare began a three-to-five year effort to visit non-drop-off sites.
- PaintCare's first paint giveaway event will take place on August 26, 2023.
  - The event will be held at the Centro Cultural in Cornelius, OR.







Kim Harless Oregon & Washington Program Coordinator <u>kharless@paint.org</u> 360-450-1639 Lauren Scher Oregon & Washington Program Manager Ischer@paint.org 503-410-1648

Aaron Scott Oregon Program Coordinator <u>ascott@paint.org</u> 541-452-3586

History and Year-to-Date

- 2009 legislature passes paint stewardship law
- 2010 pilot program begins
- 2013 program becomes permanent
- Since 2010:
  - 13 years of paint stewardship in Oregon
  - 8.8 million gallons collected



Definition

A wasteshed is defined in Oregon law as being an area of the state that shares a common solid waste disposal system. For most of Oregon, a wasteshed is an individual county except the Milton-Freewater and Metro wastesheds.



Collection volumes as a percentage

Year	Total (gallons)	Gallons per Capita	% Retail	% Solid Waste Infrastructure	% PaintCare Collection Events	% Large Volume User/Pick- up
2022	697,871	.016	48	47	0.3	4
2021	740,102	0.17	47.3	46.8	0.3	5.6



#### Highlights

- Roughly half of the amount collected (55%) came from the Metro wasteshed
- Deschutes (8%)
- Lane (8%)
- Marion (7%)
- Gilliam (0%)

For details on your wasteshed, see: <a href="http://www.oregon.gov/deq/mm/Pages/Paint.aspx">http://www.oregon.gov/deq/mm/Pages/Paint.aspx</a>



#### Questions for PaintCare or DEQ?

Rachel Harding <u>Rachel.Harding@deq.oregon.gov</u> <u>http://www.oregon.gov/deq/mm/Pages/Paint.aspx</u>



## **Title VI and alternative formats**

DEQ does not discriminate on the basis of race, color, national origin, disability, age or sex in administration of its programs or activities.

Visit DEQ's Civil Rights and Environmental Justice page.

<u>Español</u> | <u>한국어</u> | <u>繁體中文</u> | <u>Pусский</u> | <u>Tiếng Việt</u> | <u>Itếng Việt</u> | Contact: 800-452-4011 | TTY: 711 | <u>deqinfo@deq.state.or.us</u>

