

OREGON
DEPARTMENT
OF GEOLOGY
AND MINERAL
INDUSTRIES

**2023-25 Governor's Recommended Budget** 

## **Contents**

DOGAMI 2023-25 Agency Request Budget	
Certification	5
LEGISLATIVE ACTION	7
House Bill 5010: March 22, 2021	7
AGENCY SUMMARY	8
Agency Summary Narrative	8
Budget Summary Graphics	
Mission Statement and Statutory Authority	10
Agency Strategic Framework	11
Key Performance Measures (KPMs)	12
Proposed KPMs	12
Natural Hazards Focus Area	
Earth Science Focus Area	14
Resource Management Focus Area	15
Governance & Operations Focus Area	
Outreach & Education Focus Area	
Criteria for 2023-25 Budget Development	
2023-25: Focus on a Resilient Future Looking Program	18
Summary of 2023-25 Biennium Budget (ORBITS BDV104)	19
AGENCY WIDE PROGRAM UNIT SUMMARY (ORBITS BPR010)	31
Program Prioritization for 2023-25 (107BF23)	32
10% Reductions Options Form (107BF17)	
Organization Charts	
2021-2023 Agency Organization Chart: Legislatively Adopted Budget	36
2023-2025 Agency Organization Chart: Governor's Recommended Budget	37

SUMMARY of 2023-25 BienniuM BUDGET (ORBITS BDV104)	38
ORBITS Agency-wide Program Unit Summary (ORBITS BPR010)	50
2023-25 REVENUES	51
Revenue Forecast Graphic	51
2023-25 Agency Wide Funds by Source (excluding General Funds and Lottery Funds)Funds	51
Revenue Forecast Narrative	51
Detail of Lottery Funds, Other Funds, and Federal Funds Revenue (ORBITS BPR012)	53
GEOLOGICAL SURVEY & SERVICES PROGRAM	56
Organization Charts	56
2021-2023 Geological Survey & Services Organization Chart: Legislatively Adopted Budget	56
2023-25 Geological Survey & Services Organization Chart: Agency Request Budget	57
Geological Survey & Services (GS&S) Program Executive Summary	58
Primary Program Contact	58
Historic Budget Performance	58
Program Funding and Request	
Geological Survey & Services Program Overview	59
Program Overview	59
Program Description	
Program Justification & Link to Long-Term Focus Areas	
Program Performance	
Enabling Legislation	62
Funding Streams	
Comparison to 2021-23 Funding	
Geological Survey & Services Program Unit Narrative	
Geological Survey & Services Packages	
Essential and Policy Package Fiscal Impact Summary (ORBITS BPR013)	
Detail of Lottery Funds, Other Funds, and Federal Funds Revenue (ORBITS BPR012)	81
MINERAL LAND REGULATION & RECLAMATION PROGRAM	
Organization Charts	
2021-2023 Mineral Land Regulation & Reclamation Organization Chart: Legislatively Adopted Budget	
2023-2025 Mineral Land Regulation & Reclamation Organization Chart: Agency Request Budget	
Mineral Land Regulation & Reclamation (MLRR) Executive Summary	
Primary Program Contact	84

Historical Budget Performance	84
Mineral Land Regulation & Reclamation Program Narrative	84
Program Funding and Request	84
Program Overview	84
Program Description	84
Program Justification & Link to the Governor's Long- Term Focus Areas	85
Program Performance	86
Enabling Legislation	86
Funding Streams	86
Comparison to 2012-25 Funding	86
MLRR Program Unit Narrative	87
Mineral Land Regulation & Reclamation Program Essential and Policy Packages (ORBITS BPR013)	88
Policy Option Package 101 - ePermitting and IT Modernization	101
Purpose	101
How Achieved	101
Staffing Impact	101
Quantifying Results	101
Revenue Sources	101
Policy Option Package 104 - Consolidated Mining Permit Lead	102
Purpose	102
How Achieved	102
Staffing Impact	102
Quantifying Results	102
Revenue Sources	102
Policy Option Package 106 - Infrastructure Permit Support Program	103
Purpose	103
How Achieved	103
Staffing Impact	103
Quantifying Results	103
Revenue Sources	103
Policy Option Package 107 - Unpermitted Surface Mining Program	104
Purpose	104
How Achieved	104
Staffing Impact	104

Quantifying Results	104
Revenue Sources	104
Detail of Lottery Funds, Other Funds, and Federal Funds Revenue (ORBITS BPR012)	105
SPECIAL REPORTS	106
Summary Cross Reference Listings and Packages (ORBITS BSU003A)	106
Policy Packages LIST by Priority (ORBITS BSU-004A)	
Position Budget Report List by DCR (ORBITS PICS100)	
Affirmative Action Report	

## **CERTIFICATION**

I hereby certify that the accompanying summary and detailed statements are true and correct to the best of my knowledge and belief and that the accuracy of all numerical information has been verified.

Department of Geology and Mi	neral Industries	800 NE Oregon St, Suite 965, Portlan	nd, Oregon 97232
AGENCY NAME		AGENCY ADDRESS	
DocuSigned by:  July 11. Useful  307D82243FE8485  SIGNATURE		Governing Board Chair TITLE	
Notice: Requests of agencies headed by a board or commission must be approved by official action of those bodies and signed by the board or commission chairperson. The requests of other agencies must be approved and signed by the agency director or administrator.	Agency Request	_XX_ Governor's Budget	Legislatively Adopted
2023-25			10 <del>7</del> BF01
Agency Request	X Governor's Budget	Legislatively Adopted	Budget Page <u>5</u>

This page intentionally left blank.

\_\_ Agency Request

X Governor's Budget

\_\_ Legislatively Adopted

## **LEGISLATIVE ACTION**

House Bill 5010: March 22, 2021

81st OREGON LEGISLATIVE ASSEMBLY-2021 Regular Session

# Enrolled

# House Bill

printed pursuant to House Rule 12.00. of Administrative Services) Presession filed (at the

CHAPTER

Ž

and declaring an emergency to the financial administration of the State Department of Geology and Mineral Industries;

It Enacted by the People of the State of Oregon:

State of Geology

following purposes: Geology and

other law limiting beginning July 1, 2021, as the maximum limit for expenditures, the amount

Agency Request

\_X\_ Governor's Budget

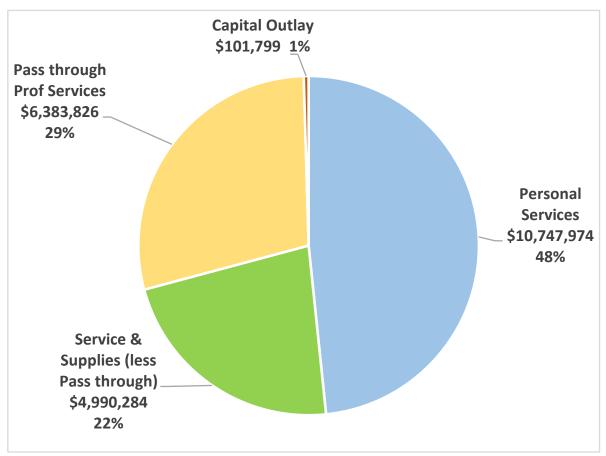
Legislatively Adopted

Budget Page \_\_7

## **AGENCY SUMMARY**

## **Agency Summary Narrative**

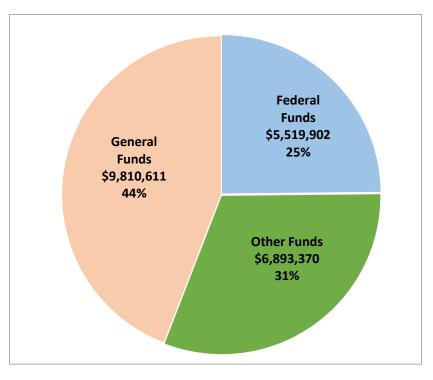
## **Budget Summary Graphics**



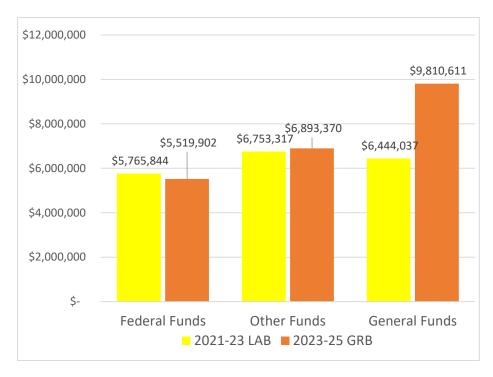
2023-25 Agency Expenditures by Expenditure Type (GRB)

\_\_\_\_ Agency Request \_\_\_\_ X\_ Governor's Budget \_\_\_\_ Legislatively Adopted \_\_\_\_ Budget Page \_\_8\_

## **Budget Summary Graphics (continued)**



2023-25 Distribution by Fund Type (GRB)



Comparison of 2021-23 LAB with the 2023-25 GRB

#### **Mission Statement and Statutory Authority**

#### Mission and Vision

- The Department of Geology and Mineral Industries (DOGAMI) provides earth science information and regulation to make Oregon safe and prosperous.
- Through science and stewardship, DOGAMI is working toward an Oregon where:
  - People and places are prepared for natural hazards
  - Decisions for Oregon's future always consider natural hazards
  - Resource potential is fully understood and responsibly developed
  - Earth science contributes to the health of our coast, rivers, forests and other ecosystems
  - Geologic learning and discovery abound
- The Agency is guided by a five-member Governing Board appointed by the Governor and confirmed by the Senate. The Board sets Agency policy and oversees general operations and adopts a strategic plan every six years to advance DOGAMI's mission and objectives. As active members of their communities, Board members provide an important connection between Oregonians and DOGAMI's work.
- Statutory Authority:
  - ORS 516: Establishes DOGAMI as Oregon's source of geologic resource and hazard science, and outlines the Agency's responsibilities for developing maps, reports, data, and other information to help Oregon manage natural resources and better understand and prepare for natural hazards.
  - ORS 517, 520 and 522: Establish DOGAMI's regulatory authority for overseeing surface mining, oil and gas exploration and production, and

geothermal exploration and production, as well as working to minimize impacts of natural resource extraction and to maximize opportunities for land reclamation.

- Additional Statutes:
  - Mapping landslides (ORS 195)
  - Developing tsunami warning systems and information in cooperation with the Office of Emergency Management (ORS 401)
  - Other Statutes pertaining to the Agency:
  - ORS 184: Land use
  - ORS 197: Role in planning and statewide planning goals
  - ORS 215: Geologic resources relative to agricultural land
  - ORS 273: Specific specialty services to Division of State Lands
  - ORS 274: Consultation and archiving relative to submerged and submersible lands
  - ORS 455: Mapping tsunami inundation along Oregon's coast, seismic safety of school and critical facility buildings, consultation on determining the impact of possible tsunamis on proposed development
  - ORS 536: Agency actions to conform to policy of Water Resources Commission
  - ORS 537: Coordination with Water Resources Department in geothermal matters
  - ORS 401.910: Grant program for seismic rehabilitation of certain facilities
  - ORS 659A.885: Energy Infrastructure Resilience

\_\_\_ Agency Request

X Governor's Budget

Legislatively Adopted

#### **Administrative Rules**

OAR Chapter 632



Oregon Department of Geology and Mineral Industries staff conducting field mapping and research.

## **Agency Strategic Framework**

The Agency is currently updating its strategic plan to align with the future needs of Oregonians. The new plan will reflect Oregon's resource potential, and unique geological hazards. The prior 2015-2021 Strategic Framework provided shared goals and objectives to guide the Agency's progress over the past six years. The Strategic

Framework established five focus areas and set a high-level goal and goal-advancing objectives for each area. Short-term initiatives were developed during each biennium to advance specific goals and objectives of the Governor's Long-Term Focus Areas. The Agency's Key Performance Measures align with the framework's five focus areas.

\_\_\_\_ Agency Request \_\_\_\_ X\_ Governor's Budget \_\_\_\_\_ Legislatively Adopted Budget Page \_\_\_\_ 11\_

## **Key Performance Measures (KPMs)**

### **Proposed KPMs**

The Agency is proposing the revision of Key Performance Measure, *KPM #4 - Permitted mine sites inspected biennially.* Field inspections are crucial for DOGAMI's regulation of surface mining. Field inspections allow staff to prevent potential violations or offsite impacts through education and building positive working relations with operators. Field inspections are also key to uncovering problems when they do occur, and the first step toward resolving them.

The revised *KPM #4 - Active Mine Sites Inspected Annually* maintains the focus on inspections as a critical regulatory function of the program but revises the KPM to better represent the appropriate population of sites to be visited and realistic frequency of visits under existing staff resources. The revision ensures that the full population of active sites, both permitted and unpermitted, are included in the measure. This revision also expands the types of inspections included in the calculation, to include remotely sensed imagery review. The target for the first year of implementation will be 20%, with all active sites visited within a five-year period.

#### **Continuing KPMs**

The Agency is retaining the remining five existing KPMs as follows:

The existing *KPM #1 – Hazard and Risk Assessment Completion* measures the percent of population residing in Oregon Urban Growth Boundary Areas that have completed geologic hazard and risk assessments suitable to initiate Department of Land Conservation and Development goal 7 planning for earthquake, landslide, tsunami, coastal erosion, volcanic and flooding hazards.

The existing *KPM #2 – Detailed Geologic Map Completion* measures the percent of Oregon where geologic data in the form of high-resolution maps have been completed to be used for local problem solving.

The existing *KPM #3 - Lidar Data Completion* measures the percent of Oregon with lidar data at USGS quality level 2 or better (density and accuracy).

The existing *KPM #5 - Customer Service* measures the percentage of customers rating their satisfaction with Agency services as "good" or "excellent" for the categories of helpfulness, accuracy, expertise, availability of information, timeliness, and overall service.

The existing *KPM #6 – Governance* measures whether Agency operations meet best practices; performance is assessed by the DOGAMI Governing Board.

#### **Natural Hazards Focus Area**

**Long-Term Goal:** Create and compile comprehensive assessments of natural hazards and community vulnerability and promote risk reduction strategies to build resilient communities.

#### Objectives:

- Map, model, and monitor hazards related to earthquakes, landslides, volcanoes, floods and post-wildfire events, the coast, tsunamis, toxic minerals, and climate change.
- Collect information, including lidar data, physical landscape change data, and inventories of the built environment, to assess the vulnerability and risk of communities to natural hazards.
- Promote probabilistic assessments of natural hazards to allow comparison of risks from all hazards, and to inform mitigation decisions.
- Support agencies and local governments in developing regulatory frameworks and tools to mitigate hazards.
- Collect and distribute data to inform response and recovery following natural disasters and preserve disaster data for future scientific study.

#### **Key Performance Measures:**

KPM #1 – Hazard and Risk Assessment Completion KPM #3 – Lidar Data Completion

KPM #5 - Customer Service

# **Governor's Long-Term Focus Areas:** Healthy, Safe Communities **Agency 2023-25 Initiatives:**

 Accelerate development of consistent, complete natural hazard risk assessments that support Oregon's communities in setting preparedness priorities and identifying mitigation actions.  Collaborate with government and community partners to continue the state's progress on Cascadia Subduction Zone earthquake preparedness priorities as framed by the Oregon Resilience Plan.

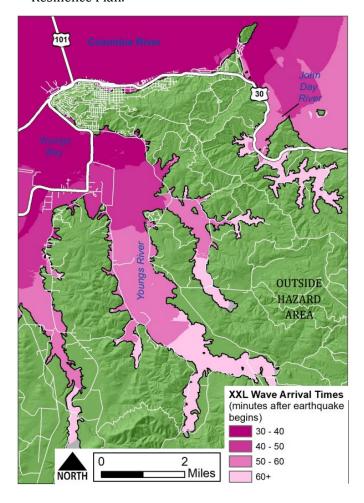


Illustration of tsunami wave arrivals after an XXL Cascadia subduction zone earthquake for the Astoria region (Gabel et al, 2022)

\_\_\_\_ Agency Request

X Governor's Budget

Legislatively Adopted

#### **Earth Science Focus Area**

**Long-Term** Goal: Acquire and organize complete and current descriptions of Oregon's geology, landforms, and geo-processes to assess mineral and aggregate resources, aquifer potential, and natural hazards, to support healthy ecosystems, and to guide safe and prudent rural and urban development.

#### Objectives:

- Develop data, maps and models describing Oregon's geology, tectonics, landscape and processes that shape it.
- Collect information on geothermal, metallic and aggregate mineral resources of Oregon.
- Acquire, organize and distribute high resolution lidar and other remotely sensed imagery for the state.
- Develop and maintain earth science databases to broadly support the mission of the Agency and other professionals working to keep Oregon's coast, rivers, forests, and other ecosystems healthy.
- Design earth science information products that effectively reach a wide audience.

#### Key Performance Measures:

KPM #2 - Detailed Geologic Map Completion


KPM #3 - Lidar Data Completion

KPM #5 - Customer Service

**Governor's Long-Term Focus Areas:** Healthy, Safe Communities; Responsible Environmental Stewardship; A Thriving Statewide Economy.

#### *Agency 2023-25 Initiatives:*

- Initiate water and critical mineral resource assessments.
- Acquire new lidar data for areas prioritized in Oregon.
- Complete high resolution geologic maps for local problem solving.



Geologic map of the Wolf Run and northern part of the Friend 7.5' quadrangles, Wasco County, Oregon (McClaughry et al. 2021).

#### **Resource Management Focus Area**

**Long-Term Goal:** Administer effective and balanced regulation of mineral, oil and gas, and geothermal energy development to support the environment, economy, and people of Oregon.

#### Objectives:

- Provide the regulatory framework to ensure beneficial reclamation and restoration of disturbed lands.
- Increase understanding of cultural, environmental, and economic effects of mining.
- Ensure mitigation of mining's impacts, including those to water and air quality, habitat, waterways, and slope stability.
- Improve the efficiency of the regulatory programs by using appropriate and emerging technologies.
- Develop practices and procedures to assist mine operators in meeting emerging resource management challenges.
- Continually improve communication and coordination with stakeholders to support resource stewardship.

#### **Key Performance Measures:**

KPM #4 – Percent of Active Mines Sites Inspected Annually (proposed revised in 23-25)

KPM #5 - Customer Service

**Governor's Long-Term Focus Areas:** Responsible Environmental Stewardship; A Thriving Statewide Economy

#### Agency 2023-25 Initiatives:

- Support essential program services for the efficient permitting and monitoring of mineral, oil and gas, and geothermal sites.
- Develop and implement a comprehensive online permit

- application and tracking system, See additional detail in Policy Package 101.
- Deliver robust consolidated mining permits. See additional detail in Policy Package 104.
- Proactively react to State infrastructure goals. See additional detail in Policy Package 106.
- Protect state resources. See additional detail in Policy Package 107.



DOGAMI inspection of ongoing mining operations as part of its Mineral Land Regulation and Reclamation program is critical to ensuring compliance and protecting natural resources.

\_\_ Agency Request

X Governor's Budget

\_\_ Legislatively Adopted

#### **Governance & Operations Focus Area**

**Long-Term Goal:** Provide leadership, develop partnerships, and maintain professional standards to optimize operations to achieve the Agency's mission.

#### **Objectives:**

- Secure sustainable funding sources to provide for continuity of Agency operations and services.
- Continue to assess and improve Agency performance in areas including fiscal management, business continuity planning, communication strategies, and customer satisfaction.
- Seek opportunities for partnerships that leverage our ability to effectively implement programs and expand the use of Agency information.
- Support and facilitate the Governing Board's efforts to promote Agency activities.
- Conduct business and operations safely and efficiently, with guidance from consistent and up-to-date Agency polices.

#### **Key Performance Measures:**

KPM #5 - Customer Service

KPM #6 - Governance

Governor's Long-Term Focus Area: A Thriving Statewide Economy

#### Agency 2023-25 Initiatives:

- Maintain current business operation best practices to support the long- term success of changes already in place.
- Build internal processes that benefit the Agency and track internal metrics.

- Continue to examine the business model of the Geological Survey & Services program to identify services that are most important to Oregon, challenges to providing those services, and options for funding and delivering services long-term.
- Build the Agency's operational efficiency, oversight of operations, and leadership capacity through improvements to the agency's organizational structure and addition of business office staff. See additional detail in Policy Packages 101, 104, 106, 107.
- Position the Agency as a key State Agency in strategic planning for economic opportunities and resource management.
- The Agency will work closely with other State Geological Surveys around the United States to advance national policies that benefit Oregonians.

\_ Agency Request

X Governor's Budget

Legislatively Adopted

#### **Outreach & Education Focus Area**

**Long-Term Goal:** Provide earth science, resource management, and natural hazards information to support decisions and solutions on individual, local, regional, and statewide levels.

#### Objectives:

- Raise awareness of, support for, and engagement in the Agency's efforts to achieve a safe and prosperous Oregon.
- Reach wider audiences with Agency information by improving existing or adding new communication channels.
- Promote hazard awareness and preparedness.
- Inspire geologic exploration and discovery.
- Expand the use of Agency information through partnerships, collaboration and coordination, active engagement, and other communication strategies.

#### **Key Performance Measures:**

KPM #1 – Hazard and Risk Assessment Percent Completion

KPM #2 – Detailed Geologic Map Percent Completion

KPM #3 - Lidar Data Percent Completion

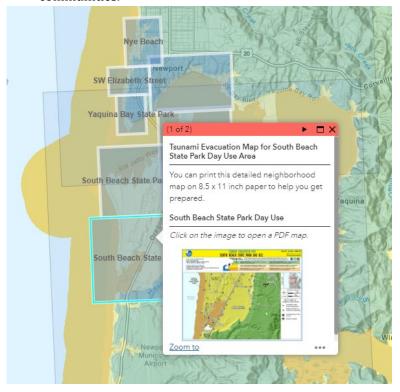
KPM #4 – Percent of Active Mines Sites Inspected Annually (proposed revised in 23-25)

KPM #5 - Customer Service

*Governor's Long-Term Focus Areas:* Safer, Healthier Communities; A Thriving Oregon Economy

#### Agency 2023-25 Initiative:

- Continue enhancing Agency website to improve accessibility to DOGAMI information.
- Build out accessible social media content through various platforms. Reach and support a broad range of Oregon communities.



Online interactive story maps provide context for DOGAMI's tsunami evacuation maps and allow viewers to download PDF brochures for their neighborhoods.

\_\_ Agency Request

X Governor's Budget

\_\_\_ Legislatively Adopted

### Criteria for 2023-25 Budget Development

The Agency continues to strengthen the recent progress made within each program area and business operations. The Agency manages over 32 active grants and contracts at any given time within recent biennia.

2023-25: Focus on a Resilient Future Looking Program

The Agency's 2023-25 focus is to continue building a strong operational foundation while maintaining a strong science presence, thereby achieving its mission of providing earth science information and regulation to make Oregon safe and prosperous.

The Agency is positioned to develop resources for the State and help mitigate geohazards, the Agency Request Budget includes the following Policy Option Packages:

- Policy Option Package 101 ePermitting and IT Modernization
- Policy Option Package 104 Consolidated Mining Permit Lead
- Policy Option Package 106 Infrastructure Permit Support Program
- Policy Option Package 107 Unpermitted Surface Mining Program

In achieving these priority initiatives, the Agency ensures continued progress for the State and positions the Agency for the challenges that a rapidly changing global dynamic presents.

\_Agency Request

X Governor's Budget

\_\_\_ Legislatively Adopted

# **SUMMARY OF 2023-25 BIENNIUM BUDGET (ORBITS BDV104)**

#### Summary of 2023-25 Biennium Budget

Geology & Mineral Industries, Dept of Geology & Mineral Industries, Dept of

Governor's Budget

Cross Reference Number: 63200-000-00-00-00000

<b>ZUZ</b> 3	-25	סוע	mm	Ium

Description	Positions	Full-Time Equivalent (FTE)	ALL FUNDS	General Fund	Lottery Funds	Other Funds	Federal Funds	Nonlimited Other Funds	Nonlimited Federal Funds
2021-23 Leg Adopted Budget	35	34.67	18,800,666	6,339,401	-	6,689,178	5,772,087	-	-
2021-23 Emergency Boards	-	-	162,532	104,636		64,139	(6,243)	-	-
2021-23 Leg Approved Budget	35	34.67	18,963,198	6,444,037		6,753,317	5,765,844	-	-
2023-25 Base Budget Adjustments									
Net Cost of Position Actions									
Administrative Biennialized E-Board, Phase-Out	(1)	(0.75)	(382,183)	286,533		(115,544)	(553,172)	-	
Estimated Cost of Merit Increase			-	-			-	-	-
Base Debt Service Adjustment			-	-	-	-	-	-	-
Base Nonlimited Adjustment			-	-	-		-	-	-
Capital Construction			-	-	-		-	-	-
Subtotal 2023-25 Base Budget	34	33.92	18,581,015	6,730,570		6,637,773	5,212,672	-	-
Essential Packages									
010 - Non-PICS Pers Svc/Vacancy Factor									
Vacancy Factor (Increase)/Decrease	-	-	(2,267)	1,075		(9,980)	6,638	-	-
Non-PICS Personal Service Increase/(Decrease)	-	-	(2,625)	(3,483)	-	(1,859)	2,717	-	-
Subtotal	-	-	(4,892)	(2,408)	-	(11,839)	9,355	-	-
020 - Phase In / Out Pgm & One-time Cost									
021 - Phase-in	-	-	-	-	-	-	-	-	-
022 - Phase-out Pgm & One-time Costs	-	-	-	-	-		-	-	-
Subtotal	-	-	-	-			-	-	-
030 - Inflation & Price List Adjustments									
Cost of Goods & Services Increase/(Decrease)	-	-	674,223	172,974		213,190	288,059	-	-
State Gov"t & Services Charges Increase/(Decrease	)		253,772	253,772	-	-	-	-	-
02/09/23 7:48 AM			Page	1 of 12			BD	V104 - Biennial I	Budget Summary

7.40 AW

**Agency Request** 

X Governor's Budget

\_ Legislatively Adopted

#### Summary of 2023-25 Biennium Budget

Geology & Mineral Industries, Dept of Geology & Mineral Industries, Dept of 2023-25 Biennium Governor's Budget Cross Reference Number: 63200-000-00-00-00000

Description	Positions	Full-Time Equivalent (FTE)	ALL FUNDS	General Fund	Lottery Funds	Other Funds	Federal Funds	Nonlimited Other Funds	Nonlimited Federal Funds
Subtotal	-	-	927,995	426,746		- 213,190	288,059	-	-
040 - Mandated Caseload									
040 - Mandated Caseload	-	-	-	-			-	-	-
050 - Fundshifts and Revenue Reductions									
050 - Fundshifts	-	-	-	-			-	-	-
060 - Technical Adjustments									
060 - Technical Adjustments	-	-	-	-			-	-	-
Subtotal: 2023-25 Current Service Level	34	33.92	19,504,118	7,154,908		- 6,839,124	5,510,086	-	-

02/09/23 Page 2 of 12 BDV104 - Biennial Budget Summary 7:48 AM BDV104

\_\_\_ Agency Request

X Governor's Budget

\_\_\_ Legislatively Adopted

#### Summary of 2023-25 Biennium Budget

Geology & Mineral Industries, Dept of Geology & Mineral Industries, Dept of 2023-25 Biennium Governor's Budget Cross Reference Number: 63200-000-00-00-00000

Description	Positions	Full-Time Equivalent (FTE)	ALL FUNDS	General Fund	Lottery Funds	Other Funds	Federal Funds	Nonlimited Other Funds	Nonlimited Federal Funds
Subtotal: 2023-25 Current Service Level	34	33.92	19,504,118	7,154,908		6,839,124	5,510,086	-	-
070 - Revenue Reductions/Shortfall									
070 - Revenue Shortfalls	-	-	-	-			-	-	-
Modified 2023-25 Current Service Level	34	33.92	19,504,118	7,154,908		6,839,124	5,510,086	-	-
080 - E-Boards									
081 - June 2022 Emergency Board	-	-	-	-			-	-	-
Subtotal Emergency Board Packages	-	-	-	-			-	-	-
Policy Packages									
090 - Analyst Adjustments	-	0.08	17,848	4,462		3,570	9,816	-	-
091 - Additional Analyst Adjustments	-	-	-	-			-	-	-
092 - Statewide AG Adjustment	-	-	(7,852)	(1,114)	-	(6,738)	-	-	-
093 - Statewide Adjustment DAS Chgs	-	-	(181,994)	(181,994)		-	-	-	-
101 - MLRR ePermitting	2	2.00	1,818,106	2,000,000		(181,894)	-	-	-
102 - OMP: Water Resource & Mineral Resource	-	-	-	-		-	-	-	-
103 - OHM: Post-Fire Debris Flow Risk Assessment	-	-	-	-			-	-	-
104 - Consolidated Mining Permit Lead	1	1.00	239,308	-		239,308	-	-	-
105 - Coordinator, Office Spec, Position Adjustment	-	-	-	-			-	-	-
106 - Infrastructure Permit Support	2	2.00	422,700	422,700			-	_	-
107 - Unpermitted Surface Mining Program	2	2.00	411,649	411,649			-	-	-
108 - Probabilistic Tsunami Hazard Mapping	-	-	-	-			-	-	-
Subtotal Policy Packages	7	7.08	2,719,765	2,655,703	-	54,246	9,816	-	-
Total 2023-25 Governor's Budget	41	41.00	22,223,883	9,810,611		6,893,370	5,519,902	-	-

Page 3 of 12

**Agency Request** 

02/09/23

7:48 AM

X Governor's Budget

\_\_\_ Legislatively Adopted

Budget Page 21

BDV104

BDV104 - Biennial Budget Summary

#### Summary of 2023-25 Biennium Budget

Geology & Mineral Industries, Dept of Geology & Mineral Industries, Dept of 2023-25 Biennium Governor's Budget Cross Reference Number: 63200-000-00-00-00000

Description	Positions	Full-Time Equivalent (FTE)	ALL FUNDS	General Fund	Lottery Funds	Other Funds	Federal Funds	Nonlimited Other Funds	Nonlimited Federal Funds
Percentage Change From 2021-23 Leg Approved Budget	17.14%	18.26%	17.19%	52.24%		2.07%	-4.27%	_	
Percentage Change From 2023-25 Current Service Level		20.87%	13.94%			0.79%	0.18%	-	

02/09/23 Page 4 of 12 BDV104 - Biennial Budget Summary 7:48 AM BDV104

\_\_ Agency Request

X Governor's Budget

\_\_\_ Legislatively Adopted

#### Summary of 2023-25 Biennium Budget

Geology & Mineral Industries, Dept of **Geologic Survey** 2023-25 Biennium

Governor's Budget

Cross Reference Number: 63200-010-00-00-00000

Description	Positions	Full-Time Equivalent (FTE)	ALL FUNDS	General Fund	Lottery Funds	Other Funds	Federal Funds	Nonlimited Other Funds	Nonlimited Federal Funds
2021-23 Leg Adopted Budget	23	22.62	14,582,281	6,339,401		- 2,470,793	5,772,087	-	
2021-23 Emergency Boards	-	-	93,269	104,636		- (5,124)	(6,243)	-	
2021-23 Leg Approved Budget	23	22.62	14,675,550	6,444,037		- 2,465,669	5,765,844	-	
2023-25 Base Budget Adjustments									
Net Cost of Position Actions									
Administrative Biennialized E-Board, Phase-Out	-	-	(349,609)	286,533		- (82,970)	(553,172)	-	
Estimated Cost of Merit Increase			-	-			-	-	
Base Debt Service Adjustment			-	-			-	-	
Base Nonlimited Adjustment			-	-			-	-	
Capital Construction			-	-			-	-	
Subtotal 2023-25 Base Budget	23	22.62	14,325,941	6,730,570		- 2,382,699	5,212,672	-	
Essential Packages									
010 - Non-PICS Pers Svc/Vacancy Factor									
Vacancy Factor (Increase)/Decrease	-	-	10,360	1,075		- 2,647	6,638	-	
Non-PICS Personal Service Increase/(Decrease)	-	-	166	(3,483)		- 932	2,717	-	
Subtotal	-	-	10,526	(2,408)		- 3,579	9,355	-	
020 - Phase In / Out Pgm & One-time Cost									
021 - Phase-in	-	-	-	-			-	-	
022 - Phase-out Pgm & One-time Costs	-	-	-	-			-	-	
Subtotal	-	-	-	-			-	-	
030 - Inflation & Price List Adjustments									
Cost of Goods & Services Increase/(Decrease)	-	-	579,758	172,974		- 118,725	288,059	-	
State Gov"t & Services Charges Increase/(Decrease	:)		253,772	253,772			-	-	
02/09/23 7:48 AM			Page	e 5 of 12			BD	V104 - Biennial I	Budget Summa

**Agency Request** 

X Governor's Budget

Legislatively Adopted

#### Summary of 2023-25 Biennium Budget

Geology & Mineral Industries, Dept of Geologic Survey 2023-25 Biennium Governor's Budget

Cross Reference Number: 63200-010-00-00-00000

Description	Positions	Full-Time Equivalent (FTE)	ALL FUNDS	General Fund	Lottery Funds	Other Funds	Federal Funds	Nonlimited Other Funds	Nonlimited Federal Funds
Subtotal	-	-	833,530	426,746		118,725	288,059	-	-
040 - Mandated Caseload									
040 - Mandated Caseload	-	-	-	-			-	-	-
050 - Fundshifts and Revenue Reductions									
050 - Fundshifts	-	-	-	-	-		-	-	-
060 - Technical Adjustments									
060 - Technical Adjustments	-	-	-	-	-		-	-	-
Subtotal: 2023-25 Current Service Level	23	22.62	15,169,997	7,154,908		2,505,003	5,510,086	-	-

02/09/23 Page 6 of 12 BDV104 - Biennial Budget Summary 7:48 AM BDV104

\_\_ Agency Request

X Governor's Budget

\_\_\_ Legislatively Adopted

#### Summary of 2023-25 Biennium Budget

Geology & Mineral Industries, Dept of Geologic Survey 2023-25 Biennium Governor's Budget Cross Reference Number: 63200-010-00-00-00000

Description	Positions	Full-Time Equivalent (FTE)	ALL FUNDS	General Fund	Lottery Funds	Other Funds	Federal Funds	Nonlimited Other Funds	Nonlimited Federal Funds
Subtotal: 2023-25 Current Service Level	23	22.62	15,169,997	7,154,908		- 2,505,003	5,510,086	-	
070 - Revenue Reductions/Shortfall									
070 - Revenue Shortfalls	-	-	-	-			-	-	
Modified 2023-25 Current Service Level	23	22.62	15,169,997	7,154,908		- 2,505,003	5,510,086	-	
080 - E-Boards									
081 - June 2022 Emergency Board	-	-	-	-			-	-	
Subtotal Emergency Board Packages	-	-	-	-			-	-	
Policy Packages									
090 - Analyst Adjustments	-	0.08	17,848	4,462		- 3,570	9,816	-	
091 - Additional Analyst Adjustments	-	-	-	-			-	-	
092 - Statewide AG Adjustment	-	-	(1,114)	(1,114)			-	-	
093 - Statewide Adjustment DAS Chgs	-	-	(181,994)	(181,994)			-	-	
101 - MLRR ePermitting	-	-	-	-			-	-	
102 - OMP: Water Resource & Mineral Resource	-	-	-	-			-	-	
103 - OHM: Post-Fire Debris Flow Risk Assessment	-	-	-	-			-	-	
104 - Consolidated Mining Permit Lead	-	-	-	-			-	-	
105 - Coordinator, Office Spec, Position Adjustment	-	-	-	-			-	-	
106 - Infrastructure Permit Support	-	-	-	-			-	-	
107 - Unpermitted Surface Mining Program	-	-	-	-			-	-	
108 - Probabilistic Tsunami Hazard Mapping	-	-	-	-			-	-	
Subtotal Policy Packages	-	0.08	(165,260)	(178,646)		- 3,570	9,816	-	
Total 2023-25 Governor's Budget	23	22.70	15,004,737	6,976,262		- 2,508,573	5,519,902	-	

02/09/23 7:48 AM Page 7 of 12

BDV104 - Biennial Budget Summary BDV104

\_\_ Agency Request

X Governor's Budget

\_\_ Legislatively Adopted

#### Summary of 2023-25 Biennium Budget

Geology & Mineral Industries, Dept of Geologic Survey 2023-25 Biennium Governor's Budget

Cross Reference Number: 63200-010-00-00-00000

2020 20 Dicimiani									
Description	Positions Full-Time Equivalent (FTE)		ALL FUNDS	General Fund	Lottery Funds	Other Funds	Federal Funds	Nonlimited Other Funds	Nonlimited Federal Funds
Percentage Change From 2021-23 Leg Approved Budget	-	0.35%	2.24%	8.26%	-	1.74%	-4.27%	-	-
Percentage Change From 2023-25 Current Service Level	_	0.35%	-1.09%	-2.50%		0.14%	0.18%	-	_

02/09/23 Page 8 of 12 BDV104 - Biennial Budget Summary 7:48 AM BDV104

\_\_ Agency Request

X Governor's Budget

\_\_\_ Legislatively Adopted

#### Summary of 2023-25 Biennium Budget

Geology & Mineral Industries, Dept of Mined Land Reclamation 2023-25 Biennium Governor's Budget
Cross Reference Number: 63200-020-00-00000

Description	Positions	Full-Time Equivalent (FTE)	ALL FUNDS	General Fund	Lottery Funds	Other Funds	Federal Funds	Nonlimited Other Funds	Nonlimited Federal Funds
2021-23 Leg Adopted Budget	12	12.05	4,218,385	-		4,218,385			-
2021-23 Emergency Boards	-	-	69,263	-		69,263			-
2021-23 Leg Approved Budget	12	12.05	4,287,648	-		4,287,648			-
2023-25 Base Budget Adjustments									
Net Cost of Position Actions									
Administrative Biennialized E-Board, Phase-Out	(1)	(0.75)	(32,574)	-		(32,574)			-
Estimated Cost of Merit Increase			-	-		-			-
Base Debt Service Adjustment			-	-			-		-
Base Nonlimited Adjustment			-	-		-			-
Capital Construction			-	-		-			-
Subtotal 2023-25 Base Budget	11	11.30	4,255,074	-		4,255,074			-
Essential Packages									
010 - Non-PICS Pers Svc/Vacancy Factor									
Vacancy Factor (Increase)/Decrease	-	-	(12,627)	-		(12,627)			-
Non-PICS Personal Service Increase/(Decrease)	-	-	(2,791)	-		(2,791)			-
Subtotal	-	-	(15,418)	-		(15,418)	-		-
020 - Phase In / Out Pgm & One-time Cost									
021 - Phase-in	-	-	-	-					-
022 - Phase-out Pgm & One-time Costs	-	-	-	-			-		-
Subtotal	-	-	-	-					-
030 - Inflation & Price List Adjustments									
Cost of Goods & Services Increase/(Decrease)	-	-	94,465	-		94,465			-
Subtotal	-	-	94,465	-		94,465	-		-
02/09/23 7:48 AM			Page	9 of 12			ВІ	DV104 - Biennial	Budget Summary BDV104

Agency Request

X Governor's Budget

Budget Page 27

Legislatively Adopted

#### Summary of 2023-25 Biennium Budget

Geology & Mineral Industries, Dept of Mined Land Reclamation 2023-25 Biennium Governor's Budget

Cross Reference Number: 63200-020-00-00-00000

Description	Positions	Full-Time Equivalent (FTE)	ALL FUNDS	General Fund	Lottery Funds	Other Funds	Federal Funds	Nonlimited Other Funds	Nonlimited Federal Funds
040 - Mandated Caseload						-			
040 - Mandated Caseload	-	-	-	-			-	-	-
050 - Fundshifts and Revenue Reductions									
050 - Fundshifts	-	-	-	-			-	-	-
060 - Technical Adjustments									
060 - Technical Adjustments	-	-	-	-			-	-	-
Subtotal: 2023-25 Current Service Level	11	11.30	4,334,121			4,334,121	-	-	-

02/09/23 Page 10 of 12 BDV104 - Biennial Budget Summary 7:48 AM BDV104

\_\_\_ Agency Request

X Governor's Budget

\_\_\_ Legislatively Adopted

#### Summary of 2023-25 Biennium Budget

Geology & Mineral Industries, Dept of Mined Land Reclamation 2023-25 Biennium Governor's Budget Cross Reference Number: 63200-020-00-00-00000

Description	Positions	Full-Time Equivalent (FTE)	ALL FUNDS	General Fund	Lottery Funds	Other Funds	Federal Funds	Nonlimited Other Funds	Nonlimited Federal Funds
Subtotal: 2023-25 Current Service Level	11	11.30	4,334,121	-		- 4,334,121			
070 - Revenue Reductions/Shortfall									
070 - Revenue Shortfalls	-	-	-	-					
Modified 2023-25 Current Service Level	11	11.30	4,334,121	-		- 4,334,121			
080 - E-Boards									
081 - June 2022 Emergency Board	-	-	-	-					
Subtotal Emergency Board Packages	-	-	-	-					
Policy Packages									
090 - Analyst Adjustments	-	-	-	-					
091 - Additional Analyst Adjustments	-	-	-	-					
092 - Statewide AG Adjustment	-	-	(6,738)	-		- (6,738)			
093 - Statewide Adjustment DAS Chgs	-	-	-	-					
101 - MLRR ePermitting	2	2.00	1,818,106	2,000,000		- (181,894)			
102 - OMP: Water Resource & Mineral Resource	-	-	-	-					
103 - OHM: Post-Fire Debris Flow Risk Assessment	-	-	-	-					
104 - Consolidated Mining Permit Lead	1	1.00	239,308	-		- 239,308			
105 - Coordinator, Office Spec, Position Adjustment	-	-	-	-					
106 - Infrastructure Permit Support	2	2.00	422,700	422,700					
107 - Unpermitted Surface Mining Program	2	2.00	411,649	411,649					
108 - Probabilistic Tsunami Hazard Mapping	-	-	-	-					
Subtotal Policy Packages	7	7.00	2,885,025	2,834,349		50,676			
Total 2023-25 Governor's Budget	18	18.30	7,219,146	2,834,349	,	- 4,384,797			

Page 11 of 12

**Agency Request** 

02/09/23

7:48 AM

X Governor's Budget

\_\_\_ Legislatively Adopted

Budget Page 29

BDV104

BDV104 - Biennial Budget Summary

#### Summary of 2023-25 Biennium Budget

Geology & Mineral Industries, Dept of Mined Land Reclamation 2023-25 Biennium Governor's Budget

Cross Reference Number: 63200-020-00-00-00000

Description	Positions	Full-Time Equivalent (FTE)	ALL FUNDS	General Fund	Lottery Funds	Other Funds	Federal Funds	Nonlimited Other Funds	Nonlimited Federal Funds
Percentage Change From 2021-23 Leg Approved Budget	50.00%	51.87%	68.37%	-	-	2.27%	-	_	-
Percentage Change From 2023-25 Current Service Level	63.64%	61.95%	66.57%	-	_	1.17%	-	_	_

02/09/23 Page 12 of 12 BDV104 - Biennial Budget Summary 7:48 AM BDV104

\_\_ Agency Request

X Governor's Budget

\_ Legislatively Adopted

# **AGENCY WIDE PROGRAM UNIT SUMMARY (ORBITS BPR010)**

Agencywide Program Unit Summary 2023-25 Biennium

Agency Number: 63200

Version: Y - 01 - Governor's Budget

Summary Cross Reference Number	Cross Reference Description	2019-21 Actuals	2021-23 Leg Adopted Budget	2021-23 Leg Approved Budget	2023-25 Agency Request Budget	2023-25 Governor's Budget	2023-25 Leg. Adopted Budget
010-00-00-0000	Geologic Survey			•	,		
	General Fund	4,582,975	6,339,401	6,444,037	9,705,917	6,976,262	-
	Other Funds	2,097,082	2,470,793	2,465,669	2,460,161	2,508,573	-
	Federal Funds	3,867,190	5,772,087	5,765,844	5,110,178	5,519,902	-
	All Funds	10,547,247	14,582,281	14,675,550	17,276,256	15,004,737	-
020-00-00-00000	Mined Land Reclamation						
	General Fund	-	-	-	3,246,000	2,834,349	-
	Other Funds	3,319,873	4,218,385	4,287,648	4,391,535	4,384,797	-
	All Funds	3,319,873	4,218,385	4,287,648	7,637,535	7,219,146	-
TOTAL AGENCY							
	General Fund	4,582,975	6,339,401	6,444,037	12,951,917	9,810,611	-
	Other Funds	5,416,955	6,689,178	6,753,317	6,851,696	6,893,370	-
	Federal Funds	3,867,190	5,772,087	5,765,844	5,110,178	5,519,902	-
	All Funds	13,867,120	18,800,666	18,963,198	24,913,791	22,223,883	-

Agency Request	Governor's Budget	Legislatively Adopted
2023-25 Biennium	Page	Agencywide Program Unit Summary - BPR010

\_\_\_ Agency Request

\_X\_ Governor's Budget

\_ Legislatively Adopted

# **Program Prioritization for 2023-25 (107BF23)**

	Program Prioritization for 2023-25																				
Ager	Agency Name: Department of Geology & Mineral Industries																				
		ennium		<b>-</b>											Agen	y Numb	er: 63200				
	Agency-Wide Priorities for 2023-25 Biennium																				
1	2	3	4	5	6	7		9	10	11	12	13	14	15	16	17	18	19	20	21	22
(ranke	ority d with lest y first)	Agency Initials	Program or Activity Initials	Program Unit/Activity Description	Identify Key Performance Measure(s)	Primary Purpose Program- Activity Code	GF	LF	OF	NL-OF	FF	NL-FF	TOTAL FU	NDS Pos	. FTE	New or Enhanced Program (Y/N)	Included as Reduction Option (Y/N)	Legal Req. Code (C, D, FM, FO, S)	Legal Citation	Explain What is Mandatory (for C, FM, and FO Only)	Comments on Proposed Changes to CSL included in Agency Request
1	40	DOGAMI	GS&S	Geologic Mapping and Resource Inventory - Acquire and organize complete and current descriptions of the geology, landforms, and geo-processes to assess resources and natural hazards, to support healthy ecosystems, and to guide safe and prudent rural and urban development.	KPM# 1: Hazard and Risk Assessment 2: Detailed Geologic Map	6	0	0	0	0	0	0	\$	- 0	0.00	N	N	S, FO	ORS 516	Federal grantees have specific data deliverables and other requirments to stay in federal compliance.	
2	30	DOGAMI	GS&S	Geologic Hazards and Risk Assessment - Create and compile comprehensive assessments of natural hazards and community wlnerability, and promote risk reduction strategies to build resilient communities.	KPM# 1: Hazard and Risk Assessment 2: Detailed Geologic Map	2	0	0	0	0	0	0	\$	- 0	0.00	N	N	S, FO	ORS 516	Federal grantees have specific data deliverables and other requirments to stay in federal compliance.	
3	50	DOGAMI	GS&S	Lidar - Collect high-resolution lidar data to support hazard studies, and multiple uses of lidar data by state and national partners.	KPM#3: Lidar data completion	2	0	0	0	0	0	0	\$	- 0	0.00	N	N	FO	ORS 516	Federal grantees require work to be completed to specific specifications and data to be acquired, quality checked and delivered according to agreement guidelines.	
4	20	DOGAMI	GS&S	Outreach and Education - Provide earth science, resource management, and natural hazards information to support decisions and solutions on individual, local, regional, and statewide levels.	ALL	12	0	0	0	0	0	0	\$	- 0	0.00	N	N	s	ORS 516, 517, 520, 522	-	-
5	70	DOGAMI	GS&S	Shared Services and Administration- Provide leadership, develop partnerships, and maintain professional standards to optimize operations to achieve the Agency's mission.	ALL	4	0	0	0	0	0	0	s	-	0 0.00	N	Y	s	ORS 516	-	
				GS&S PROGAM TOTALS			6,976,262		2,508,573	5,519,902			\$ 15,004,	737 4	1 41.00						

(Geological Survey & Services)

\_\_\_\_ Agency Request \_\_\_\_ X\_ Governor's Budget \_\_\_\_\_ Legislatively Adopted Budget Page \_\_\_32\_

	Program Prioritization for 2023-25																				
Age	ency Name: Department of Geology & Mineral Industries																				
	23-25 Bienium (GRB) Agency Number: 63200																				
					Agency-Wide	Prioritie	s for 2023-2	5 Bieni	nium												
1	2	3	4	5	6	7	8	9	10	11	12	13	14	15	16	17	18	19	20	21	22
(rank hig	ority ed with hest ity first)	Agency Initials	Program or Activity Initials	Program Unit/Activity Description	Identify Key Performance Measure(s)	Primary Purpose Program- Activity Code	GF	LF	OF	NL-OF	FF	NL-FF	TOTAL FUNDS	Pos.	FTE	New or Enhanced Program (Y/N)	Included as Reduction Option (Y/N)	Legal Req. Code (C, D, FM, FO, S)	Legal Citation	Explain What is Mandatory (for C, FM, and FO Only)	Comments on Proposed Changes to CSL included in Agency Request
1	1	DOGAMI	MLRR	Mineral Land Regulation and Reclamation Program (MLRR) - Administer effective and balanced regulation of mineral, oil and gas, and geothermal energy development to support the environment, economy, and people of Oregon.	KPM# 4: Percent of permitted sites inspected biennially	6	2,834,349		4,384,797		0	0	\$ 7,219,146	18	18.00	N	N	s	ORS 517, 520, 522		Pop 101 - ePermitting and IT Modernization. General Fund request for implementation costs.  POP 104 - Consolidated Mining Permit Lead. Costs supported by the permittee through cost recovery.  POP 106 - Infrastructure Permit Support Program. General Fund requested to support this effort driven from the Bipartisan Infrastructure.
2	2	DOGAMI	MLRR	Deposit Liability (Reclamation Funds) - Permitee obtained bond or security for reclamation cost if the agency were to perform reclamation of permitted site.	KPM# 4: Percent of permitted sites inspected biennially	6	0	0	0	0	0	0		0	0.00	N	N	s	ORS 517.810	-	Initias accure on in POP 107 - Unpermitted Surface Mining Program. General Fund supported to bring unpermitted and incorrectly permitted surface mining operation into compliance.
				OVERALL TOTAL (GS&S + MLRR)	2	Civil Justi Communi		Exists	6,893,370	5,519,902		C	\$ 22,223,883  Legal Requirer Constitutional Debt Service								

- 3 Consumer Protection
- 4 Administrative Function
- 5 Criminal Justice
- 6 Economic Development
- 7 Education & Skill Development
- 8 Emergency Services
- 9 Environmental Protection
- 11 Recreation, Heritage, or Cultural 12 Social Support

- FM Federal Mandatory FO Federal - Optional (once you choose to participate, certain requirements exist)
- S Statutory

Document criteria used to prioritize activities:

1. Does this activity directly satisfy Agency mission/core strategies?	Yes.	Ranking:	HIGH
$2. \ Could \ this \ activity \ be \ incorporated \ into \ another \ section?$	No.	Ranking:	HIGH
3. Is the activity a direct mandate or a service mandate?	Yes	Ranking:	HIGH
${\it 4. Could the Agency stay intact without this activity?}\\$	Yes	Ranking:	MEDIUM

(MLRR and Overall Total)

Agency Request	X Governor's Budget	Legislatively Adopted	Budget Page <u>33</u>
~ , ,			9 9

2023-25 ORBITS – 107BF23

# 10% Reductions Options Form (107BF17)

10% Reduction Options (ORS 291.216)

Activity or Program	Describe Reduction					Rank and Justification						
(WHICH PROGRAM OR ACTIVITY	(DESCRIBE THE EFFECTS OF THIS REDUCTION. IDENTIFY REVENUE SOURCE FOR OF, FF. INCLUDE POSITIONS AND FTE FOR 2023-25 AND											(RANK THE ACTIVITIES OR PROGRAMS NOT UNDERTAKEN IN ORDER OF
WILL NOT BE UNDERTAKEN)	2025-27)		GF	LF	OF	NL-OF	FF	NL-FF	Total Funds	Pos.	FTE	LOWEST COST FOR BENEFIT OBTAINED)
	Impacts negatively KPM #3.											
	Requires DOGAMI to back to Federal and Other Funders to											LIDAR project(s) will greatly reduce
	reduce or eliminate areas of study from existing grants. Doing											the area flown. Cancelling Federal
Professional Services	this would put DOGAMI in a potential situation to not be											Grants will put DOGAMI in a very bad
1 Cancel Grant work for LIDAR	awarded grants in the future.						\$ 268,505					situation.
	Postponing the replacement of aging laptops and desktops (10)											
	increases the risk of computer failure, potential data loss, and											
2 Technology Purchases	loss of staff production time. Impacts KPM #6	\$	21,745						\$ 21,745	-	-	Reduction in technology purchases
	Postponing or eliminate DOGAMI's Web site upgrade will result											
	in increased work load to continue publishing scientific											
	publications and making this information to everyone. Impacts											
GS&S Professional Services	KPM #5	\$	99,368						\$ 99,368	-	-	Reduction in Professional services
	Will postpone or eliminate purchase of scientific data sets. This											
	will delay new areas of study that are in demand at the State											
GS&S Professional Services	and Federal levels. Impacts KPM #2	\$	100,000						\$ 100,000	-	-	Reduction in Professional services
	Eliminating Prof Services for DOGAMI's Strategic Planning will											
	delay and increase the efforts to generate the new plan.											
GS&S Service & Supplies	Impacts KPM #6	\$	100,000						\$ 100,000	-	-	Reduction in Service & Supplies
			·									
	Greatly reduce the availability of training options for staff.				-							Reduction in Training opportunities.
	Reducing new Geoscience and technical skills increases the											For OF & FF - the training would be
	risk of not using the latest information for producing great work											paid through grants and/or other
Employee training	for the state and federal partners. Impacts KPM #6	Ś	36,632		\$ 34,000		\$ 7,000		\$ 77,632	_	-	funding sources.
	Eliminate Temporary help in MLRR office. It will increase the	Ė	,		, ,,,,,,,		, ,,,,,,,,,,,,,,,,,,,,,,,,,,,,,,,,,,,,,		, , , , , , , , , , , , , , , , , , , ,			
	time for processing permits and handling customer calls and											Reduction in office and customer
Temp Help	issues. Impacts KPM #4, 5				\$ 77,000							related services
	Impacts KPM #5 - customer Service, Limits capacity to advance				, , , , , , , , , , , , , , , , , , , ,							
	consolidated mine permit for Grassy mountain. Limits											
Cancel Prof Services - Chemical	availabilty of consulting services for tecnhical work not covered											Severe work issues for getting permit
Mine Processing	by DOGAMI/DEQ/DSL/WRD/ODFW				\$ 230,956							through.
					-					İ	İ	

5% subtotal \$ 357,745 \$ - \$ 341,956 \$ - \$ 275,505 \$ - \$ 398,745 \$ - \$ -

\_\_\_\_ Agency Request \_\_\_\_ X\_ Governor's Budget \_\_\_\_\_ Legislatively Adopted Budget Page \_\_34\_

	5% target	\$ : <b>\$</b>	0 <b>357,745</b>		\$ <b>\$ 341,</b> 9	(0) <b>56</b>		\$ <b>\$ 275,</b> 5	(0) <b>04</b>						
Total		\$	715,491	\$ -	\$ 683,9	13 \$	-	\$ 551,0	09 \$ -	\$	964,	555	2.25	2.25	<u> </u>
	member. Impacts KPM #6	\$	58,939		\$ 6,7	79							0.25	0.25	Reduction in Personal Service
	on the CFO. It may result in the loss of the current staff														
	FTE. Reduce reporting and analysis. Additional burden will be														
	Decreasing a Business office position (Grant Accountant) to .75		00,000		0,00 ب	-		0,00 ډ	00	7	, בבד ק	000	-	-	die-ground observations and studi
	verses calculated results. Impacts the KPM for Mine site inspections. KPM # 1, 2, 3, 4, 5	Ś	60,000		\$ 85,0	n		\$ 50,0	nn	Ś	195,	000		_	significant reduction to sites for or the-ground observations and studion
	the hands-on scientific study, learning, and comparison of real														cignificant reduction to cites for a
	Shoreline erosion, Landslides, Etc.) and up to 2 vehicles limits														
	Reduction of site visits by our scientists (Debris flows,														
(0103003)	Impacts KPM #4, 5				\$ 159,5	12							1.00	1.00	Reduction in Personal Service
•	burden related to general office and customer service duties.														
	Eliminating position will create significiate slowdown and														
GS&S Position (NRS4) 3522115	applying for certain grants. KPM #1, 2	\$	162,175					\$ 69,5	03	\$	3 231,	678	1.00	1.00	Reduction in Personal Service
	keep up, postpone critical deadlines, and may even stop														
	Eliminate one (1) FTE will burden existing (over-worked) staff to														
Mine Processing	by DOGAMI/DEQ/DSL/WRD/ODFW				\$ 48,1	36									through.
Cancel Prof Services - Chemical	availabilty of consulting services for tecnhical work not covered														Severe work issues for getting per
Professional Services	consolidated mine permit for Grassy mountain. Limits														
	Impacts KPM #5 - customer Service, Limits capacity to advance														
Cancel Grant work for LIDAR	awarded grants. Impacts KPM #1, 2, 3							\$ 136,0	01						situation.
Professional Services	this would put DOGAMI in a potential situation to not be														Grants will put DOGAMI in a very b
	reduce or eliminate areas of study from existing grants. Doing														the area flown. Cancelling Federal
(	Requires DOGAMI to back to Federal and Other Funders to	Ė	,		, ,-	$\vdash$		, ,,,,		Τ΄	,				LIDAR project(s) will greatly reduce
0 1	maintenance) in a variety of budget categories	Ś	32,632		\$ 42,5	00		\$ 20,0	00	Ś	\$ 95.	132	-	-	telecommunications costs.
Reductions of general spending	General reduction of office and other spending (or														purchases, Reducing
															Publicity, Expendable Technology
															Employee recruitment/development
eapital recimology raichases	1033 Of Staff production workline. Impacts Ki Wi #0	7	44,000			-				7	,,	000			Reduction in Dues/Subscriptions,
	loss of staff production worktime. Impacts KPM #6	Ś	44,000							Ś	\$ 11	000	_	_	Reduction in technology purchase
	Postponing the replacement of aging high-end workstations (8) increases the risk to computer failure, potential loss of data,														

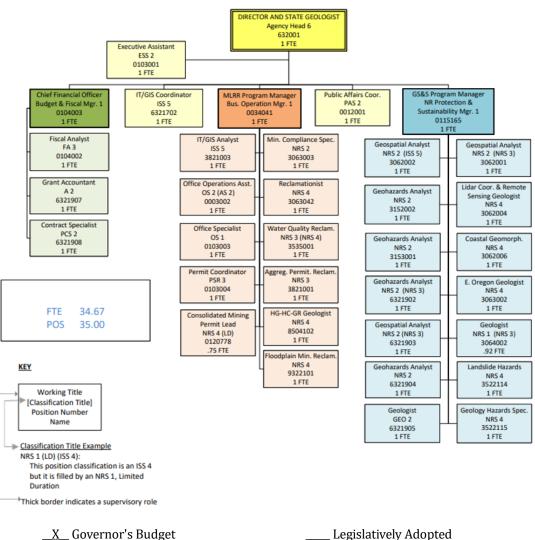
X Governor's Budget \_Agency Request Legislatively Adopted Budget Page <u>35</u>

2023-25 ORBITS – 107BF17

# **ORGANIZATION CHARTS**

# 2021-2023 Agency Organization Chart: Legislatively Adopted Budget


#### OREGON DEPARTMENT OF GEOLOGY AND MINERAL INDUSTRIES



2023-25

Agency Request

# 2023-2025 Agency Organization Chart: Governor's Recommended Budget



2023-25 Organization Chart

Legislatively Adopted

Budget Page <u>37</u>

X Governor's Budget

Agency Request

# **SUMMARY OF 2023-25 BIENNIUM BUDGET (ORBITS BDV104)**

#### Summary of 2023-25 Biennium Budget

Geology & Mineral Industries, Dept of Governor's Budget Geology & Mineral Industries, Dept of Cross Reference Number: 63200-000-00-00-00000 2023-25 Biennium

Description	Positions	Full-Time Equivalent (FTE)	ALL FUNDS	General Fund	Lottery Funds	Other Funds	Federal Funds	Nonlimited Other Funds	Nonlimited Federal Funds
2021-23 Leg Adopted Budget	35	34.67	18,800,666	6,339,401		6,689,178	5,772,087	-	-
2021-23 Emergency Boards	-	-	162,532	104,636		64,139	(6,243)	-	-
2021-23 Leg Approved Budget	35	34.67	18,963,198	6,444,037		6,753,317	5,765,844	-	-
2023-25 Base Budget Adjustments									
Net Cost of Position Actions									
Administrative Biennialized E-Board, Phase-Out	(1)	(0.75)	(382,183)	286,533		(115,544)	(553,172)	-	-
Estimated Cost of Merit Increase			-	_			-	-	-
Base Debt Service Adjustment			-	_			-	-	-
Base Nonlimited Adjustment			-	-			-	-	-
Capital Construction			-	-			-	-	-
Subtotal 2023-25 Base Budget	34	33.92	18,581,015	6,730,570		6,637,773	5,212,672	-	-
Essential Packages									
010 - Non-PICS Pers Svc//acancy Factor									
Vacancy Factor (Increase)/Decrease	-	-	(2,267)	1,075		(9,980)	6,638	-	-
Non-PICS Personal Service Increase/(Decrease)	-	-	(2,625)	(3,483)		(1,859)	2,717	-	-
Subtotal	-	-	(4,892)	(2,408)		(11,839)	9,355	-	-
020 - Phase In / Out Pgm & One-time Cost									
021 - Phase-in	-	-	-	-			-	-	-
022 - Phase-out Pgm & One-time Costs	-	-	-	-			-	-	-
Subtotal	-	-	-	-			-	-	-
030 - Inflation & Price List Adjustments									
Cost of Goods & Services Increase/(Decrease)	-	-	674,223	172,974		213,190	288,059	-	-
State Gov"t & Services Charges Increase/(Decrease	e)		253,772	253,772		-	-	-	-
02/09/23 7:48 AM			Page	e 1 of 12			BD	)V104 - Biennial I	Budget Summary BDV104

Agency Request \_X\_ Governor's Budget Legislatively Adopted Budget Page 38

#### Summary of 2023-25 Biennium Budget

Geology & Mineral Industries, Dept of Geology & Mineral Industries, Dept of 2023-25 Biennium

Governor's Budget Cross Reference Number: 63200-000-00-00-00000

Description	Positions	Full-Time Equivalent (FTE)	ALL FUNDS	General Fund	Lottery Funds	Other Funds	Federal Funds	Nonlimited Other Funds	Nonlimited Federal Funds
Subtotal	-	-	927,995	426,746		213,190	288,059	-	
040 - Mandated Caseload									
040 - Mandated Caseload	-	-	-	-			-	-	
050 - Fundshifts and Revenue Reductions									
050 - Fundshifts	-	-	-	-			-	-	-
060 - Technical Adjustments									
060 - Technical Adjustments	-	-	-	-			-	-	-
Subtotal: 2023-25 Current Service Level	34	33.92	19,504,118	7,154,908		6,839,124	5,510,086	-	

BDV104 - Biennial Budget Summary 02/09/23 Page 2 of 12 7:48 AM BDV104

\_Agency Request X Governor's Budget Legislatively Adopted Budget Page 39

#### Summary of 2023-25 Biennium Budget

Geology & Mineral Industries, Dept of Geology & Mineral Industries, Dept of 2023-25 Biennium Governor's Budget Cross Reference Number: 63200-000-00-00-00000

Description	Positions	Full-Time Equivalent (FTE)	ALL FUNDS	General Fund	Lottery Funds	Other Funds	Federal Funds	Nonlimited Other Funds	Nonlimited Federal Funds
Subtotal: 2023-25 Current Service Level	34	33.92	19,504,118	7,154,908		6,839,124	5,510,086	-	
070 - Revenue Reductions/Shortfall									
070 - Revenue Shortfalls	-	-	-	-	-	-	-	-	
Modified 2023-25 Current Service Level	34	33.92	19,504,118	7,154,908		6,839,124	5,510,086	-	
080 - E-Boards									
081 - June 2022 Emergency Board	-	-	-	-	-	-	-	-	
Subtotal Emergency Board Packages	-	-	-	-		-	-	-	
Policy Packages									
090 - Analyst Adjustments	-	0.08	17,848	4,462	-	3,570	9,816	-	
091 - Additional Analyst Adjustments	-	-	-	-			-	-	
092 - Statewide AG Adjustment	-	-	(7,852)	(1,114)	-	(6,738)	-	-	
093 - Statewide Adjustment DAS Chgs	-	-	(181,994)	(181,994)	-	-	-	-	
101 - MLRR ePermitting	2	2.00	1,818,106	2,000,000	-	(181,894)	-	-	
102 - OMP: Water Resource & Mineral Resource	-	-	-	-	-	-	-	-	
103 - OHM: Post-Fire Debris Flow Risk Assessment	-	-	-	-		-	-	-	
104 - Consolidated Mining Permit Lead	1	1.00	239,308	-		239,308	-	-	
105 - Coordinator, Office Spec, Position Adjustment	-	-	-	-	-	-	-	-	
106 - Infrastructure Permit Support	2	2.00	422,700	422,700			-	-	
107 - Unpermitted Surface Mining Program	2	2.00	411,649	411,649	-	-	-	-	
108 - Probabilistic Tsunami Hazard Mapping	-	-	-	-		-	-	-	
Subtotal Policy Packages	7	7.08	2,719,765	2,655,703	-	54,246	9,816	-	
Total 2023-25 Governor's Budget	41	41.00	22,223,883	9,810,611		6,893,370	5,519,902	-	

02/09/23 7:48 AM Page 3 of 12

BDV104 - Biennial Budget Summary

BDV104

\_\_Agency Request

X Governor's Budget

\_\_\_\_ Legislatively Adopted

#### Summary of 2023-25 Biennium Budget

Geology & Mineral Industries, Dept of Geology & Mineral Industries, Dept of 2023-25 Biennium Governor's Budget

Cross Reference Number: 63200-000-00-00-00000

Description	Positions	Full-Time Equivalent (FTE)	ALL FUNDS	General Fund	Lottery Funds	Other Funds	Federal Funds	Nonlimited Other Funds	Nonlimited Federal Funds
Percentage Change From 2021-23 Leg Approved Budge	t 17.14%	18.26%	17.19%	52.24%		- 2.07%	-4.27%	_	_
Percentage Change From 2023-25 Current Service Leve	20.59%	20.87%	13.94%	37.12%		- 0.79%	0.18%	-	-

02/09/23 Page 4 of 12 BDV104 - Biennial Budget Summary 7:48 AM BDV104

\_\_Agency Request

X Governor's Budget

\_\_\_ Legislatively Adopted

#### Summary of 2023-25 Biennium Budget

Geology & Mineral Industries, Dept of Geologic Survey 2023-25 Biennium Governor's Budget
Cross Reference Number: 63200-010-00-00-00000

Description	Positions	Full-Time Equivalent (FTE)	ALL FUNDS	General Fund	Lottery Funds	Other Funds	Federal Funds	Nonlimited Other Funds	Nonlimited Federal Funds
2021-23 Leg Adopted Budget	23	22.62	14,582,281	6,339,401		2,470,793	5,772,087	-	-
2021-23 Emergency Boards	-	-	93,269	104,636		(5,124)	(6,243)	-	-
2021-23 Leg Approved Budget	23	22.62	14,675,550	6,444,037		- 2,465,669	5,765,844	-	-
2023-25 Base Budget Adjustments									
Net Cost of Position Actions									
Administrative Biennialized E-Board, Phase-Out	-	-	(349,609)	286,533		(82,970)	(553,172)	-	-
Estimated Cost of Merit Increase			-	-			-	-	-
Base Debt Service Adjustment			-	-			-	-	-
Base Nonlimited Adjustment			-	-			-	-	-
Capital Construction			-	-			-	-	-
Subtotal 2023-25 Base Budget	23	22.62	14,325,941	6,730,570		- 2,382,699	5,212,672	-	-
Essential Packages									
010 - Non-PICS Pers Svc/Vacancy Factor									
Vacancy Factor (Increase)/Decrease	-	-	10,360	1,075		2,647	6,638	-	-
Non-PICS Personal Service Increase/(Decrease)	-	-	166	(3,483)		- 932	2,717	-	-
Subtotal	-	-	10,526	(2,408)		- 3,579	9,355	-	-
020 - Phase In / Out Pgm & One-time Cost									
021 - Phase-in	-	-	-	-			-	-	-
022 - Phase-out Pgm & One-time Costs	-	-	-	-			-	-	-
Subtotal	-	-	-	-			-	-	-
030 - Inflation & Price List Adjustments									
Cost of Goods & Services Increase/(Decrease)	-	-	579,758	172,974		- 118,725	288,059	-	-
State Gov"t & Services Charges Increase/(Decrease	e)		253,772	253,772		-	-	-	-
02/09/23 7:48 AM			Page	e 5 of 12			BD	V104 - Biennial I	Budget Summary BDV104

\_\_Agency Request

X Governor's Budget

\_\_ Legislatively Adopted

#### Summary of 2023-25 Biennium Budget

Geology & Mineral Industries, Dept of Geologic Survey 2023-25 Biennium Governor's Budget

Cross Reference Number: 63200-010-00-00-00000

Description	Positions	Full-Time Equivalent (FTE)	ALL FUNDS	General Fund	Lottery Funds	Other Funds	Federal Funds	Nonlimited Other Funds	Nonlimited Federal Funds
Subtotal	-	-	833,530	426,746		118,725	288,059	-	
040 - Mandated Caseload									
040 - Mandated Caseload	-	-	-	-	-	-	-	-	
050 - Fundshifts and Revenue Reductions									
050 - Fundshifts	-	-	-	-			-	-	
060 - Technical Adjustments									
060 - Technical Adjustments	-	-	-	-	-		-	-	
Subtotal: 2023-25 Current Service Level	23	22.62	15,169,997	7,154,908	-	2,505,003	5,510,086	-	

02/09/23 Page 6 of 12 BDV104 - Biennial Budget Summary 7:48 AM BDV104

\_\_Agency Request

X Governor's Budget

\_\_\_ Legislatively Adopted

### Summary of 2023-25 Biennium Budget

Geology & Mineral Industries, Dept of Geologic Survey 2023-25 Biennium

Governor's Budget Cross Reference Number: 63200-010-00-00-00000

Description	Positions	Full-Time Equivalent (FTE)	ALL FUNDS	General Fund	Lottery Funds	Other Funds	Federal Funds	Nonlimited Other Funds	Nonlimited Federal Funds
Subtotal: 2023-25 Current Service Level	23	22.62	15,169,997	7,154,908		2,505,003	5,510,086	-	
070 - Revenue Reductions/Shortfall									
070 - Revenue Shortfalls	-	_	-	-			-	-	
Modified 2023-25 Current Service Level	23	22.62	15,169,997	7,154,908		2,505,003	5,510,086	-	
080 - E-Boards									
081 - June 2022 Emergency Board	-	-	-	-		-	-	-	
Subtotal Emergency Board Packages	-	-	-	-			-	-	
Policy Packages									
090 - Analyst Adjustments	-	0.08	17,848	4,462		3,570	9,816	-	
091 - Additional Analyst Adjustments	-	-	-	-			-	-	
092 - Statewide AG Adjustment	-	-	(1,114)	(1,114)		-	-	-	
093 - Statewide Adjustment DAS Chgs	-	-	(181,994)	(181,994)			-	-	
101 - MLRR ePermitting	-	-	-	-		-	-	-	
102 - OMP: Water Resource & Mineral Resource	-	-	-	-		-	-	-	
103 - OHM: Post-Fire Debris Flow Risk Assessment	-	-	-	-			-	-	
104 - Consolidated Mining Permit Lead	-	-	-	-			-	-	
105 - Coordinator, Office Spec, Position Adjustment	-	-	-	-		-	-	-	
106 - Infrastructure Permit Support	-	-	-	-			-	-	
107 - Unpermitted Surface Mining Program	-	-	-	-		-	-	-	
108 - Probabilistic Tsunami Hazard Mapping	-	-	-	-			-	-	
Subtotal Policy Packages	-	0.08	(165,260)	(178,646)		3,570	9,816	-	
Total 2023-25 Governor's Budget	23	22.70	15,004,737	6,976,262		2,508,573	5,519,902		

02/09/23 7:48 AM Page 7 of 12

BDV104 - Biennial Budget Summary BDV104

Agency Request

X Governor's Budget

Legislatively Adopted

#### Summary of 2023-25 Biennium Budget

Geology & Mineral Industries, Dept of Geologic Survey 2023-25 Biennium Governor's Budget

Cross Reference Number: 63200-010-00-00-00000

Description	Position	Full-Time Equivalent (FTE)		General Fund	Lottery Funds	Other Funds	Federal Funds	Nonlimited Other Funds	Nonlimited Federal Funds
Percentage Change From 2021-23 Leg Approv	ed Budget	- 0.35%	2.24%	8.26%		1.74%	-4.27%	_	-
Percentage Change From 2023-25 Current Ser	vice Level	- 0.35%	-1.09%	-2.50%		0.14%	0.18%	-	

02/09/23 Page 8 of 12 BDV104 - Biennial Budget Summary 7:48 AM BDV104

\_\_Agency Request

X Governor's Budget

\_\_ Legislatively Adopted

#### Summary of 2023-25 Biennium Budget

Geology & Mineral Industries, Dept of Mined Land Reclamation 2023-25 Biennium Governor's Budget Cross Reference Number: 63200-020-00-00-00000

Description	Positions	Full-Time Equivalent (FTE)	ALL FUNDS	General Fund	Lottery Funds	Other Funds	Federal Funds	Nonlimited Other Funds	Nonlimited Federal Funds
2021-23 Leg Adopted Budget	12	12.05	4,218,385	-		- 4,218,385			
2021-23 Emergency Boards	-	-	69,263	-		- 69,263			-
2021-23 Leg Approved Budget	12	12.05	4,287,648	-		4,287,648			
2023-25 Base Budget Adjustments									
Net Cost of Position Actions									
Administrative Biennialized E-Board, Phase-Out	(1)	(0.75)	(32,574)	-		(32,574)			
Estimated Cost of Merit Increase			-	-					-
Base Debt Service Adjustment			-	-					-
Base Nonlimited Adjustment			-	-					-
Capital Construction			-	-					-
Subtotal 2023-25 Base Budget	11	11.30	4,255,074	-		- 4,255,074			
Essential Packages									
010 - Non-PICS Pers Svc/Vacancy Factor									
Vacancy Factor (Increase)/Decrease	-	-	(12,627)	-		- (12,627)			-
Non-PICS Personal Service Increase/(Decrease)	-	-	(2,791)	-		- (2,791)			-
Subtotal	-	-	(15,418)	-		- (15,418)			
020 - Phase In / Out Pgm & One-time Cost									
021 - Phase-in	-	-	-	-					-
022 - Phase-out Pgm & One-time Costs	-	-	-	-					-
Subtotal	-	-	-	-					
030 - Inflation & Price List Adjustments									
Cost of Goods & Services Increase/(Decrease)	-	-	94,465	-		94,465			-
Subtotal	-	-	94,465	-		94,465	-		-
02/09/23 7:48 AM			Page	9 of 12			ВІ	DV104 - Biennial	Budget Summary BDV104

\_\_Agency Request

X Governor's Budget

\_\_ Legislatively Adopted

#### Summary of 2023-25 Biennium Budget

Geology & Mineral Industries, Dept of Mined Land Reclamation 2023-25 Biennium Governor's Budget Cross Reference Number: 63200-020-00-00-00000

Description	Positions	Full-Time Equivalent (FTE)		General Fund	Lottery Funds	Other Funds	Federal Funds	Nonlimited Other Funds	Nonlimited Federal Funds
040 - Mandated Caseload									
040 - Mandated Caseload	-	-	-		-	-	-	-	-
050 - Fundshifts and Revenue Reductions									

 050 - Fundshifts

02/09/23 Page 10 of 12 BDV104 - Biennial Budget Summary 7:48 AM BDV104

\_\_Agency Request \_\_\_\_X\_ Governor's Budget \_\_\_\_\_ Legislatively Adopted Budget Page \_\_47\_

#### Summary of 2023-25 Biennium Budget

Geology & Mineral Industries, Dept of Mined Land Reclamation 2023-25 Biennium Governor's Budget Cross Reference Number: 63200-020-00-00-00000

Description	Positions	Full-Time Equivalent (FTE)	ALL FUNDS	General Fund	Lottery Funds	Other Funds	Federal Funds	Nonlimited Other Funds	Nonlimited Federal Funds
Subtotal: 2023-25 Current Service Level	11	11.30	4,334,121	-		4,334,121			-
070 - Revenue Reductions/Shortfall									
070 - Revenue Shortfalls	-	-	-	_					-
Modified 2023-25 Current Service Level	11	11.30	4,334,121	-		4,334,121		-	-
080 - E-Boards									
081 - June 2022 Emergency Board	-	-	-	_					-
Subtotal Emergency Board Packages	-	-	-	-					-
Policy Packages									
090 - Analyst Adjustments	-	-	-	-					-
091 - Additional Analyst Adjustments	-	-	-	-					-
092 - Statewide AG Adjustment	-	-	(6,738)	-		(6,738)		-	-
093 - Statewide Adjustment DAS Chgs	-	-	-	-		-		-	-
101 - MLRR ePermitting	2	2.00	1,818,106	2,000,000		(181,894)			-
102 - OMP: Water Resource & Mineral Resource	-	-	-	-		-		-	-
103 - OHM: Post-Fire Debris Flow Risk Assessment	-	-	-	-					-
104 - Consolidated Mining Permit Lead	1	1.00	239,308	-		239,308			-
105 - Coordinator, Office Spec, Position Adjustment	-	-	-	-					-
106 - Infrastructure Permit Support	2	2.00	422,700	422,700					-
107 - Unpermitted Surface Mining Program	2	2.00	411,649	411,649					-
108 - Probabilistic Tsunami Hazard Mapping	-	-	-	-					-
Subtotal Policy Packages	7	7.00	2,885,025	2,834,349		50,676		-	-
Total 2023-25 Governor's Budget	18	18.30	7,219,146	2,834,349		4,384,797			-

02/09/23 Page 11 of 12 BDV104 - Biennial Budget Summary 7:48 AM BDV104

\_\_\_Agency Request

X Governor's Budget

\_\_\_\_ Legislatively Adopted

#### Summary of 2023-25 Biennium Budget

68.37%

66.57%

Geology & Mineral Industries, Dept of Mined Land Reclamation 2023-25 Biennium

Description

Percentage Change From 2021-23 Leg Approved Budget

Percentage Change From 2023-25 Current Service Level

50.00%

63.64%

51.87%

61.95%

Governor's Budget Cross Reference Number: 63200-020-00-00-00000

		Positions	Full-Time Equivalent (FTE)	ALL FUNDS	General Fund	Lottery Funds	Other Funds	Federal Funds	Nonlimited Other Funds	Nonlimited Federal Funds
--	--	-----------	----------------------------------	-----------	--------------	------------------	-------------	------------------	---------------------------	--------------------------------

2.27%

1.17%

02/09/23 Page 12 of 12 BDV104 - Biennial Budget Summary 7:48 AM BDV104

\_\_Agency Request \_\_\_X\_ Governor's Budget \_\_\_\_\_ Legislatively Adopted Budget Page \_\_49\_

2023-25 ORBITS BDV104

# **ORBITS AGENCY-WIDE PROGRAM UNIT SUMMARY (ORBITS BPR010)**

Geology & Mineral Industries, Dept of

Version: Y - 01 - Governor's Budget

Agency Number: 63200

Agencywide Program Unit Summary 2023-25 Biennium

Summary Cross Reference Number	Cross Reference Description	2019-21 Actuals	2021-23 Leg Adopted Budget	2021-23 Leg Approved Budget	2023-25 Agency Request Budget	2023-25 Governor's Budget	2023-25 Leg. Adopted Budget
010-00-00-00000	Geologic Survey						
	General Fund	4,582,975	6,339,401	6,444,037	9,705,917	6,976,262	
	Other Funds	2,097,082	2,470,793	2,465,669	2,460,161	2,508,573	
	Federal Funds	3,867,190	5,772,087	5,765,844	5,110,178	5,519,902	
	All Funds	10,547,247	14,582,281	14,675,550	17,276,256	15,004,737	
020-00-00-00000	Mined Land Reclamation						
	General Fund	-	-	-	3,246,000	2,834,349	
	Other Funds	3,319,873	4,218,385	4,287,648	4,391,535	4,384,797	
	All Funds	3,319,873	4,218,385	4,287,648	7,637,535	7,219,146	
TOTAL AGENCY							
	General Fund	4,582,975	6,339,401	6,444,037	12,951,917	9,810,611	
	Other Funds	5,416,955	6,689,178	6,753,317	6,851,696	6,893,370	
	Federal Funds	3,867,190	5,772,087	5,765,844	5,110,178	5,519,902	
	All Funds	13,867,120	18,800,666	18,963,198	24,913,791	22,223,883	

Agency Request	Governor's Budget	Legislatively Adopted
2023-25 Biennium	Page	Agencywide Program Unit Summary - BPR010

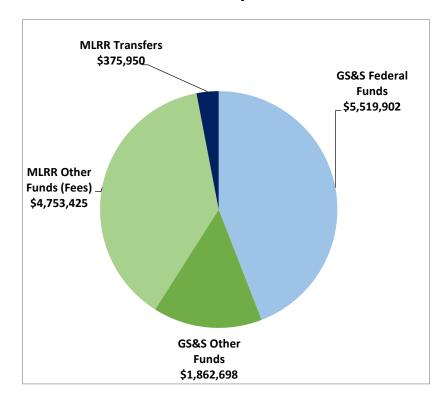
\_Agency Request

X Governor's Budget

\_\_ Legislatively Adopted

# **2023-25 REVENUES**

# **Revenue Forecast Graphic**



# 2023-25 Agency Wide Funds by Source (excluding General Funds and Lottery Funds)

#### **Revenue Forecast Narrative**

The Agency's revenue is a diverse mix of Federal and Other Funds generated by Geological Survey & Services (GS&S) program

\_\_ Agency Request

X Governor's Budget

partnerships and projects and fees collected by the Mineral Land Regulation & Reclamation (MLRR) program. All revenues are nondiscretionary and limited to expenditures directly related to the project or program.

**MLRR Program Revenues:** Other Fund fee revenues support regulation of the specific mineral resource being extracted or developed. Fees are expected to be equitable across regulatory programs where permitting process demand similar staff resources.

- Surface mining fees: Application and renewal fees for exclusion certificates, exploration permits, operating permits and an annual production fee calculated per tons reported.
- Oil and gas fees: Permit application and renewal fees.
- Geothermal fees: Permit application and renewal fees.

The MLRR revenue projection is based on a combination from past biennia fee collections and an enacted fee increase effective January 2021. Fees are paid by mining permittees and include permit applications, annual permit renewals, exclusion certificates and mining production fees per tonnage. Fees paid by both Oil and Gas and Geothermal permittees include new permit applications and annual permit renewals.

**GS&S Program Revenues:** Focus will continue to be on acquiring Federal Fund and Other Fund partners to generate revenue to support much of the Agency's geologic hazard and resource study and mapping. Projections for these projects and other non-General Fund estimates are based on prior biennia grant awards and anticipated changes in projects.

**Key Considerations for Agency Revenue Projections:** The Agency, particularly the GS&S program, relies on funding sources that are highly variable, with availability that is beyond the Agency's control. Key considerations:

\_\_\_Legislatively Adopted

Budget Page \_\_51\_\_

- Revenue forecasts for Federal and Other Funds for GS&S project priorities are frequently based on funding sources that are not confirmed yet have historically been available to the Agency.
- Other Oregon agencies receive and direct Federal Funds of high importance to DOGAMI's work, including Federal Emergency Management Agency pre-disaster mitigation funds. DOGAMI partners with other state natural resource agencies to provide services and data essential to help manage these federal programs.

**Basis for 2023-25 Estimates:** Revenue calculations are further guided by these assumptions:

- The Agency will continue to be successful in capturing Federal and Other Funds to support GS&S program work on coastal hazards, earthquake and landslide hazard mapping, flood mapping, and geologic mapping.
- Demand for Agency services and need for Agency information will continue.
- Funding will be secured for projects currently in development stages.
- Ongoing projects advance Oregon's long-term plans, the Agency's Strategic Framework goals and Key Performance measures, and are of statewide importance.

*Matching Funds:* Match requirement for 2023-25 revenue sources:

• GS&S STATEMAP – U.S. Geological Survey (USGS) federal grant has a required 1:1 match requirement. USGS has a significantly expanded Senate appropriation in 2022.

\_\_\_ Agency Request \_\_\_\_X\_ Governor's Budget \_\_\_\_\_ Legislatively Adopted \_\_\_\_ Budget Page \_\_52\_\_

# DETAIL OF LOTTERY FUNDS, OTHER FUNDS, AND FEDERAL FUNDS REVENUE (ORBITS BPR012)

#### DETAIL OF LOTTERY FUNDS, OTHER FUNDS, AND FEDERAL FUNDS REVENUE

Geology & Mineral Industries, Dept of
2023-25 Biennium

Agency Number: 63200
Cross Reference Number: 63200-000-00-00000

Source	2019-21 Actuals	2021-23 Leg Adopted Budget	2021-23 Leg Approved Budget	2023-25 Agency Request Budget	2023-25 Governor's Budget	2023-25 Leg. Adopted Budget
Other Funds						
Non-business Lic. and Fees	3,157,153	3,739,099	3,739,099	4,725,175	4,725,175	-
Charges for Services	1,369,913	2,126,189	2,126,189	1,671,300	1,671,300	-
Fines and Forfeitures	3,000	-	-	19,250	19,250	-
Interest Income	20,194	33,000	33,000	9,000	9,000	-
Other Revenues	427,348	-	-	106,800	110,296	-
Transfer In - Intrafund	152,612	-	-	-	-	-
Tsfr From Administrative Svcs	114,891	-	-	-	-	-
Tsfr From Military Dept, Or	257,526	-	-	-	-	-
Tsfr From Emergency Management, Dept of	-	-	-	57,500	57,500	-
Tsfr From Energy, Dept of	17,952	23,602	23,602	23,602	23,602	-
Tsfr From Environmental Quality	330,923	259,000	259,000	375,950	375,950	-
Transfer Out - Intrafund	(152,612)	-	-	-	-	-
Tsfr To Environmental Quality	-	(7,500)	(7,500)	-	-	-
Total Other Funds	\$5,698,900	\$6,173,390	\$6,173,390	\$6,988,577	\$6,992,073	-
Federal Funds						
Federal Funds	3,859,582	5,772,087	5,765,844	5,110,178	5,519,902	-
Total Federal Funds	\$3,859,582	\$5,772,087	\$5,765,844	\$5,110,178	\$5,519,902	-

Agency Request 2023-25 Biennium		Governor's Budget Page	Legislatively Adopted Detail of LF, OF, and FF Revenues - BPR012	
_Agency Request	X Governor's Budget	Legislatively Adopted	Budget I	Page <u>53</u>

### DETAIL OF LOTTERY FUNDS, OTHER FUNDS, AND FEDERAL FUNDS REVENUE

Geology & Mineral Industries, Dept of Agency Number: 63200 2023-25 Biennium Cross Reference Number: 63200-010-00-00000

Source	2019-21 Actuals	2021-23 Leg Adopted Budget	2021-23 Leg Approved Budget	2023-25 Agency Request Budget	2023-25 Governor's Budget	2023-25 Leg. Adopted Budget
Other Funds	-		-			
Charges for Services	1,360,281	2,125,714	2,125,714	1,671,300	1,671,300	-
Other Revenues	427,348	-	-	106,800	110,296	-
Tsfr From Administrative Svcs	112,716	-	-	-	-	-
Tsfr From Military Dept, Or	257,526	-	-	-	-	-
Tsfr From Emergency Management, Dept of	-	-	-	57,500	57,500	-
Tsfr From Energy, Dept of	17,952	23,602	23,602	23,602	23,602	-
Total Other Funds	\$2,175,823	\$2,149,316	\$2,149,316	\$1,859,202	\$1,862,698	-
Federal Funds						
Federal Funds	3,859,582	5,772,087	5,765,844	5,110,178	5,519,902	-
Total Federal Funds	\$3,859,582	\$5,772,087	\$5,765,844	\$5,110,178	\$5,519,902	-

Agency Request 2023-25 Biennium		Governor's Budget Page	Legislatively Adopted Detail of LF, OF, and FF Revenues - BPR012
Agency Request	X Governor's Rudget	Legislatively Adonted	Rudget Page
Agency Request	<u>X</u> Governor's Budget	Legislatively Adopted	Budget Pag

#### DETAIL OF LOTTERY FUNDS, OTHER FUNDS, AND FEDERAL FUNDS REVENUE

Geology & Mineral Industries, Dept of Agency Number: 63200 2023-25 Biennium Cross Reference Number: 63200-00-00-00000

Source	2019-21 Actuals	2021-23 Leg Adopted Budget	2021-23 Leg Approved Budget	2023-25 Agency Request Budget	2023-25 Governor's Budget	2023-25 Leg. Adopted Budget
Other Funds						
Non-business Lic. and Fees	3,157,153	3,739,099	3,739,099	4,725,175	4,725,175	-
Charges for Services	9,632	475	475	-	-	-
Fines and Forfeitures	3,000	-	-	19,250	19,250	-
Interest Income	20,194	33,000	33,000	9,000	9,000	-
Transfer In - Intrafund	152,612	-	-	-	-	-
Tsfr From Administrative Svcs	2,175	-	-	-	-	-
Tsfr From Environmental Quality	330,923	259,000	259,000	375,950	375,950	-
Transfer Out - Intrafund	(152,612)	-	-	-	-	-
Tsfr To Environmental Quality	-	(7,500)	(7,500)	-	-	-
Total Other Funds	\$3,523,077	\$4,024,074	\$4,024,074	\$5,129,375	\$5,129,375	-

Agency Request		Governor's Budget	Legislatively Adopted
2023-25 Biennium		Page	Detail of LF, OF, and FF Revenues - BPR012
Agency Request	X Governor's Budget	Legislatively Adopted	Budget Page <u>55</u>

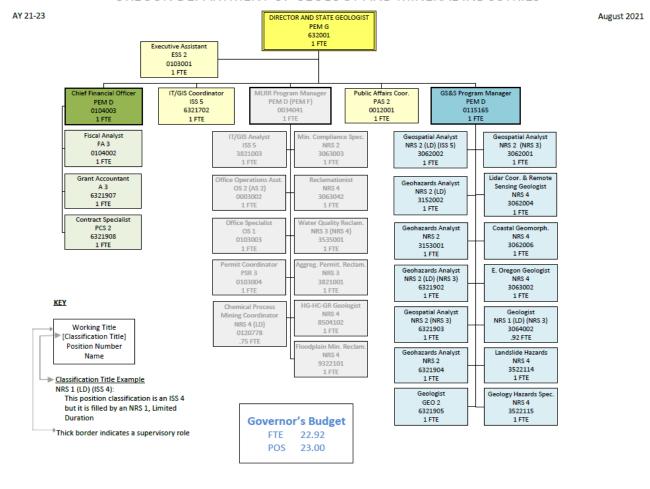
## **GEOLOGICAL SURVEY & SERVICES PROGRAM**

# **Organization Charts**

### 2021-2023 Geological Survey & Services Organization Chart: Legislatively Adopted Budget

X Governor's Budget

OREGON DEPARTMENT OF GEOLOGY AND MINERAL INDUSTRIES



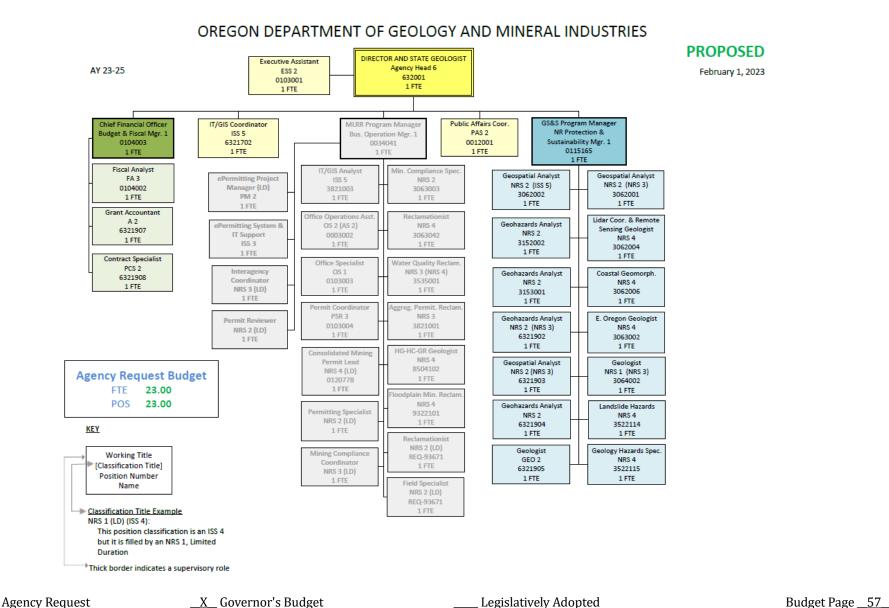
Legislatively Adopted

2023-25

Agency Request

Budget Page <u>56</u>

## 2023-25 Geological Survey & Services Organization Chart: Agency Request Budget



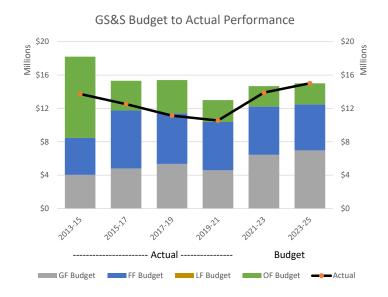
# **Geological Survey & Services (GS&S) Program Executive Summary**

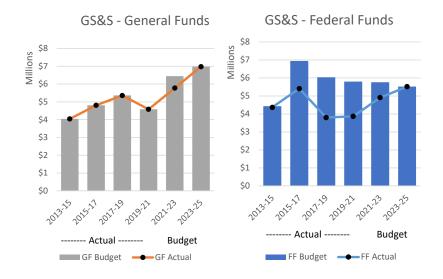
**Governor's Long-Term Focus Areas:** Responsible Environmental Stewardship; Healthy, Safe Communities; A Thriving Statewide Economy

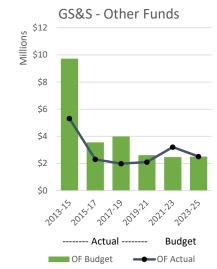
## **Primary Program Contact**

Jason McClaughry, Interim GS&S Program Manager, 541-519-3419

## **Historic Budget Performance**







\_Agency Request

X Governor's Budget

\_ Legislatively Adopted

Budget Page \_\_58\_

## **Program Funding and Request**

The Governor's Recommended Budget (GRB) for 2023-25 supports the GS&S program with \$2,508,573 in Other Funds and \$5,519,902 in Federal Funds expenditure limitation and with \$6,976,262 in General Fund appropriation for a total of 23.0 FTE. These numbers and FTE are included the Policy Option Packages in the GRB.

# **Geological Survey & Services Program Overview**

### **Program Overview**

The GS&S program develops maps, reports, and data to help Oregon manage natural resources and prepare for natural hazards.

### **Program Description**

**Purpose:** The GS&S program develops and distributes practical scientific information that is critical for Oregon's communities, governments, businesses and public to understand the state's natural hazards and resources. Making the information easy to find and use, promoting the availability of the information through outreach and education strategies, and publishing all Agency work on the web for free download, helps ensure that information connects with Oregonians – and is used to make informed decisions that increase Oregon's resilience and prosperity. The program also partners with the USGS to deliver scientific information nationally.

Services, Clients and Partnerships: Core program services include:

 Studying hazards such as earthquakes, tsunamis, landslides, floods and coastal erosion, assessing community

- vulnerability to those hazards, and identifying ways to reduce risk.
- Geologic mapping to support healthy ecosystems, guide rural and urban development and helps to understand resources such as aquifers and mineral distributions.
- Conducting outreach, education and engagement activities to ensure widespread awareness of the Agency's work and develop tools and materials to help increase usefulness and applicability of information.
- Providing data to the public for use in myriad practical and research applications.

\_\_\_\_Agency Request \_\_\_\_\_X\_Governor's Budget \_\_\_\_\_\_Legislatively Adopted \_\_\_\_\_ Budget Page \_\_59



Field mapping by DOGAMI staff member identifies natural resources and geologic hazards.

All Oregonians are served by the program's work. Statewide tools, such as interactive hazard maps and a searchable collection of all published information, provide broad access. The program typically publishes dozens of datasets and other information products every year.

The GS&S program business model depends on developing funding partnerships with local, state, and federal agencies. Partnering with the communities and organizations served by program information is essential to ensuring that information will be useful to communities and will be put to use. Increasing the resilience of Oregon and the entire Pacific Northwest to earthquakes and other hazards depends on collaborating with the many workgroups, committees, and organizations seeking to increase preparedness for and mitigation of hazards.

Though Oregon benefits from the GS&S program's extensive collaboration, the program's business model relies heavily on outside funding sources. The availability of that funding is outside the Agency's control, which makes revenue forecasting difficult, and creates uncertainty around service delivery capacity. The services the Agency provides with that funding also reflect the priorities of funding partners, which may or may not align with the priorities of Oregon. Initiatives in the 2023-25 budget look to refocus on a systematic approach to meet Oregon's needs for natural hazard and resource information.

Cost Drivers: Information produced by the agency needs to provide the people of the State of Oregon with the best possible understanding of natural hazards and resources to be most useful for decision-making. The program's primary cost drivers are the highly specialized staff, state-of-the-art technology tools, and ongoing management of program data to protect the state's investment in developing the data. The return on investment is increased productivity, quality of information, and more usable products.

**Performance Improvement Opportunities:** Improvements to the program's service delivery systems are being pursued in 2023-25 as progress continues to increase the effectiveness of operations Agency-wide. These include:

\_\_\_ Agency Request

X Governor's Budget

\_\_ Legislatively Adopted

Budget Page \_\_60\_

- Continuation of DOGAMI Information Technology improvements.
   The GS&S program collects, analyzes, stores and distributes significant amounts of data that's critical to both the work of the Agency and the work of many partners statewide. Continued implementation of the Agency IT plan helps ensure the program has the mission-critical tools it needs to deliver information, and that data is protected and continues to be available as an ongoing service
- Updates to the Agency's website to increase access to, and improve user experience with, program information. The Agency has a Publications Center, an online hub for the public to find and download all Agency information and data. In 2023-25 efforts continue to provide free, easy access to information by publishing archived geologic and natural hazard information held by the Agency, as well as updating the website to make finding and interacting with information easier. By making information readily available, the Agency also increases its efficiency and transparency in responding to public record requests and other requests for information.
- *Updates to social media and the Agency media policy.* To reach a wider base of Oregonians the Agency has begun to build out its social media presence. In the 2023-25 Biennium the Agency intends to use this as one outreach tool to increase dissemination of information.

# Program Justification & Link to Long-Term Focus Areas

Oregon's spectacular landscapes come with natural hazards that put people, places, and resources at risk. Understanding those hazards, as well as the state's diverse geology, helps make Oregon a safer and healthier place. The goals of the GS&S program are to:

- Create and compile comprehensive assessments of natural hazards and community vulnerability and promote risk reduction strategies to build resilient communities.
- Acquire and organize complete and current descriptions of Oregon's geology, landforms, and geo-processes to assess resources and natural hazards, to support healthy ecosystems, and to guide safe and prudent rural and urban development.
- Provide earth science, resource management, and natural hazards information to support decisions and solutions on individual, local, regional, and statewide levels.

The GS&S program directly contributes to the Governor's focus areas by providing Oregon with the best available science and practical tools for increasing resilience to natural hazards and managing natural resources. Ensuring that scientific information is easy to use and freely available – for the benefit of the public and for the many local, state, and federal agencies that use DOGAMI information for their work.

The program connects to the *Thriving Oregon Economy* focus area by expanding understanding of the state's mineral resource potential, and associated economic development and employment opportunities, through geologic mapping and studies. Geologic mapping and research also provide groundwater resource information critical for agricultural sector investments and development.

\_\_ Agency Request

X Governor's Budget

Legislatively Adopted

### **Program Performance**

Program performance has been tracked via Key Performance Measures for hazard and risk assessment completion (KPM #1); detailed geologic map completion (KPM #2) and customer service (KPM #5).

#### **Enabling Legislation**

The program is mandated under ORS Chapter 516–Department of Geology and Mineral Resources.

### **Funding Streams**

The GS&S program is funded through the General Fund, Federal Funds, and Other Funds. These Federal and Other funds are generated by project contracts and grants from federal, state and local government agencies. General fund also supports the Agency indirect activities. Due to economic affects, the Agency is at risk of variability and dependency of Federal and Other funding that is used to support technical staff. Federal and Other Funds availability may be enhanced with leveraging of General Fund.

#### Comparison to 2021-23 Funding

The 2023-25 Governor's Recommended Budget increases the overall Agency's GS&S Program total funding support by \$329,187 from 2021-23 budget. By Fund, the change is an increase in General funding, decrease in Federal Funding and a very small increase in Other Funding.

\_\_\_ Agency Request \_\_\_ X\_ Governor's Budget \_\_\_\_ Legislatively Adopted \_\_\_ Budget Page \_\_62\_

# **Geological Survey & Services Program Unit Narrative**

- 2023-25 GRB Expenditures: \$15,004,737
  - o \$6,976,262 GF
  - o \$2,508,573 OF
  - o \$5,519,920 FF
  - o 23 Positions, 23 FTE
- The program is 46.5% funded by the General Fund, 36.8% by Federal Funds and 16.7% by Other Funds.
- Revenue Sources: Federal Funds, Other Funds, and General Funds.
  - Source of Funds: General Fund Allotment, Other Funds (Grants), and Federal Funds (Grants)
    - Federal Funds include:
      - Federal Emergency Management Agency (FEMA)
      - United States Geological Survey (USGS)
      - National Oceanic and Atmospheric Administration (NOAA)
      - Bureau of Land Management (BLM)
  - o Required Match: One USGS Grant, 50% GF Match
  - Programs Funded by Revenue Sources: All GS&S programs including mapping and lidar for landslide inventory & susceptibility, flood & channel migration, earthquake and seismic hazards, tsunami & coastal erosion, and geological & mineral resources.
  - General Limits on Use of Funds: Federal Funds and Other Funds can only be used to support contracted work and allowable indirect costs.
  - Basis for 2023-25 estimates: The basis is continuation of our existing grants and the anticipation to submit for new grants of a similar nature to the funding agencies.

• There are no new known proposed laws that affect the program.

\_ Agency Request

X Governor's Budget

\_ Legislatively Adopted

Budget Page <u>6</u>3\_

# **Geological Survey & Services Packages**

# **Essential and Policy Package Fiscal Impact Summary (ORBITS BPR013)**

#### ESSENTIAL AND POLICY PACKAGE FISCAL IMPACT SUMMARY

Geology & Mineral Industries, Dept of Pkg: 010 - Vacancy Factor and Non-ORPICS Personal Services Cross Reference Name: Geologic Survey Cross Reference Number: 63200-010-00-00-00000

Description	General Fund	Lottery Funds	Other Funds	Federal Funds	Nonlimited Other Funds	Nonlimited Federal Funds	All Funds
Revenues							
General Fund Appropriation	(2,408)	-	-	-	-	-	(2,408)
Federal Funds	-	-	-	-	-	-	-
Total Revenues	(\$2,408)	-	-	-	-		(\$2,408)
Personal Services							
Temporary Appointments	-	-	-	1,474	-		1,474
Pension Obligation Bond	(3,514)	-	822	1,130	-		(1,562)
Social Security Taxes	-	-	-	113	-		113
Mass Transit Tax	31	-	110	-	-	-	141
Vacancy Savings	1,075	-	2,647	6,638	-	-	10,360
Total Personal Services	(\$2,408)	-	\$3,579	\$9,355	-	-	\$10,526
Total Expenditures							
Total Expenditures	(2,408)	-	3,579	9,355	-	-	10,526
Total Expenditures	(\$2,408)	-	<b>\$</b> 3,579	<b>\$</b> 9,355	-		\$10,526
Ending Balance							
Ending Balance	-	-	(3,579)	(9,355)	-	-	(12,934)
Total Ending Balance	-	-	(\$3,579)	(\$9,355)	-		(\$12,934)

Agency Request	Governor's Budget	Legislatively Adopted
2023-25 Biennium	Page	Essential and Policy Package Fiscal Impact Summary - BPR013

\_\_\_ Agency Request

X Governor's Budget

\_\_ Legislatively Adopted

#### ESSENTIAL AND POLICY PACKAGE FISCAL IMPACT SUMMARY

Geology & Mineral Industries, Dept of Pkg: 031 - Standard Inflation

Cross Reference Name: Geologic Survey Cross Reference Number: 63200-010-00-00-00000

Description	General Fund	Lottery Funds	Other Funds	Federal Funds	Nonlimited Other Funds	Nonlimited Federal Funds	All Funds
Description							
Revenues			•				
General Fund Appropriation	425,309	-	-	-	-	-	425,309
Total Revenues	<b>\$42</b> 5,309	-	-	-		<u> </u>	\$425,309
Services & Supplies							
Instate Travel	2,933	-	1,861	2,593	-		7,387
Out of State Travel	764	-	-	-	-		764
Employee Training	1,524	-	393	315	-		2,232
Office Expenses	1,314	-	-	-	-	-	1,314
Telecommunications	4,771	-	-	-	-	-	4,771
State Gov. Service Charges	253,772	-	-	-	-	-	253,772
Data Processing	20,319	-	-	-	-	-	20,319
Publicity and Publications	45	-	224	2,699	-		2,968
Professional Services	14,561	-	64,264	269,053	-	-	347,878
IT Professional Services	826	-	7,754	-	-	-	8,580
Attorney General	3,621	-	-	-	-	-	3,621
Employee Recruitment and Develop	107	-	-	-	-		107
Dues and Subscriptions	242	-	-	-	-	-	242
Facilities Rental and Taxes	84,993	-	10,219	3,259	-	-	98,471
Other Services and Supplies	20,775	-	33,558	9,691	-	-	64,024
Expendable Prop 250 - 5000	564	-	452	449	-		1,465
IT Expendable Property	10,075	-	-	-	-	-	10,075
Total Services & Supplies	\$421,206	-	\$118,725	\$288,059			\$827,990

Agency Request	Governor's Budget	Legislatively Adopted
2023-25 Biennium	Page	Essential and Policy Package Fiscal Impact Summary - BPR013

\_\_ Agency Request

X Governor's Budget

\_\_ Legislatively Adopted

#### ESSENTIAL AND POLICY PACKAGE FISCAL IMPACT SUMMARY

Geology & Mineral Industries, Dept of Pkg: 031 - Standard Inflation

Cross Reference Name: Geologic Survey Cross Reference Number: 63200-010-00-00-00000

Description	General Fund	Lottery Funds	Other Funds	Federal Funds	Nonlimited Other Funds	Nonlimited Federal Funds	All Funds
Capital Outlay							
Technical Equipment	2,088	-	-	-	-	-	2,088
Data Processing Hardware	2,015	-	-	-	-	-	2,015
Total Capital Outlay	\$4,103	-	-	-		_	\$4,103
Total Expenditures							
Total Expenditures	425,309	-	118,725	288,059	-	-	832,093
Total Expenditures	\$425,309	-	\$118,725	\$288,059		-	\$832,093
Ending Balance							
Ending Balance	-	-	(118,725)	(288,059)	-	-	(406,784)
Total Ending Balance	-	-	(\$118,725)	(\$288,059)	-		(\$406,784)

Agency Request 2023-25 Biennium		Governor's Budget Page	Essential and Policy Package F	Legislatively Adopted tial and Policy Package Fiscal Impact Summary - BPR013		
Agency Request	X Governor's Budget	L	egislatively Adopted	Budget Page <u>66</u>		

#### ESSENTIAL AND POLICY PACKAGE FISCAL IMPACT SUMMARY

Geology & Mineral Industries, Dept of Pkg: 032 - Above Standard Inflation

Cross Reference Name: Geologic Survey Cross Reference Number: 63200-010-00-00-00000

Description	General Fund	Lottery Funds	Other Funds	Federal Funds	Nonlimited Other Funds	Nonlimited Federal Funds	All Funds
Revenues							
General Fund Appropriation	1,437	-	-	-	-	-	1,437
Total Revenues	\$1,437	-	-	-			\$1,437
Services & Supplies							
Facilities Rental and Taxes	1,437	-	-	-	-	-	1,437
Total Services & Supplies	\$1,437	-		-			<b>\$1,4</b> 37
Total Expenditures							
Total Expenditures	1,437	-	-	-	-	-	1,437
Total Expenditures	\$1,437	-	-	-	-	-	\$1,437
Ending Balance							
Ending Balance	-	-	-	-	-		-
Total Ending Balance	-	-	-	-	-	-	-

Agency Request		Governor's Budget		Legislatively Adopted
2023-25 Biennium		Page	Essential and Policy Package Fisca	I Impact Summary - BPR013
_ Agency Request	X Governor's Budget	Legisla	tively Adopted	Budget Page <u>67</u>

#### ESSENTIAL AND POLICY PACKAGE FISCAL IMPACT SUMMARY

Geology & Mineral Industries, Dept of Pkg: 060 - Technical Adjustments

Cross Reference Name: Geologic Survey Cross Reference Number: 63200-010-00-00-00000

Description	General Fund	Lottery Funds	Other Funds	Federal Funds	Nonlimited Other Funds	Nonlimited Federal Funds	All Funds
Services & Supplies							
Professional Services	-	-	253,535	70,000	-	-	323,535
Facilities Rental and Taxes	-	-	(253,535)	(70,000)	-	-	(323,535)
Total Services & Supplies	-		-	-			-
Total Expenditures							
Total Expenditures	-	-	-	-	-	-	<u>-</u>
Total Expenditures	-	-	-	-		-	-
Ending Balance							
Ending Balance	-	-	-	-	-	-	-
Total Ending Balance	-	-	-	-	-	-	-

Agency Request		Governor's Budget		Legislatively Adopted
2023-25 Biennium		Page	Essential and Policy Package	Fiscal Impact Summary - BPR013
Agency Request	_X_ Governor's Budget	Legi:	slatively Adopted	Budget Page <u>68</u>

#### ESSENTIAL AND POLICY PACKAGE FISCAL IMPACT SUMMARY

Geology & Mineral Industries, Dept of Pkg: 090 - Analyst Adjustments

Cross Reference Name: Geologic Survey Cross Reference Number: 63200-010-00-00-00000

Description	General Fund	Lottery Funds	Other Funds	Federal Funds	Nonlimited Other Funds	Nonlimited Federal Funds	All Funds
Revenues		l	l				
General Fund Appropriation	4,462	-	-	-	-	-	4,462
Federal Funds	-	-	-	-	-	-	-
Total Revenues	\$4,462	-	-	-	-	<u>-</u>	\$4,462
Personal Services							
Class/Unclass Sal. and Per Diem	2,886	-	2,308	6,348	-	-	11,542
Empl. Rel. Bd. Assessments	1	-	1	3	-	-	5
Public Employees' Retire Cont	517	-	414	1,137	-	-	2,068
Social Security Taxes	221	-	177	486	-	-	884
Paid Family Medical Leave Insurance	12	-	9	25	-	-	46
Worker's Comp. Assess. (WCD)	1	-	1	2	-	-	4
Flexible Benefits	825	-	660	1,815	-	-	3,300
Reconciliation Adjustment	(1)	-	-	-	-	-	(1)
Total Personal Services	\$4,462	-	\$3,570	\$9,816	-	<u>-</u>	\$17,848
Total Expenditures							
Total Expenditures	4,462	-	3,570	9,816	-	-	17,848
Total Expenditures	\$4,462	-	\$3,570	\$9,816	-	-	\$17,848
Ending Balance							
Ending Balance	-	-	(3,570)	(9,816)	-	-	(13,386)
Total Ending Balance	-	-	(\$3,570)	(\$9,816)	-	-	(\$13,386)
Agency Request			Governor's Budget	t		L	egislatively Adopted
2023-25 Biennium			Page		Essential and Policy Package Fiscal Impact Summary - BPR01		

Legislatively Adopted

X Governor's Budget

\_Agency Request

Geology & Mineral Industries, Dept of Pkg: 090 - Analyst Adjustments	·		Cross Reference Name: Geologic S Cross Reference Number: 63200-010-00-00-					
Description	General Fund	Lottery Funds	Other Funds	Federal Funds	Nonlimited Other Funds	Nonlimited Federal Funds	All Funds	
Total FTE Total FTE							0.08	
Total FTE							0.08	

\_\_\_\_ Agency Request

X Governor's Budget

\_\_ Legislatively Adopted

Budget Page \_\_70\_

#### ESSENTIAL AND POLICY PACKAGE FISCAL IMPACT SUMMARY

Geology & Mineral Industries, Dept of Pkg: 092 - Statewide AG Adjustment

Cross Reference Name: Geologic Survey
Cross Reference Number: 63200-010-00-00-00000

Description	General Fund	Lottery Funds	Other Funds	Federal Funds	Nonlimited Other Funds	Nonlimited Federal Funds	All Funds
Revenues							
General Fund Appropriation	(1,114)	-	-	-	-	-	(1,114)
Total Revenues	(\$1,114)	-	-	-	-	-	(\$1,114)
Services & Supplies							
Attorney General	(1,114)	-	-	-	-	-	(1,114)
Total Services & Supplies	(\$1,114)	-	-	-	-		(\$1,114)
Total Expenditures							
Total Expenditures	(1,114)	-	-	-	-	-	(1,114)
Total Expenditures	(\$1,114)	-	-	-	-	-	(\$1,114)
Ending Balance							
Ending Balance	-	-	-	-	-	-	-
Total Ending Balance	-	-	-	-	-	-	-

Agency Request	Governor's Budget	Legislatively Adopted
2023-25 Biennium	Page	Essential and Policy Package Fiscal Impact Summary - BPR013

Legislatively Adopted

X Governor's Budget

Agency Request

#### ESSENTIAL AND POLICY PACKAGE FISCAL IMPACT SUMMARY

Geology & Mineral Industries, Dept of Pkg: 093 - Statewide Adjustment DAS Chgs

Cross Reference Name: Geologic Survey Cross Reference Number: 63200-010-00-00-00000

				Funds	Funds	
'						
(181,994)	-	-	-	-	-	(181,994)
(\$181,994)	-	-	-	-	-	(\$181,994)
(10.448)	-	-	-	_	_	(10,448)
	-	_	-	_	_	(2)
	-	_	_	_	_	(3,923)
	-	_	_	_	_	(65,602)
(26,500)	-	-	-	-	-	(26,500)
85	-	-	-	-	-	85
(28,464)	-	-	-	-	-	(28,464)
(47,140)	-	-	-	-	-	(47,140)
(\$181,994)	-	-	-	-	-	(\$181,994)
(181,994)	-	-	-	-	-	(181,994)
(\$181,994)	-	-	-	-	-	(\$181,994)
-	-	-	-	_	-	-
-	-	-	-	-	-	-
	_		t			egislatively Adopted
		Page		Essential and Polic	y Package Fiscal Impact	Summary - BPR013
	(10,448) (2) (3,923) (65,602) (26,500) 85 (28,464) (47,140) (\$181,994)	(10,448) - (2) - (3,923) - (65,602) - (26,500) - 85 - (28,464) - (47,140) - (\$181,994) -	(10,448) (3,923)	(10,448) (3,923) (65,602)	(10,448)	(10,448)

Legislatively Adopted

\_ Agency Request

X Governor's Budget

#### ESSENTIAL AND POLICY PACKAGE FISCAL IMPACT SUMMARY

Geology & Mineral Industries, Dept of Pkg: 102 - OMP: Water Resource & Mineral Resource

Cross Reference Name: Geologic Survey Cross Reference Number: 63200-010-00-00-00000

Funds Federal Funds Nonlimited Other Funds	Nonlimited Federal All Funds Funds
	'
-	
-	
-	
-	
-	-
-	
-	
-	
-	
-	
-	
-	
-	
or's Budget	Legislatively Adopted
-	icy Package Fiscal Impact Summary - BPR01:
- Governo Page	Governor's Budget Page Essential and Pol
	Legislatively Adopted

#### ESSENTIAL AND POLICY PACKAGE FISCAL IMPACT SUMMARY

Geology & Mineral Industries, Dept of	Cross Reference Name: Geologic Surve
Pkg: 102 - OMP: Water Resource & Mineral Resource	Cross Reference Number: 63200-010-00-0000

Description	General Fund	Lottery Funds	Other Funds	Federal Funds	Nonlimited Other Funds	Nonlimited Federal Funds	All Funds
Services & Supplies	•						
IT Expendable Property	-		-	-	-	-	
Total Services & Supplies	-	-	-	-	-	_	
Total Expenditures							
Total Expenditures	-	-	-	-	-	-	-
Total Expenditures	-	-	-	-	-	_	-
Ending Balance							
Ending Balance	-	-	-	-	-	_	-
Total Ending Balance	-	-	-	-	-	-	-
Total Positions Total Positions							-
Total Positions	-	-	-	-	-	-	-
Total FTE Total FTE							_
Total FTE	-	-	-	-	-	-	_
Agency Request 2023-25 Biennium			Governor's Budge Page	et	Essential and Polic	L y Package Fiscal Impac	egislatively Adopted t Summary - BPR013
Agency Request	<u>X</u> Governor'	s Budget	_	Legislatively .	Adopted		Budget Page

#### ESSENTIAL AND POLICY PACKAGE FISCAL IMPACT SUMMARY

Geology & Mineral Industries, Dept of Pkg: 103 - OHM: Post-Fire Debris Flow Risk Assessment Cross Reference Name: Geologic Survey Cross Reference Number: 63200-010-00-00-00000

Description	General Fund	Lottery Funds	Other Funds	Federal Funds	Nonlimited Other Funds	Nonlimited Federal Funds	All Funds
Revenues							
General Fund Appropriation	-	-	_	-	-	-	-
Federal Funds	-	-	-	-	-	-	-
Total Revenues	-	-	-	-	-	-	-
Personal Services							
Class/Unclass Sal. and Per Diem	_	_		_			_
Empl. Rel. Bd. Assessments	_	_		_			_
Public Employees' Retire Cont	_	-		-			_
Social Security Taxes	_	-		-			_
Paid Family Medical Leave Insurance	_	-	_	-			_
Worker's Comp. Assess. (WCD)	-	-	_	-		_	-
Mass Transit Tax	-	-	-	-	-	-	-
Flexible Benefits	-	-	-	-	-	-	-
Total Personal Services	-	-	-	-	-	-	-
Services & Supplies							
Instate Travel							
Employee Training	_	_		_	_		
Office Expenses							
Telecommunications	_		_		_	_	_
Data Processing	_	_		_			_
Dues and Subscriptions	_	-	. <u>-</u>	-			-
Other Services and Supplies	-	-		-			-
Agency Request			Governor's Budge	et		I	Legislatively Adopted
2023-25 Biennium		_	Page		Essential and Polic	y Package Fiscal Impa	

Legislatively Adopted

Agency Request

X Governor's Budget

#### ESSENTIAL AND POLICY PACKAGE FISCAL IMPACT SUMMARY

Geology & Mineral Industries, Dept of Pkg: 103 - OHM: Post-Fire Debris Flow Risk Assessment

Cross Reference Name: Geologic Survey Cross Reference Number: 63200-010-00-00-00000

Description	General Fund	Lottery Funds	Other Funds	Federal Funds	Nonlimited Other Funds	Nonlimited Federal Funds	All Funds
Services & Supplies					1		
IT Expendable Property	-	-	-	-		-	
Total Services & Supplies	-	-	-	-		_	
Total Expenditures							
Total Expenditures	-	-	-	-		_	-
Total Expenditures	-	-	-	-		-	-
Ending Balance							
Ending Balance	_	-	-	-		_	_
Total Ending Balance	-	-	-	-		-	-
Total Positions							
Total Positions							_
Total Positions	-	-		-		-	
Total FTE							
Total FTE							-
Total FTE	-	-	-	-		-	-
Agency Request 2023-25 Biennium		_	Governor's Budge Page	et	Essential and Polic	L y Package Fiscal Impact	egislatively Adopted t Summary - BPR013
Agency Request	<u>X</u> Governor's	Budget	_	Legislatively	Adopted		Budget Page

#### ESSENTIAL AND POLICY PACKAGE FISCAL IMPACT SUMMARY

Geology & Mineral Industries, Dept of

Pkg: 105 - Coordinator, Office Spec, Position Adjustment

Cross Reference Name: Geologic Survey Cross Reference Number: 63200-010-00-00-00000

Description	General Fund	Lottery Funds	Other Funds	Federal Funds	Nonlimited Other Funds	Nonlimited Federal Funds	All Funds
Revenues							_
General Fund Appropriation	-	-	-	-	-	-	-
Federal Funds	-	-	-	-	-	-	-
Total Revenues	-	-	-	-	-	-	-
Personal Services							
Class/Unclass Sal. and Per Diem	-	-	_	-	-	_	_
Empl. Rel. Bd. Assessments	-	-	-	-	-	_	_
Public Employees' Retire Cont	-	-	-	-	-	_	_
Social Security Taxes	-	-	-	-	-	_	_
Paid Family Medical Leave Insurance	-	-	-	-	-	_	-
Worker's Comp. Assess. (WCD)	-	-	-	-	-	-	-
Mass Transit Tax	-	-	-	-	-	-	-
Flexible Benefits	-	-	-	-	-	-	-
Total Personal Services	-	-	-	-	-	-	-
Services & Supplies							
Instate Travel	-	-	-	-	-	-	-
Employee Training	-	-	-	-	-	-	-
Office Expenses	-	-	-	-	-	-	-
Telecommunications	-	-	-	-	-	-	-
Data Processing	-	-	-	-	-	-	-
Dues and Subscriptions	-	-	-	-	-	-	-
Other Services and Supplies	-	-	-	-	-	-	-
Expendable Prop 250 - 5000	-	-	-	-	-	-	-
Agency Request 2023-25 Biennium		_	Governor's Budge Page	et	Essential and Polic	y Package Fiscal Impa	Legislatively Adopted
Agency Request	<u>X</u> Governor'	s Budget	_	Legislatively A	Adopted		Budget Page

#### ESSENTIAL AND POLICY PACKAGE FISCAL IMPACT SUMMARY

Other Funds

Federal Funds

Geology & Mineral Industries, Dept of Cross Reference Name: Geologic Survey
Pkg: 105 - Coordinator, Office Spec, Position Adjustment Cross Reference Number: 63200-010-00-00000

Lottery Funds

General Fund

Description	General Fund	Lottery Funds	Other Funds	r ederar i drids	Funds	Funds	All I dilds
Services & Supplies							
IT Expendable Property	-			-	-	-	-
Total Services & Supplies	-	-		-		-	<del>-</del>
Total Expenditures							
Total Expenditures	-	-	-	-	-		-
Total Expenditures	-	-	-		-	-	-
Ending Balance							
Ending Balance	-	-	-	-	-	-	-
Total Ending Balance	-	-	-	-	-	-	-
Total Positions							
Total Positions							-
Total Positions	-	-	-	-	-	-	-
Total FTE							
Total FTE							-
Total FTE	-	-	-	-	-	-	-
Agency Request			Governor's Budge	et			Legislatively Adopted
2023-25 Biennium			Page		Essential and Polic	y Package Fiscal Impa	
Agency Request	X Governor's Bu	ıdget	_	Legislatively A	Adopted		Budget Page _

All Funds

Nonlimited Other Nonlimited Federal

#### ESSENTIAL AND POLICY PACKAGE FISCAL IMPACT SUMMARY

Geology & Mineral Industries, Dept of Pkg: 108 - Probabilistic Tsunami Hazard Mapping

Cross Reference Name: Geologic Survey Cross Reference Number: 63200-010-00-00-00000

Description	General Fund	Lottery Funds	Other Funds	Federal Funds	Nonlimited Other Funds	Nonlimited Federal Funds	All Funds
·							
Revenues							
General Fund Appropriation	-	-				-	-
Federal Funds	-					-	-
Total Revenues	-	-		-		-	<u>-</u>
Personal Services							
Class/Unclass Sal. and Per Diem	-	-				-	-
Empl. Rel. Bd. Assessments	-	-					-
Public Employees' Retire Cont	-	-					-
Social Security Taxes	-	-					-
Paid Family Medical Leave Insurance	-	-					-
Worker's Comp. Assess. (WCD)	-	-					-
Mass Transit Tax	-	-					-
Flexible Benefits	-	-					-
Total Personal Services	-	-		-			-
Services & Supplies							
Professional Services	-	-					-
Total Services & Supplies	-	-		-		-	-
Total Expenditures							
Total Expenditures	-	-					-
Total Expenditures	-	-		-		-	-
Agency Request		_	Governor's Budg	et			Legislatively Adopted
2023-25 Biennium			Page		Essential and Polic	y Package Fiscal Impa	ct Summary - BPR013
		D. 1					B 1 . B
Agency Request	X Governor's	Budget	_	Legislatively	Adopted		Budget Page

#### ESSENTIAL AND POLICY PACKAGE FISCAL IMPACT SUMMARY

Geology & Mineral Industries, Dept of Cross Reference Name: Geologic Survey
Pkg: 108 - Probabilistic Tsunami Hazard Mapping Cross Reference Number: 63200-010-00-00000

Description	General Fund	Lottery Funds	Other Funds	Federal Funds	Nonlimited Other Funds	Nonlimited Federal Funds	All Funds
Ending Balance							
Ending Balance	-	-	-	-	-	-	-
Total Ending Balance	-	-	-	-	-	-	-

Agency Request		Governor's Budget		Legislatively Adopted		
2023-25 Biennium		Page	Essential and Policy Packag	ge Fiscal Impact Summary - BPR013		
Agency Request	X Governor's Budget	Legi	islatively Adopted	Budget Page	80	

# Detail of Lottery Funds, Other Funds, and Federal Funds Revenue (ORBITS BPR012)

#### DETAIL OF LOTTERY FUNDS, OTHER FUNDS, AND FEDERAL FUNDS REVENUE

Geology & Mineral Industries, Dept of	Agency Number: 63200
2023-25 Biennium	Cross Reference Number: 63200-010-00-00-00000

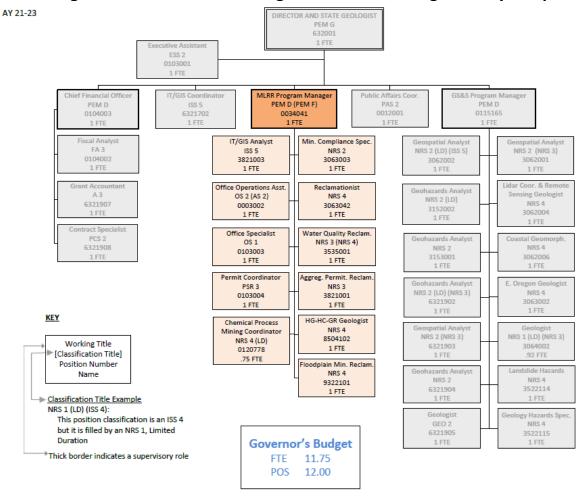
Source	2019-21 Actuals	2021-23 Leg Adopted Budget	2021-23 Leg Approved Budget	2023-25 Agency Request Budget	2023-25 Governor's Budget	2023-25 Leg. Adopted Budget
Other Funds			-			
Charges for Services	1,360,281	2,125,714	2,125,714	1,671,300	1,671,300	-
Other Revenues	427,348	-	-	106,800	110,296	-
Tsfr From Administrative Svcs	112,716	-	-	-	-	-
Tsfr From Military Dept, Or	257,526	-	-	-	-	-
Tsfr From Emergency Management, Dept of	-	-	-	57,500	57,500	-
Tsfr From Energy, Dept of	17,952	23,602	23,602	23,602	23,602	-
Total Other Funds	\$2,175,823	\$2,149,316	\$2,149,316	\$1,859,202	\$1,862,698	-
Federal Funds						
Federal Funds	3,859,582	5,772,087	5,765,844	5,110,178	5,519,902	-
Total Federal Funds	\$3,859,582	\$5,772,087	\$5,765,844	\$5,110,178	\$5,519,902	-

Agency Request 2023-25 Biennium		Governor's Budget Page	Legislatively Adopted Detail of LF, OF, and FF Revenues - BPR012	
_Agency Request	X Governor's Budget	Legislatively Adopted	Budget Pag	ge <u>81</u>

### MINERAL LAND REGULATION & RECLAMATION PROGRAM

### **Organization Charts**

2021-2023 Mineral Land Regulation & Reclamation Organization Chart: Legislatively Adopted Budget



\_\_\_\_ Agency Request \_\_\_\_X\_ Governor's Budget \_\_\_\_\_ Legislatively Adopted Budget Page \_\_82\_

### 2023-2025 Mineral Land Regulation & Reclamation Organization Chart: Agency Request Budget

#### OREGON DEPARTMENT OF GEOLOGY AND MINERAL INDUSTRIES PROPOSED DIRECTOR AND STATE GEOLOGIST Agency Head 6 AY 23-25 ESS 2 February 1, 2023 632001 0103001 1 FTE 1 FTE MLRR Program Manager NR Protection & Budget & Fiscal Mgr. 1 PAS 2 ISS 5 Bus. Operation Mgr. 1 Sustainability Mgr. 1 0104003 6321702 0012001 0034041 0115165 1 FTE 1 FTE Fiscal Analyst IT/GIS Analyst Min. Compliance Spec. ePermitting Project FA3 ISS 5 NRS 2 NRS 2 (ISS 5) NRS 2 (NRS 3) Geologist 0104002 Manager (LD) 3821003 3063003 3062002 3062001 NRS 4 1 FTE PM 2 1 FTE 1 FTE 1 FTE 1 FTE 1 FTE 1 FTE Grant Accountant Office Operations Asst. Reclamationist ePermitting System & Lidar Coor. & Remote Mapping Geolog OS 2 (AS 2) NRS 4 6321907 sing Geologist NRS 2 NRS 2 IT Support 0003002 3063042 NRS 4 1 FTE ISS 3 1 FTE 1 FTE 3152002 3062004 1 FTE 1 FTE Contract Specialist Office Specialist Water Quality Reclam. **Mapping Geologist** PCS 2 NRS 3 (NRS 4) NRS 2 Interagency OS 1 Coastal Geomorph 6321908 Coordinator 0103003 3535001 1FTE NRS 2 NRS 4 1 FTE NRS 3 (LD) 3153001 3062006 1 FTE 1 FTE 1 FTE atial Analyst Office Specialist Aggreg. Permit. Reclam Permit Coordinator 052 PSR 3 NRS 3 E. Oregon Geologist Permit Reviewer Geohazards Analyst 1 FTE 1 FTE 0103004 3821001 NRS 2 (NRS 3) NRS 4 NRS 2 (LD) 1 FTE 1 FTE 6321902 3063002 1 FTE ddide Geolo 1 FTE 1 FTE Consolidated Mining HG-HC-GR Geologist NRS 3 NRS 4 1 FTE Permit Lead **Geospatial Analyst** Geologist 8504102 NRS 4 (LD) NRS 2 (NRS 3) NRS 1 (NRS 3) Agency Request Budget 0120778 1 FTE 6321903 3064002 ieospatial Analyst 18.00 1 FTE NRS 2 Floodplain Min. Reclam 1 FTE POS 18.00 Geohazards Analyst Landslide Hazards Permitting Specialist 9322101 NRS 2 NRS 4 NRS 2 (LD) dplain Mapping 1 FTE 6321904 3522114 **KEY** 1 FTE Coordinato 1 FTE 1 FTE NRS 4 1 FTE ogy Hazards Spec Mining Compliance Working Title GEO 2 NRS 4 Coordinator [Classification Title] 6321905 3522115 NRS 3 (LD) Position Number 1 FTE 1 FTE 1 FTE Name Classification Title Example NRS 1 (LD) (ISS 4): I = change existing position to full FTE This position classification is an ISS 4

= added positions

but it is filled by an NRS 1, Limited

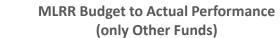
# Mineral Land Regulation & Reclamation (MLRR) Executive Summary

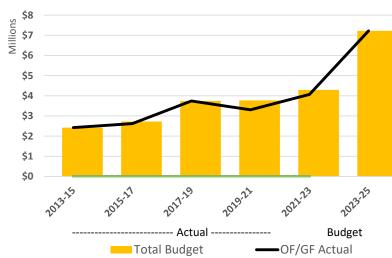
**Governor's Long-Term Focus Areas:** Responsible Environmental Stewardship

### **Primary Program Contact**

Sarah Lewis, MLRR Program Manager, 503-853-5139

### **Historical Budget Performance**





# Mineral Land Regulation & Reclamation Program Narrative

### **Program Funding and Request**

The Agency requests, for 2023-25 Governor's Recommended Budget for the MLRR program, a \$7,219,146 consisting of \$4,384,797 in Other Fund expenditure limitation (normal operations) and \$2,834,349 in General Funds supporting a total of 18 positions and 18 FTE.

### **Program Overview**

The Mineral Land Regulation & Reclamation (MLRR) program oversees the state's mineral production and works to minimize impacts of mineral resource extraction and to maximize the opportunities for land reclamation.

### **Program Description**

**Purpose:** The MLRR program permits and monitors extraction of mineral resources statewide, including surface mining, oil and gas wells, and geothermal wells, through Albany-based permitting operations and field-based site inspections. The MLRR program ensures, through enforcement of permit conditions or through direct reclamation action, that mined lands are returned to beneficial uses when mining activity ceases.

**Services, Clients and Partnerships:** MLRR oversight continues throughout the life cycle of a site to final reclamation. The operations side of the program is 100 percent fee funded. Program services include:

• Site inspections.

\_\_\_ Legislatively Adopted

- Collaboration with other permitting and advisory agencies.
- Management of developing issues through education and regulation.
- And, ultimately, return of mined land to beneficial secondary uses such as agriculture open space, and wetlands.



Stormwater control system at Graves Quarry in Molalla

Among those served by the program are mine operators and industry, local governments and communities, and state and federal agencies. Collaboration with partners is critical to the success of the program and the effectiveness of the regulatory framework, which relies on coordinated review of operating permits and conditioning of permits based on input from natural resource agencies and advisory programs, as well as identification of best practices in cooperation with industry.

\_ Agency Request

\_X\_ Governor's Budget

Cost Drivers: The program's proactive approach to regulation through education helps minimize the potential environmental impacts and violations before they occur, as well as avoiding costly enforcement actions and suspension of mining activity. The staff time and field expenses needed to support this approach are the program's primary cost drivers. Expenses can dramatically increase when unforeseen issues require additional staff time and site visits. Managing emerging problems can also impact service levels.

**Performance Improvement Opportunities:** Improvements to the program's service delivery systems are currently being evaluated. Development of a modern, paperless permitting and inspection system would result in significant performance improvements: more efficient operations, more effective delivery of service, and higher customer satisfaction.

### Program Justification & Link to the Governor's Long-Term Focus Areas

Long-term goals of Oregon's mineral industries are to provide essential goods and services, from the construction materials needed to build and maintain our communities and roads to energy sources that power our day-to-day lives. The goal of the MLRR program is to administer effective, and balanced regulation of mineral, oil and gas, and geothermal energy development to support the environment, the economy, and the people of Oregon.

The program directly contributes to the Governor's Long-term Focus Area of *Responsible Environmental Stewardship* by ensuring that regulation of Oregon's mining activity is comprehensive, effective, and coordinated among the many agencies and partners who serve as stewards of Oregon's lands and waters. An MLRR permitting process that's efficient, transparent, and fair helps ensure the availability of mineral resources and contributes to the viability of

\_\_\_\_ Legislatively Adopted

Budget Page <u>85</u>

Oregon's mining businesses, which supports the focus areas of A *Thriving Statewide Economy*.

### **Program Performance**

Program performance has been tracked via Key Performance Measures for active mine sites inspected annually (KPM #4, proposed revised 23-25) and Customer Service (KPM #5).

### **Enabling Legislation**

The program is state mandated under:

ORS Chapter 517 - Mining and Mining Claims;

ORS Chapter 520 - Conservation of Oil and Gas; and

ORS Chapter 522 – Geothermal Resources.

### **Funding Streams**

The normal operations of the program are 100 percent fee-based Other Funds \$4,384,797. Fees are paid by the regulated industry, and any changes to fees require statutory amendment. The General Fund of \$2,834,349 support is for the implementation of an ePermtting platform and support to handle to very high workload of the current permit applications and support to pursue unpermitted mines sites.

#### **Comparison to 2012-25 Funding**

The 2023-25 Governor's Recommended Budget increases the Agency's MLRR Program total funding authority from the 2021-23 LAB by \$2,931,498. The normal operations increase is \$97,149 (2.3%) over the previous budget.

\_\_\_ Agency Request \_\_\_ X\_ Governor's Budget \_\_\_\_ Legislatively Adopted Budget Page \_\_86\_

### **MLRR Program Unit Narrative**

- 2023-25 Governor's Recommended Budget Expenditures: \$4,384,797 OF and \$2,834,349 in GF,
  - o 20 Positions, 20.0 FTE
- The normal program operations is 100% funded by Other Funds and revenue is dependent on state economic factors.
- An ePermitting initiative is proposed for the next two biennia to improve program efficiency and increase delivery of service, which is a General Fund supported of \$2,000,000.
- General Fund temporary support for additional staffing to help with the very high workload of permit application and to pursue unpermitted mine sites.
- Revenue Sources:
  - Source of Funds: Other Funds (Permit Fees)
  - Required Match: N/A
  - Programs Funded by Revenue Sources: All MLRR regulatory programs including Surface Mining (aggregate, non-aggregate, exploration), Oil & Gas, and Geothermal are funded by statutorily determined permit fees. Under an agreement with the Oregon Department of Environmental Quality, MLRR receives a portion of DEQ permit fees and administers select DEQ water quality permits for DOGAMI permitted mine sites. Chemical Process Mining permitting is funded by cost-recovery of expenditures
  - o General Limits on Use of Funds: N/A
  - ⊕ Basis for 2023-25 estimates: The budget is based on the fees associated with the projected permit numbers and industry production.

\_\_\_\_ Agency Request \_\_\_\_\_X\_ Governor's Budget \_\_\_\_\_ Legislatively Adopted Budget Page \_\_87\_

# Mineral Land Regulation & Reclamation Program Essential and Policy Packages (ORBITS BPR013)

#### ESSENTIAL AND POLICY PACKAGE FISCAL IMPACT SUMMARY

Geology & Mineral Industries, Dept of Cross Reference Name: Mined Land Reclamation Pkg: 010 - Vacancy Factor and Non-ORPICS Personal Services Cross Reference Number: 63200-020-00-000000

Description	General Fund	Lottery Funds	Other Funds	Federal Funds	Nonlimited Other Funds	Nonlimited Federal Funds	All Funds
Description							
Personal Services							
Temporary Appointments	-	-	413	-	-	-	413
Pension Obligation Bond	-	-	(2,764)	-	-	-	(2,764)
Social Security Taxes	-	-	32	-	-	-	32
Mass Transit Tax	-	-	(472)	-	-	-	(472)
Vacancy Savings	-	-	(12,627)	-	-	-	(12,627)
Total Personal Services	-	-	(\$15,418)	-		_	(\$15,418)
Total Expenditures							
Total Expenditures	-	-	(15,418)	-	-	-	(15,418)
Total Expenditures	-	-	(\$15,418)	-	-	-	(\$15,418)
Ending Balance							
Ending Balance	-	-	15,418	-	-	-	15,418
Total Ending Balance	-	-	\$15,418	-	-	-	\$15,418

Agency Request 2023-25 Biennium		Governor's Budget Page	Essential and Policy Package Fisca	Legislatively Adopted al Impact Summary - BPR013	
_Agency Request	X Governor's Budget	Leg	gislatively Adopted	Budget Pa	ge <u>88</u>

#### ESSENTIAL AND POLICY PACKAGE FISCAL IMPACT SUMMARY

Geology & Mineral Industries, Dept of Pkg: 031 - Standard Inflation

	General Fund	Lottery Funds	Other Funds	Federal Funds	Nonlimited Other Funds	Nonlimited Federal Funds	All Funds
Description					Funds	Funds	
Services & Supplies					I		
Instate Travel	-	-	2,954	-	-	-	2,954
Employee Training	-	-	657	-	-	-	657
Office Expenses	-	-	1,381	-	-	-	1,381
Telecommunications	-	-	1,971	-	-	-	1,971
Data Processing	-	-	3,500	-	-	-	3,500
Publicity and Publications	-	-	163	-	-	-	163
Professional Services	-	-	49,459	-	-	-	49,459
Attorney General	-	-	21,902	-	-	-	21,902
Dues and Subscriptions	-	-	88	-	-	-	88
Facilities Rental and Taxes	-	-	3,592	-	-	-	3,592
Fuels and Utilities	-	-	569	-	-	-	569
Facilities Maintenance	-	-	526	-	-	-	526
Other Services and Supplies	-	-	5,001	-	-	-	5,001
Expendable Prop 250 - 5000	-	-	824	-	-	-	824
IT Expendable Property	-	-	1,051	-	-	-	1,051
Total Services & Supplies	-	-	\$93,638	-	-	-	\$93,638
Capital Outlay							
Data Processing Software	-	-	827	-	-	-	827
Total Capital Outlay	-	-	\$827	-	-	_	\$827

Agency Request		Governor's Budget		Legislatively Adopted		
2023-25 Biennium		Page	Essential and Policy Package	Fiscal Impact Summary - BPR013		
Agency Request	X Governor's Budget	Legis	latively Adopted	Budget Page <u>89</u>		

#### ESSENTIAL AND POLICY PACKAGE FISCAL IMPACT SUMMARY

Geology & Mineral Industries, Dept of Pkg: 031 - Standard Inflation

Description	General Fund	Lottery Funds	Other Funds	Federal Funds	Nonlimited Other Funds	Nonlimited Federal Funds	All Funds
Total Expenditures							
Total Expenditures	-	-	94,465	-	-	-	94,465
Total Expenditures	-		\$94,465	-		-	\$94,465
Ending Balance							
Ending Balance	-	-	(94,465)	-	-	-	(94,465)
Total Ending Balance	-	-	(\$94,465)	-	-	-	(\$94,465)

Agency Request		Governor's Budget		Legislatively Adopted		
2023-25 Biennium		Page	Essential and Policy Package Fig	scal Impact Summary - BPR013		
Agency Request	X Governor's Budget	Leg	gislatively Adopted	Budget Page _	90	

#### ESSENTIAL AND POLICY PACKAGE FISCAL IMPACT SUMMARY

Geology & Mineral Industries, Dept of	
Pkg: 060 - Technical Adjustments	

Description	General Fund	Lottery Funds	Other Funds	Federal Funds	Nonlimited Other Funds	Nonlimited Federal Funds	All Funds
Services & Supplies							
Instate Travel	-	-	1,706	-	-	-	1,706
Employee Training	-	-	17,114	-	-	-	17,114
Office Expenses	-	-	760	-	-	-	760
Publicity and Publications	-	-	954	-		-	954
Employee Recruitment and Develop	-	-	(10)	-		-	(10
Total Services & Supplies		-	\$20,524	-		_	\$20,52
Capital Outlay							
Data Processing Software	-	-	(20,524)	-	-	-	(20,524
Total Capital Outlay	-	-	(\$20,524)	-		-	(\$20,52
Total Expenditures							
Total Expenditures	-	-	-	-	-	-	
Total Expenditures	-	-	-	-		<u>-</u>	
Ending Balance							
Ending Balance	-	-	-	-		_	
Total Ending Balance	_	_				_	

Agency Request		Governor's Budget		Legislatively Adopted
2023-25 Biennium		Page	Essential and Policy Package Fiscal	Impact Summary - BPR013
Agency Request	X Governor's Budget	Leş	gislatively Adopted	Budget Pa

#### ESSENTIAL AND POLICY PACKAGE FISCAL IMPACT SUMMARY

Geology & Mineral Industries, Dept of Pkg: 092 - Statewide AG Adjustment

Description	General Fund	Lottery Funds	Other Funds	Federal Funds	Nonlimited Other Funds	Nonlimited Federal Funds	All Funds
Services & Supplies							
Attorney General	_	_	(6,738)	_	_	_	(6,738)
Total Services & Supplies	-	-	(\$C 720)	-	-	-	(\$6,738)
Total Expenditures Total Expenditures	_	_	(6,738)	_	_	_	(6,738)
Total Expenditures	-	-	/¢c 720\	-			/¢6 720\
Ending Balance							
Ending Balance	-	-	6,738	-	-	_	6,738
Total Ending Balance	-	-	\$6,738	-	-	-	\$6,738

Agency Request		Governor's Budget		Legislatively Adopted
2023-25 Biennium		Page	Essential and Policy Package F	Fiscal Impact Summary - BPR013
Agency Request	X Governor's Budget	Legi	islatively Adopted	Budget Page <u>92</u>

#### ESSENTIAL AND POLICY PACKAGE FISCAL IMPACT SUMMARY

Geology & Mineral Industries, Dept of Pkg: 101 - MLRR ePermitting

Cross Reference Name: Mined Land Reclamation Cross Reference Number: 63200-020-00-00-00000

Description	General Fund	Lottery Funds	Other Funds	Federal Funds	Nonlimited Other Funds	Nonlimited Federal Funds	All Funds
Revenues	1	'	-				
General Fund Appropriation	2,000,000	-	-	-	-	-	2,000,000
Total Revenues	\$2,000,000	-	-	-		<u>-</u>	\$2,000,000
Personal Services							
Class/Unclass Sal. and Per Diem	390,736	_	(122,800)	_	-		267,936
Empl. Rel. Bd. Assessments	141	-	(35)	-	-		106
Public Employees' Retire Cont	70,020	_	(22,006)	-	-		48,014
Social Security Taxes	29,892	-	(9,394)	-	-	_	20,498
Paid Family Medical Leave Insurance	1,563	-	(491)	-	-	-	1,072
Worker's Comp. Assess. (WCD)	123	-	(31)	-	-	_	92
Mass Transit Tax	2,344	-	(737)	-	-	-	1,607
Flexible Benefits	105,600	-	(26,400)	-	-		79,200
Total Personal Services	\$600,419	-	(\$181,894)	-	-	-	\$418,52
Services & Supplies							
Instate Travel	4,500						4,500
Employee Training	2,000	-	-	-		_	2,000
Office Expenses	2,000			_		_	2,000
Telecommunications	2,400	_	_	_	_		2,400
Data Processing	337,800	_	_	_	_	<u>-</u>	337,800
IT Professional Services	1,041,664	_	_	_			1,041,664
Dues and Subscriptions	500	-	_	-	-		500
Other Services and Supplies	2,017	-	-	-	-	-	2,017
Agency Request			Governor's Budget	t		L y Package Fiscal Impact	egislatively Adopte

2023-25

Agency Request

X Governor's Budget

\_\_\_ Legislatively Adopted

#### ESSENTIAL AND POLICY PACKAGE FISCAL IMPACT SUMMARY

Geology & Mineral Industries, Dept of Pkg: 101 - MLRR ePermitting

	General Fund	Lottery Funds	Other Funds	Federal Funds	Nonlimited Other	Nonlimited Federal	All Funds
Description					Funds	Funds	
Services & Supplies			I				
IT Expendable Property	6,700	-	-	-	-	-	6,700
Total Services & Supplies	\$1,399,581	-	-	-	-		\$1,399,58
Total Expenditures							
Total Expenditures	2,000,000	-	(181,894)	-	-		1,818,106
Total Expenditures	\$2,000,000	-	(\$181,894)	-		-	\$1,818,10
Ending Balance							
Ending Balance	-	-	181,894	-	-		181,894
Total Ending Balance	-	-	\$181,894	-	-	-	\$181,89
Total Positions							
Total Positions							2
Total Positions	-	-	-	-	-	-	
Total FTE							
Total FTE							2.00
Total FTE	-	-	-	-	-		2.0

Agency Request 2023-25 Biennium		Governor's Budget Page	Legislatively Adopted Essential and Policy Package Fiscal Impact Summary - BPR013			
Agency Request	X Governor's Budget	Legisl	latively Adopted	Budget Page <u>94</u>		

#### ESSENTIAL AND POLICY PACKAGE FISCAL IMPACT SUMMARY

Geology & Mineral Industries, Dept of Pkg: 104 - Consolidated Mining Permit Lead

Cross Reference Name: Mined Land Reclamation Cross Reference Number: 63200-020-00-00-00000

Description	General Fund	Lottery Funds	Other Funds	Federal Funds	Nonlimited Other Funds	Nonlimited Federal Funds	All Funds
Personal Services	1						
Class/Unclass Sal. and Per Diem	-	-	152,400	-	-	-	152,400
Empl. Rel. Bd. Assessments	-	-	53	-	-	-	53
Public Employees' Retire Cont	-	-	27,310	-	-	-	27,310
Social Security Taxes	-	-	11,659	-	-	-	11,659
Paid Family Medical Leave Insurance	-	-	610	-	-	-	610
Worker's Comp. Assess. (WCD)	-	-	46	-	-	-	46
Mass Transit Tax	-	-	914	-	-	-	914
Flexible Benefits	-	-	39,600	-	-	-	39,600
Total Personal Services	-	-	\$232,592	-	-	-	\$232,592
Services & Supplies							
Instate Travel	-	-	2,500	-	-	-	2,500
Employee Training	-	-	1,000	-	-	-	1,000
Office Expenses	-	-	500	-	-	-	500
Telecommunications	-	-	1,200	-	-	-	1,200
Data Processing	-	-	500	-	-	-	500
Dues and Subscriptions	-	-	500	-	-	-	500
Other Services and Supplies	-	-	516	-	-	-	516
Total Services & Supplies	-	-	\$6,716	-	-	-	\$6,716
Total Expenditures							
Total Expenditures	-	-	239,308	-	_	-	239,308
Total Expenditures	-	-	\$239,308	-	-	_	\$239,308
Agency Request		_	Governor's Budget	t			egislatively Adopted
2023-25 Biennium			Page		Essential and Polic	y Package Fiscal Impac	t Summary - BPR013

Legislatively Adopted

Agency Request

X Governor's Budget

#### ESSENTIAL AND POLICY PACKAGE FISCAL IMPACT SUMMARY

Geology & Mineral Industries, Dept of Pkg: 104 - Consolidated Mining Permit Lead

Description	General Fund	Lottery Funds	Other Funds	Federal Funds	Nonlimited Other Funds	Nonlimited Federal Funds	All Funds
Ending Balance	1				L	1	
Ending Balance	-	-	(239,308)	-	-	-	(239,308)
Total Ending Balance	-	-	(\$239,308)	-	-	-	(\$239,308)
Total Positions Total Positions							1
Total Positions	-	-	-	-	-	-	1
Total FTE							
Total FTE							1.00
Total FTE	-	-	-	-	-	-	1.00

Agency Request 2023-25 Biennium		Governor's Budget Page	Essential and Policy Package	Legislatively Adopted
				•
Agency Request	<u>X</u> Governor's Budget	Le	egislatively Adopted	Budget Page <u>96</u>

#### ESSENTIAL AND POLICY PACKAGE FISCAL IMPACT SUMMARY

Geology & Mineral Industries, Dept of Pkg: 106 - Infrastructure Permit Support

Cross Reference Name: Mined Land Reclamation Cross Reference Number: 63200-020-00-00-00000

Description					Nonlimited Other Funds	Nonlimited Federal Funds	All Funds
Revenues							
General Fund Appropriation	422,700	-	-	-	-	_	422,700
Total Revenues	\$422,700	-		-	-	-	\$422,700
Personal Services							
Class/Unclass Sal. and Per Diem	246,696	_	_	_	_	_	246,696
Empl. Rel. Bd. Assessments	106					_	106
Public Employees' Retire Cont	44,208	_	_	_		_	44,208
Social Security Taxes	18,873	_	_	_	_	_	18,873
Paid Family Medical Leave Insurance	986	_	_	_	. <u>-</u>	<u>-</u>	986
Worker's Comp. Assess. (WCD)	92	_	_	_	_	_	92
Mass Transit Tax	1,480	-	-	-		_	1,480
Flexible Benefits	79,200	_	-	-		_	79,200
Total Personal Services	\$391,641	-	-	-		-	\$391,64
Camina a Camalia							
Services & Supplies	40.000						40.000
Instate Travel	10,000	-	-	-	-	-	10,000
Employee Training	4,000	-	-	-	-	-	4,000
Office Expenses	2,000	-	-	-	-	-	2,000
Telecommunications	2,400	-	-	-	-	-	2,400
Data Processing	1,000	-	-	-	-	-	1,000
Dues and Subscriptions	1,000	-	-	-	-	-	1,000
Other Services and Supplies	3,959	-	-	-	-	-	3,959
Agency Request 2023-25 Biennium		_	Governor's Budge	t		Loy Package Fiscal Impact	egislatively Adopted

Legislatively Adopted

Agency Request

X Governor's Budget

#### ESSENTIAL AND POLICY PACKAGE FISCAL IMPACT SUMMARY

Geology & Mineral Industries, Dept of Cross Reference Name: Mined Land Reclamation Pkg: 106 - Infrastructure Permit Support Cross Reference Number: 63200-020-00-00000

Description	General Fund	Lottery Funds	Other Funds	Federal Funds	Nonlimited Other Funds	Nonlimited Federal Funds	All Funds
Services & Supplies							
IT Expendable Property	6,700	-					6,700
Total Services & Supplies	\$31,059	-					\$31,059
Total Expenditures							
Total Expenditures	422,700	_					422,700
Total Expenditures	\$422,700	-					\$422,700
Ending Dalance							
Ending Balance Ending Balance		_					
Total Ending Balance	-		•	-	-	-	
Total Eliulity Balance			•	-	•	-	
Total Positions							
Total Positions							2
Total Positions	-	-		-			
Total FTE							
Total FTE							2.00
							2.00

Agency Request	Governor's Budget	Legislatively Adopted
2023-25 Biennium	Page	Essential and Policy Package Fiscal Impact Summary - BPR013

\_\_\_ Agency Request

X Governor's Budget

\_\_ Legislatively Adopted

Budget Page <u>98</u>

#### ESSENTIAL AND POLICY PACKAGE FISCAL IMPACT SUMMARY

Geology & Mineral Industries, Dept of Pkg: 107 - Unpermitted Surface Mining Program

Cross Reference Name: Mined Land Reclamation Cross Reference Number: 63200-020-00-00-00000

Description	General Fund	Lottery Funds	Other Funds	Federal Funds	Nonlimited Other Funds	Nonlimited Federal Funds	All Funds
Revenues							
General Fund Appropriation	411,649	-	-	-	-	-	411,649
Total Revenues	\$411,649	-	-	-	-	-	\$411,649
Personal Services							
Class/Unclass Sal. and Per Diem	246,696	_	_	_	_	<u>-</u>	246,696
Empl. Rel. Bd. Assessments	106	-	-	-	_	_	106
Public Employees' Retire Cont	44,208	_	_	_	_	_	44,208
Social Security Taxes	18,873	-	-	-	_	_	18,873
Paid Family Medical Leave Insurance	986	_	-	-	_	_	986
Worker's Comp. Assess. (WCD)	92	-	-	-	_	_	92
Mass Transit Tax	1,480	-	-	_	_	_	1,480
Flexible Benefits	79,200	-	-	-	_	_	79,200
Reconciliation Adjustment	(11,042)	-	-	_	_	_	(11,042)
Total Personal Services	\$380,599	-	-	-	-	-	\$380,599
Services & Supplies							
Instate Travel	10.000	_	_	_	_	_	10.000
Employee Training	4.000	_	_	_	_	_	4,000
Office Expenses	2,000	_	_	_	_	_	2,000
Telecommunications	2,400	_	-	_	_	_	2,400
Data Processing	1,000	-	-	_	_	_	1,000
Dues and Subscriptions	1,000	-	-	_	_	_	1,000
Other Services and Supplies	3,950	-	-	-	-	-	3,950
Agency Request			Governor's Budge	t		L	egislatively Adopted
2023-25 Biennium			Page		Essential and Polic	y Package Fiscal Impac	t Summary - BPR013

Legislatively Adopted

\_Agency Request

X Governor's Budget

#### ESSENTIAL AND POLICY PACKAGE FISCAL IMPACT SUMMARY

Geology & Mineral Industries, Dept of Pkg: 107 - Unpermitted Surface Mining Program

	General Fund	Lottery Funds	Other Funds	Federal Funds	Nonlimited Other Funds	Nonlimited Federal Funds	All Funds
Description					Fullus	Fullus	
Services & Supplies					1		
IT Expendable Property	6,700	-	-	-		-	6,700
Total Services & Supplies	\$31,050	-				-	\$31,05
Total Expenditures							
Total Expenditures	411,649	-		-		-	411,649
Total Expenditures	\$411,649				-	-	\$411,64
Ending Balance							
Ending Balance	-	-		-		-	-
Total Ending Balance	-						
Total Positions							
Total Positions							2
Total Positions	<u>-</u>				<u> </u>	-	:
Total FTE							
Total FTE							2.00
Total FTE						-	2.0

Agency Request 2023-25 Biennium		Governor's Budget Page	Essential and Policy Packag	Legislatively Adopted ge Fiscal Impact Summary - BPR013
Agency Request	X Governor's Budget	Legis	latively Adopted	Budget Page <u>100</u>

## **Policy Option Package 101 – ePermitting and IT Modernization**

#### **Purpose**

DOGAMI's Mineral Land Regulation & Reclamation (MLRR) Program's permit, inspection, customer, and other business records as well as the processes to handle them, remain in paper form. As a result, core business tasks which should be routine, such as the processing of new permit applications, inspection records, records requests, permit renewals, and payments take much longer than they need to and are burdensome to the program staff, customers, and the public.

#### **How Achieved**

Implementation of a modern, paperless permitting system and online customer interface (ePermitting) will improve Mineral Land Regulation & Reclamation Program service delivery. ePermitting would result in significant performance improvements: more efficient operations, more effective delivery of service, and higher customer satisfaction.

### **Staffing Impact**

The project includes hiring or contracting with a Project Manager to oversee the project development and implementation and adding an IT Systems Support Specialist to maintain the system.

1.0 FTE (new) Project Manager (PM2), Limited Duration

1.0 FTE (new) an IT Systems Support Specialist 3 (ISS3), permanent

### **Quantifying Results**

An ePermitting system would result in significant performance improvements, including more efficient operations, that can be tracked by DOGAMI's Key Performance Measure (KPM) # 4 - Percent of active mine sites inspected annually (proposed revised 23-25), more effective delivery of service, and higher customer satisfaction, that can be tracked by KPM #5 - Customer Service.

#### **Revenue Sources**

Project Costs – Year 1-2:	\$2,500,000;	Project costs – Year 3-5:	\$805,200; Total Project	\$3,305,200	
Total General Fund:	AY23-27:	\$2,500,000 (project sta	art mid-2023, will extend into 25	5-27 biennium)	
Total Other Fund:	AY25-29:	\$805,200 (3 years at \$2	268, 400 per year system hostin	g and support)	
General Fund request:	AY23-25 =	\$2,000,000	AY25-27 = \$500,000	AY27-29 = \$0	
Other Fund request:	AY23-25 =	\$0	AY25-27 = \$536,800	AY27-29 = \$268,400	(year 1 of 2)

\_\_\_\_ Agency Request \_\_\_\_ X\_ Governor's Budget \_\_\_\_\_ Legislatively Adopted Budget Page \_\_\_\_ 101

# Policy Option Package 104 – Consolidated Mining Permit Lead

### **Purpose**

DOGAMI has received the first ever consolidated permit application from Calico Resources USA Corp for a chemical process gold mine in Oregon. In accordance with Oregon regulations, DOGAMI is responsible to coordinate the multi-phase, multi-year application review process with other affected agency cooperators, stakeholders and the public. Oregon's chemical mining rules apply to this project because cyanide is proposed for processing for the gold; there are far reaching implications associated with this project and the potential to be a high profile and controversial project. In 2020, the legislature approved a 0.75 FTE Limited Duration NRS4 Position to act as Coordinator for the Permit Application. The level of workload for this application has increased beyond 0.75FTE and is currently being filled through the hiring of third-party contractors. Additionally, the agency anticipates additional applications will be submitted under the chemical mining rules.

#### **How Achieved**

DOGAMI requests an increase in FTE to meet the current and anticipated workload. The position is funded through a cost-recovery agreement with the applicant.

### **Staffing Impact**

The FTE for the limited duration position in 2021-23 will be re-established in 2023-25. This position will increase from 0.75 FTE to 1.0 FTE. If the increase is not received, the project will use third-party contractors, at an increased cost to the applicant.

### **Quantifying Results**

A full-time position will limit the need for a third-party contractor for project coordination tasks, resulting in reduced costs to the applicant. The agency tracks the program's ability to provide service with Key Performance Measure (KPM) # 5 - Customer Service.

### **Revenue Sources**



Agency Request

X Governor's Budget

Legislatively Adopted

# **Policy Option Package 106 – Infrastructure Permit Support Program**

### **Purpose**

With the implementation of the Bipartisan Infrastructure Bill (Infrastructure Investment and Jobs Act), a once-in-a-generation investment in our nation's infrastructure and competitiveness Oregon, the state and the mining industry anticipate an increased need for aggregate materials in support of construction and infrastructure projects in the next biennium. MLRR technical and administrative staff are already fully allocated to meet the routine permitting functions of the program; recent increases in applications related to strong activity in the construction sector during the pandemic have resulted in the lengthening of permit processing times. The purpose of this package is to provide resources for the MLRR program to be able to provide timely permit application processing in support of federally funded infrastructure projects.

#### **How Achieved**

This package provides MLRR with two limited duration permitting staff to ensure timely application processing. These positions would provide interagency coordination, permit application review and outreach to applicants.

### **Staffing Impact**

2.0 FTE (new). Interagency Coordinator, limited duration Natural Resource Specialist 3 (NRS3), and Permit Reviewer, limited duration Natural Resource Specialist 2 (NRS2).

### **Quantifying Results**

The success of this package would be evaluated by a decrease in average permit processing times. This would also be measured through DOGAMI's Key Performance Measure (KPM) # 4 - Percent of active mine sites inspected annually (proposed revised 23-25), and through more effective delivery of service, and higher customer satisfaction, as tracked by KPM #5 - Customer Service

#### **Revenue Sources**

General Fund: \$422,700

# **Policy Option Package 107 – Unpermitted Surface Mining Program**

### **Purpose**

Efforts to bring unpermitted and incorrectly permitted surface mining operations into compliance with state regulations need to be adequately resourced to address compliance issues and level the playing field for all permit holders who maintain permits in compliance with state statutes. Sufficient funding is needed to be a healthy regulatory program that can fulfill its responsibilities. Under current funding, compliance is limited to the most egregious transgressions only.

#### **How Achieved**

DOGAMI requests the addition of 2 Natural Resource Specialist Series (NRS 2 & 3) field personnel and compliance case officers to investigate complaints, perform routine site inspections, communicate with permittees, track enforcement actions and coordinate submissions and follow-up. This would free up existing, experienced staff (NRS 3, 4) for the technical decision making and individual permit conditioning.

### **Staffing Impact**

2.0 FTE (new). 1 Mining Compliance Coordinator, limited duration Natural Resource Specialist 3 (NRS3) and 1 Field Specialists, limited duration Natural Resource Specialist 2 (NRS2). These limited duration positions would be reduced as the population of unpermitted sites of concern is reduced.

### **Quantifying Results**

The success of this package would be evaluated by a decrease in average permit processing times. This would also be measured through DOGAMI'S Key Performance Measure (KPM) # 4 - Percent of active mine sites inspected annually (proposed revised 23-25), and through more effective delivery of service, and higher customer satisfaction, as tracked by KPM #5 - Customer Service

#### **Revenue Sources**

General Fund \$411,649

Agency Request	X Governor's Budget	Legislatively Adopted	Budget Page <u>104</u>
2023-25		Program 2 – POP 107 Un	npermitted Surface Mining Program

# Detail of Lottery Funds, Other Funds, and Federal Funds Revenue (ORBITS BPR012)

DETAIL OF LOTTERY FUNDS, OTHER FUNDS, AND FEDERAL FUNDS REVENUE

Geology & Mineral Industries, Dept of Agency Number: 63200 2023-25 Biennium Cross Reference Number: 63200-000-00-00000

Source	2019-21 Actuals	2021-23 Leg Adopted Budget	2021-23 Leg Approved Budget	2023-25 Agency Request Budget	2023-25 Governor's Budget	2023-25 Leg. Adopted Budget
Other Funds			-			
Non-business Lic. and Fees	3,157,153	3,739,099	3,739,099	4,725,175	4,725,175	-
Charges for Services	9,632	475	475	-	-	-
Fines and Forfeitures	3,000	-	-	19,250	19,250	-
Interest Income	20,194	33,000	33,000	9,000	9,000	-
Transfer In - Intrafund	152,612	-	-	-	-	-
Tsfr From Administrative Svcs	2,175	-	-	-	-	-
Tsfr From Environmental Quality	330,923	259,000	259,000	375,950	375,950	-
Transfer Out - Intrafund	(152,612)	-	-	-	-	-
Tsfr To Environmental Quality	-	(7,500)	(7,500)	-	-	-
Total Other Funds	\$3,523,077	\$4,024,074	\$4,024,074	\$5,129,375	\$5,129,375	-

Agency Request		Legislatively Adopted		
2023-25 Biennium		Page	Detail of LF, OF, and FF Revenues - BPR012	
Agency Request	X_Governor's Budget	Legislatively Adopted	Budget Page	_105_

### **SPECIAL REPORTS**

# **Summary Cross Reference Listings and Packages (ORBITS BSU003A)**

#### Geology & Mineral Industries, Dept of

Summary Cross Reference Listing and Packages 2023-25 Biennium

BAM Analyst: Filimoehala, Sione Budget Coordinator: Salov, Lyubov - (971)900-9758

Agency Number: 63200

Cross Reference Number	Cross Reference Description	Package Number	Priority	Package Description	Package Group
010-00-00-00000	Geologic Survey	010	0	Vacancy Factor and Non-ORPICS Personal Services	Essential Packages
010-00-00-00000	Geologic Survey	021	0	Phase-in	Essential Packages
010-00-00-00000	Geologic Survey	022	0	Phase-out Pgm & One-time Costs	Essential Packages
010-00-00-00000	Geologic Survey	031	0	Standard Inflation	Essential Packages
010-00-00-00000	Geologic Survey	032	0	Above Standard Inflation	Essential Packages
010-00-00-00000	Geologic Survey	033	0	Exceptional Inflation	Essential Packages
010-00-00-00000	Geologic Survey	060	0	Technical Adjustments	Essential Packages
010-00-00-00000	Geologic Survey	070	0	Revenue Shortfalls	Policy Packages
010-00-00-00000	Geologic Survey	081	0	June 2022 Emergency Board	Policy Packages
010-00-00-00000	Geologic Survey	090	0	Analyst Adjustments	Policy Packages
010-00-00-00000	Geologic Survey	091	0	Additional Analyst Adjustments	Policy Packages
010-00-00-00000	Geologic Survey	092	0	Statewide AG Adjustment	Policy Packages
010-00-00-00000	Geologic Survey	093	0	Statewide Adjustment DAS Chgs	Policy Packages
010-00-00-00000	Geologic Survey	102	2	OMP: Water Resource & Mineral Resource	Policy Packages
010-00-00-00000	Geologic Survey	103	3	OHM: Post-Fire Debris Flow Risk Assessment	Policy Packages
010-00-00-00000	Geologic Survey	105	5	Coordinator, Office Spec, Position Adjustment	Policy Packages
010-00-00-00000	Geologic Survey	108	8	Probabilistic Tsunami Hazard Mapping	Policy Packages
020-00-00-00000	Mined Land Reclamation	010	0	Vacancy Factor and Non-ORPICS Personal Services	Essential Packages
020-00-00-00000	Mined Land Reclamation	021	0	Phase-in	Essential Packages
020-00-00-00000	Mined Land Reclamation	022	0	Phase-out Pgm & One-time Costs	Essential Packages
020-00-00-00000	Mined Land Reclamation	031	0	Standard Inflation	Essential Packages
020-00-00-00000	Mined Land Reclamation	032	0	Above Standard Inflation	Essential Packages
02/09/23 7:43 AM			Page 1	of 2 Summary Cro	ss Reference Listing and Package BSU-003

\_\_\_Agency Request \_\_\_\_X\_Governor's Budget \_\_\_\_Legislatively Adopted

Summary Cross Reference Listing and Packages 2023-25 Biennium

Agency Number: 63200

BAM Analyst: Filimoehala, Sione

Budget Coordinator: Salov, Lyubov - (971)900-9758

Cross Reference Number	Cross Reference Description	Package Number	Priority	Package Description	Package Group
020-00-00-00000	Mined Land Reclamation	033	0	Exceptional Inflation	Essential Packages
020-00-00-00000	Mined Land Reclamation	060	0	Technical Adjustments	Essential Packages
020-00-00-00000	Mined Land Reclamation	070	0	Revenue Shortfalls	Policy Packages
020-00-00-00000	Mined Land Reclamation	081	0	June 2022 Emergency Board	Policy Packages
020-00-00-00000	Mined Land Reclamation	090	0	Analyst Adjustments	Policy Packages
020-00-00-00000	Mined Land Reclamation	091	0	Additional Analyst Adjustments	Policy Packages
020-00-00-00000	Mined Land Reclamation	092	0	Statewide AG Adjustment	Policy Packages
020-00-00-00000	Mined Land Reclamation	093	0	Statewide Adjustment DAS Chgs	Policy Packages
020-00-00-00000	Mined Land Reclamation	101	1	MLRR ePermitting	Policy Packages
020-00-00-00000	Mined Land Reclamation	104	4	Consolidated Mining Permit Lead	Policy Packages
020-00-00-00000	Mined Land Reclamation	106	6	Infrastructure Permit Support	Policy Packages
020-00-00-00000	Mined Land Reclamation	107	7	Unpermitted Surface Mining Program	Policy Packages

02/09/23 Page 2 of 2 Summary Cross Reference Listing and Packages
7:43 AM BSU-003A

\_\_\_Agency Request

X\_Governor's Budget

\_\_\_Legislatively Adopted

#### Policy Packages LIST by Priority (ORBITS BSU-004A)

#### Geology & Mineral Industries, Dept of

Policy Package List by Priority 2023-25 Biennium Agency Number: 63200

BAM Analyst: Filimoehala, Sione

Budget Coordinator: Salov, Lyubov - (971)900-9758

Priority	Policy Pkg Number	Policy Pkg Description	Summary Cross Reference Number	Cross Reference Description
0	070	Revenue Shortfalls	010-00-00-00000	Geologic Survey
			020-00-00-00000	Mined Land Reclamation
	081	June 2022 Emergency Board	010-00-00-00000	Geologic Survey
			020-00-00-00000	Mined Land Reclamation
	090	Analyst Adjustments	010-00-00-00000	Geologic Survey
			020-00-00-00000	Mined Land Reclamation
	091	Additional Analyst Adjustments	010-00-00-00000	Geologic Survey
			020-00-00-00000	Mined Land Reclamation
	092	Statewide AG Adjustment	010-00-00-00000	Geologic Survey
			020-00-00-00000	Mined Land Reclamation
	093	Statewide Adjustment DAS Chgs	010-00-00-00000	Geologic Survey
			020-00-00-00000	Mined Land Reclamation
1	101	MLRR ePermitting	020-00-00-00000	Mined Land Reclamation
2	102	OMP: Water Resource & Mineral Resource	010-00-00-00000	Geologic Survey
3	103	OHM: Post-Fire Debris Flow Risk Assessment	010-00-00-00000	Geologic Survey
4	104	Consolidated Mining Permit Lead	020-00-00-00000	Mined Land Reclamation
5	105	Coordinator, Office Spec, Position Adjustment	010-00-00-00000	Geologic Survey
6	106	Infrastructure Permit Support	020-00-00-00000	Mined Land Reclamation
7	107	Unpermitted Surface Mining Program	020-00-00-00000	Mined Land Reclamation
8	108	Probabilistic Tsunami Hazard Mapping	010-00-00-00000	Geologic Survey

02/09/23		Page 1 of 1	Policy Package List by Priority
7:46 AM			BSU-004A
Agency Request	X Governor's Budget	Legislatively Adonted	Rudget Page

#### **Position Budget Report List by DCR (ORBITS PICS100)**

2023-25 Biennium Budget Preparation										Cross R	eferen	ice N	Number: 63		)-00-0000 rs Budge
Position		Sal	Pos Po	os					SAL/			s	alary/OPE		
Number Classification	Classification Name	Rng	Type C	nt F	TE N	Mos	Step	Rate	OPE	GF	LF		OF	FF	AF
Total Salary										3,608,706		-	2,261,521	1,089,867	6,960,094
Total OPE										1,767,667		-	1,127,163	542,670	3,437,500
Total Personal Services										5,376,373		-	3,388,684	1,632,537	10,397,594

02/09/23
7:33 AM
Page 1 of 8
Page 1 of 8
PIC100 - Position Budget Report
PIC100

X Agency Request \_\_\_\_ Governor's Budget \_\_\_\_ Legislatively Adopted Budget Page \_\_\_\_ 109

2023-25 Biennium	Cross Reference Number: 63200-010-50-00-0000
Budget Preparation	Governors Budget

Position			Sal	Pos	Pos					SAL/			Salary/OPE		
Number	Classification	Classification Name	Rng	Туре	Cnt	FTE	Mos	Step	Rate	OPE	GF	LF	OF	FF	AF
3062001	OAO C8503 AP	NATURAL RESOURCE SPECIALIST 3	27	PF	1	1.00	24	7	6664	SAL	39,984		- 55,978	63,974	159,936
										OPE	20,309		- 28,432	32,494	81,235
3062004	OAO C8504 AP	NATURAL RESOURCE SPECIALIST 4	30	PF	1	1.00	24	9	8450	SAL	141,960			60,840	202,800
										OPE	64,656			27,710	92,366
Total Sala	ry										181,944		- 55,978	124,814	362,736
Total OPE											84,965		- 28,432	60,204	173,601
Total Pers	onal Services										266,909		- 84,410	185,018	536,337

 02/09/23
 Page 2 of 8
 PIC100 - Position Budget Report

 7:33 AM
 PIC100

X Agency Request \_\_\_ Governor's Budget \_\_\_ Legislatively Adopted Budget Page \_\_\_ 110\_

2023-25 Biennium Budget Preparation

Cross Reference Number: 63200-010-60-00-00000 Governors Budget

Position				Pos		1				SAL/			Sa	lary/OPE		
Number	Classification	Classification Name	Rng	Type	Cnt	FTE	Mos	Step	Rate	OPE	GF	LF		OF	FF	AF
0012001	OAO C0865 AP	PUBLIC AFFAIRS SPECIALIST 2	29	PF	1	1.00	24	6	6982	SAL	134,054		-	8,378	25,135	167,567
										OPE	66,573		-	4,161	12,482	83,216
0103001	OAO C0119 AP	EXECUTIVE SUPPORT SPECIALIST 2	20	PF	1	1.00	24	10	5503	SAL	101,695		-	11,886	18,490	132,071
										OPE	56,978		-	6,660	10,360	73,998
3062002	OAO C1485 IP	INFORMATION SYSTEMS SPECIALIST 5	28	PF	1	1.00	24	6	6688	SAL	40,128		-	32,102	88,282	160,512
										OPE	20,346		-	16,277	44,761	81,384
3062006	OAO C8504 AP	NATURAL RESOURCE SPECIALIST 4	30	PF	1	1.00	24	10	8870	SAL	149,016		-	-	63,864	212,880
										OPE	66,489		-	-	28,495	94,984
3063002	OAO C8504 AP	NATURAL RESOURCE SPECIALIST 4	30	PF	1	1.00	24	10	8870	SAL	149,016		-	-	63,864	212,880
										OPE	66,489		-	-	28,495	94,984
3064002	OAO C8503 AP	NATURAL RESOURCE SPECIALIST 3	27	PF	1	1.00	24	4	5771		34,626		-	27,701	76,177	138,504
										OPE	18,917		-	15,134	41,618	75,669
3152002	OAO C8502 AP	NATURAL RESOURCE SPECIALIST 2	24	PF	1	1.00	24	8	6051	SAL	36,306		-	29,045	79,873	145,224
										OPE	19,354		-	15,483	42,578	77,415
3153001	OAO C8502 AP	NATURAL RESOURCE SPECIALIST 2	24	PF	1	1.00	24	10	6664	SAL	39,984		-	31,987	87,965	159,936
										OPE	20,309		-	16,247	44,679	81,235
3522114	OAO C8504 AP	NATURAL RESOURCE SPECIALIST 4	30	PF	1	1.00	24	10	8870	SAL	149,016		-	-	63,864	212,880
										OPE	66,489		-	-	28,495	94,984
3522115	OAO C8504 AP	NATURAL RESOURCE SPECIALIST 4	30	PF	1	1.00	24	3	6350	SAL	106,680		-	-	45,720	152,400
										OPE	55,495		-	-	23,783	79,278
6321902	OAO C8502 AP	NATURAL RESOURCE SPECIALIST 2	24	PF	1	1.00	24	10	6664		39,984		-	31,987	87,965	159,936
										OPE	20,309		-	16,247	44,679	81,235
6321903	OAO C8503 AP	NATURAL RESOURCE SPECIALIST 3	27	PF	1	1.00	24	7	6664		39,984		-	31,987	87,965	159,936
										OPE	20,309		-	16,247	44,679	81,235
6321904	OAO C8502 AP	NATURAL RESOURCE SPECIALIST 2	24	PF	1	1.00	24	10	6664	SAL	39,984		-	31,987	87,965	159,936
										OPE	20,309		-	16,247	44,679	81,235
6321905	OAO C3521 AP	GEOLOGIST 2	26	PF	1	1.00	24	10	7327		87,924		-	-	87,924	175,848
										OPE	42,683		-	-	42,683	85,366
6322150	MMS X7465 AP	Natural Resource Protection and Sustainabil		PF	1	1.00	24	6	8015		192,360		-	-	-	192,360
										OPE	89,655		-	-	-	89,655
Total Sala	ry										1,340,757		-	237,060	965,053	2,542,870

02/09/23 7:33 AM Page 3 of 8

PIC100 - Position Budget Report

PIC100

X Agency Request

\_ Governor's Budget

\_ Legislatively Adopted

2023-25 Biennium	Cross Reference Number: 63200-010-60-00-0000
Budget Preparation	Governors Budget

Position			Sal	Pos	Pos					SAL/			Sa	lary/OPE		
Number	Classification	Classification Name	Rng	Type	Cnt	FTE	Mos	Step	Rate	OPE	GF	LF		OF	FF	AF
Total OPE											650,704		-	122,703	482,466	1,255,873
Total Pers	onal Services										1,991,461		-	359,763	1,447,519	3,798,743

02/09/23 Page 4 of 8 PIC100 - Position Budget Report 7:33 AM

2023-25 Biennium Cross Reference Number: 63200-010-70-00-00000 Budget Preparation Governors Budget

Position			Sal	Pos	Pos					SAL/		s	alary/OPE		
Number	Classification	Classification Name	Rng	Туре	Cnt	FTE	Mos	Step	Rate	OPE	GF	LF	OF	FF	AF
0104002	OAO C1245 AP	FISCAL ANALYST 3	30	PF	1	0.90	21.6	6	7327	SAL	158,263	-	_		158,263
										OPE	77,491	-	-		77,491
0104003	MMS X7075 AP	Budget and Fiscal Manager 1		PF	1	0.90	21.6	10	9718	SAL	209,909	-	-		209,909
										OPE	90,904	-	-		90,904
6320001	MEAH Z7586 HF	AGENCY HEAD 6	39X	PF	1	1.00	24	8	13862	SAL	332,688	-	-		- 332,688
										OPE	123,432	-	-		123,432
6321702	OAO C1485 IP	INFORMATION SYSTEMS SPECIALIST 5	28	PF	1	0.90	21.6	10	8033	SAL	173,513	-	-		173,513
										OPE	81,451	-	-		81,451
6321907	OAO C1217 AP	ACCOUNTANT 2	27	PF	1	1.00	24	7	6664	SAL	159,936	-	-		159,936
										OPE	81,235	-	-		81,235
6321908	OAO C0437 AP	PROCUREMENT & CONTRACT SPECIALIS	27	PF	1	1.00	24	8	6982	SAL	167,568	-	-		167,568
										OPE	83,216	-	-		- 83,216
Total Salar	ry										1,201,877	-	-		1,201,877
Total OPE											537,729	-	-		- 537,729
Total Pers	onal Services										1,739,606	-	-		1,739,606

02/09/23 Page 5 of 8 PIC100 - Position Budget Report 7:33 AM

X Agency Request \_\_\_ Governor's Budget \_\_\_ Legislatively Adopted Budget Page \_\_\_ 113\_

2023-25 Biennium Budget Preparation Cross Reference Number: 63200-020-10-00-00000 Governors Budget

Position			Sal	Pos	Pos					SAL/				Sa	lary/OPE			
Number	Classification	Classification Name	Rng	Type	Cnt	FTE	Mos	Step	Rate	OPE	GF		LF		OF	FF		AF
0003002	OAO C0108 AP	ADMINISTRATIVE SPECIALIST 2	20	PF	1	1.00	24	5	4356	SAL		-		-	104,544		-	104,544
										OPE		-		-	66,849		-	66,849
0034041	MMS X7085 AP	BUSINESS OPERATIONS MANAGER 1	31X	PF	1	1.00	24	10	9718	SAL		-		-	233,232		-	233,232
										OPE		-		-	100,269		-	100,269
0103003	OAO C0103 AP	OFFICE SPECIALIST 1	13	PF	1	1.00	24	10	3964			-		-	95,136		-	95,136
										OPE		-		-	64,406		-	64,406
0103004	OAO C0323 AP	PUBLIC SERVICE REPRESENTATIVE 3	15	PF	1	1.00	24	10	4356			-		-	104,544		-	104,544
										OPE		-		-	66,849		-	66,849
0104002	OAO C1245 AP	FISCAL ANALYST 3	30	PF	0	0.10	2.4	6	7327			-		-	17,585		-	17,585
										OPE		-		-	9,529		-	9,529
0104003	MMS X7075 AP	Budget and Fiscal Manager 1		PF	0	0.10	2.4	10	9718			-		-	23,323		-	23,323
	0.4.0.00500.4.0	NATURAL RESOURCE ORESIALISTS				4.00		40	0004	OPE		-		-	11,020		-	11,020
3063003	OAO C8502 AP	NATURAL RESOURCE SPECIALIST 2	24	PF	1	1.00	24	10	6664			-		-	159,936		-	159,936
2002042	040 00504 40	NATURAL RECOURSE OFFICIALIST 4	20	DE		4.00	24		0.450	OPE		-		-	81,235		-	81,235
3063042	OAO C8504 AP	NATURAL RESOURCE SPECIALIST 4	30	PF	- 1	1.00	24	9	8450	SAL		-		-	202,800		-	202,800
2525004	040 00504 40	NATURAL RECOURCE OFFICIALIST 4	30	PF		4.00	24	7	7678			-		-	92,366 184,272		-	92,366 184,272
3535001	UAU C8504 AP	NATURAL RESOURCE SPECIALIST 4	30	PF	1	1.00	24	,	1018	OPE		-		-	87,555		-	87,555
3821001	OAO C8503 AP	NATURAL RESOURCE SPECIALIST 3	27	PF	4	1.00	24	10	7679	SAL		-		-	184,272		-	184,272
3021001	0A0 00303 AI	NATORAL RESOURCE STECIALISTS	21	• •		1.00	24	10	1010	OPE		-		-	87,555		-	87,555
3821003	OAO C1485 IP	INFORMATION SYSTEMS SPECIALIST 5	28	PF	0	0.33	8	9	7675					_	61,400		_	61,400
3021003	0/10/01/100/11	IN ON THE PROPERTY OF EACH STATE OF STA	20		•	0.00			1010	OPE		_		_	29,179		_	29,179
6321702	OAO C1485 IP	INFORMATION SYSTEMS SPECIALIST 5	28	PF	0	0.10	2.4	10	8033			_		_	19,279		_	19,279
					-					OPE		_		_	9,970		_	9,970
6322170	OAO C8504 AP	NATURAL RESOURCE SPECIALIST 4	30	LF	1	1.00	24	3	6350	SAL		_		_	152,400		_	152,400
										OPE		_		_	79,278		_	79,278
6322173	OAO C8503 AP	NATURAL RESOURCE SPECIALIST 3	27	LF	1	1.00	24	3	5503	SAL	132,0	072		-	-		_	132,072
										OPE	73,9	998		-	-		-	73,998
6322174	OAO C8502 AP	NATURAL RESOURCE SPECIALIST 2	24	LF	1	1.00	24	3	4776	SAL	114,6	324		-	-		-	114,624
										OPE	69,4	167		-	-		-	69,467
6322175	OAO C8503 AP	NATURAL RESOURCE SPECIALIST 3	27	LF	1	1.00	24	3	5503	SAL	132,0	072		-	-		-	132,072

02/09/23 7:33 AM Page 6 of 8

PIC100 - Position Budget Report

PIC100

X Agency Request

\_\_ Governor's Budget

\_ Legislatively Adopted

2023-25 Biennium	Cross Reference Number: 63200-020-10-00-00000
Budget Preparation	Governors Budget

Position			Sal	Pos	Pos					SAL/		S	alary/OPE			
Number	Classification	Classification Name	Rng	Type	Cnt	FTE	Mos	Step	Rate	OPE	GF	LF	OF	FF		AF
										OPE	73,998	-	-		-	73,998
6322176	OAO C8502 AP	NATURAL RESOURCE SPECIALIST 2	24	LF	1	1.00	24	3	4776	SAL	114,624	-	-		-	114,624
										OPE	69,467	-	-		-	69,467
8504102	OAO C8504 AP	NATURAL RESOURCE SPECIALIST 4	30	PF	1	1.00	24	10	8870	SAL	-	-	212,880		-	212,880
										OPE	-	-	94,984		-	94,984
9322101	OAO C8504 AP	NATURAL RESOURCE SPECIALIST 4	30	PF	1	1.00	24	10	8870	SAL	-	-	212,880		-	212,880
										OPE	-	-	94,984		-	94,984
Total Salar	ry										493,392	-	1,968,483		-	2,461,875
Total OPE											286,930	-	976,028		-	1,262,958
Total Pers	onal Services									·	780,322	-	2,944,511		-	3,724,833

02/09/23 Page 7 of 8 PIC100 - Position Budget Report 7:33 AM

X Agency Request \_\_\_ Governor's Budget \_\_\_ Legislatively Adopted Budget Page \_\_\_ 115\_

2023-25 Biennium	Cross Reference Number: 63200-020-30-00-00000
Budget Preparation	Governors Budget

Position			Sal	Pos	Pos					SAL/		S	alary/OPE			
Number	Classification	Classification Name	Rng	Type	Cnt	FTE	Mos	Step	Rate	OPE	GF	LF	OF	FF		AF
3821003	OAO C1485 IP	INFORMATION SYSTEMS SPECIALIST 5	28	PF	1	0.67	16	9	7675	SAL	122,800	-	-		-	122,800
										OPE	58,357	-	-		-	58,357
6322166	OAO C0855 AP	PROJECT MANAGER 2	30	PF	1	1.00	24	3	6350	SAL	152,400	-	-		-	152,400
										OPE	79,278	-	-		-	79,278
6322167	OAO C1483 IP	INFORMATION SYSTEMS SPECIALIST 3	24	PF	1	1.00	24	3	4814	SAL	115,536	-	-		-	115,536
										OPE	69,704	-	-		-	69,704
Total Sala	ry										390,736	-	-		-	390,736
Total OPE											207,339	-	-		-	207,339
Total Pers	onal Services										598,075	-	-		-	598,075

02/09/23 Page 8 of 8 PIC100 - Position Budget Report 7:33 AM

X Agency Request \_\_\_ Governor's Budget \_\_\_ Legislatively Adopted Budget Page \_\_\_ 116\_

#### **Affirmative Action Report**



Department of Geology and Mineral Industries

www.oregon.gov/DOGAMI

Salem, OR 97301-0000 Office of Cultural Change Department of Administrative Services Juliet Valdez, Affirmative Action Manager

Dear Juliet:

The Department of Geology and Mineral Industries (DOGAMI) is strongly committed to 1) continuously improving our strategies to attract and retain employees that reflect the diversity of Oregon, and 2) providing a work environment that is safe, respectful, and emphasizes opportunities for career development and advancement to promote equity. DOGAMI'S Affirmative Action Plan for the 2023-2025 biennium provides a roadmap for creating greater traction toward accomplishing Diversity, Equity, and Inclusion goals within DOGAMI and provides concrete the table and provided the opportunity to meaningfully participate. stakeholders, especially those representing communities most potentially impacted by a decision, are at

DOGAMI'S leadership team will continue to engage all DOGAMI staff in affirming the principles of Affirmative Action and accomplishing the goals established in the 2023-2025 Affirmative Action Plan

implementation steps to achieve success.

Ruarri J. Day-Stirrat
Director and State Geologist

X Agency Request

Governor's Budget

Legislatively Adopted



### Oregon Department of Geology and Mineral Industries

Ruarri J. Day-Stirrat, Director and State Geologist 800 NE Oregon Street, Suite 965 Portland, OR 97232-2162 (971) 673-1555

X Agency Request Governor's Budget Legislatively Adopted Budget Page 118

## Affirmative Action Plan

July 1, 2023 – June 30, 2025

### DESCRIPTION OF AGENCY

-

## Agency mission and objectives

The Department of Geology and Mineral Industries (DOGAMI) provides earth science information and regulation to make Oregon safe and prosperous.

Through science and stewardship, DOGAMI is working toward an Oregon where

- People and places are prepared for natural hazards;
- Decisions for Oregon's future always consider natural hazards;
- Resource potential is fully understood and responsibly developed;
- Earth science contributes to the health of our coast, rivers, forests, and other
- Geologic learning and discovery abound.

earthquakes, tsunamis, landslides, floods, volcanoes, coastal erosion, and climate change help Oregon manage natural resources and prepare for natural hazards such as The Geological Survey and Services (GSS) program develops maps, reports, and data to

to maximize the opportunities for land reclamation mineral production and works to minimize the impacts of natural resource extraction and The Mineral Land Regulation and Reclamation (MLRR) program oversees the state's

## Agency Director/Administrator

Portland, OR 97232 800 NE Oregon Street, Suite 965 Ruarri J. Day-Stirrat, Director and State Geologist (971) 673-1535 ruarri.day-stirrat@dogami.oregon.gov

### Governor's Policy Advisor

Ċ

Office of Governor Brown, State of Oregon Morgan Gratz-Weiser, Deputy Natural Resources Policy Advisor

Oregon Department of Geology and Mineral Industries Affirmative Action Plan July 1, 2023 – June 30, 2025

ы

Legislatively Adopted

## Affirmative Action Representative

Lori <u>Calarryda</u>, Executive Assistant (971) 673-1537

DOGAMI does not have a designated FTE with "diversity", "inclusion", "access", or "equity" in their working title.

**COBID Contracting and Procurement Lead** 

Steve Dahlberg, Chief Financial Officer

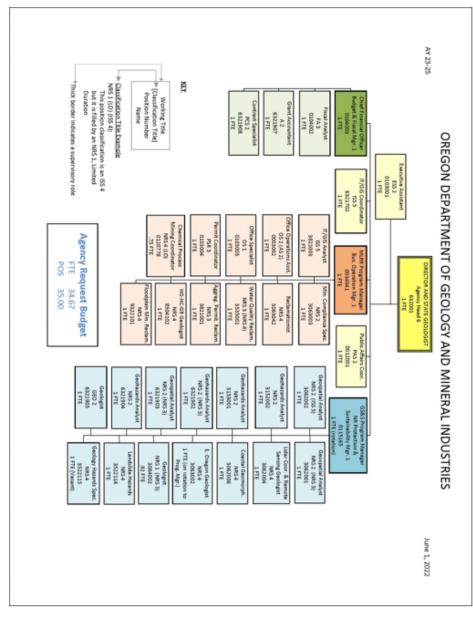
(503) 964-2453

## Agency Organizational Chart

DOGAMI's organizational chart follows:

X Agency Request Governor's Budget Legislatively Adopted Budget Page 120

#### **SPECIAL REPORTS**



X Agency Request \_\_\_ Governor's Budget \_\_\_ Legislatively Adopted Budget Page \_\_121\_

### Affirmative Action Plan

≓

### Ā Agency affirmative action policy statement

staff and work reflect the diversity of Oregon's communities. embracing diversity of thought and culture. DOGAMI is committed to ensuring that its communities. DOGAMI recognizes that it can provide the best public service by stakeholders, partners, and the public. To successfully carry out its mission, DOGAMI is It is DOGAMI's policy to respect and be inclusive of the diversity among its staff to ensure that the important work performed by DOGAMI benefits all of Oregon's committed to promoting equity to enable all people to attain their full potential and

by law or policy of the State or Federal Government. We strive to provide a safe and orientation, veteran status, whistleblower status or any other status as provided for age, physical or mental disability, marital status, family relationship, sexual national origin, sex (including pregnancy related conditions), gender identity, religion, recruitment, employment, training, and advancement regardless of race, color, It is DOGAMI's responsibility and policy to provide an equal opportunity for respectful work environment that reflects the diversity of Oregon

appropriate to the maximum extent practicable. ensure that the information it presents to the public is culturally and linguistically about public safety and mineral resources, DOGAMI understands the importance of making its work available and accessible to all community members. DOGAMI will As a public agency responsible for providing valuable information to the community

clients, contractors, and visitors to any DOGAMI work site enjoy an environment free Harassment of any nature is not tolerated. DOGAMI and the Governing Board shall from harassing behavior. All employees have the responsibility to conduct themselves interpreted as harassment. DOGAMI's expectation is that all employees, customers, maintain a work environment free from behavior, action or language that can be in accordance with this policy to maintain an environment that is free from Harassment violates human dignity, undermines integrity, and diminishes morale

and who fail to report such behavior, or fail to take prompt, appropriate, corrective dismissal. Managers and supervisors who know of conduct in violation of this policy as the stated requirements are implemented in all employee relations and personne and management staff, in particular, shall actively help assure that the intent as well State Affirmative Action Policy shall be adhered to by all DOGAMI staff. Supervisory Any violation of state policy may result in disciplinary action up to and including

action, are subject to disciplinary action up to and including dismissal

Oregon Department

of Geology and Mineral Industries Affirmative Action Plan July 1, 2023 – June 30, 2022 Ln X Agency Request Governor's Budget

Legislatively Adopted

# Agency Diversity and Inclusion Statement

₽ thought and culture that exists in Oregon's communities agency recognizes that it can provide the best public service by embracing diversity of stakeholders, partners and the general public. In order to successfully carry out its It is DOGAMI's policy to respect and be inclusive of the diversity among its staff mission, DOGAMI embraces its responsibility to respect diversity and inclusion. The

# Training, Education, and Development Plan

9

biennium in the following policies: All staff, supervisors and managers will receive training during the 2023-2025

- Discrimination and harassment-free workplace;
- Violence-Free Workplace:
- Maintaining a Professional Workplace
- Cultural Competency, Diversity, and Inclusion; and

Government-to-Government relationships. For supervisors and managers, focused training will include Environmental Justice and

≝

DOGAMI provides volunteers with copies of the following policies:

- Discrimination and harassment-free workplace;
- Violence-Free Workplace;
- Maintaining a Professional Workplace; and
- DOGAMI will collect demographic data on any volunteers

#### iii) Contractors

DOGAMI provides an electronic copy of the Affirmative Action Plan to vendors upon request and as otherwise indicated

#### Ď.

through the 2023-2025 biennium. years, DOGAMI expects activity related to its internship, mentorship, and community budgetary constraints and the COVID-19 pandemic have limited those efforts in recent outreach programs to increase during the remainder of the 2021-2023 biennium and engagement and participation of individuals from diverse backgrounds. While Historically, DOGAMI has maintained multiple programs related to increasing the

- DOGAMI occasionally hires students that can be considered informal interns and provides copies of policies as presented in section C above

Oregon Departs

DOGAMI does not currently have a formal Internship Program Affirmative Action Plan July 1, 2023 – June 30, 2025 Ö Governor's Budget

X Agency Request

Legislatively Adopted

course work at a university. Typically, these students help with data analysis that is related to their

DOGAMI will collect demographic data on any interns

### Mentorship Programs

⋾

DOGAMI does not currently have a Mentorship Program but continues to evaluate this option.

## **Community Outreach Programs**

闦

diverse audiences. Due to COVID-19 restrictions and financial constraints, outreach biennium and through the 2023-2025 biennium. anticipates increased outreach activity during the remainder of the 2021-2023 opportunities during the most recent biennium have been limited. However, DOGAMI natural resources and hazards. Staff participate in events across the state, reaching which aim to connect Oregonians with resources and information about the state's Community events are a key component of DOGAMI's outreach and education efforts,

DOGAMI's outreach and education efforts have historically included

### Community Presentations

treasures, interactive hazard maps, coastal erosion, landslides, and more tsunami science and impacts, ground water availability, Oregon's geologic Topics are wide-ranging and have historically included earthquake and science pubs, town halls, field trips, informal chats, and commission meetings. DOGAMI presents to community groups across the state, in venues including

of Geology and Mineral Industries Affirmative Action Plan July 1, 2023 – June 30, 2025 S 9 Broadcasting documentary that highlighted Cascadia Subduction Zone multiple events related to the release of Unprepared, an Oregon Public practicing tsunami evacuation routes. DOGAMI has also participated in Management, FEMA and others on Race the Wave, Management, the City of Cannon Beach, Clatsop County Emergency September 2015, DOGAMI partnered with the Office of Emergency awareness of and preparedness for natural hazards. For example, in Historically, DOGAMI has regularly collaborated on special events to increase Large-Scale Special Events management information fairs. Oregon Mining Association Economic Forum, and public safety and emergency Displays, Northwest Natural's Get Ready! Preparedness fairs, the Eastern Teachers Association Conference, the Oregon Aquarium's Summer Guest DOGAMI provides pop-up displays for events such as the Oregon Science Interactive Displays at Community Events a 5K fun-run to promote Governor's Budget

X Agency Request

Legislatively Adopted

### Mine Operator Outreach

٩.

reclamation efforts. Resource Specialists travel to mines across the state to monitor and assist in important aspects of our public education efforts. On a regular basis, Natural in site reclamation, storm water discharge and habitat restoration are also annually at an industry conference. Training and assistance for mine operators excellence in mine operation and reclamation, and awards are presented DOGAMI's annual Mined Land Reclamation Awards program recognizes

#### ₹ **Diversity Awareness Programs**

and through the 2023-2025 biennium diversity, equity, and inclusion during the remainder of the 2021-2023 biennium the COVID-19 pandemic. These factors have limited the agency's ability to diversify DOGAMI has recently experienced budgetary limitations and disruptions due to career fields, and less diverse than the U.S. workforce as a whole. Additionally, DOGAMI is a small agency working in the geosciences, which have historically been less diverse than many other science, technology, engineering, and mathematics its staff and outreach efforts. DOGAMI anticipates increased activity related to

## Agency-wide Diversity Council

for developing one in the future. DOGAMI does not currently have a Diversity Council but will evaluate the potential

# Employee Resource Groups/Affinity Groups

Oregon Department of Geology and Mineral Industries ٤ c **Leadership Development Training Programs** Ģ. identify external training opportunities that specifically address Affirmative Action is expected to participate in State of Oregon leadership training and to continue to diversity, equity, and inclusion (as mentioned in section II C above). Agency leadership DOGAMI continues to pursue leadership development training that addresses Diversity Presentations, Trainings and or activities will be evaluated to support staff. However, as DOGAMI's staff is diversified, the development of these groups DOGAMI currently does not have any employee resource or affinity groups DOGAMI will continue to identify additional training opportunities for staff on principles and Government-to-Government relationships. supervisors and managers will receive training in Environmental Justice providing diversity, equity, and inclusion training to all staff. In addition, DOGAMI will increase diversity awareness in the 2023-2025 biennium by DOGAMI will provide diversity and inclusion training as specified in Part C DEI related topics. Action Plan July 1, 2023 - June 30, 2025 Governor's Budget

X Agency Request

Legislatively Adopted

will inform future strategies in Affirmative Action Plans and dashboards to identify trends and patterns in demographics. DOGAMI will partner with the Office of Cultural Change (OCC) to create reports This information

# Equal Employment Opportunity (EEO) Data of Trainees

leadership training. DOGAMI will collect demographic information on all trainees participating in

# Results of development/training program

systems, DOGAMI will track enrollment in leadership training to evaluate the program's impact on staff diversity and Affirmative Action goals. Using demographic information collected by State of Oregon human resources

#### ≕ **Executive Order Updates**

Ē

# Statewide Diversity Equity and Inclusion Action Plan

strategies. executive order addressing State of Oregon Affirmative Action goals and Executive Order 17-11 has expired. DOGAMI awaits the issuance of a new

# Status of Contracts to Minority Businesses (ORS 695A.015)

 $\overline{x}$ 

# Number of Contracts with Minority or Women Owned Businesses

DOGAMI currently contracts with Gneiss Editing, a State of Oregon Women Owned Business Enterprise (WBE) and Emerging Small Business (ESB).

# ≝

business, DOGAMI continues to seek contracting opportunities with COBID Although DOGAMI has one contract with a company categorized as a Minority

# Roles for Implementation of Affirmative Action Plan

Ħ

## Director/Administrators

and Agency Directors to review and discuss agency Affirmative Action Plans and goals new executive order addressing Affirmative Action policies for state agencies. to improve hiring and developmental opportunities. DOGAMI awaits the issuance of a Governor's Office. The EO orders the office of Cultural Change, the Governor's Office,

and serving as the agency authority on matters of discrimination. In addition, the additions or deletions to the Affirmative Action Plan and Operations Policy manuals, workplace; encourages the establishment of training programs that support Director promotes and shows by example the importance of a diverse and respectful

Responsibilities and Accountability The Director is responsible for setting the Affirmative Action standards, authorizing Executive Order (EO) 17-11 is undergoing revision and being reviewed by the If zero contracts were awarded to Minority or Women Owned Businesses, why? Governor's Budget

X Agency Request

Legislatively Adopted

opportunities for improving recruitment and retention in the workplace; and, reviews hiring, promotion and retention rates of protected classes Affirmative Action goals; reviews demographic data at least annually; discusses

### Managers and Supervisors

complaint at the appropriate level. determining the appropriate action to be taken and if possible, resolving the Working with the Affirmative Action Representative and Human Resources Business supervisors are the initial contacts for any oral or written discrimination complaints inclusion in the agency's culture and hiring practices. DOGAMI managers and Managers and supervisors are responsible for promoting diversity, equity, and managers and supervisors are responsible for investigating any complaint,

Managers and supervisors in the agency are also responsible for:

- strategies in the plan; and communicating AAP goals and strategies to general Knowing and understanding the AAP, actively supporting the goals and
- person who has a complaint to State of Oregon resources outside of DOGAMI the process. If the need should arise, the manager or supervisor will direct the Assisting the person who has a discrimination or harassment complaint with
- or supervisory level. If the complaint can be resolved at this level, the Director Director becomes involved if a situation cannot be resolved at the managerial Immediately notifying the Director of any complaints received from staff. The
- audience, utilizing social media to advertise open positions, and engaging with the state employment system, expanding recruitment efforts to a nationwide disabilities. This includes exploring options to advertise open positions beyond external geoscience organizations to promote recruitments employment from the ranks of women, minorities, veterans, and persons with

# iii) Affirmative Action Representative (AAR)

The AAR is responsible for:

- forwarding them to DOGAMI staff.
- Printing and displaying Affirmative Action posters, flyers, and calendars in all
- Periodically compiling agency demographic information for review by agency Affirmative Action Plan at least once each biennium

Oregon Department of Geology and Mineral Industries Collaborating with the Director and Agency Leadership Team to revise the Receiving all communications from the Office of Cultural Change and Maintaining all affirmative action documents and files Initiating hiring searches that will increase the number of applicants for is informed of the results. Action Plan July 1, 2023 - June 30, Governor's Budget

10 X Agency Request

Legislatively Adopted

Budget Page \_\_127\_

#### iv) Agency Staff

All agency staff are expected to adhere to DOGAMI policies related to Affirmative

## Accountability Mechanisms

ŖΡ

adhere to Affirmative Action related statutes and policies and are subject to formal staffing, contracting, and community engagement. All agency staff are expected to and informal accountability processes harassment-free work environment, and take actions to increase diversity in agency Agency leadership is responsible for ensuring that staff contribute to a safe and

and available for reporting violations. DOGAMI staff must be familiar with State of Staff must understand that channels of communication with management are open staff are trained in understanding what constitutes a violation of workplace policies. demonstrate that leadership is fully committed to investigating and addressing reporting incidents of harassment. Agency managers and supervisors shall take a Oregon workplace policies and follow established procedures for recognizing and To ensure a safe and harassment free workplace, agency leadership shall ensure that Agency staff must also be familiar with the goals and strategies in the AAP for violations of workplace policies. proactive role in identifying violations by engaging staff in periodic discussions to

increasing diversity in the agency, and actively contribute to agency efforts to diversify

# 2021-2023 Affirmative Action Plan Progress Report

₹

Oregon Department of Geology and Mineral Industries Affirmative Action Plan July 1, 2023 - June 30, 2025 a rotating slate of participants from staff irrespective of staff level. Committees are During the 2021-2023 biennium, DOGAMI has diversified interview panels by soliciting onboarded a new Public Affairs Coordinator who is in the process of initiating a social candidate recruitments to national searches. Additionally, in 2022 DOGAMI During the first part of the 2021-2023 biennium, DOGAMI leadership have expanded Accomplishments for 2021-2023 experiences and perspectives into the hiring process. including general staff in interview panels, DOGAMI aims to bring a diversity of gender balanced and occasionally include participants outside of DOGAMI. By media strategy, including using social media for distributing and marketing job DOGAMI staff. Managers and supervisors are responsible for communicating recruitments and board vacancies. expectations to staff and encouraging staff to actively participate in agency DEI efforts Diverse interview panels Creative Marketing for recruitment Governor's Budget

X Agency Request

Legislatively Adopted

Budget Page \_\_128\_

## Diversity Outreach Partnerships

opportunities to engage with State of Oregon and external diversity outreach and is subject to change. Portland in 2021. DOGAMI anticipates increased engagement with diversity outreach University and participated in the Geological Society of America convention held in partners. However, DOGAMI staff participated in a jobs panel at Oregon State Due to limited staff capacity and COVID-related restrictions, DOGAMI has had limited 2023-2025 biennium. A list of diversity outreach partners can be found in appendix G partners during the remainder of the 2021-2023 biennium and continuing into the

# iv) Work to diversify DOGAMI board and advisory committees

of social media and working with the Office of Cultural Change to more widely announcements. Moving forward, DOGAMI anticipates continuing to increase the use distribute board service recruitments Governing Board by expanding the distribution of board recruitment and vacancy During the first year of the 2021-2023 biennium, DOGAMI has worked to diversity its

## Work with Governor's Office of Cultural Change to promote job opportunities to underrepresented communities

communities. DOGAMI continues to evaluate and expand job recruitment through the use of social more widely promote opportunities specifically to marginalized and underrepresented media, nationwide searches, and engagement with the Office of Cultural Change to

to use these methods in the remainder of the biennium to increase agency diversity. nationwide candidate searches, and rotating interview panels. DOGAMI will continue process to enhance agency diversity through the expanded use of social media, During the 2021-2023 biennium, DOGAMI has made progress in using the recruitment

of Oregon leadership training opportunities, including DEI concepts. Additionally, and external training resources for increasing staff competency with DEI concepts training. For example, some staff members participated in State of Oregon training for some staff have explored training opportunities outside of State of Oregon leadership biennium, DOGMAI leadership and staff will continue to identify additional internal fostering a transgender inclusive workplace. During the remainder of the 2021-2023 In the 2021-2023 biennium, select DOGAMI leadership staff have participated in State

vi) Use recruitment, internship, and mentoring opportunities to enhance diversity vii) Build on the existing momentum of leadership DEI training Affirmative Action Plan July 1, 2023 - June 30, 2025 12 Governor's Budget

\_X\_ Agency Request

Legislatively Adopted

Budget Page <u>129</u>

# Use strategic planning to update strategic plan to build in DEI

to staff capacity and leadership changes. Strategic planning and the development of a Strategic planning in the beginning of the 2021-2023 biennium has been delayed due end of the 2021-2023 biennium. new DOGAMI strategic plan will continue and are anticipated to be completed by the

# Progress towards program strategies and goals for the 2021-2023 Affirmative Action

Ρ.

significantly impacted by ongoing budgetary constraints, leadership changes, and the focus on including/building more diversity within its outreach programs track to complete the goals established in the 2021-2023 AAP this biennium with a COVID-19 pandemic that began in the first quarter of 2020. However, DOGAMI is on Implementation of the strategies and goals of the 2021-2023 AAP has been

marginalized communities opportunities for communicating information about natural hazards and resources to training for staff and management. Additionally, DOGAMI will continue to seek enthusiasm for achieving AAP goals with a focus on identifying and requiring more DE With a new Director leading the agency, DOGAMI has an increased capacity and

# Additional Goals for the remainder of 2021-2023 biennium:

9

other DEI-related) activities, with a December 1, 2022 deadline for an actionable In 2022, DOGAMI will establish a working group to evaluate potential outreach (and

Oregon Departm Ď. Additional Accomplishments outreach plan. The outreach working group will: Consist of DOGAMI management, staff, and representatives from DAS and the of Geology and Mineral Industries Affirmative Action Plan July 1, 2023 – June 30, 2025 participation in agency processes impacted by agency decisions, are afforded the opportunity for meaningful those in low-income communities and communities of color, who are often most governance. Collaborative governance ensures that all stakeholders, especially DOGAMI continues to participate in the State of Oregon Environmental Justice Task Force and strongly endorses the environmental justice goals of collaborative Environmental Justice Task Force Identify training for leadership, management, and staff in internalized bias, anti-Geosciences Institute, National Science Foundation, etc.) to explore outreach Affirmative Action Manager) as well as outside organizations (American Utilize resources provided by State of Oregon (Office of Cultural Change for outreach activities; and Convene monthly meetings to brainstorm, discuss, and make recommendations racist principals, and equitable hiring practices. ū Governor's Budget

X Agency Request

Legislatively Adopted

Budget Page \_\_130\_

# Legislative Commission on Indian Services

Tribal governments on geological research collaboration. mine site decisions and the Geological Survey and Services Program works with Regulation and Reclamation Program regularly works with Tribal governments on Resources Workgroup and Cultural Resource Cluster Group. The Mineral Land Tribes throughout the year as DOGAMI's representative on the Tribal-State Natural Governments of Oregon. Additionally, the staff representative works with the participate in the Annual Summit with the Nine Federally Recognized Tribal The Director, senior management and DOGAMI's staff representative continue to

# Oregon Roadmap to Equity and Belonging

through the various strategies to understand how to apply those strategies both DOGAMI has received the Oregon Roadmap to Equity and Belonging as part of the statewide Diversity, Equity, and Inclusion action plan. The agency is working internally and to outreach partners.

## 2021-2023 DEMOGRAPHIC ANALYSIS

#### Supervisors

≕

Workforce Tables Summary (see Appendix A) categories include (2) – White; (1) – DOGAMI reports two permanent supervisors through May 31, 2021. Reported Female, (1) - Male.

ਛ

▦

Promotions by Racial Categories & Gender of Geology and Mineral Industries Affirmative Action Plan July 1, 2023 - June 30, 2025 be drawn from the Workforce Summary tables: A general characterization of DOGAMI's progress toward workforce diversity can Males outnumber females by approximately 61%/39% and DOGAMI form of supervisory and management rotational assignments, included (1) male who did not report race. during the current biennium through May 31, 2022, (1) white male and (1) There have been two permanent non-supervisory internal promotions Veterans are not represented in DOGAMI's workforce People with disabilities are not represented in DOGAMI's workforce discipline of geology: American Geosciences Institute: AGI - Diversity in the People of Color are similarly not well represented nationwide in the People of Color are not well represented in DOGAMI's workforce administrative support positions are held exclusively by females. white female and (1) white male staff member. 2021-2023 biennium, two temporary internal promotions, in the ¥ Governor's Budget

X Agency Request

Oregon Department

Legislatively Adopted

## 2023-2025 Affirmative Action Plan

ج.

## 2023-2025 Affirmative Action Goals

increase staff diversity. Increasing DOGAMI's staff percentage of people of color, those with disabilities, and DOGAMI remains committed to continued progress in diversity, equity and inclusion veterans is needed. DOGAMI is taking advantage of recent opportunities for hiring staff to

sciences in general. Oregonians to address the long-term challenge of increasing diversity in the earth promoting earth and geological science outreach opportunities to younger generations of In addition to increasing the diversity of staff, DOGAMI also recognizes its role in

# 2023-2025 Affirmative Action Strategies/Timelines

implementation for the 2023-2025 biennium include: Strategies to achieve the Affirmative Action goals, outcomes, measures, and

- enhance DOGAMI's efforts to increase diversity, equity, and inclusion for staff Continued utilization of the Oregon Roadmap to Racial Equity and Belonging to
- and will include how DOGAMI will expand: related outreach activities. An outreach plan will be finalized by December 1, 2022, Continued convening of the DEI working group for ongoing assessment of DEI
- Language support, specifically for natural hazards information;

- agency leadership and a training plan to address these goals will be established by internalized bias and anti-racist principals. Training options will be identified by Identifying and providing training for leadership, management, and staff in
- address these goals will be established by December 1, Training options will be identified by agency leadership and a training plan to

Increasing support for translation of public safety information to the maximum Identifying and providing training for management on equitable hiring practices diverse group of staff members. Continued rotation of positions on interview panels to ensure participation by a reach a diverse applicant pool Continued expansion of marketing for job opportunities and board recruitments to Outreach to marginalized communities (Spanish speaking coastal residents, Outreach to educational institutions including schools, universities and colleges, and cultural institutions. rural Oregonians, etc.); and Governor's Budget

X Agency Request

Legislatively Adopted

# Appendix A: State Policy Documentation

≤

- State employment law documents:
- ADA and Reasonable Accommodation Policy (Statewide Policy 50.020.10);
- Discrimination and Harassment Free Workplace (Statewide Policy No. 50.010.01);
- Employee Development and Implementation of Oregon Benchmarks for Workforce Development (Statewide Policy 50.045.01);
- Duties of Administrator (ORS 240.145):
- Rules Applicable to Management Services (ORS 240.250);
- Recruitment and Selection (Statewide Policy 40.010.02);
- Veterans Preference in Employment (ORS 408.230);
- Equal Opportunity and Affirmative Action Rule (105-040-0001); and
- (Updated and under review). Executive Order XX-XX: Relating to Affirmative Action and Diversity and Inclusion

### <u>≦</u> Appendix B: Federal Documentation

## Federal employment law documents:

- Age Discrimination in Employment Act of 1967 (ADEA);
- Disability Discrimination Title I of the Americans with Disability Act of 1990
- the Civil Rights Act of 1964: Equal Pay and Compensation Discrimination Equal Pay Act of 1963, and Title VII of
- Genetic Information Discrimination Title II of the Genetic Information Nondiscrimination Act of 2008 (GINA);
- National Origin Discrimination Title VII of the Civil Rights Act of 1964;
- Pregnancy Discrimination Title VII of the Civil Rights Act of 1964:
- Race/Color Discrimination Title VII of the Civil Rights Act of 1964
- Sex-Based Discrimination Title VII of the Civil Rights Act of 1964; Religious Discrimination Title VII of the Civil Rights Act of 1964;
- Sexual Harassment Title VII of the Civil Rights Act of 1964; and
- Retaliation Title VII of Civil Agency Affirmative Action Policy.

# Appendix C: Agency documentation in support of its Affirmative Action Plan

- available to all employees in DOGAMI's electronic resources library. An electronic copy of the Affirmative Action Plan and Policy Statement are
- via web links in appendices State and Federal law documents are also included in this Affirmative Action Plan
- our Agency Affirmative Action Representative Partners outside the Agency can obtain this information by asking any DOGAMI employee who will either provide the information directly or connect them with

15

Governor's Budget

Legislatively Adopted

#### Ξ. Appendix D: Additional Federal Documentation Executive Order 11246 (OFCCP regulations)

#### Complaint Options

supervisor, manager, Leadership Team member, the Director, and the Governing Board). Additionally, DOGAMI encourages staff to complete the Discrimination/Harassment Complaint form in Appendix F. DOGAMI leadership include communicating with anyone in a position of responsibility (lead, Complaint options start with informally communicating directly with the person(s) who has violated the policy. If not feasible or advisable, formal complaint options involvement of our Human Resources Business Partner expects that all complaints will be addressed promptly and include the immediate

### × Appendix E: Agency Demographic Information

race, gender, people with reported disabilities, and veterans Demographics of employees in each job classification. The demographic categories include age,

## AGENCY LEADERSHIP: DIRECTOR

# Agency Director by Racial Category and Gender (Current as of April 30, 2022)

1	0	Totals
1		White
		Two or More Races
		Native Hawaiian/Other Pacific Islander
		Hispanic
		Black/African American
		Asian
		American Indian/Alaska Native
Male	Female	Racial Categories

## AGENCY LEADERSHIP: MANAGEMENT

הפרוויל ויישווים ביוויבווי על וישכושו בשניב שווים שבוושבו (בשווים ונים שרווים) בשבין	מ מכוומכו (כמ	in care or other	11 201 6066	
Racial Category	Female	Male	All	Pct.
American Indian/Alaska Native			0	0.00%
Asian			0	0.00%
Black/African American			0	0.00%
Hispanic			0	0.00%
Native Hawaiian/Other Pacific Islander			0	0.00%
Two Or More Races			0	0.00%
White	1	1	2	100.00%
Totals	1	1	2	

X Agency Request

5

Governor's Budget

Legislatively Adopted

Agency Nanagement by Reported Disability, Veteran's Status, and Gender

Staff excluded it

Male

Totals

0 0

0.00% 0.00%

0 0

0.00% 0.00%

0

Female

Disability Reported

13

Budget Page 135

An Asi Bia His Na POC = All racial categories, excluding White (gency Management by Reported Disability, Veteran's Status, and Racial Categories (Current as of April 30, 2022) 0

Agency Management by Race and Gender

Female

Male

~ 0 ≥

Pct. 0.00%

100.00%

			ĺ
merican indian/Alaska Native		0	
slan		0	
adk/African American		0	
spanic		0	
ative Hawallan/Other Pacific Islander		0	
vo or More Races		0	
il at a		,	

		Female			Male	
Radal Category	Disability Reported	Veteran	All	Disability Reported	Veteran	All
ilan/Alaska Native			0			0
			0			0
) American			0			0
			0			0
llan/Other Pacific Islander			0			0
Races			0			0
			0			0
Totals	0	0	0	0	0	0
if not identified as belonging to a racial category	ial category					

X Agency Request

Governor's Budget

Legislatively Adopted

2023-25

Agency Management by Racial Categories and Gender from 2018-2022

						Percent Cha	inge by Year				5 Year	Change
	20	18	20	019	20	20	20	21	20	122	2018	2022
Radal Categories	Female	Male	Fema le	Male	Female	Male	Fe male	Male	Female	Male	Female	Male
American Indian/Alaska Native	0	0	0	0	0	0	0	0	0	0		
			0.0%	0.0%	0.0%	0.0%	0.0%	0.0%	0.0%	0.0%	0.0%	0.0%
Asian	0	0	0	0	0	0	0	0	0	0	)	
			0.0%	0.0%	0.0%	0.0%	0.0%	0.0%	0.0%	0.0%	0.0%	0.0%
Black/African American	0	0	0	0	0	0	0	0	0	0	1	
			0.0%	0.0%	0.0%	0.0%	0.0%	0.0%	0.0%	0.0%	0.0%	0.0%
Hispanic	0	0	0	0	0	0	0	0	0	0	]	
			0.0%	0.0%	0.0%	0.0%	0.0%	0.0%	0.0%	0.0%	0.0%	0.0%
Native Hawa iian/Other Pacific is lander	0	0	0	0	0	0	0	0	0	0	)	
			0.0%	0.0%	0.0%	0.0%	0.0%	0.0%	0.0%	0.0%	0.0%	0.0%
Two or More Races	0	0	2	0	1	0	0	0	0	0	1	
			200.0%	0.0%	-50.0%	0.0%	-100.0%	0.0%	0.0%	0.0%	0.0%	0.0%
White	3	3	3	1	1	0	1	1	1	1	1	
			0.0%	66.7%	66.7%	-100.0%	0.0%	100.0%	0.0%	0.0%	-66.7%	66.7%
Totals	3	3	5	1	2	0	1	1	1	1	1	
Total Percentage			66.7%	-66.7%	-60.0%	-100.0%	-50.0%	100.0%	0.0%	0.0%	-66.7%	-66.7%

19

X Agency Request Governor's Budget Legislatively Adopted

Budget Page <u>136</u>

Oregon Department of Geology and Mineral Industries Affirmative Action Plan July 1, 2023 - June 30, 2025

AGENCY WORKFORCE

Agency workingtony nation category and genues (current as or April 50, 2022)	nder (current	casor April 30,	(7707	
Racial Categories	Fem ale	Male	All	Pct.
American Indian/Alaska Native			0	0.00%
Asian	0		0	0.00%
Black/African American			0	0.00%
Hispanic		1	1	3.23%
Native Hawallan/Other Pacific Islander			0	0.00%
Two or More Races	1		1	3.23%
White	10	17	27	87.10%
I Do Not Wish to Answer	1	1	2	6.45%
Agency Totals	12	19	31	

Agency Workforce by Race and Gender

₽

POC	1	1	2	6.45%	
White	10	17	27	87.10%	
No Answer	1	1	2	6.45%	
AgencyTotal	12	19	31		
POC = All racial categories, excluding White	ategories, excl	uding White			
Agency Workforce by Reported Disability, Veteran's Status, and Gender	rce by Report	ed Disability,	Veteran's Sta	tus, and Gen	der
Gender	Reported Disability	Pct.	Veteran	Pct	
Female	0	0.00%	0	0.00%	
Male	0	0.00%	0	0.00%	
Agency Totals	0		0		

20

X Agency Request

Governor's Budget

Agency Totals

Legislatively Adopted

Budget Page <u>137</u>

Agency Workforce by	y Racial Categories and	Gender from 2018-2022
---------------------	-------------------------	-----------------------

						Percent Ch	ange by Year				5 Year (	hange
	20	18	20	19	20	120	2	021	20	122	2018	2022
Ra dal Categories	Female	Male	Female	Male	Female	Male	Female	Male	Female	Male	Fema le	Male
American in dia n/Ala ska Native	0	0	0	1	0	0	0	0	0	0		
			0.0%	100.0%	0.0%	-100.0%	0.0%	0.0%	0.0%	0.0%	0.0%	0.0%
Asian	1	0	1	0	1	0	0	0	0	0	)	
			0.0%	0.0%	0.0%	0.0%	-100.0%	0.0%	0.0%	0.0%	-100.0%	0.0%
- 11-1	-	_	_	_	-	-	-	-	_	_	1	
Black/African American	0	0	0	0	0	0	0	0	0	0		
			0.0%	0.0%	0.0%	0.0%	0.0%	0.0%	0.0%	0.0%	0.0%	0.0%
Hispanic	0	0	0	0	0	0	0	0	0	1	]	
			0.0%	0.0%	0.0%	0.0%	0.0%	0.0%	0.0%	100.0%	0.0%	100.0%
Native Hawaiian /Other Pacific Islander	0	0	0	0	0	0	0	0	0	0	1	
restrict the manning out that it is a manner	-		0.0%	0.0%	0.0%	0.0%	0.0%	0.0%	0.0%	0.0%	0.0%	0.0%
											)	
Two or More Races	1	0	2	0	2	0	1	0	1	0		
			100.0%	0.0%	0.0%	0.0%	50.0%	0.0%	0.0%	0.0%	0.0%	0.0%
White	13	20	12	21	13	18	11	19	10	19	l	
			-7.7%	5.0%	8.3%	14.3%	-15.4%	5.6%	-9.1%	0.0%	-23.1%	-5.0%
Totals	15	20	15	22	16	18	12	19	11	20	1	
Total Percentages			0.0%	10.0%	6.7%	-18.2%	-25.0%	5.6%	-8.3%	5.3%	-26.7%	0.0%

2

X Agency Request

\_ Governor's Budget

\_\_ Legislatively Adopted

Budget Page <u>138</u>

#### **SPECIAL REPORTS**

Agency Workforce by Racial Categories, Gender, and Job Classification (Current as of April 30, 2022)

Job Categories		American Alaska		Asia	an	Black or Amer		Hispanic o	rLatino	Native Hav Other F Island	Pacific	Two or I	More Races	W	hite	Do Not 1	
	Total Emp	Actual*	* %	Actual*	% '%	Actual*	%	Actual*	%	Actual*	%	Actua	sl* %	Actua	1* %	Actual*	%
Administrative Support	4	0	0.0%	0	0.0%	0	0.0%	0	0.0%	0	0.0%	0	0.0%	4	100.0%	0	0.0%
Male	0		0.0%		0.0%		0.0%		0.0%		0.0%		0.0%		0.0%		0.0
Female	4		0.0%		0.0%		0.0%		0.0%		0.0%		0.0%	4	100.0%		0.0
Officials and Administrators	2	0	0.0%	0 '	0.0%	0	0.0%	0	0.0%	0	0.0%	0	0.0%	2	100.0%	0	0.0%
Male	1		0.0%		0.0%		0.0%		0.0%		0.0%		0.0%	1	50.0%		0.0
Female	1		0.0%		0.0%		0.0%		0.0%		0.0%		0.0%	1	50.0%		0.0
Dono of socionals	0	0	0.0%	0	0.0%	0	0.0%		0.0%	0	0.0%	0	0.0%	0	0.0%	0	0.0%
Paraprofessionals Male	0	- 0	0.0%		0.0%	- 0	0.0%	- 0	0.0%	- 0	0.0%	-	0.0%	- 0	0.0%	- 0	0.0%
Female	0		0.0%		0.0%		0.0%		0.0%		0.0%		0.0%		0.0%		0.0
runaic			0.076		0.076		0.076		0.070		0.00		0.00		0.0/5		0.0
Professionals	ZS	0	0.0%	0	0.0%	0	0.0%	1	4.0%	0	0.0%	1	4.0%	21	84.0%	2	8.0%
Male	18		0.0%		0.0%		0.0%	1	100.0%		0.0%		0.0%	16	76.2%	1	50.0
Female	7		0.0%		0.0%		0.0%		0.0%		0.0%	1	100.0%	5	23.8%	1	50.0
Service	0	0	0.0%	0	0.0%	0	0.0%	0	0.0%	0	0.0%	0	0.0%	0	0.0%	0	0.0%
Male	0	- 0	0.0%	-	0.0%	-	0.0%	-	0.0%		0.0%	-	0.0%		0.0%	-	0.0%
Female	0		0.0%		0.0%		0.0%		0.0%		0.0%		0.0%		0.0%		0.0
Fanaic	U		0.076		0.076		0.0%		0.0%		0.00		0.06		0.0/6		UD
Skilled Craft Workers	0	0	0.0%	0	0.0%	0	0.0%	0	0.0%	0	0.0%	0	0.0%	0	0.0%	0	0.0%
Male	0		0.0%		0.0%		0.0%		0.0%		0.0%		0.0%		0.0%		0.0
Female	0		0.0%		0.0%		0.0%		0.0%		0.0%		0.0%		0.0%		0.0
Technicians	0	0	0.0%	0	0.0%	0	0.0%	0	0.0%	0	0.0%	0	0.0%	0	0.0%	0	0.0%
Male	0	-	0.0%		0.0%		0.0%		0.0%		0.0%	-	0.0%		0.0%	-	0.0%
Female	0		0.0%		0.0%		0.0%		0.0%		0.0%		0.0%		0.0%		0.0
7 Series																	
Workforce Totals	31	0	0.0%	0	0.0%	0	0.0%	1	3.2%	0 '	0.0%	1	32%	27	87.1%	2	6.5%
Male	19	0	0.0%	0	0.0%	0	0.0%	1	100.0%	0	0.0%	0	0.0%	17	63.0%	1	50.0
Female	12	0	0.0%	0	0.0%	0	0.0%	0	0.0%	0	0.0%	1	100.0%	10	37.0%	1	500
Total Percentages			0.0%		0.0%		0.0%		3.2%		0.0%		3.2%		87.1%		6.5%

<sup>\*</sup>Affirmative Action Statistics are voluntary and may not accurately reflect the actual diversity of the agency.

Note: Does not include Director

ß

X Agency Request Governor's Budget Legislatively Adopted Budget Page 139

23

Veterans Status Changes by Year						
Catagoni			Percent Change by Year	nge by Year		
rangery	2018	2019	2020	2021	2022	2018-2022
Veterans	0	0	0	0	0	
		0.0%	0.0%	0.0%	0.0%	0.0%

Catagory			Percent Change by Year	inge by Year		
Caregory	8102	6102	2020	1202	2022	2018-2022
Female	15	15	16	ET	12	
		960010	6.25%	-23.08%	%EE.8-	-25.00%
Male	21	23	21	21	17	
		%25.6	-9.52%	9,000.0	900.0	9600'0

		Female			Male		Д
Racial Categories	Reported Disability	Veterans	Agency Workforce	Reported Disability	Veterans	Agency Workforce	
American Indian/Alaska Native							0
Asian							0
Slack/African American							0
fispanic							0
Vative Hawaiian/Other Pacific Islander							0
wo or More Races							0
White						1	1
Do Not Wish to Answer						1	1
Assenty Totals	0	0	0	0	0	2	2

		Female			Male		All
Racial Categories	Reported Disability	Veterans	Agency Workforce	Reported Disability	Veterans	Agency Workforce	
American Indian/Alaska Native							0
Asian							0
Black/African American							0
Hispanic							0
Native Hawaiian/Other Pacific Islander							0
Two or More Races							0
White							0
Do Not Wish to Answer							0
Agency Totals	0	0	0	0	0	0	0

nries & Gender (July 1, 2020 - April 30, 2022)

X Agency Request Governor's Budget Legislatively Adopted Budget Page 140

Oregon Department of Geology:
2
and Mineral Industries J
Affirmative .
Action
Plan
ij
ŗ
2023 -
-Jume
JE 30
2025

Catagoni			Percent Change by Year	nge by Year		
Category	2018	2019	2020	2021	2022	2018-2022
Reported Disability	0	0	0	0	0	
		0.0%	0.0%	0.0%	0.0%	0.0%

12

X Agency Request

\_\_ Governor's Budget

\_ Legislatively Adopted

Budget Page <u>141</u>

#### SPECIAL REPORTS

Oregon Department of Geology and Mineral Industries Affirmative Action Plan July 1, 2023 — June 30, <u>2025</u>	Signature of Complainant:  Date: Signature of Person Drafting Complaint, if other than Complainant:  Date:	Immediate Supervisor:  Name of person(s) against whom the charge(s) is made:  Clearly and concisely state the facts constituting each alleged complaint. When known, include the dates, times, and places of the act(s) that occurred (use extra paper if necessary):  Name(s) of Witness(es):	XI. Appendix F: Discrimination/Harassment Complaint Form:  Department of Geology and Mineral Industries Discrimination/Harassment Complaint Form  Date:
25		e the dates, times, and	
X Agency Request	Governor's Budget	Legislatively Adopted	Budget Page <u>142</u>

2023-25

Affirmative Action Report

26

<u>×</u> Appendix G: Diversity Outreach Partners

DOGAMI collaborates with the following external partners to advance diversity, equity,

Geological Society of America

X Agency Request Governor's Budget Legislatively Adopted Budget Page 143