

#### An Illustrated Key to the *Dendroctonus* of North America

#### Introduction and use of this key

Skip to Key

Bark beetles in the genus *Dendroctonus* are among the most important members of the subfamily Scolytinae in both the ecological and economic senses. These beetles are well named, with several of the species renowned for widespread damage in conifer forests and plantations. One, the mountain pine beetle, *Dendroctonus ponderosae*, is currently wreaking havoc throughout much of western North America, including potentially threatening the existence of whitebark pine. Accurate identification of members of this genus is important to tracking the distribution and impacts thereof, especially where human actions may be exerting influence.

Despite the justifiable recognition of the flaws and limitations inherent in a dichotomous key, some taxa do not lend themselves to matrix-based identification aids such as LUCID<sup>TM</sup>. This is particularly true of taxa such as *Dendroctonus*, whose identification is largely dependent upon the assessment of subtle character states. Consequently, this key is arranged in the standard dichotomous manner.

The key is largely based upon that used by the late Stephen L. Wood in his land-mark 1982 treatment of North and Central American bark beetles. Several characters I have found unreliable or felt were too difficult to assess have been omitted, as have several species found outside of North America. Unlike Wood, I've had the privilege of access to superb digital imagery, along with access to the talents of a true artist of that medium, Steven A. Valley. Consequently, the users of this key will be able to rely

#### An Illustrated Key to the *Dendroctonus* of North America

#### **Introduction and use of this key (continued)**

on images of all the character states utilized herein. This is a vast improvement over reliance primarily upon textual descriptions, although identification of these bark beetles is not yet necessarily a "snap".

There are fourteen species of *Dendroctonus* described from North America north of Mexico. Although this species diversity is far from daunting in and of itself, identification of these species can be challenging. Several of the characters used for identification require subtle interpretation. Identification can be complicated by sexual dimorphism and great intraspecific variation in size. It is critical to have clean specimens, especially on the frons and elytral apex, and it is often helpful to have good series of material from which to work. Even with perfect specimens and long series, several species pairs can be difficult to reliably determine and it may be necessary to submit material to a cooperating taxonomist.

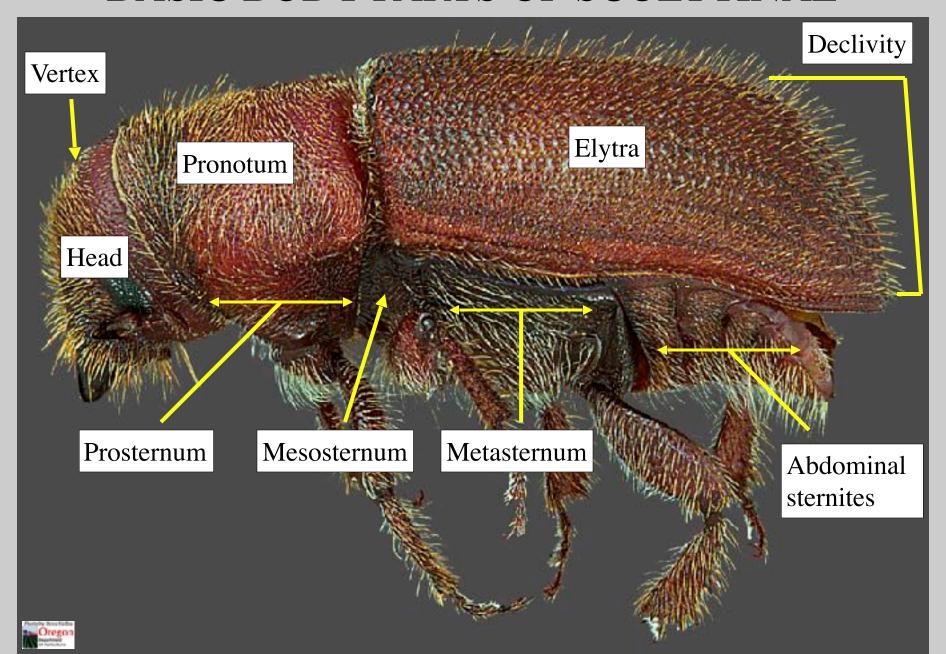
A particular cautionary note: several of the images show pale brown or reddish brown specimens versus dark specimens. With the possible exception of *Dendroctonus terebrans* versus *D. valens*, color is not a reliable characteristic. Recently eclosed adults are often pale, but darken with age.


#### Acknowledgements

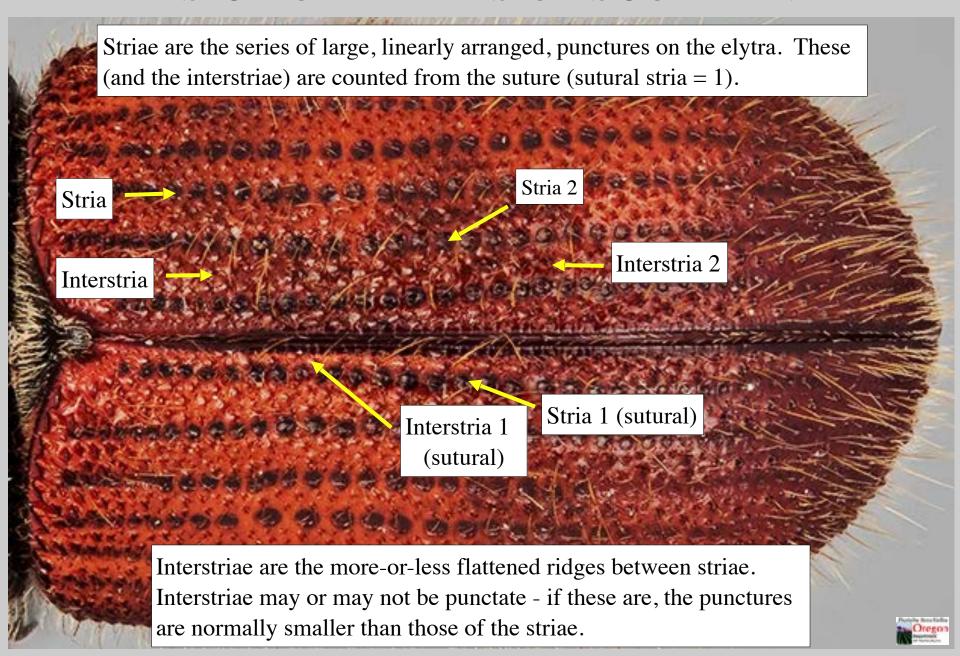
Although a great many people have helped with this project, I want to single out a few for special recognition, without whose help success would have been impossible:

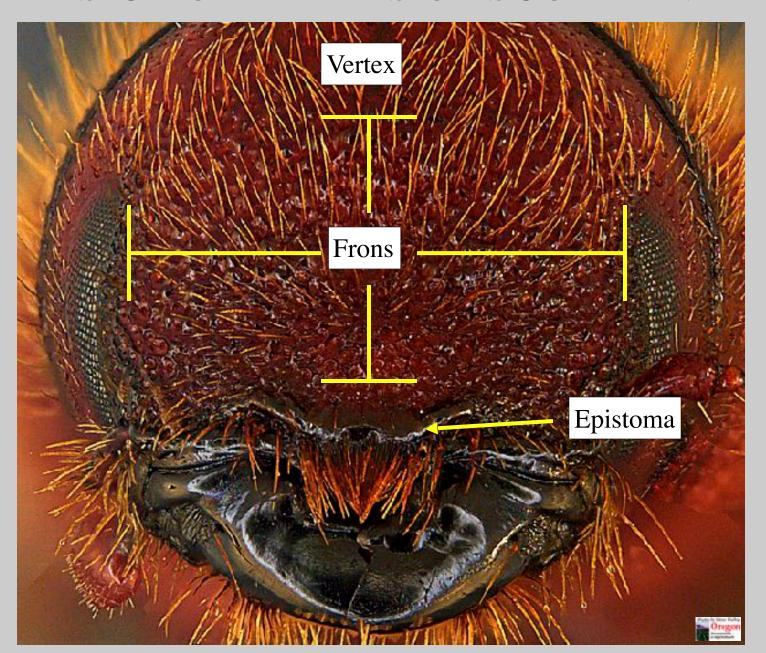
Joshua Vlach, my long-suffering colleague at Oregon Department of Agriculture, who helped borrow, prepare, and curate specimens, and, more importantly, vetted my ideas on how best to present this information.

David Maddison, Curator, and Chris Marshall, Collections Manager, Oregon State University Arthropod Collection, for generous loans of material, often on short notice.











### A Few Technical Terms


Tubercle: a bump, a generally rounded process emerging from a surface, generally no longer than wide Vestiture: a clothing of hairs or scales

#### 1: Part I



#### 1: Part II

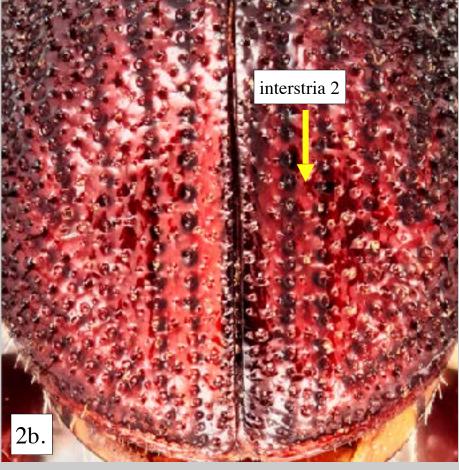




### 2(1)

punctures and/or granules sparse, in a single row (**b**); 3.8-7.4 mm in length......5





### 3 (2): Part I


Dendroctonus brevicomis LeConte



3a. *Dendroctonus brevicomis*: pubescence all short.

3b. Some pubescence long.

# 3 (2): Part II





3c. *Dendroctonus brevicomis*: striae shallow, indistinct.

3d. Striae impressed, distinct.

### 3 (2): Part III



3e. *Dendroctonus brevicomis*: transverse ridges on interstriae shorter, less than full width thereof.

3f. Transverse ridges on interstriae longer, full width thereof.

3 (2): Part IV

# Dendroctonus brevicomis LeConte





### 4 (3): Part I

### 4 (3): Part II





4a. Female *D. frontalis* frons & vertex.

4b. Female *D. mexicanus* frons & vertex.

### 4 (3): Part III

4c.
Male D.
frontalis
frons &
vertex.





4d.
Male *D*.

mexicanus
frons &
vertex.







4f. Rough interstriae of *D. mexicanus*.

4 (3): Part IV

# Dendroctonus frontalis Zimmerman





4 (3): Part V

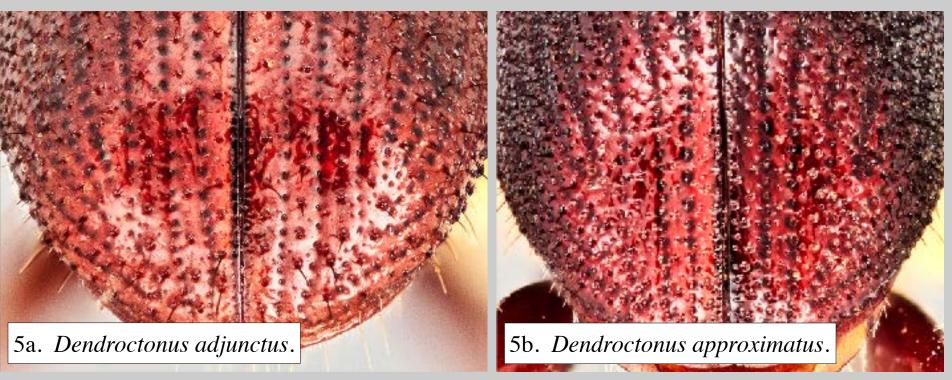
# Dendroctonus mexicanus Hopkins





#### 5 (2): Part I

Granules on elytral declivital interstriae 1 and 3 sparse, in a single row (a); transverse elevation of female pronotum poorly defined laterally (c); male from without lateral tubercles (e-f); portraits (i-j)...Dendroctonus adjunctus Blandford



### 5 (2): Part II

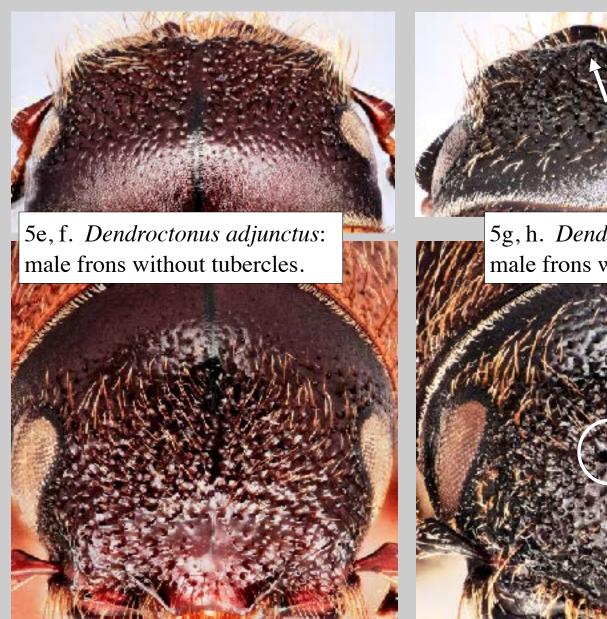


5c. *Dendroctonus adjunctus*: transverse elevation of female pronotum less prominent, especially laterally.

5d. *Dendroctonus approximatus*: transverse elevation of female pronotum prominent, esp. laterally.



### 5 (2): Part III





# 5 (2): Part IV

# Dendroctonus adjunctus Blandford





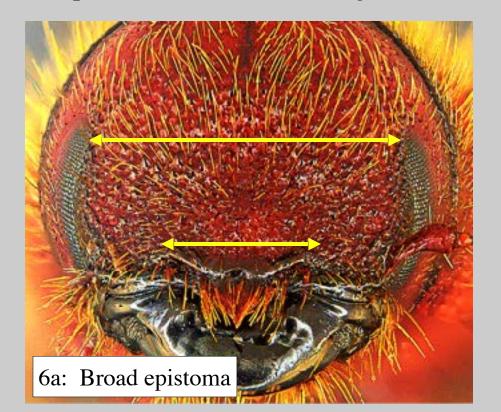
5 (2): Part V


# Dendroctonus approximatus Dietz



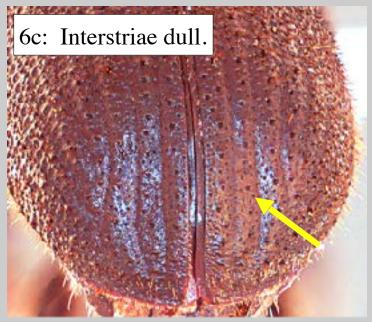


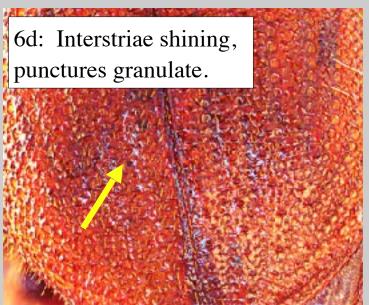
#### 6 (1): Part I






### 6 (1): Part II

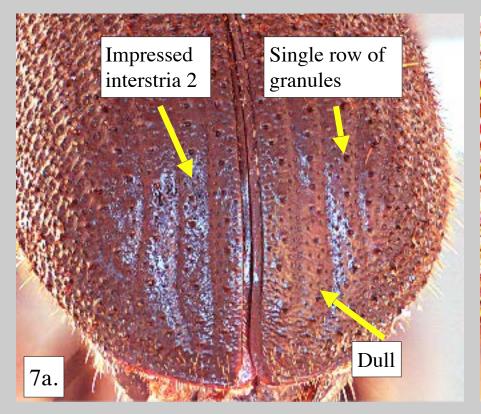


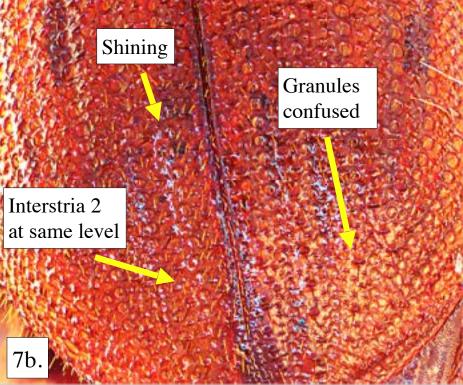




6e: Interstriae smooth, shining, punctures Impressed.

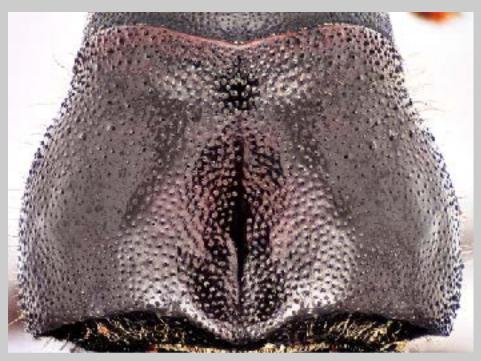
### 7 (6)



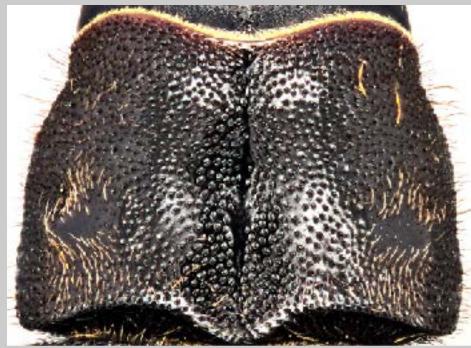


# 8 (7): Part I

Punctures on pronotum usually very small, separated by at least 2X their
diameter (a, c), punctures simple (c); portraits (e, f)
Punctures on pronotum large, separated on average by less than their
diameter (b, d), punctures granulate (d); portraits (g, h)

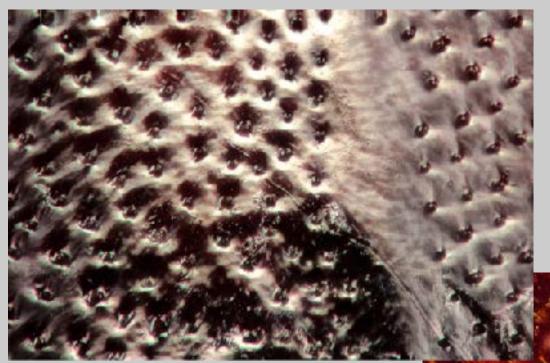


8a. *D. jeffreyi*: pronotal punctures small.



8b. D. ponderosae: pronotal punctures large.

### 8 (7): Part II



8c. *Dendroctonus jeffreyi*: pronotal punctures small, simple, widely separated.

8d. *Dendroctonus ponderosae*: pronotal punctures large, granulate, narrowly separated.

8 (7): Part III

# Dendroctonus jeffreyi Hopkins





### 8 (7): Part IV

# Dendroctonus ponderosae Hopkins





#### 9 (7): Part I

Mature color black or dark brown (a); punctures on disc of pronotum larger (c); portraits (e, f)......Dendroctonus terebrans (Olivier)




9a: *Dendroctonus terebrans*: color black or dark brown.

9b: *Dendroctonus valens*: color reddish brown.




# 9 (7): Part II



9d: *Dendroctonus valens*: punctures smaller.


9c: *Dendroctonus terebrans*: punctures larger.


# 9 (7): Part III Dendroctonus terebrans (Olivier)



# 9 (7): Part IV

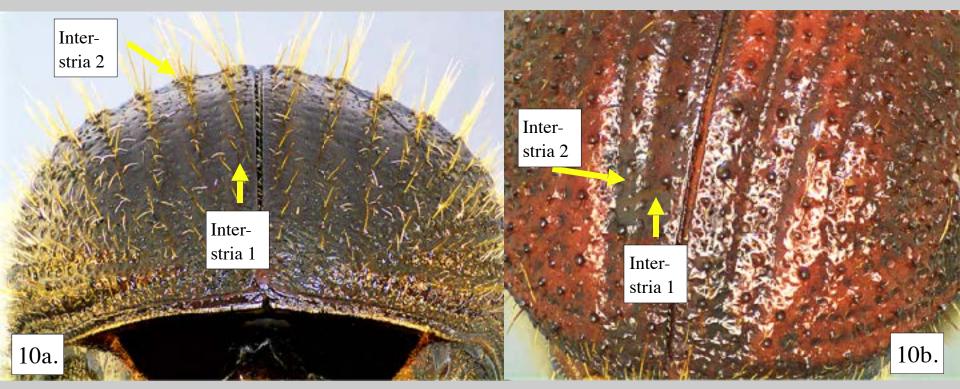
### Dendroctonus valens LeConte






#### 10 (6): Part I

narrow, lateral margins strongly oblique (anterior angles at ~800) (d)......13



### 10 (6): Part II





10c: Epistomal process concave, broad, sides moderately oblique.

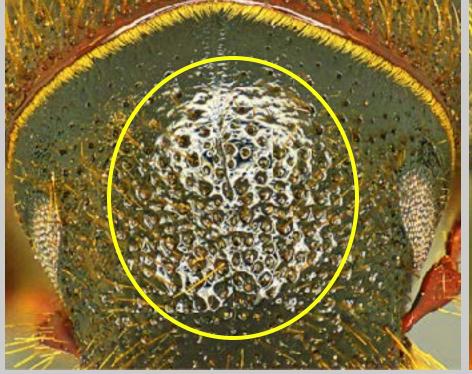
10d: Epistomal process flat, narrow, sides sharply oblique.

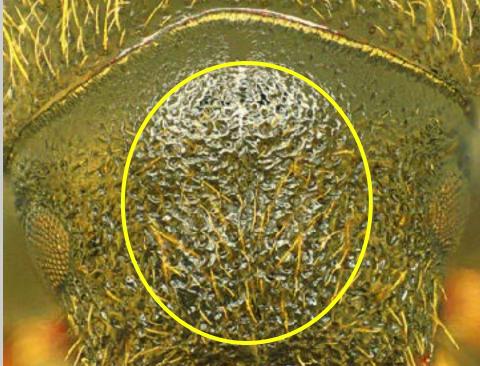
#### 11 (10): Part I

Frons smooth, polished between punctures (a); strial punctures 3X or more as large as interstrial punctures (c); portraits (e-f)...... Dendroctonus punctatus LeConte\* \*A Eurasian species, D. micans (Kugelann), not yet known from N. America, is almost indistinguishable from D. punctatus.

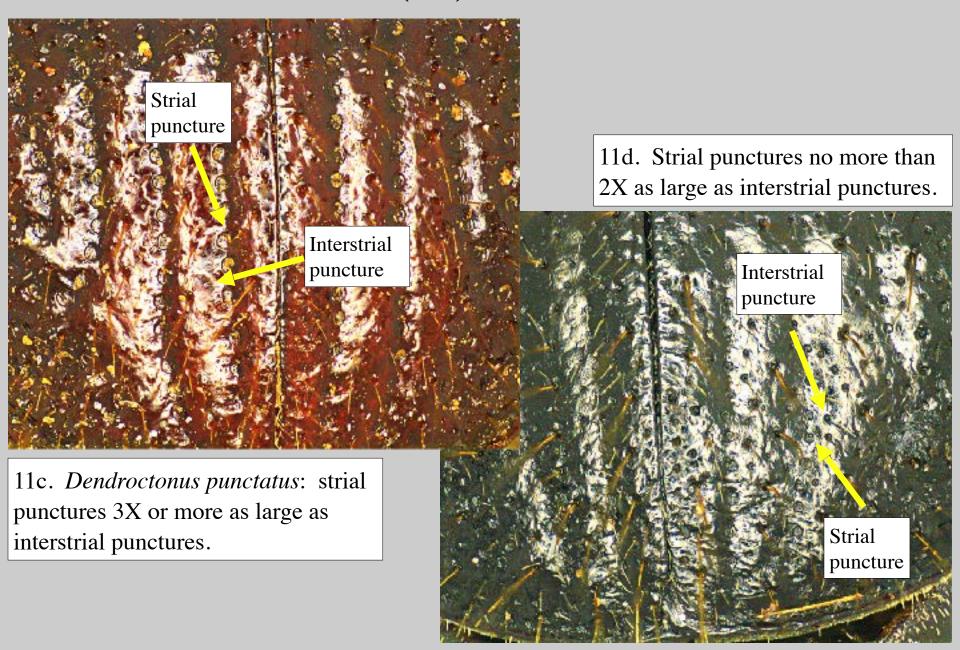
11a. *Dendroctonus punctatus*: frons smooth between punctures.

11b. Frons granulate between punctures.





### 11 (10): Part II



### 11 (10): Part III

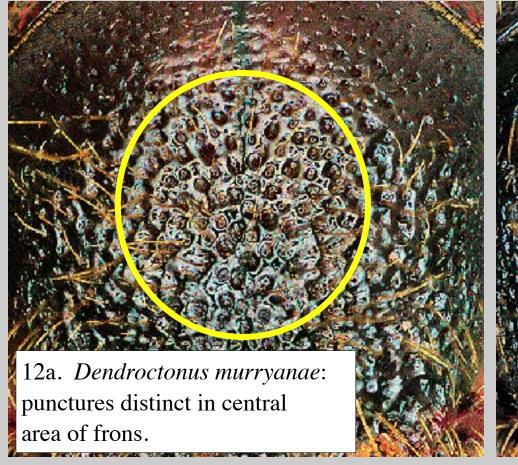
## Dendroctonus punctatus LeConte

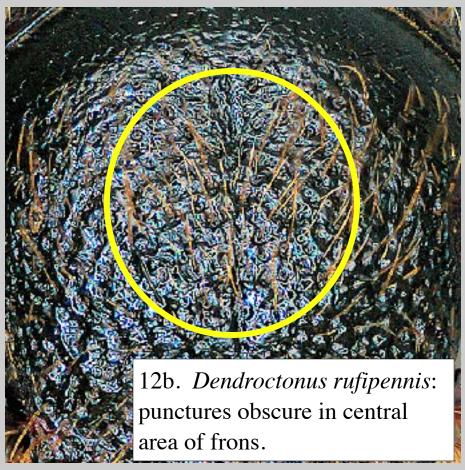




#### 12 (11): Part I

Punctures of frons distinct in central area, granules between punctures isolated and often very sparse (a); portraits (c, d).......Dendroctonus murryanae Hopkins Punctures of frons usually obscure in central area, granules between punctures very close, more numerous (b); portraits (e, f)......Dendroctonus rufipennis (Kirby)






### 12 (11): Part II

# Dendroctonus murrayanae Hopkins





# 12 (11): Part III

# Dendroctonus rufipennis (Kirby)



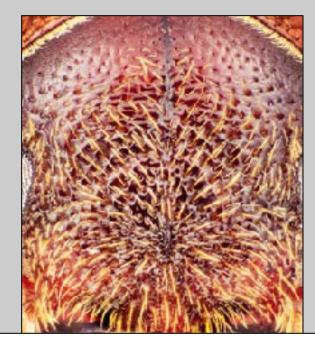


#### 13 (10): Part I

Frons distinctly punctate, with rugae between punctures, and with at most a few granules above the epistoma  $(\mathbf{b}, \mathbf{d})$ ; declivital interstriae with many small punctures, appearing roughened  $(\mathbf{f})$ ; portraits  $(\mathbf{i}, \mathbf{j})$ ......



13a. *D. pseudotsugae*: frons roughly sculptured and granulate.



13b. *D. simplex*: frons punctate and rugose, but with few granules.

#### 13 (10): Part Ia (intended as oblique)



13b. *D. pseudotsugae*: frons roughly sculptured and granulate.

13c. *D. simplex*: frons punctate and rugose, but with few granules.

## 13 (10): Part II



13f. *D. simplex*: declivital interstriae with many small punctures, appearing roughened.

13e. *D. pseudotsugae*: declivital interstriae with few and minute punctures, appearing smoothly convex.



### 13 (10): Part IV

# Dendroctonus pseudotsugae Hopkins






# 13 (10): Part V Dendroctonus simplex LeConte





# A New (Old) Hope?





#### Great Basin Naturalist

Volume 23 Number 1 – Number 2

Article 1

6-14-1963

# A revision of the bark beet legenus *Dendrottanus* Erichson (Coleoptera Scolytidæ)

Sephen L. Wood Brigham Young University

Follow this and additional works at: http://scholarsarchive.byu.edu/gbn

#### Recommended Citation

Wood, Stephen L. (1963) 'A revision of the bank beetle genus Devalutionus Erichson (Coleoptera: Scolytidae),' Great Bush Naturalidi. Vol. 23: No. 1, article 1.

Available at: http://scholarsaschive.byu.eiu/gbn/vol23/iss1/1

This Article is brought to you for froe and open access by the Western North American Naturalist Publications at EVU ScholarsArchive. It is a been accepted for inclusion in Great Busin Naturalistby an authorized administrator of EVU ScholarsArchive. For more information, please contact subolarsarchive/five.noin.

# Which does this match?

From unusual host in Alaska





