EMERGENCY FIRE COST COMMITTEE MEETING

January 5, 2021 10:00 a.m.

Zoom Video Conference:

https://odf.zoom.us/j/98746216076 Meeting ID: 987 4621 6076

Committee Members: Kenneth Cummings, Chair

Steve Cafferata Chris Johnson Brennan Garrelts

Administrator: Nancy Hirsch

Agenda Topics

- 1. Call to Order
- 2. Approval of the Minutes: August 6, Special and June 2 Meetings [Decision Item]
- 3. Financial status of the Oregon Forest Land Protection Fund [Information Item]
- **4.** Weather update [Information Item]
- 5. Update on Status of Large Fire Cost Collection Efforts [Information Item]
- **6.** Insurance market update [Information Item/possible decision]
- 7. Set District Deductible Rates for 2021-2022 Fiscal Year [Decision Item]
- 8. Agency/Fire Division Report [Information Items]
 - ODF Financial Report and status of MGO recommendations
 - Governor's Recommended Budget
 - Wildfire Council, Legislature, E-Board
 - BLM Western Oregon Agreement
 - Fire season
 - o Success of strategic investments and continuous improvement opportunities
 - ODF Geoboard/IMTs
 - Fire Season Severity financial report
 - FEMA Update
- **9. Strategic investments** [Information and TBD Decision Item]
 - Damage/loss of prior investments need for repair/replacement
 - Overview of new proposals
 - Next steps and timeline
- 10. EFCC Administrator Report
- 11. Public Comment/Good of the Order

Emergency Fire Cost Committee - Oregon Forestland Protection Fund November 30, 2020

FY21 Estimated OFLPF Account Balance

BEGINNING BALANCE (as of 7/1/20) \$15,112,175

			OFLPF	Account
REVENUE/TRANSFERS IN		Previous Years	Estimated	Revenue to date
Landowner Assessment & Sur	charges:			
Federal	BIA, Corp of Engineers (100% collection rate)		\$6,473	\$0
BOF & State	BOF & DSL (100% collection rate)		\$45,023	\$0
Private & Other Public	County Assessments & Direct Bill (97% collection rate)		\$774,518	\$47,618
Minimums	County Assessments & Direct Bill (97% collection rate)		\$707,581	\$33,698
Improved Lots	County Assessments & Direct Bill (97% collection rate)		\$7,376,608	\$330,137
Total Assessments			\$8,910,202	\$411,453
Harvest Taxes (adjusted foreca	st in April 2020: following previous recession patterns w/prices remaining low)		\$1,805,438	\$991,606
Interest Income (based on 1%	rate effective 7/23/20, .9113% on 10/1/20))		\$118,786	\$72,909
2019 Insurance Premium Adjus	stment to stay within expenditure cap of \$13.5M		\$15,341	\$15,341
2018 Insurance Premium Adjus	stment to stay within expenditure cap of \$13.5M		\$25,385	\$25,385
OTAL			\$10,875,151	\$1,516,695

EXPENDITURES/TRANSFERS OUT

- FY 21 Payroll & Operating Expense, estimated at \$185,000
- 2. FY 20 Additional Insurance Premium
- 3. Fire Season 2021 Insurance Premium Estimate***
- 4. Fire Season 2020 Severity (used \$3M cap as estimate)

TOTAL

Previous FY Expense	Estimated	Actual
	(\$185,000)	
(\$4,963)		
	(\$315,000)	
	(\$203,719)	(\$2,796,281)
(\$4.963)	(\$703.719)	(\$2,796,281)

2020 FIRE SEASON CL	AIMS**	Net Amount

Estimated FY21Total	\$49,518,210	estimates updated on 11/13/2020	Previous FY Expense	Estimated	Actual
COD	\$17,407,869				
CFPA	\$1,042,009				(\$980,000)
DFPA	\$4,484,616 (FEM.	A estimated reimbursement is \$9.7M)			(\$8,000,000)
KLD	\$3,088,935				
NCAS	\$6,101,703				
NEO	\$621,014				
NW O	\$181,912				
SCAS	\$5,485,522				
SWO	\$6,089,974				(\$1,020,000)
WO	\$844,331				
WL	\$4,170,325				
Estimated amount for FY21 (1	/2 of net amount, up to \$	S20M)		\$0	(\$10,000,000)

11195 Estimated FUND BALANCE (beginning balance + revenue/transfers in - expenditures/transfers out) on 11/30/20

\$3,827,626

ESTIMATED AND ACTUAL TOTAL EXPENDITURES for FY21

(\$13,500,000)

11195 Estimated Fund Balance June 30, 2021*** Beg Balance (\$15,112,175) + Estimated Revenue (\$10,875,151) - Estimated & Actual Expense (\$13,500,000) - Previous Year Expense (\$4,963)

\$12,482,364

updated 11/30/2020

^{**} Fire Season Claims listed are based on a Fiscal Year July 1 - June 30.

 $^{^{***}}$ based on assumptions/estimates that the cap of \$13.5 million will be expended from the fund.



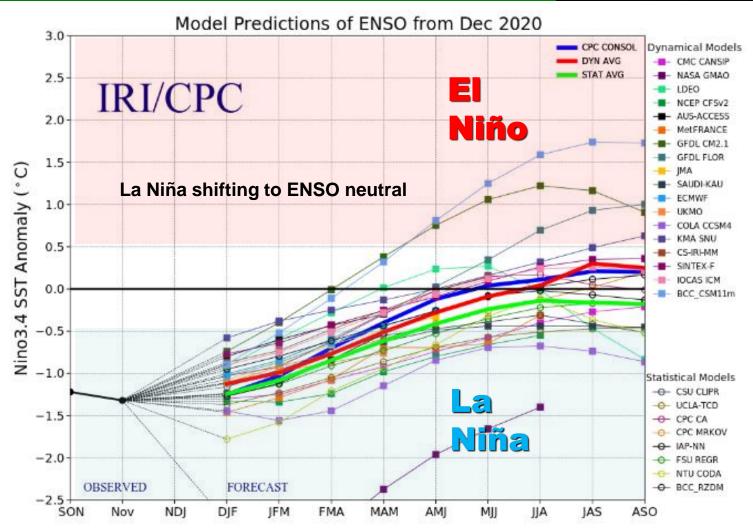




January 2021

El Niño/La Niña Conditions





Things to Watch For:

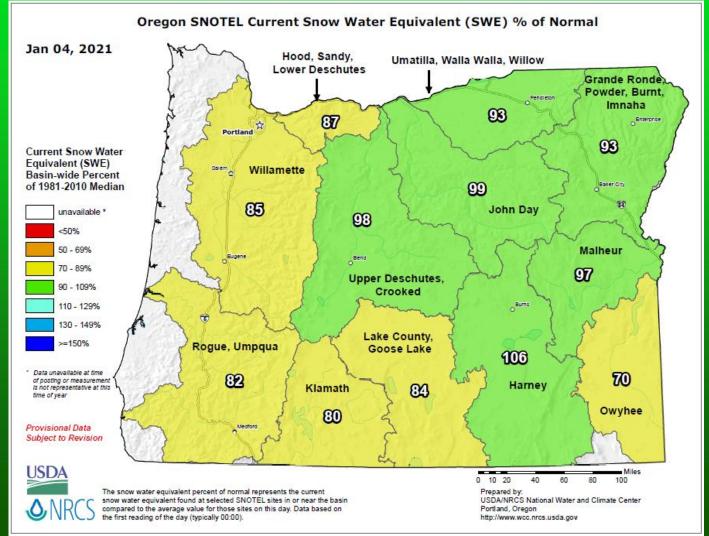


Weather Elements for Severe Fire Season (NWCC)

- Below normal snowpack
- Early snowmelt
- Long term drought
- Below normal June rainfall
- Dry July /August
- Dry lightning episodes (2-3 per summer)

Snow Water Equivalent (2021)





Things to Watch For:

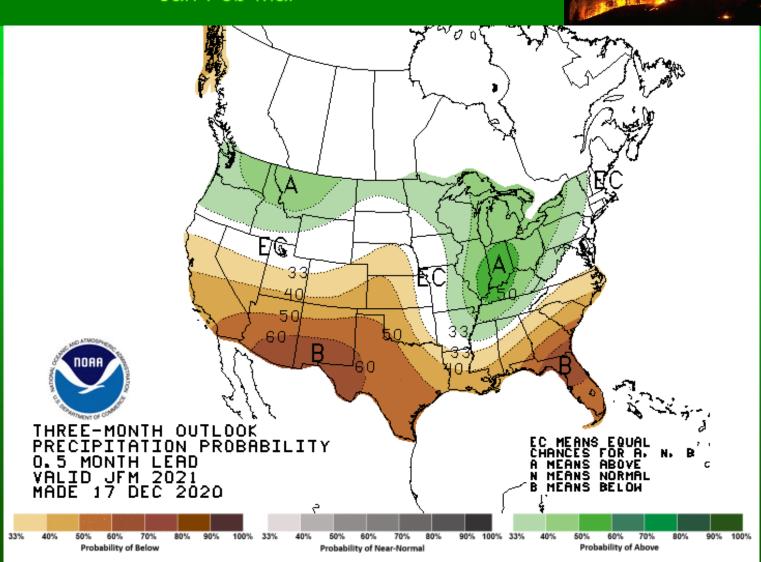


Weather Elements for Severe Fire Season (NWCC)

- Below normal snowpack Yes, west and south
- Early snowmelt
- Long term drought
- Below normal June rainfall
- Dry July /August
- Dry lightning episodes (2-3 per summer)

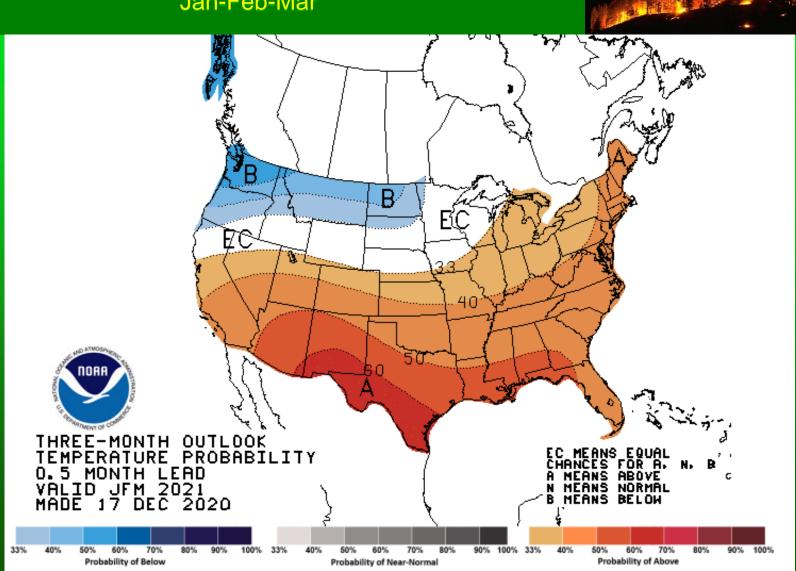
0 - 90 Day Precipitation Outlook

Jan-Feb-Mar



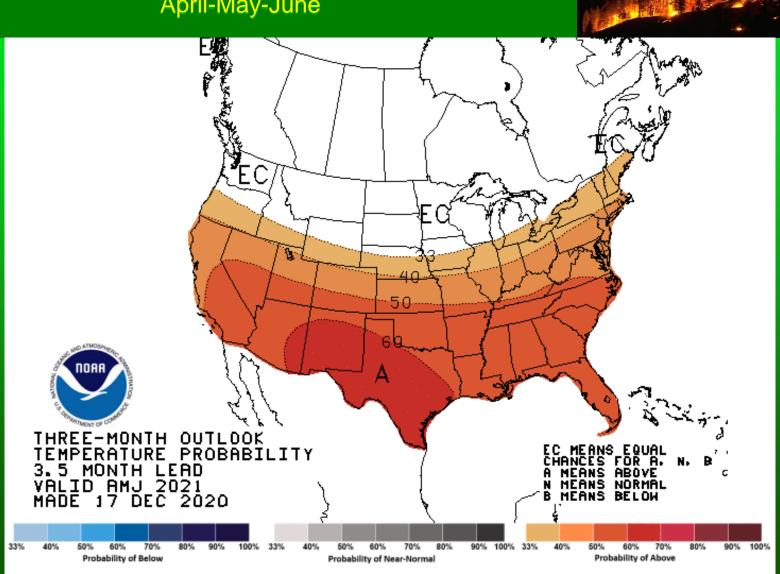
0 - 90 Day Temperature Outlook

Jan-Feb-Mar



90+ Day Temperature Outlook

April-May-June



Things to Watch For:



Weather Elements for Severe Fire Season (NWCC)

- Below normal snowpack Yes, west and south
- Early snowmelt Not likely
- Long term drought
- Below normal June rainfall
- Dry July /August
- Dry lightning episodes (2-3 per summer)

Drought Conditions (2020)



West

Map released: Thurs. January 2, 2020

Data valid: December 31, 2019 at 7 a.m. EST



Intensity:

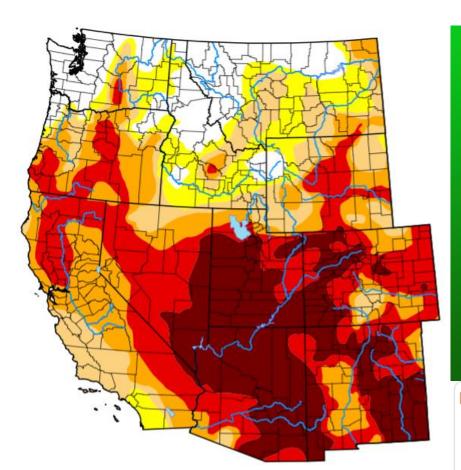
- D0 Abnormally Dry
 - D1 Moderate Drought D2 - Severe Drought

D3 - Extreme Drought
D4 - Exceptional Drought

Drought Conditions (2021)



West



Map released: Thurs. December 31, 2020

Intensity:

D0 - Abnormally Dry

D1 - Moderate Drought

D2 - Severe Drought

D3 - Extreme Drought
D4 - Exceptional Drought

Things to Watch For:

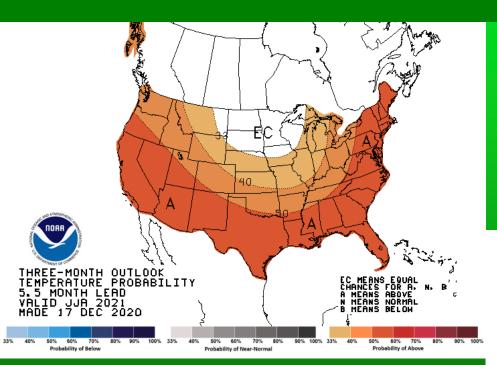


Weather Elements for Severe Fire Season (NWCC)

- Below normal snowpack Yes, west and south
- Early snowmelt Not likely
- Long term drought Yes
- Below normal June rainfall
- Dry July /August
- Dry lightning episodes (2-3 per summer)

Summer Outlook





EC = Equal Chance of above or below average

A = Above Average

N = Normal

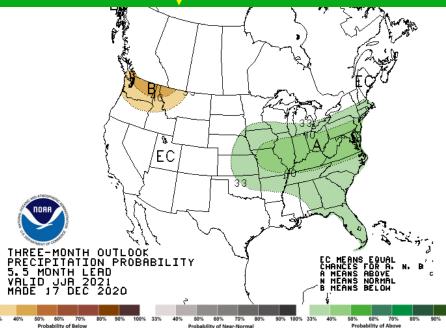
B = Below Average

33, 40, 50 = Probability of occurrence

June/July/August

Temperature

Precipitation



Things to Watch For:



Weather Elements for Severe Fire Season (NWCC)

- Below normal snowpack Yes, west and south
- Early snowmelt Not likely
- Long term drought Yes
- Below normal June rainfall Possible
- Dry July /August Possible
- Dry lightning episodes (2-3 per summer) No Forecasting Techniques Available

Bottom Line:



- La Niña shifting to ENSO neutral by late spring.
- Cool and moist winter should lead to increased snowpack and less drought.
- Lean toward a normal fire season.







FIRE COST COLLECTION CLAIM STATUS CLAIMS ≥\$5,000 | December 22, 2020

	CLAII	νιο <u>∠</u> ఫο,υ	00 December 2.	2, 2020							
DISTRICT	FIRE NAME	YEAR	AMOUNT	PAYMENT RECEIVED	BALANCE DUE						
DISTRICT	TINE IVAIVIE	ILAIN	BILLED	TATIVILIVE RECEIVED	DALANCE DOL						
SW	Stratton Creek #1-3	2017	\$570,441.53	\$2,234.32	\$568,207.21						
NCA	Santiam Park	2019	\$233,838.21								
KL	Bryant 192	2018	\$140,215.72								
WO	Fall Creek	2018	\$131,724.63								
KL	Ana 238	2017	\$109,436.31								
SW	Neil Rock	2019	\$104,793.10	\$25.00	\$104,768.10						
SW	Shangrila	2020	\$80,420.41								
COD	Bologna Canyon	2011	\$69,781.22								
KL	Reservoir 334	2016	\$68,680.78								
NCA	Paradise McBridge	2004	\$66,900.69	\$13,982.36	\$52,918.33						
COD	Squally Point	2018	\$50,881.81								
COD	Jewel Road	2014	\$48,259.22	\$150.00	\$48,109.22						
AT	South Jetty	2015	\$45,214.01								
SW	North Applegate Rd 9244	2017	\$45,129.80	\$1,100.00	\$44,029.80						
COD	Straw Fork	2017	\$40,918.39								
EL	Jasper/Lowell	2013	\$39,149.07								
SW	Sterling Ditch	2012	\$38,545.00								
SW	Turtle Lane	2016	\$38,362.06	\$6,666.66	\$31,695.40						
SW	Rattle Tank	2018	\$35,889.88	, , , , , , , , , , , , , , , , , , , ,	,						
EOA	Thatch	2019	\$35,237.63								
EL	Potato Hike #2	2010	\$29,470.34								
NCA	Fern Ridge	2014	\$25,921.31								
SW	N River Road	2017	\$25,008.45	\$2,400.00	\$22,608.45						
CS	Carpenterville Road	2012	\$22,849.94	\$1,950.00	\$20,899.94						
CS	New River	2010	\$21,450.85	ψ <u>-</u> 1,550.00	Ψ20,000.01						
CS	Airport Road	2016	\$20,112.18								
NCA	Tom Rock	2019	\$19,980.42								
FG	Rock Creek	2011	\$19,626.87								
SW	Takilma Rd 5430	2018	\$19,398.23	\$3,000.00	\$16,398.23						
CS	Lampa Ln	2018	\$16,535.40	\$2,000.00	\$14,535.40						
SW	Jack Creek #6	2018	\$13,848.48	\$2,000.00	714,555.40						
FG	Grabhorn Fire	2018	\$13,151.84								
SW	Kerby Avenue 336	2011	\$12,412.22								
SW	Waters Gulch	2020	\$13,078.82								
NCA	Gard Rd Fire	2018	\$11,118.03								
SCA	26175 Siuslaw	2019	\$10,762.65	\$1,195.00	\$9,567.65						
SCA	McGowen Lookout	2013	\$10,669.01	\$1,155.00	ψ <i>3,301</i> .03						
NCA	Boundary	2009	\$10,376.11	\$75.00	\$10,301.11						
WO	Spilde Creek Fire	2014	\$10,185.90	\$75.00	710,501.11						
SW	Dead Indian Memorial #3	2014	\$9,505.02								
DG	Navajo Drive	2001	\$9,412.26	\$6,374.92	\$3,037.34						
KL	Drews	2012	\$8,982.96	Ş0,574.5 <u>2</u>	75,057.54						
SW	Climax	2020	\$8,834.86								
DG	Happy Valley Rd	2017	\$8,538.70	\$1,250.00	\$7,288.70						
SW	Lariat Drive	2008	\$8,384.86	\$1,230.00	\$7,288.70						
DG	Thompson Creek	2016	\$8,183.04								
SW	Conestoga	2020	\$8,000.97								
SCA	Soda Fork	2016	\$7,890.18	\$2,800.00	\$5,090.18						
DG	Lowe Rd	2016	\$7,890.18	\$2,800.00	\$6,353.00						
SW	Yale Creek Rd 3000	2017	\$6,908.99	\$1,147.00	00,555.00						
CS	Bill Creek	2018	\$6,756.48								
FG	Holaday Road #1	2016	\$6,584.40								
SW	15360 Jones Rd	2019	\$6,529.68								
KL	Egert	2013	\$6,296.62	\$10.00	\$6286.62						
SCA	Hemlock Fire	2017	\$6,051.87								
WO	Harlan Rd	2019	\$5,918.04								
SW	Watts Mine	2010	\$5,574.84	\$850.00	\$4,724.84						
SW	Tolo Rd (6150)	2016	\$5,501.50								
SW CFPA	Griffin Creek Rd 8022	2013	\$5,132.11	Ć000.00	¢4.300.00						
	Marlow Creek	2019	\$5,000.00	\$800.00	\$4,200.00						
TOTAL	60		\$2,471,263.90	\$48,010.26	\$981,019.52						

CLOSED FIRE COST COLLECTION CLAIMS GREATER THAN \$5,000

(Since August 24, 2020)

DISTRICT	FIRE NAME	YEAR	AMOUNT BILLED	PAYMENT RECEIVED	CURRENT STATUS
WL	Horton Who	2008	\$14,035.63	\$13,815.63	Settled/Paid
TOTAL	1		\$14,035.63	\$13,815.63	

NEW FIRE COST COLLECTION CLAIMS GREATER THAN \$5,000

(Since August 24, 2020)

DISTRICT		FIRE NAME	YEAR	AMOUNT BILLED	PAYMENT RECEIVED	CURRENT STATUS
SW	Shangrila Lane		2020	\$80,420.41		Final Notice
SW	Waters Gulch		2020	\$13,078.82		1 st Demand
SW	Clin	nax	2020	\$8,834.86		1 st Demand
SW	Cor	nestoga	2020	\$8,000.97		1 st Demand
SW	Yale Creek Rd		2020	\$6,908.99		1 st Demand
TOTAL		5		\$117,244.05		

SIGNIFICANT FIRE INVESTIGATIONS IN PROGRESS

DISTRICT	FIRE	YEAR	FIRE COSTS	INVESTIGATOR
WO	Echo Mt	2020	\$3.5m	Mahr/Hitselberger
Till	Pike Rd	2020	\$1.2m	Dave Helmricks
DFPA	Archie Crk	2020		Brady/Mican(BLM)
CFPA	N Bank Lane	2020	\$1.0m	Jef Chase
SWO	S. Obenchain	2020	\$25m	Miller
NCA	Santiam Canyon	2020		White Miller
NCA	Clackamas Co.	2020		Townsend/Miller/White
WL	Sweet Crk MP2	2020	\$4.2m	Miller/Hitselberger
DFPA	Days Crk	2020	\$800k	Days Crk
COD	Fir Mountain	2020	\$3,000,000	Townsend/G. White
NEO	Schoolcraft	2020	\$268,000	Townsend
COD	Mosier Crk	2020	\$4,500,000	Townsend/G. White
SWO	Gyda	2019	\$854,000	Miller
DFPA	Days Coffee	2019	\$830,000	Turchetto/Jackson
SWO	Medco B	2019	\$410,000	Chuck Miller
NCA	Santiam Park	2019	\$233,838	Bill Mahr
KL	Watson Crk	2018	\$1,200,000	Hitselberger/Sakrada (USFS)
COD	Memaloose	2018	\$225,000	Townsend/G. White
SWO	Hugo	2018	\$705,000	Miller
KL	Ana	2017	\$182,000	Miller/Suba
COD	Grizzly	2017	\$509,000	Otto/Dayton/White
SWO	Cleveland Ridge	2016	\$3,000,000	Miller
NCA	Niagara	2015	\$375,000	Hitselberger/Neil Miller
DFPA	Stouts	2015	\$38,000,000	Boggs / Johnson
KL	Moccasin	2014	\$3,100,000	Carlsen/Townsend/Arson Patrol-Davis
Total	25			



Department of Forestry Geoboard

Incident Management Team Long-Term Planning Recommendation

Background

An adequate number of qualified, staffed and supported Incident Management Teams (IMTs) is critical to ODF's success. While historically, ODF has staffed three IMTs, the ability to fully staff and support three IMTs has been a challenge in recent years. The increasing complexity of fire seasons has strained ODF's ability to respond to and support large fires burning on or threatening ODF protected lands as both the number and length of ODF IMT assignments have increased.

In response to this challenge, the Protection Division tasked the Geoboard with assessing IMT models and provide a recommendation to best meet ODF's fire suppression mission during large fire incidents into the future.

Methodology

The Geoboard outreached to ODF staff, private landowners, state and federal partners, as well as other states. Each outreach experience provided valuable insights, helping to inform the final report and plan for ODF's possible IMT structures in the future.

Considering ODF drawdown capacity, training needs, and incentives for IMT membership, the Geoboard established success criteria to gauge a variety of possible opportunities, challenges and strategies for implementation.

Agency leadership supports the Geoboard's recommendation, and together at IMT 2020 training will begin implementation strategies to ensure ODF IMT success and support into the future.

Recommendation

The Geoboard recommendation combines ODF's current IMT model with a partial integration of personnel from other agency partners. ODF IMTs will continue under current ODF policies and procedures and remain under ODF management.

- Number & Type of Teams: 3 fully staffed Type 1 Teams (50-55 people)
- Composition:
 - Heavy ODF participation throughout each team with 15-20% from other agency partners.
 - o Command and General Staff nearly all ODF personnel, with Deputy IC position as possible exception.
 - o Operations predominately ODF personnel with a few from other fire agencies.
 - o All other agency personnel could fill ODF IMT positions in non-operations functions.
 - o ODF personnel able to participate on Interagency IMTs, as the situation and ODF's pool of qualified personnel allows.
 - Flexible and scalable team structure, depending upon the needs of the fire situation as well as the direction of the Agency Administrator.
 - A key component includes less reliance on the module concept by absorbing key positions most routinely mobilized into the ODF IMT roster.
 - Once an ODF IMT is deployed, most supplemental positions will be filled from these groups, in this priority order:
 - 1. The national system
 - 2. The ODF pool
 - 3. Other ODF teams



Department of Forestry Geoboard

Rationale The Geoboard rationale includes:

- ODF's IMTs are highly successful, understand the ODF mission and have the trust of landowners. Though there have been struggles in terms of staffing, there remains too many not fully explored options for improving staffing challenges to do away with ODF IMTs at this time.
- ODF Agency Administrators and private landowners trust and want ODF IMTs assigned to fires on their district or ownership.
- However, changes to ODF's current model are essential if ODF IMTs are to continue into the future. The Geoboard recommendation begins to lay out what some of those changes would need to be.
- Expanding ODF team rosters with a few employees from other agency partners, both traditional and non-traditional, would help with ODF IMT staffing issues and would also strengthen relationships between interagency partners, ODF Agency Administrators and private landowners. This could allow for more diverse IMT scenarios to become viable at some point in the future.
- Increasing each ODF IMTs staffing to a more realistic level, doing away with module 2, and relying more heavily on the national system for additional overhead will create more opportunities for IMT members and put less of a strain on other ODF Division work.
- The improved and increased focus on training will help ensure that we have the right numbers of employees trained for the right IMT positions, allowing us to at a point in the future to reduce the number of positions where we have critical shortages.

Northwest Interagency Incident Management Team #2 2020 Roster

Team	Count	IMT CONFIG	SECTION	POSITION	Last	First	MI	Agency	Dispatch Center
PNW2	1	S-Req, L-Req	Command	Incident Commander Type 1	Allen	Robert	F	USFS	WA-CWC
PNW2	2	S-Req, L-Req	Command	Deputy Incident Commander Type 1	Schulte	Dana	С	USFS	WA-CWC
PNW2	3	S-Req, L-Req	Command	Safety Officer Type 1	Gregor	Floyd	K	USFS	OR-LFC
PNW2	3	S-Req, L-Req	Command	Liaison Officer	Robanske	Dwight		USFS	OR-BMC
PNW2	4	S-Req, L-Req	Command	Public Information Officer Type 1	Saarloos	Sarah		USFS	AK-CGFC
PNW2	5	S-Req, L-Req	Finance	Finance Section Chief Type 1	Morris-Titus	Mariah		USFS	WA-CWC
PNW2	6	S-Req, L-Req	Logistics	Logistics Section Chief Type 1	Faulise	Joe		State	AK-TASC
PNW2	7	S-Req, L-Req	Operations	Operations Section Chief Type 1	Cannon	Kyle		USFS	OR-CWC
PNW2	8	S-Req, L-Req	Operations	Operations Section Chief Type 1	Shullanberger	Barry		USFS	OR-LFC
PNW2	9	S-Req, L-Req	Operations	Air Operations Branch Director	Mizikowski	Steve		BLM	OR-RICC
PNW2	10	S-Req, L-Req	Operations	Operations Branch Director	Stalnacker	Jay		CO-LRX	CO-FTC
PNW2	10	S-Req, L-Req	Operations	Operations Branch Director	Lewis	Brandon		BLM	CO-MTC
PNW2	11	S-Req, L-Req	Command	Safety Officer Type 1	Livingston	Laura		USFS	OR-BMC
PNW2	12	S-Req, L-Req	Planning	Planning Section Chief Type 1	Hallmark	Brenda		USFS	OR-COC
PNW2	12	S-Req, L-Req	Finance	Cost Unit Leader	Graham	Christy		USFS	WA-NEC
PNW2	13	S-Req, L-Req	Planning	GIS Technical Specialist	Cibicki	Michael		USFS	WA-CWC
PNW2	14	S-Req, L-Req	Planning	Computer Technical Specialist	Grace	James		USFS	OR-COC
PNW2	15	S-Opt, L-Req	Command	Public Information Officer Type 1	Casey	Kale		CO-FAIX	CO-PBC
PNW2	16	S-Opt, L-Req	Command	Liaison Officer	Thyne	David		NPS	CA-MNFC
PNW2	17	S-Opt, L-Req	Command	Human Resource Specialist	Souders	Stewart	R	WA DNR	WA-WAC
PNW2	18	S-Opt, L-Req	Finance	Time Unit Leader	Bannon	Amy		BLM	OR-COC
PNW2	19	S-Opt, L-Req	Finance	Security Manager	Wilcox	Joseph		BLM	OR-COC
PNW2	20	S-Opt, L-Req	Logistics	Facilities Unit Leader	Bird	Steven		BLM	AZ-PDC
PNW2	21	S-Opt, L-Req	Logistics	Supply Unit Leader	Streissguth	Steve		WA-CKAN	WA-PCC
PNW2	22	S-Opt, L-Req	Logistics	Food Unit Leader	Martin	Jenny		BLM	OR-COC
PNW2	23	S-Opt, L-Req	Logistics	Communications Unit Leader	Berman	Jason		WA-THUN	WA-SPC
PNW2	24	S-Opt, L-Req	Logistics	Medical Unit Leader	O brien	David		WA-CKAN	WA-PCC
PNW2	25	S-Opt, L-Req	Logistics	Ground Support Unit Leader	Velez	Carlos		USFS	OR-EIC
PNW2	26	S-Opt, L-Req	Logistics	Ordering Manager	Wolt	Michael		USFS	WA-CWC
PNW2	27	S-Opt, L-Req	Logistics	Com Tech or Incident Com Mgr	Lovato	Jay		State	WA-SPC
PNW2	28	S-Opt, L-Req	Operations	Division Supervisor	Hunt	James		USFS	OR-EIC
PNW2	29	S-Opt, L-Req	Operations	Division Supervisor	McClave	Amy		USFS	GA-GIC
PNW2	29	S-Opt, L-Req	Planning	Computer Technical Specialist	Tsai	Chaochung		USFS	OR-NWC
PNW2	30	S-Opt, L-Req	Operations	Air Support Group Supervisor	Hass	Ted		BLM	OR-RVC
PNW2	31	S-Opt, L-Req	Planning	Resource Unit Leader	Shirley	Anne		BLM	OR-RICC
PNW2	32	S-Opt, L-Req	Planning	Situation Unit Leader	Ainslie	Stacy		USFS	OR-RICC

Northwest Interagency Incident Management Team #2 2020 Roster

PNW2	33	S-Opt, L-Req	Planning	Fire Behavior Analyst	Stinchfield	Andrew	USFS	OR-BMC
PNW2	34	S-Opt, L-Disc	Logistics	Equipment Manager	Howard	Michael	USFS	OR-EIC
PNW2	35	S-Opt, L-Disc	Finance	Compensation/Claims Unit Leader	McAloon	Jessica	USFS	WA-PSC
PNW2	36	S-Opt, L-Disc	Finance	Personnel Time Recorder	Goddard	Eric	USFS	WA-NEC
PNW2	37	S-Opt, L-Disc	Finance	Equipment Time Recorder	Carrillo II	Luis	USFS	NM-SWC
PNW2	38	S-Opt, L-Disc	Operations	Operation Section Chief Type 1	Bray	Reggie	USFS	MO-MOC
PNW2	39	S-Opt, L-Disc	Finance	Incident Contract Project Inspector	Simler	Doug	USFS	OR-BMC
PNW2	40	S-Opt, L-Disc	Logistics	Base Camp Manager	Piper	Cliff	USFS	CA-RICC
PNW2	41	S-Opt, L-Disc	Operations	Operations Section Chief Type 1	Szulc	John	BIA	OR-NWC
PNW2	41	S-Opt, L-Disc	Planning	Situation Unit Leader	Danison	Cameron	USFS	OR-COC
PNW2	42	S-Opt, L-Disc	Planning	GIS Technical Specialist	Hruska	Jeremy	BLM	OR-EIC
PNW2	43	S-Opt, L-Disc	Planning	Documentation Unit Leader	Knapp	Paula	WA-CKAN	WA-PCC
PNW2	44	S-Opt, L-Disc	Planning	Demob Unit Leader	Wells	Scott	USFS	OR-EIC
PNW2	45	S-Opt, L-Disc	Planning	Status Check-In Recorder	Bramwell	Brenda	WA-KIGN	WA-SPC
PNW2	46	S-Req, L-Req	Logistics	IMT Trainee 1 LSC1	Swagger	Nicholas	USFS	OR-COC
PNW2	47	S-Req, L-Req	Finance	IMT Trainee 2 FSC1	Vincent	Susan	BLM	AK-YTDC
PNW2	48	S-Req, L-Req	Command	IMT Trainee 3 PIO1	Berger	Jennifer	USFS	AK-TNFC
PNW2	49	S-Req, L-Req	Command	IMT Trainee 4 SOF	Brown	Marshall	USFS	WA-CWC
PNW2	50	S-Req, L-Req	Planning	IMT Trainee 5 PSC	Kennedy	Elizabeth	USFS	WA-CCC
PNW2	51	S-Req, L-Req	Command	IMT Trainee 6 Liaision	Reynolds	Terry	USFS	OR-BMC
	52	L-Req		GACC Trainee 1				
	53	L-Req		GACC Trainee 2				
	54	L-Req		GACC Trainee 3				
	55	L-Req		GACC Trainee 4				
	56	L-Req		GACC Trainee 5				
	57	L-Req		GACC Trainee 6				
	58	L-Req		GACC Trainee 7				
	59	L-Req		GACC Trainee 8				
<u> </u>	٠		-	D : 1 ::: (Cl : (: ::	-		•	

Short-Required S-Req Required positions for Short configuration

Short-Optional S-Opt Could fill one of 6 discretionary slots for Short configuration

Long-Required L-Req Required positions for Long configuration

Long-Discretiona L-Disc Will fill the 11 discretionary slots for Long configuration

IMT Trainee 6 discretionary IMT Trainee slots per assignment, Short or Long configuration

GACC Trainee 8 discretionary GACC Trainee slots for Long configuration

Fire Season 20 Severity Program Fiscal Report

As of Date: 12/28/2020

						Estimated Expense/Re					covery	
Location	Resource	Contract Start	Contract End		Severity Obligation		al Estimated enditures to Date		Estimated Recovery	N	et Severity benditure to Date	
Exclusive Use	Contracted - Aviation			<u> </u>	<u> </u>				•			
Medford	LAT - T-60	07/20/20	10/02/20	\$	1,296,715	\$	1,724,932	\$	618,558	\$	1,106,374	
La Grande	Detection - 018	07/13/20	09/25/20	\$	71,723	\$	124,159	\$	25,920	\$	98,239	
Klamath Falls	Detection - 6ZC	07/08/20	09/20/20	\$	95,557	\$	80,268	\$	-	\$	80,268	
Pendleton	Type 2 - 3NP	07/13/20	09/25/20	\$	413,813	\$	465,506	\$	263,094	\$	202,412	
Klamath Falls	Type 2 - 8AH	07/08/20	09/20/20	\$	459,772	\$	394,066	\$	338,482	\$	55,585	
John Day	Type 2 - 8CC/3NP	07/11/20	09/23/20	\$	472,133	\$	579,689	\$	264,582	\$	315,107	
Grants Pass	Type 2 - 4MM / 5MM	07/06/20	09/18/20	\$	442,732	\$	570,068	\$	225,158	\$	344,911	
Myrtle Creek	Type 2 - 480	07/13/20	09/25/20	\$	419,213	\$	529,671	\$	274,378	\$	255,293	
Fossil	Type 2 - 9KB	07/08/20	09/20/20	\$	496,132	\$	588,713	\$	318,214	\$	270,500	
Roseburg	Type 2 - 30G/0NH	07/20/20	10/02/20	\$	474,773	\$	489,657	\$	319,493	\$	170,164	
John Day	Type 3 - 4AS	07/02/20	09/15/20	\$	322,132	\$	499,501	\$	163,177	\$	336,324	
Prineville	SEAT - T-827	07/02/20	09/14/20	\$	259,317	\$	658,413	\$	327,576	\$	330,837	
Prineville	SEAT - T-804	07/02/20	09/14/20	\$	221,967	\$	588,566	\$	313,835	\$	274,731	
John Day	SEAT - T-860	07/02/20	09/20/20	\$	261,907	\$	474,909	\$	175,713	\$	299,196	
La Grande	SEAT - T-869	07/06/20	09/27/20	mini	239,355	\$	413,372		188,484		224,888	
				\$				\$		\$		
La Grande	SEAT - T-870	07/15/20	09/27/20 Subtotals	\$	215,355	\$	373,776	\$	174,233	\$	199,543	
Hand Crawall	leliteels/Miee	Aviation	Subtotais	\$	6,162,595	\$	8,555,266	\$	3,990,895	\$	4,564,371	
Hand Crews/H		07/00/00	00/44/00		045.044	Ι φ	404.044	_		Φ.	404.044	
John Day	JD Helitack	07/02/20	09/14/20	\$	215,344	\$	161,311	l	1-	\$	161,311	
Grants Pass	Hand Crew Members	06/08/20	09/30/20	\$	180,837	\$	125,793		n/a	\$	125,793	
Salem	Pilot and Other Misc	05/01/20	10/31/20	\$	75,000	\$	126,013			\$	126,013	
-		ews/Helitacl	k Subtotals	\$	471,181	\$	413,118			\$	413,118	
Other Budgete												
Salem	Partenavia-100 Flight Hrs	07/14/20		\$	55,000	\$	55,220	\$	-	\$	55,220	
John Day	T-860 Night Ops			\$	82,500	\$	108,822	\$	3,122	\$	105,700	
NWOA	Area Discretionary			\$	100,000	\$	100,000	\$	-	\$	100,000	
SOA	Area Discretionary			\$	100,000	\$	100,000	\$	-	\$	100,000	
EOA	Area Discretionary			\$	100,000	\$	100,000	\$	-	\$	100,000	
				hania								
	Othe	r Resource	s Subtotal	\$	437,500	\$	464,042	\$	3,122	\$	460,920	
Call When Nee	eded (CWN) Resources - S	\$245,000 Bu	ıdget									
NWOA	Discretionary Overage		l			\$	80,774	Π		\$	80,774	
SOA	Discretionary Overage					\$	9,564	1	n/a	\$	9,564	
EOA	Discretionary Overage					\$	61,660	1		\$	61,660	
Minnesota	Type 3 - 19BH					\$	129,320	\$	39,562	\$	89,758	
Air Attack	Air Attack - 2ZZ					\$	67,709	\$	41,386	Ψ \$	26,323	
, iii Allauk	FLIR Personnel					\$	17,385	φ \$	+ 1,500	\$	17,385	
	I LIIV F CISUIIICI					Ψ	17,303	Φ	-	Ψ	17,305	
	CW	N Resource	e Subtotal	\$	245,000	\$	366,411	\$	80,948	\$	285,463	
	CVV	is nesource	S SUDIUIAI	<u>Ψ</u>	240,000	ĮΨ	300,411	ĮΨ	00,540	φ	200,403	

TOTALS <u>\$ 7,316,276</u> \$ 9,798,837 \$ 4,074,965 \$ 5,723,872 Less Estimated FEMA Prepo Recovery: \$ (780,824)

Less Estimated FEMA Prepo Recovery: \$ (780,824)

FS20 Net Estimated Severity Expenditure to Date: \$ 4,943,049

Notes:

Aircraft include Aircraft Manager wages and supply & services. Approved budget of \$7,182,090 was not inclusive of all personnel costs.

January 2021 FEMA Update

What's new:

- 16 new FMAG fires for 2020
- Most will likely be filed under the President's Disaster Declaration Public Assistance Grants rather than FMAG
- Recently turned in completed audits documents Akawana & Graham

FEMA \$ Recently Received:

• Grizzly and S. Valley - \$4.8m

Claims Finished:

• Recently submitted Eagle Creek, Milli, Pipeline, Cornet/Windy and Ramsey. Working on MP97 & Chetco Bar next for \$9.2 million in recovery

Outstanding:

• \$15.6 million total we're waiting on

2017 Strategic Investment Project Expenditures

Strategic Investment Fund Starting Balanc	e (OFLPF trans	fer c	on 6/27/17)				1,500,000.00
			SI Funds	Ex	penditures to		
Approved Full Funded Projects	Project #		Approved		Date	Pr	oject Balance
1) SWO Detection Cameras	441002-18	\$	121,000.00	\$	111,406.00		
		\$	(9,594.00)			\$	-
2) EOA Guard Stations							
a. Troy (Wallowa)	441003-18	\$	119,875.00	\$	119,875.00	\$	-
b. COD (Lapine)	441004-18	\$	115,375.00	\$	-	\$	115,375.00
3) Bandwidth Increase for Detection							
Cameras	441005-18	\$	16,000.00	\$	16,000.00	\$	-
4) Highway 30 Electronic Sign	441006-18	\$	75,000.00	\$	-	\$	75,000.00
		\$	(75,000.00)			\$	(75,000.00)
5) EOA Detection Cameras							
a. NEO District	441007-18	\$	120,000.00	\$	125,229.94	\$	(5,229.94)
b. COD District	441008-18	\$	120,000.00	\$	120,000.00	\$	-
c. KL District	441009-18	\$	120,000.00	\$	43,384.88	\$	76,615.12
d. WRFPA, reallocated and renamed to							
Mahogany Mtn. NEO	441010-18	\$	60,000.00	\$	2,420.00	\$	57,580.00
6) Aerial IR Technology	441012-18		\$692,344.00		\$663,275.31		\$29,068.69
TOTAL			\$1,475,000.00		1,201,591.13		\$273,408.87
			SI Funds	Ex	penditures to	_	
Approved 20% Challenge Projects	Project #		Approved		Date		oject Balance
1) WO Radio Communications	N/A	\$	30,000.00	\$	-	\$	30,000.00
		\$	(30,000.00)	\$	-	\$	(30,000.00)
2) South Cascade Fire Communications	441011-18	\$	25,000.00	\$	13,793.30	\$	11,206.70
TOTAL			\$25,000.00		13,793.30	\$	11,206.70

PROJECT TOTALS (based on expenditures)

\$1,500,000.00 \$ 1,215,384.43 \$ 284,615.57

FUND TOTAL (based on expenditures, 1.5 M minus project expenditures) \$ 284,615.57 UNENCUMBERED FUND TOTAL (1.5 M minus approved, active allocations) \$ -

updated 12/21/20 ... klw