



EFCC Weather Update



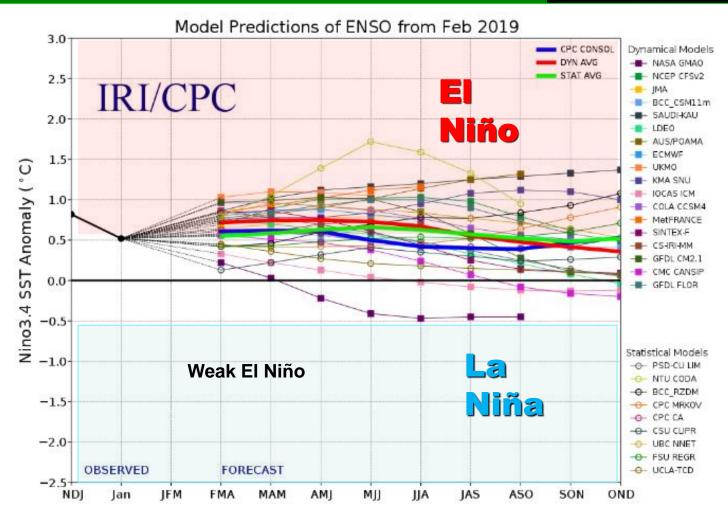


© 2004 OT Luong / terragalleria.com

#cr[a10128

El Niño/La Niña Conditions







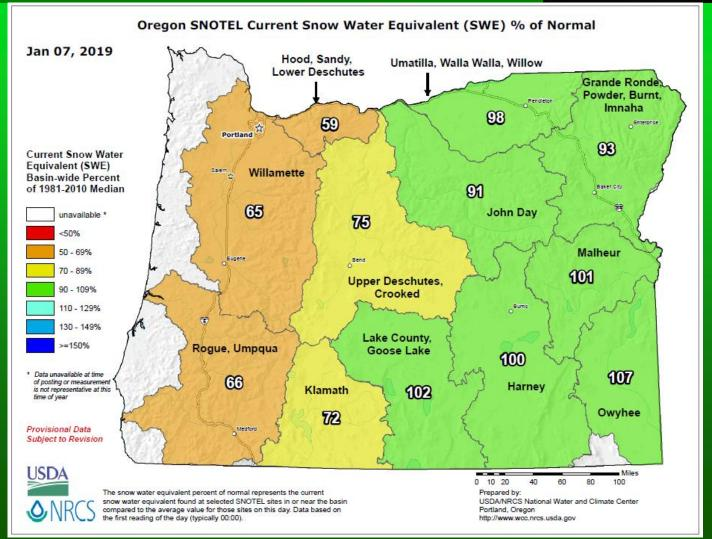
- Below normal snowpack
- Early snowmelt
- Long term drought
- Below normal June rainfall
- Dry July /August
- Dry lightning episodes (2-3 per summer)



- Below normal snowpack
- Early snowmelt
- Long term drought
- Below normal June rainfall
- Dry July /August
- Dry lightning episodes (2-3 per summer)

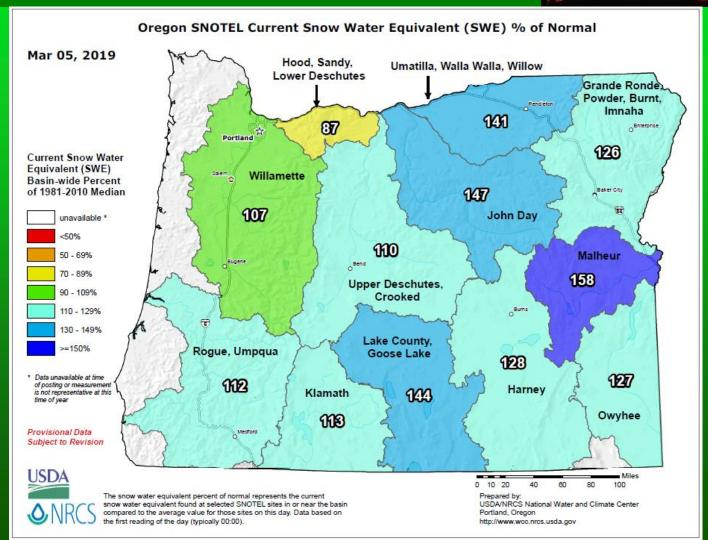
Snow Water Equivalent (Jan 2019)





Snow Water Equivalent (Mar 2019)



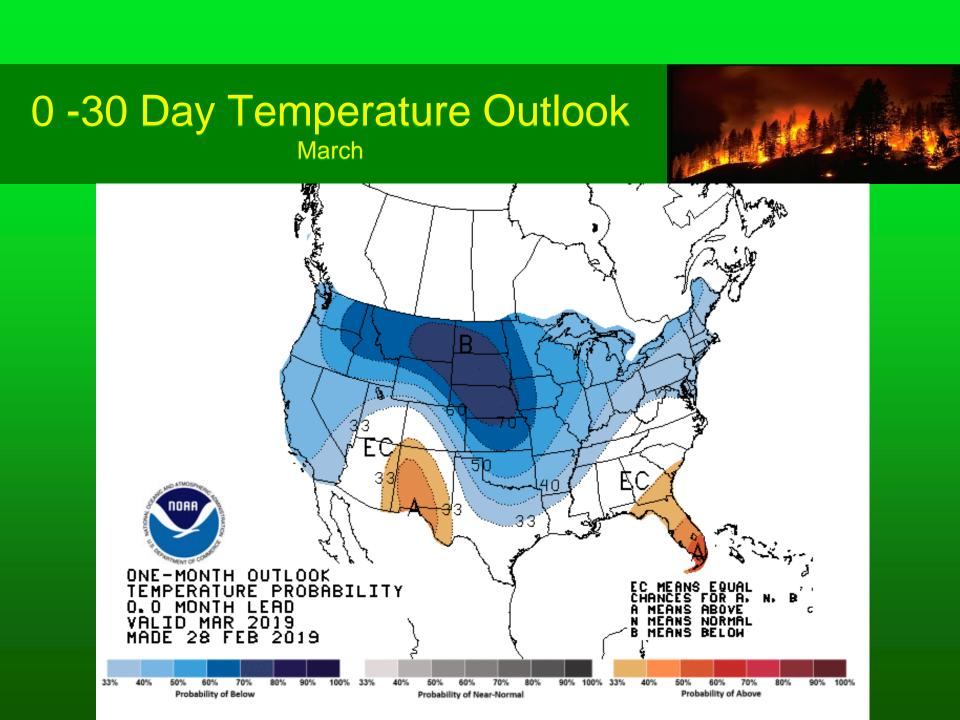


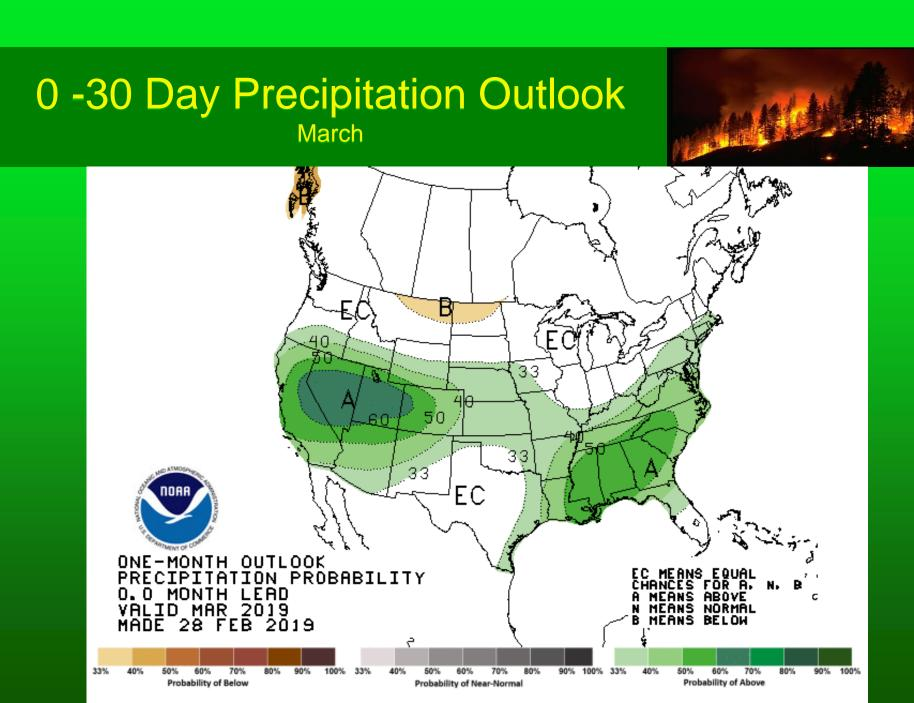


- Below normal snowpack No
- Early snowmelt
- Long term drought
- Below normal June rainfall
- Dry July /August
- Dry lightning episodes (2-3 per summer)



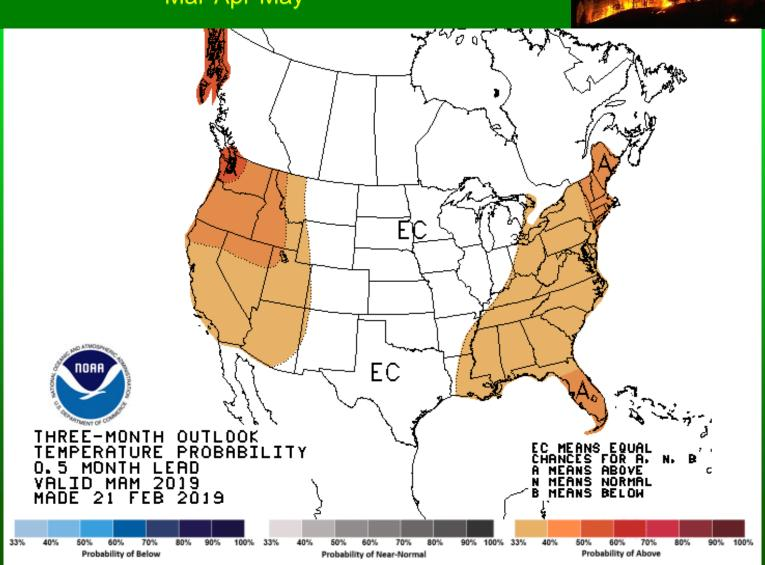
- Below normal snowpack No
- Early snowmelt
- Long term drought
- Below normal June rainfall
- Dry July /August
- Dry lightning episodes (2-3 per summer)



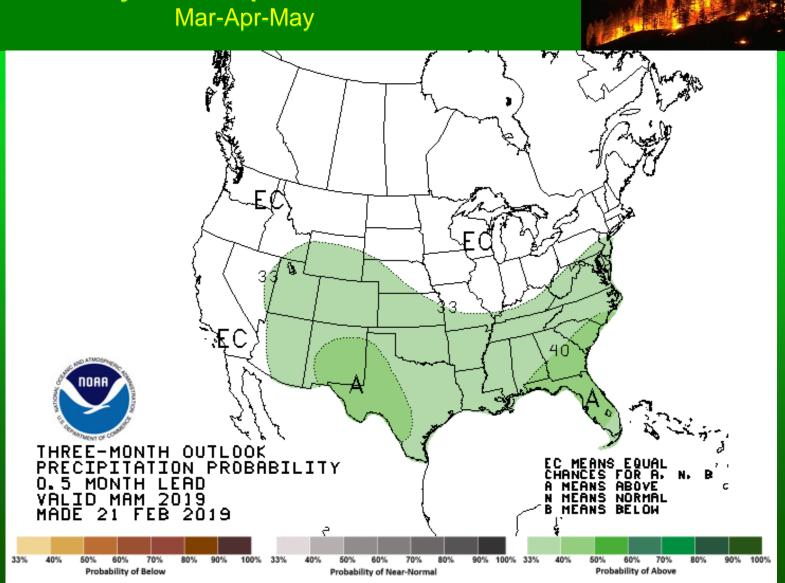


0 - 90 Day Temperature Outlook

Mar-Apr-May



0 - 90 Day Precipitation Outlook





- Below normal snowpack No
- Early snowmelt Possible but not likely
- Long term drought
- Below normal June rainfall
- Dry July /August
- Dry lightning episodes (2-3 per summer)



- Below normal snowpack No
- Early snowmelt Possible but not likely
- Long term drought
- Below normal June rainfall
- Dry July /August
- Dry lightning episodes (2-3 per summer)

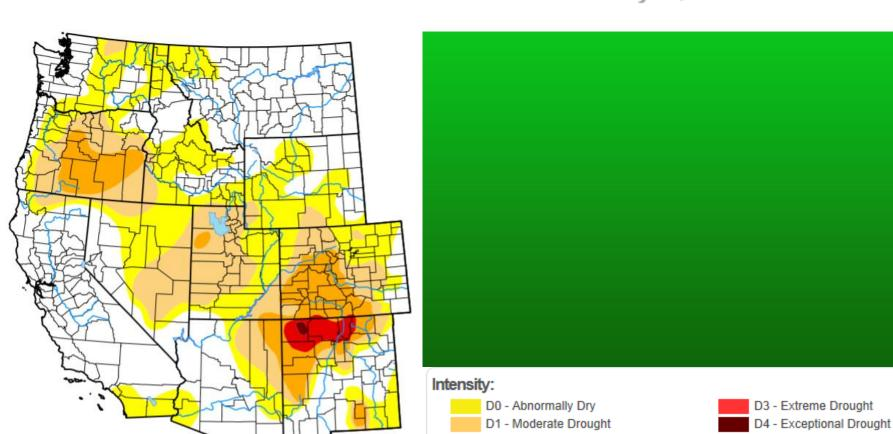
Drought Conditions (2019)



West

Map released: Thurs. February 28, 2019

Data valid: February 26, 2019 at 7 a.m. EST



D2 - Severe Drought



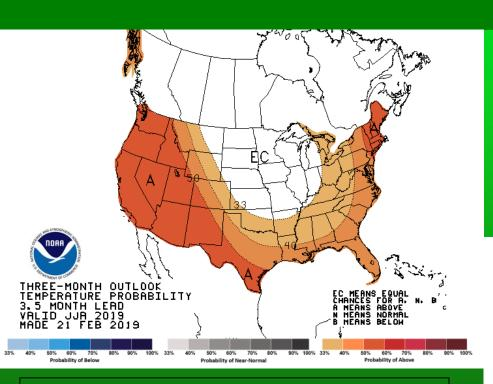
- Below normal snowpack No
- Early snowmelt Possible but not likely
- Long term drought Lean yes but not extreme
- Below normal June rainfall
- Dry July /August
- Dry lightning episodes (2-3 per summer)



- Below normal snowpack No
- Early snowmelt Possible but not likely
- Long term drought Lean yes but not extreme
- Below normal June rainfall
- Dry July /August
- Dry lightning episodes (2-3 per summer)

Summer Outlook





EC = Equal Chance of above or below average

A = Above Average

N = Normal

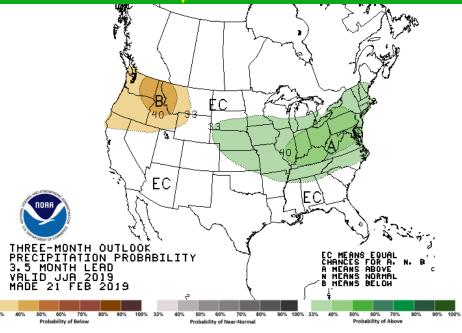
B = Below Average

33, 40, 50 = Probability of occurrence

June/July/August

Temperature

Precipitation





- Below normal snowpack No
- Early snowmelt Possible but not likely
- Long term drought Lean yes but not extreme
- Below normal June rainfall Possible
- Dry July /August Possible
- Dry lightning episodes (2-3 per summer)



- Below normal snowpack No
- Early snowmelt Possible but not likely
- Long term drought Lean yes but not extreme
- Below normal June rainfall Possible
- Dry July /August Possible
- Dry lightning episodes (2-3 per summer)



- Below normal snowpack No
- Early snowmelt Possible but not likely
- Long term drought Lean yes but not extreme
- Below normal June rainfall Possible
- Dry July /August Possible
- Dry lightning episodes (2-3 per summer) No Forecasting Techniques Available





Weak El Niño with little change



- Weak El Niño with little change
- Mixed signals with good snowpack but drought and potential warmer/dryer than normal temperature and precipitation



- Weak El Niño with little change
- Mixed signals with good snowpack but drought and potential warmer/dryer than normal temperature and precipitation
- Low confidence but hedging toward normal to above normal fire season











