

EFCC Weather Update

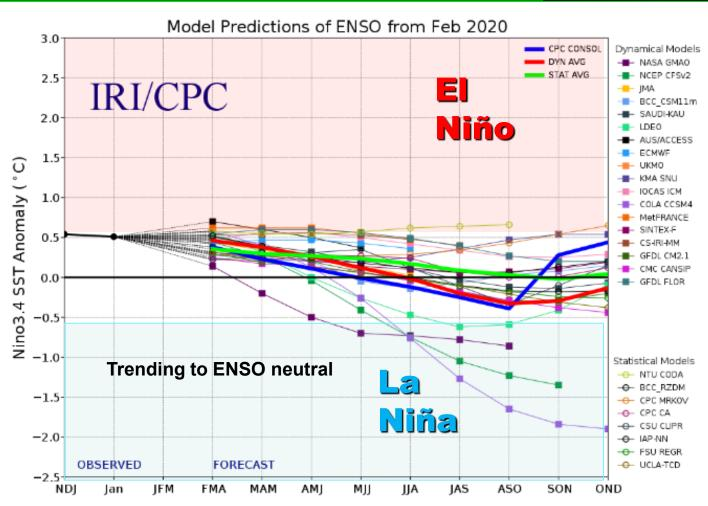




March 2020

El Niño/La Niña Conditions







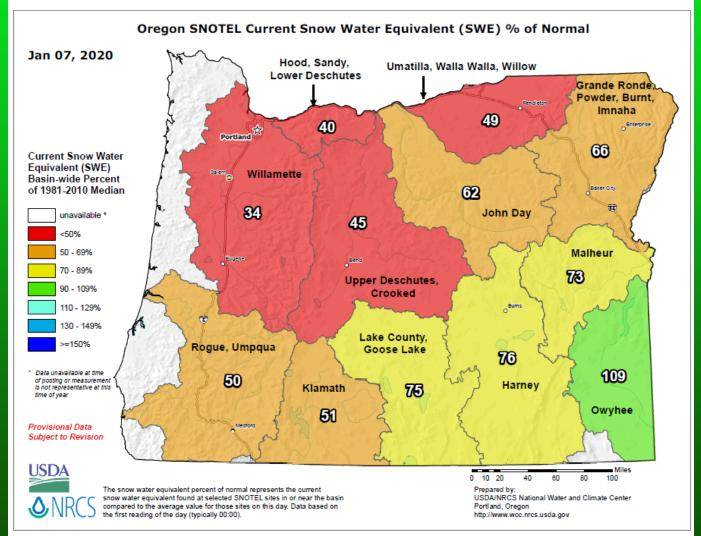
- Below normal snowpack
- Early snowmelt
- Long term drought
- Below normal June rainfall
- Dry July /August
- Dry lightning episodes (2-3 per summer)



- Below normal snowpack
- Early snowmelt
- Long term drought
- Below normal June rainfall
- Dry July /August
- Dry lightning episodes (2-3 per summer)

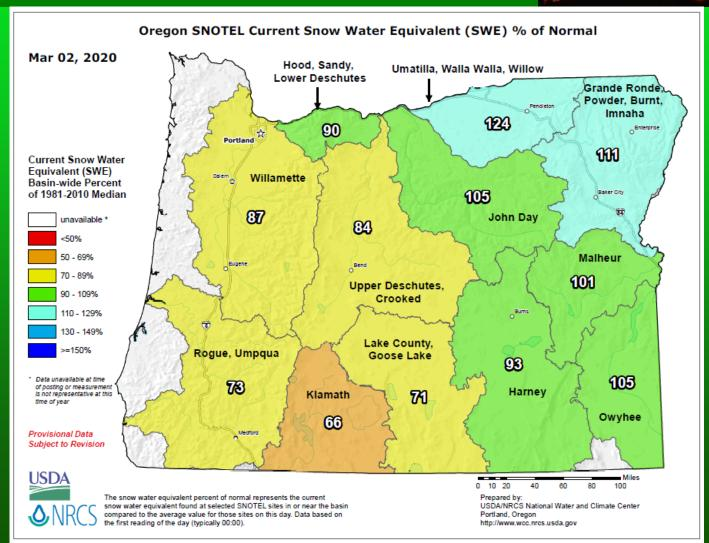
Snow Water Equivalent (Jan 2020)





Snow Water Equivalent (Mar 2020)





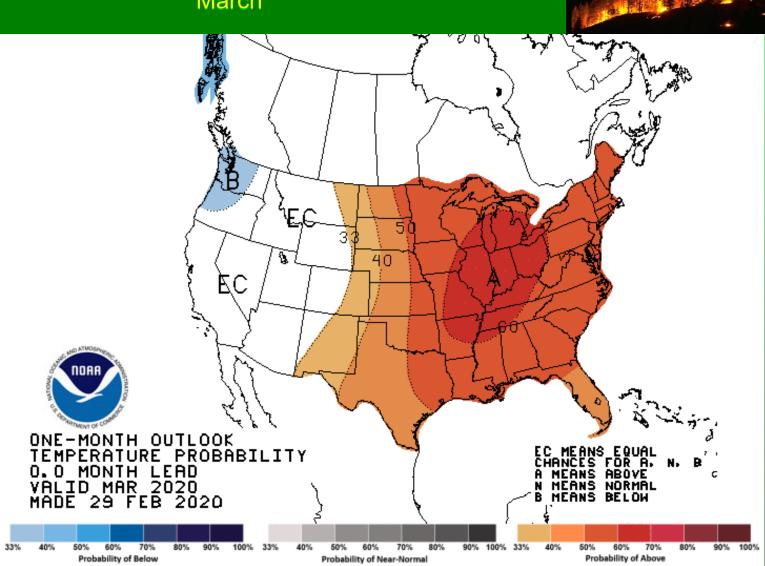


- Below normal snowpack No east, yes west
- Early snowmelt
- Long term drought
- Below normal June rainfall
- Dry July /August
- Dry lightning episodes (2-3 per summer)

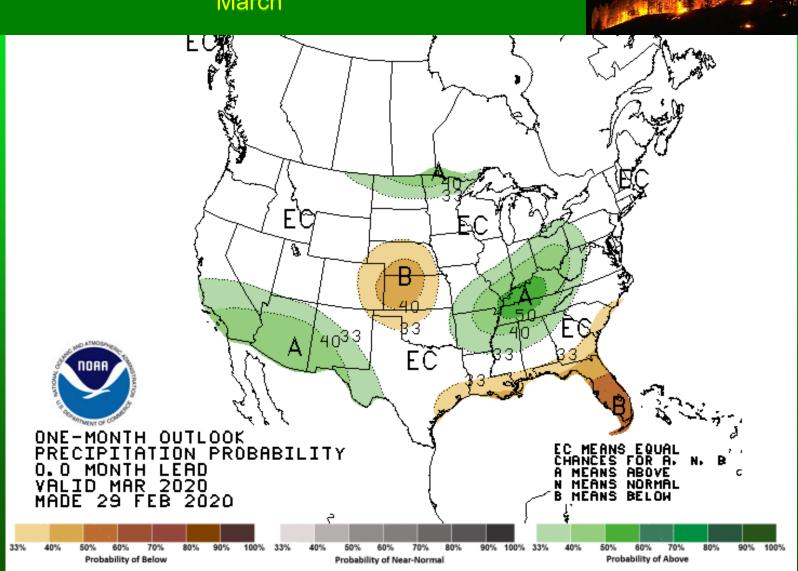


- Below normal snowpack No east, yes west
- Early snowmelt
- Long term drought
- Below normal June rainfall
- Dry July /August
- Dry lightning episodes (2-3 per summer)

0 -30 Day Temperature Outlook March

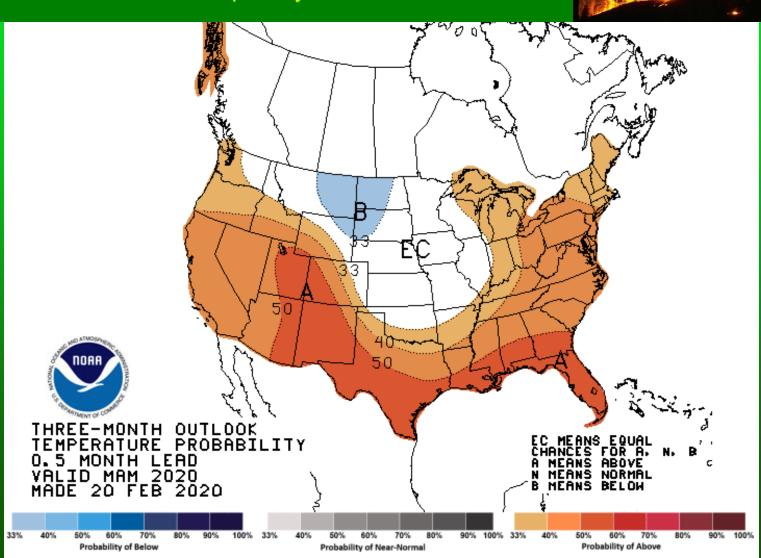


0 -30 Day Precipitation Outlook March



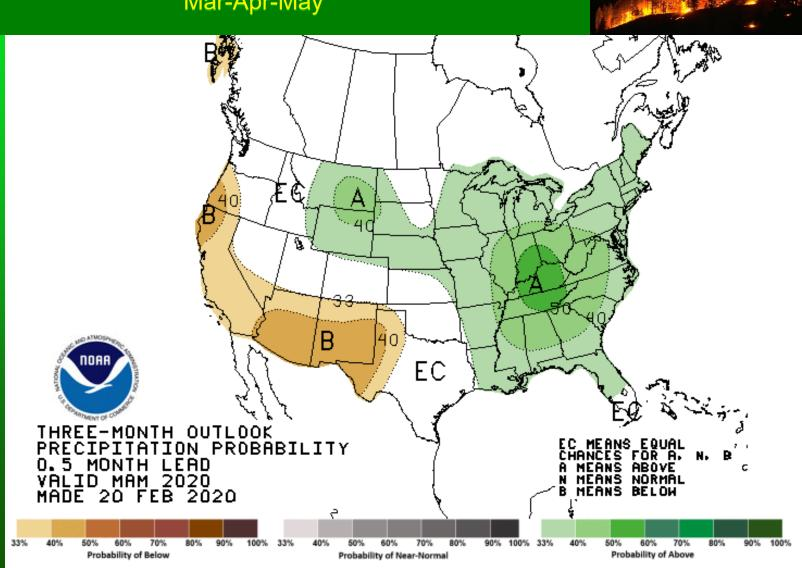
0 - 90 Day Temperature Outlook

Mar-Apr-May



0 - 90 Day Precipitation Outlook

Mar-Apr-May





- Below normal snowpack No east, yes west
- Early snowmelt Possible
- Long term drought
- Below normal June rainfall
- Dry July /August
- Dry lightning episodes (2-3 per summer)



- Below normal snowpack No east, yes west
- Early snowmelt Possible
- Long term drought
- Below normal June rainfall
- Dry July /August
- Dry lightning episodes (2-3 per summer)

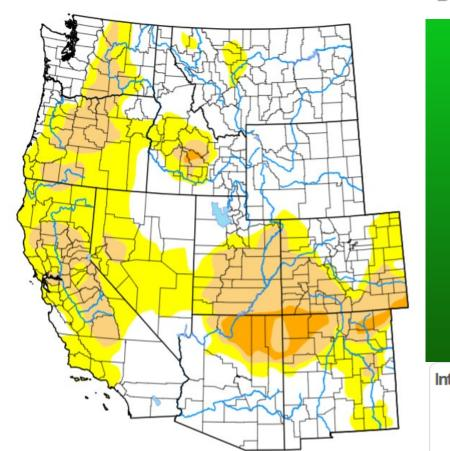
Drought Conditions (2020)



West

Map released: Thurs. February 27, 2020

Data valid: February 25, 2020 at 7 a.m. EST



Intensity:

D0 - Abnormally Dry

D1 - Moderate Drought

D2 - Severe Drought

D4 - Exceptional Drought

D3 - Extreme Drought



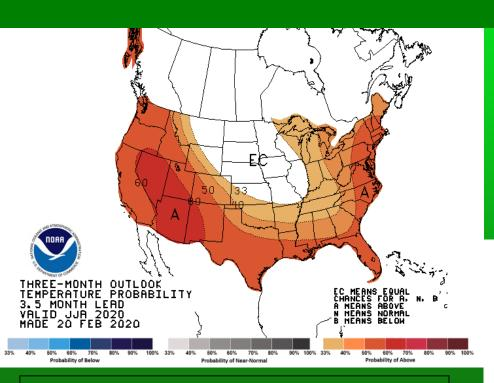
- Below normal snowpack No east, yes west
- Early snowmelt Possible
- Long term drought Modest possible to likely
- Below normal June rainfall
- Dry July /August
- Dry lightning episodes (2-3 per summer)



- Below normal snowpack No east, yes west
- Early snowmelt Possible
- Long term drought Modest possible to likely
- Below normal June rainfall
- Dry July /August
- Dry lightning episodes (2-3 per summer)

Summer Outlook





EC = Equal Chance of above or below average

A = Above Average

N = Normal

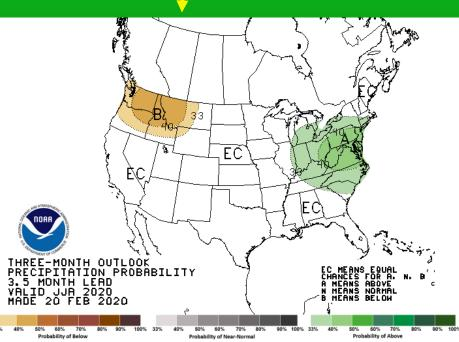
B = Below Average

33, 40, 50 = Probability of occurrence

June/July/August

Temperature

Precipitation





- Below normal snowpack No east, yes west
- Early snowmelt Possible
- Long term drought Modest possible to likely
- Below normal June rainfall Possible
- Dry July /August Possible
- Dry lightning episodes (2-3 per summer)



- Below normal snowpack No east, yes west
- Early snowmelt Possible
- Long term drought Modest possible to likely
- Below normal June rainfall Possible
- Dry July /August Possible
- Dry lightning episodes (2-3 per summer)



- Below normal snowpack No east, yes west
- Early snowmelt Possible
- Long term drought Modest possible to likely
- Below normal June rainfall Possible
- Dry July /August Possible
- Dry lightning episodes (2-3 per summer) No Forecasting Techniques Available





Weak El Niño shifting to neutral



- Weak El Niño shifting to neutral
- Signals are generally not clear but snowpack has improved.



- Weak El Niño shifting to neutral
- Signals are generally not clear but snowpack has improved.
- Lean toward normal to possibly above normal fire season











