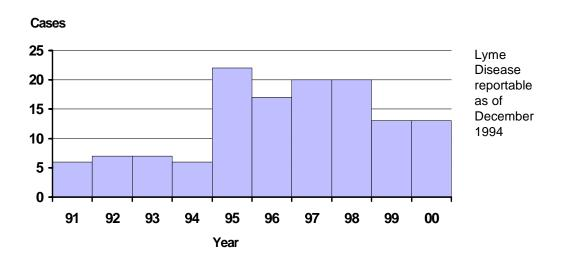
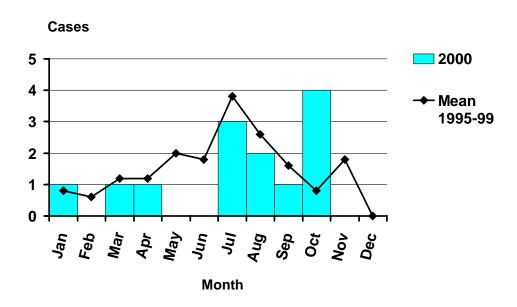
Lyme Disease by Year Oregon, 1991-2000

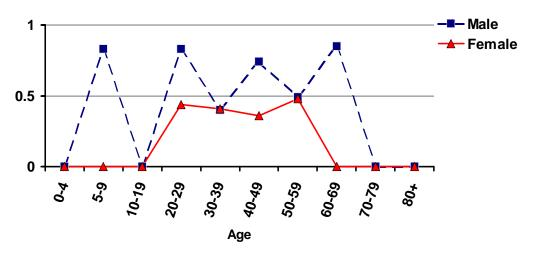


Lyme Disease by Onset Month Oregon, 2000

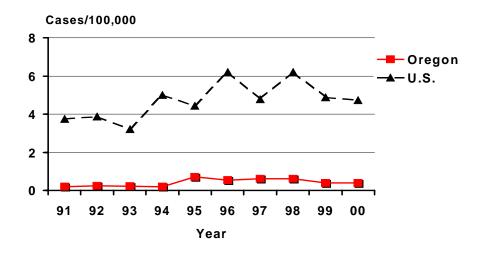


Incidence of Lyme Disease by Age and Sex Oregon, 2000

Cases/100,000



Oregon vs. Nationwide 1991-2000



Incidence of Lyme Disease by County Oregon, 2000

