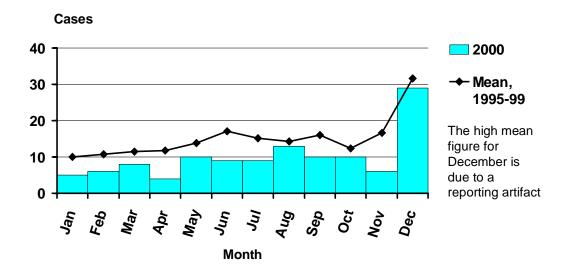


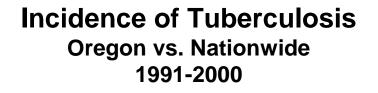
Tuberculosis by Onset Month Oregon, 2000

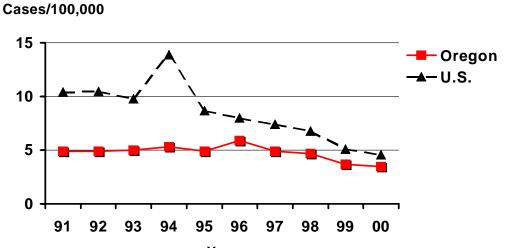


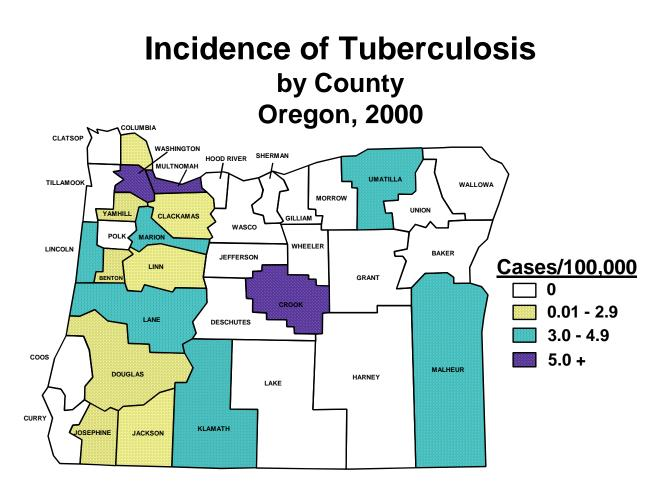
Cases/100,000

## Incidence of Tuberculosis by Age and Sex Oregon, 2000

12 Male Fem ale 8 n=123 4 0 40-49 60-6<u>9</u> <sup>30-39</sup> 50-59 10-19 20-29 70-79 5-9 80+ 0-4 Age







## Tuberculosis by Race/Ethnicity Oregon, 2000

