#### DELIVERING TRANSFORMATIONAL HEALTHCARE

REDEFINING THE PATIENT EXPERIENCE



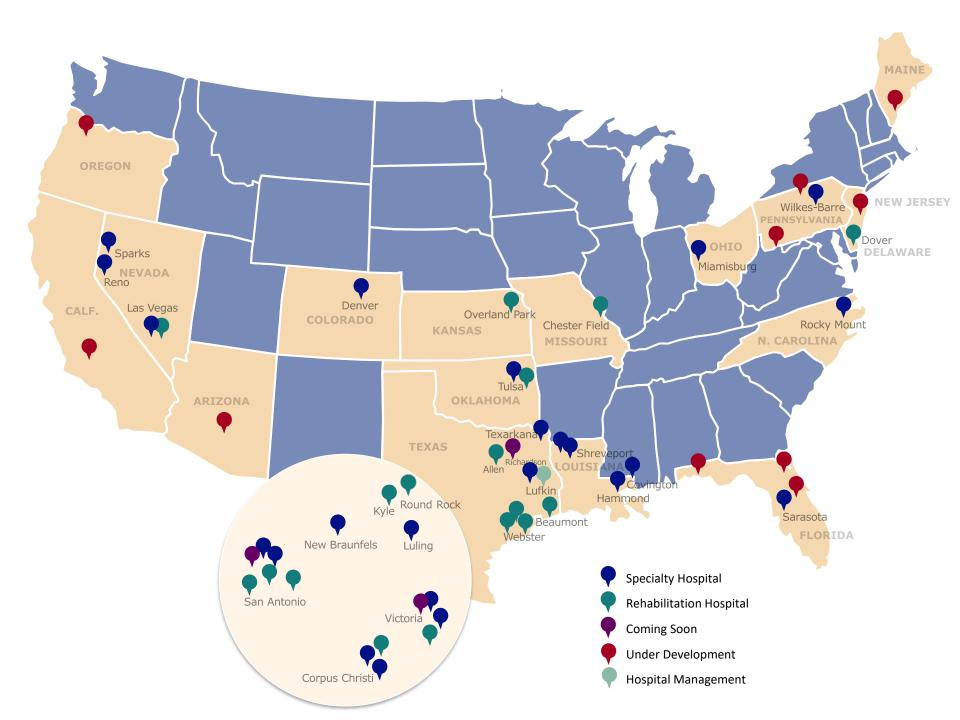
### PAM Rehabilitation Hospital of Portland

Open Hearing October 14, 2019



#### PAM Background

- Post Acute Medical (PAM) is focused on providing high-quality postacute care in both medical rehabilitation and long-term hospitals
- PAM owns and operates 41 hospitals and 22 outpatient clinics across the country
- CEO and executive team collectively possess over a century of experience and knowledge running successful LTACHs, start-up rehabilitation hospitals, and outpatient clinics
- Corporate headquarters in Enola, PA
- Over 8,000 employees across the United States





### Common Diagnoses\*

- Stroke
- Brain Injury
- Spinal Cord Injury
- Neurological Conditions
  - Parkinson's
  - Multiple Sclerosis

- Amputation
- Major Multiple Trauma
- Orthopedic

<sup>\*</sup>Medical condition requiring close medical supervision, 24/7 nursing, and ability to tolerate three hours of therapy a day (Physical, Occupational, and/or Speech therapy)

## Advantages of Our Rehabilitation POST ACUTE Programs Programs

- Commitment to best-in-market therapy technology
  - Hospital Design
    - Ceiling mounted hoist tracks to support patients anywhere in the therapy gym
  - Clinical Innovation
    - Exoskeleton, UE and LE robotics, integration of clinical technology
- Outdoor areas designed to accelerate outdoor functioning
- One-on-one therapy sessions, limited group therapy
- Entire staff, from administrators, to nurses, to therapists specifically trained for acute rehabilitation patients
  - Certified Rehabilitation Registered Nurses (CRRN)
  - Neurologic Clinical Specialists (NCS)
  - Orthopedic Clinical Specialists (OCS)
- Partner with local health care communities for optimal care coordination

  REDEFINING THE PATIENT EXPERIENCE

  5



#### **Clinical Innovation**

- Exoskeleton
- Upper ExtremityRobotics
- Virtual Reality
- Vital Stim





# Quality Data CY 2018



Source: eRehabData.com

#### Discharge Indicators:

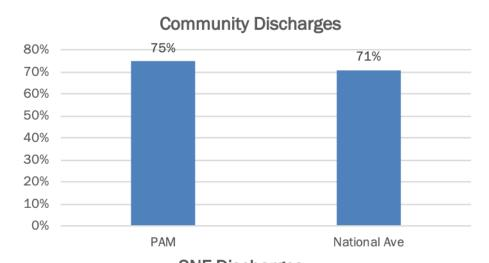


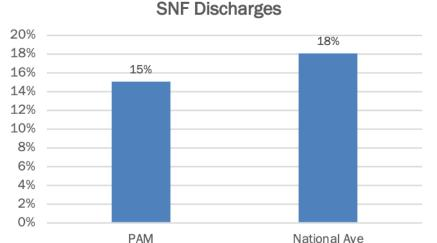
#### CY 2018

12%

10%

0%



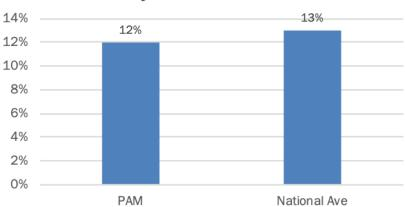


# Within Stay Acute Re-Admissions 10%

National Ave

#### 30-Day Acute Re-Admissions

PAM



**Source**: eRehabData.com & CMS QRP Data for 30 day re-admissions

REDEFINING THE PATIENT EXPERIENCE



#### IRH vs. SNF: Services

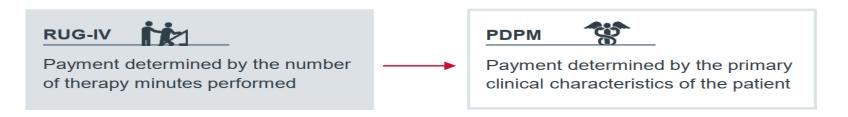
Required by Medicare	IRH/Unit	SNF
Close Medical Supervision by Rehab Trained Physician	YES	NO
24-Hour Rehabilitation Nursing	YES	NO
Patients must require hospital-level care	YES	NO
3 hours of intensive therapy per day; 5 days per week	YES	NO
Medical care & therapy provided by a physician-led multidisciplinary team	YES	NO
Discharge rate to community (MedPAC, 2015)	75%	38.8%
Readmission rate to acute (CMS,2016)	13.06%	23.5%



### **SNF Payment Changes**

#### Goodbye RUG-IV, hello Patient-Driven Payment Model

Beginning on October 1, 2019, Medicare will reimburse skilled nursing facilities (SNFs) under a new payment system: the Patient-Driven Payment Model (PDPM). This system departs from the current RUG-IV system<sup>1</sup> by changing the primary factor that influences reimbursement:



#### Payment components expand under PDPM

Reimbursement under RUG-IV is primarily dependent on two factors: therapy utilization and functional ability. By contrast, payment under PDPM is dependent on a patient's clinical characteristics across five categories. Each individual category has it's own base rate, which is then multiplied by a rate dependent on a patient's needs within that component.

REDEFINING THE PATIENT EXPERIENCE

Source: Advisory Board



## **SNF Staffing Changes Under PDPM**

Plan	ned	staff ad	ditions
IIMI	шьм	Juli uu	MILIOIIS

Planned staff removals

25% are adding nurses

**17%** are removing **OTs**<sup>2</sup>

22% are adding MDS coordinators

**14%** are removing **PTs**<sup>3</sup>

17% are adding SLPs<sup>1</sup>

8% are removing SLPs

Advisory Board

### POST ACUTE MEDICAL

#### **Proposed Service Area & Population Growth**

2017

404,070

37,868

52,490

783,119

26,102

590.323

107,940

2,001,913

2022

434,369

38,747

55,808

821,615

27,133

643,194

117,492

2,138,356

2027

465,783

39,581

59,222

858,518

28,128

697,715

127,688

2,276,634

2032

495,355

40,202

61,273

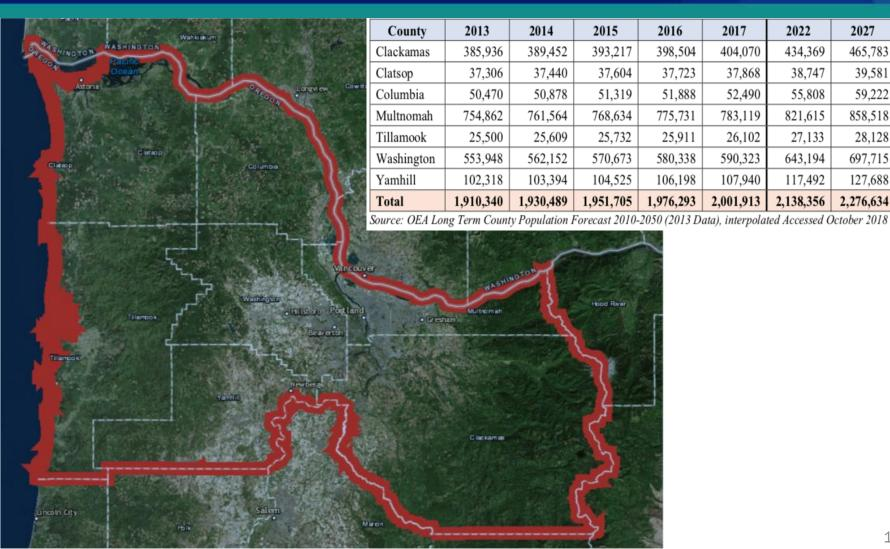
879,988

28,998

750,746

137,386

2,393,947



12



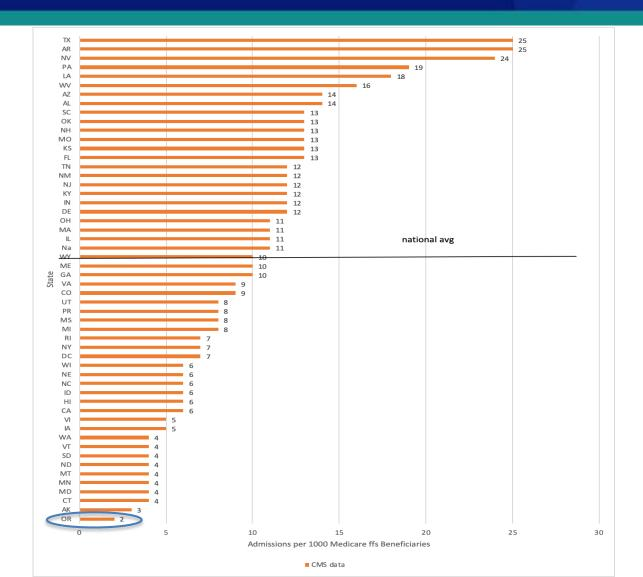
#### Acute Rehab Bed Ned: Seven County Service Area

Table F: Corrected Table 18. Calculating Oregon Bed Deficit, 2017, 2022, 2027, and 2032

	Description	2017	2022	2027	2032
a.	Service Area Population	2,241,784	2,394,576	2,549,422	2,694,843
b.	CIRF beds per 100K Population (OAR 333-645-0030(1))	7	7	7	7
C.	CIRF Beds Needed	157	168	178	189
d.	Existing CIRF Beds	57	57	57	57
e.	Bed Deficit (c - d)	100	111	121	132
f.	Number of PAM Squared at Portland Beds Proposed	0	50	50	50
	Remaining Bed Need (e-f)	100	61	71	82

## **IRH Utilization Rates:** Medicare FFS Beneficiaries





Source: CMS Public Use File



#### Why Tigard Triangle

- Proximity to major road and mass transit networks
- Easily accessible to likely referral sources
- Ease of development in an area prioritized for mixed use
- Desirable area for staff to live





PAM REHABILITATION HOSPITAL OF PORTLAND



#### WWW.POSTACUTEMEDICAL.COM

