

2023-25 Legislatively Adopted Budget

TABLE OF CONTENTS

Introduction	Certification			5
Legislative A		. D. and Minster		0
	Budget Report/Emergency	/ Board Minutes		6
Agency Sum	nmary			
0 ,		re		13
	Summary and Program Le	evel Budget Report BDV104		23
	•	•		
	-			
Revenue Su	mmary			
	Revenue Forecast			51
	Detail of Other and Federa	al Revenues		59
	Report on Revenue Detail	BPR012		60
Administration	on & Education Program			
	Program Organization Cha	art		62
	Program Narrative			64
	Detail of Other and Federa	al Revenues		86
	Report on Revenue Detail	BPR012		87
	Agency Request	Governor's Budget	✓ Legislatively Adopted	

107BF02

Law Enforcement Program			
Program Organization Cha	ırt		89
Program Narrative			91
Essential Packages Narrat	ive	9	98
Policy Option Packages Na	arratives	g	99
Essential and Policy Packa	age Fiscal Impact Summary BPR013	10	00
		10	
		10	
Boating Facilities Program			
	ırt	10	8(
Program Narrative		11	10
		11	
		1	
Detail of Other and Federa	l Revenues	12	22
		12	
Aquatic Invasive Species Prevention Pro	ogram		
		12	25
Essential Packages Narrat	ive		34
Essential and Policy Packa	age Fiscal Impact Summary BPR013	13	35
		13	
		14	
Special Reports			
	ort Key Performance Measures	14	42
•		16	
		16	
Agency Request	Governor's Budget	✓ Legislatively Adopted	

2023-25 107BF02

Report on Policy Package Priorities BSU004A	167
Report on Budget Support – Detail Revenues & Expenditures BDV103A	170
Report on Version/Column Comparison Report – Detail ANA100A	
Report on Package Comparison Report – Detail ANA101A	
Report on Position Budget Report PIC100	

CERTIFICATION

I hereby certify that the accompanying summary and detailed statements are true and correct to the best of my knowledge and belief and that the accuracy of all numerical information has been verified.

Oregon State Marine Board	435 Commercial St NE Suite 400 Salem, OR 97309			
AGENCY NAME	AGENCY ADDRESS			
Laura Turkson	Marine Board Chairperson			
SIGNATURE	TITLE			

Notice: Requests of agencies headed by a board or commission must be approved by official action of those bodies and signed by the board or commission chairperson. The requests of other agencies must be approved and signed by the agency director or administrator.

Agency Request

Governor's Budget

✓ Legislatively Adopted



2023-25 Legislatively Adopted Budget **Legislative Action**

Enrolled Senate Bill 5521

Introduced and printed pursuant to House Concurrent Resolution 23 (2023) (at the request of Oregon Department of Administrative Services)

CHAPTER	

AN ACT

Relating to the financial administration of the State Marine Board; and declaring an emergency.

Be It Enacted by the People of the State of Oregon:

SECTION 1. Notwithstanding any other law limiting expenditures, the following amounts are established for the biennium beginning July 1, 2023, as the maximum limits for payment of expenses from fees, moneys or other revenues, including Miscellaneous Receipts, but excluding lottery funds and federal funds, collected or received by the State Marine Board, for the following purposes:

- Administration and education... \$ 8,420,531
 Marine law enforcement....... \$ 12,038,695
 Facilities construction and
- maintenance......\$ 9,353,313
- (4) Aquatic invasive species \$ 1,735,797

<u>SECTION 2.</u> Notwithstanding any other law limiting expenditures, the following amounts are established for the biennium beginning July 1, 2023, as the maximum limits for payment of expenses from federal funds collected or received by the State Marine Board, for the following purposes:

(1) Administration and education... \$ 314,691
 (2) Marine law enforcement...... \$ 4,333,959
 (3) Facilities construction and maintenance..... \$ 2,325,698

SECTION 3. Notwithstanding any other law limiting expenditures, the amount of \$750,000 is established for the biennium beginning July 1, 2023, as the maximum limit for payment of expenses by the State Marine Board from American Rescue Plan Act Coronavirus State Fiscal Recovery Fund moneys received by the Oregon Department of Administrative Services and transferred to the State Marine Board for grants authorized under section 74, chapter 669, Oregon Laws 2021.

SECTION 4. This 2023 Act being necessary for the immediate preservation of the public peace, health and safety, an emergency is declared to exist, and this 2023 Act takes effect July 1, 2023.

Passed by Senate June 16, 2023	Received by Governor:
	, 2023
Lori L. Brocker, Secretary of Senate	Approved:
	, 2023
Rob Wagner, President of Senate	
Passed by House June 20, 2023	Tina Kotek, Governor
	Filed in Office of Secretary of State:
Dan Rayfield, Speaker of House	, 2023
	Secretary of State
Rob Wagner, President of Senate Passed by House June 20, 2023	Tina Kotek, Governor Filed in Office of Secretary of State:, 2023

Enrolled Senate Bill 5506

Introduced and printed pursuant to House Concurrent Resolution 23 (2023) (at the request of Oregon Department of Administrative Services)

CHAPTER	

AN ACT

Relating to state financial administration; creating new provisions; amending section 423, chapter 110, Oregon Laws 2022; repealing section 3, chapter ____, Oregon Laws 2023 (Enrolled Senate Bill 104), and sections 7, 8 and 10, chapter ____, Oregon Laws 2023 (Enrolled House Bill 3396); and declaring an emergency.

Be It Enacted by the People of the State of Oregon:

SECTION 1. In addition to and not in lieu of any other appropriation, there is appropriated to the Emergency Board, for the biennium beginning July 1, 2023, out of the General Fund, the amount of \$50,000,000, for the purposes for which the Emergency Board lawfully may allocate funds.

SECTION 2. (1) In addition to and not in lieu of any other appropriation, there is appropriated to the Emergency Board, for the biennium beginning July 1, 2023, out of the General Fund, the amount of \$330,000,000, to be allocated to state agencies for state employee compensation changes.

- (2) If any of the moneys appropriated by subsection (1) of this section are not allocated by the Emergency Board prior to December 1, 2024, the moneys remaining on that date become available for any purpose for which the Emergency Board lawfully may allocate funds.
- SECTION 3. (1) In addition to and not in lieu of any other appropriation, there is appropriated to the Emergency Board, for the biennium beginning July 1, 2023, out of the General Fund, the amount of \$120,000,000, to be allocated to state agencies for additional compensation changes to support state employee recruitment and retention.
- (2) If any of the moneys appropriated by subsection (1) of this section are not allocated by the Emergency Board prior to December 1, 2024, the moneys remaining on that date become available for any purpose for which the Emergency Board lawfully may allocate funds.
- SECTION 4. (1) In addition to and not in lieu of any other appropriation, there is appropriated to the Emergency Board, for the biennium beginning July 1, 2023, out of the General Fund, the amount of \$75,000,000, to be allocated to state agencies for compensation changes driven by collective bargaining for workers who are not state employees.
- (2) If any of the moneys appropriated by subsection (1) of this section are not allocated by the Emergency Board prior to December 1, 2024, the moneys remaining on that date become available for any purpose for which the Emergency Board lawfully may allocate funds.
- SECTION 5. (1) In addition to and not in lieu of any other appropriation, there is appropriated to the Emergency Board, for the biennium beginning July 1, 2023, out of the General Fund, the amount of \$50,000,000, to be allocated to the Oregon Health Authority and the

General Fund	SB 5516 1(2)	-262,710
Legislative Assembly:		·
Biennial General Fund		
General Fund	SB 5516 6	-35,197
Legislative Counsel		
Committee:		
General Program		
General Fund	SB 5516 11	-11,341
Legislative Fiscal		
Officer:		
Operating Expenses		
General Fund	SB 5516 14(1)	-1,644
Legislative Policy and		
Research Committee:		
Operating Expenses		
General Fund	SB 5516 15	-31,806
Legislative Revenue		
Officer:		
Operating Expenses		
General Fund	SB 5516 16	-123
Commission on Indian		
Services:		
Operating Expenses		
General Fund	SB 5516 17	-27,755

(8) NATURAL RESOURCES.

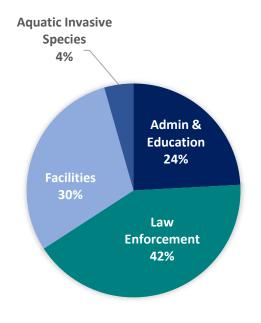
(2023 Oregon Laws Chapter/	\$
Agency/Program/Funds	Section	Adjustment
State Marine Board:		
Administration and		
Education		
Other funds	SB 5521 1(1)	-51,334
State Department of Energy	7:	,
Operations		
Other funds	HB 5016 2	-187,032
Federal funds	HB 5016 4	-682
State Department of		
Geology and Mineral		
Industries:		
Geologic Survey		
General Fund	SB 5510 1(1)	-152,404
Other funds	SB 5510 2(1)	-8,674
State Parks and Recreation		
Department:		
Debt Service		
General Fund	SB 5527 1	-479,980

	roof and the Humbolt	
	Elementary HVAC projects \$	2,250,000
(32)	Oasis Village to support	
	transitional housing in	
	Redmond \$	350,000
(33)		3,800,000
(34)	· ·	, ,
` ′	support Yaquina Hall\$	1,500,000
(35)		_,,,,
(00)	support the restoration of	
	the Bear-Sleds Ranger	
	District Compound\$	500,000
SEC		ssary for the immediate preservation of the public
		declared to exist, and this 2023 Act takes effect
	passage.	decided to exist, and mis 2020 feet takes effect
011 100 F	, assage.	
Passed h	by Senate June 25, 2023	Received by Governor:
L asscu k	y Schate Stile 20, 2020	received by deverior.
		, 202
		,
•	I ami I. Dunaltan Cannataur of Canata	Approved:
	Lori L. Brocker, Secretary of Senate	
		, 2025
•	D.1 W. D. 11 + 4.0	
	Rob Wagner, President of Senate	
		Tina Kotek, Governor
Passed b	by House June 25, 2023	,
		Filed in Office of Secretary of State:
		, 2025
	Dan Rayfield, Speaker of House	
		Secretary of State

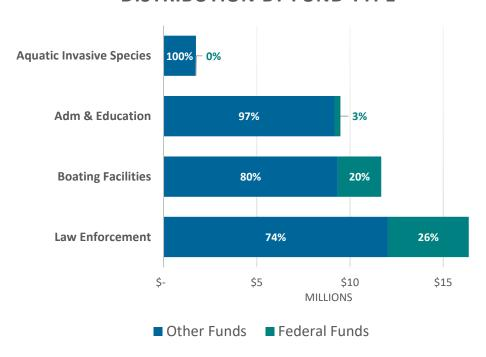


2023-25 Legislatively Adopted Budget **Agency Summary**

ALLOCATION BY PROGRAM

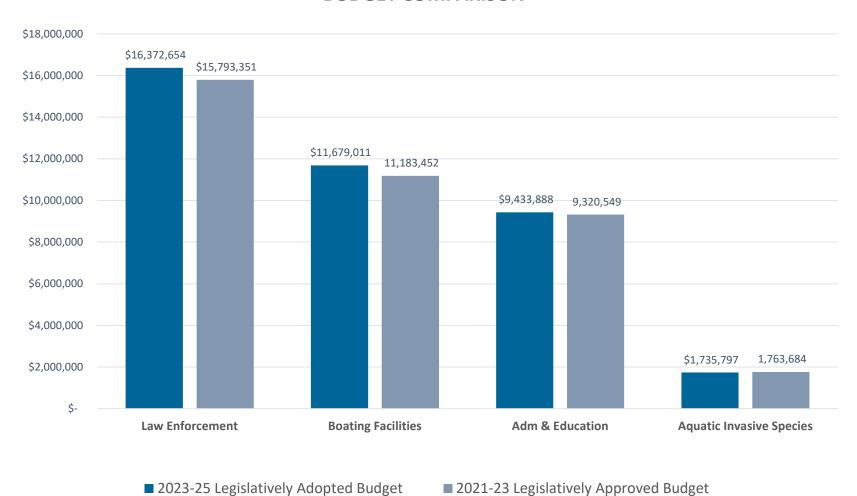


DISTRIBUTION BY FUND TYPE



Governor's Budget ✓ Legislatively Adopted Agency Request

BUDGET COMPARISON



Mission Statement

The Oregon State Marine Board serves the recreational boating public through education, enforcement, access, and environmental stewardship for a safe and enjoyable experience.

Vision Statement

Boaters benefit as The Marine Board navigates change and growth of waterway use.

Statutory Authority

ORS 830, Small Watercraft and OAR Chapter 250 ORS 704, Outfitters and Guides

Strategic Plan

The 2017-2022 Strategic Plan was implemented with the guidance of our external advisory teams made up of boaters. These advisory teams represent outdoor sportsman, cruising, watersports, and paddle sports.

During the 2017-2019 Biennium, the agency engaged Oregon State University to review our registration processes and help bring process improvement techniques into the organization. These efforts are ongoing as continuous process improvement is embedded within the organizational culture.

During 2022, the agency engaged boaters, other stakeholders, and agency staff in updating the strategic plan. This resulted in a better understanding of challenges the agency will face in the next decade and served as the basis for developing a plan to address those challenges.

In addition to the strategic plan, the Marine Board (OSMB) addresses continuous improvement through regular assessments of several indicators that are linked to agency key performance measures. The Marine Board monitors trends in boating accidents and boater deaths (KPM #4), the ratio of boating enforcement reports (KPM #1) to patrol hours (KPM #2), the ratio of matching funds to marine board funding (KPM #7) of grants, and overall customer satisfaction (KPM #10). The triennial boating survey and customer satisfaction survey are opportunities for boaters to offer input on the quality of services provided by OSMB.

Agency Programs

The Marine Board has four budgetary program structures in 2023-25: Administration and Education, Law Enforcement, Boating Facilities, and the Aquatic Invasive Species programs. Below describes these programs and their sub-sections.

The **Administration and Education** program area includes the Office of the Director, Titling and Registration, Boater Education, Business Services, and the Policy & Environmental sections.

The Director's Office is responsible for providing overall leadership and direction for the agency and is responsible for state boating law administration.

The Policy and Environmental section developments and coordinates rulemaking, advisory groups, and stakeholder engagements. The section develops waterway management plans and special studies and maintains liaison with other government units and interest groups. Environmental programs such as Clean Marina and abandoned and derelict boat removal activities fall within the Policy and Environmental section.

The Titling and Registration section is responsible for the major agency business activity of titling and registering approximately 158,570 recreational boats. This section also titles approximately 2,783 floating homes and boathouses. It prepares and processes approximately 70,000 annual boat registration renewal notices and provides support for online services. The Registration Section publishes annual boat registration data, provides annual reports to the U.S. Coast Guard, and generates monthly registration statistics and active boat records for the national Vessel Identification System (VIS).

The Business Services section provides agency-wide business functions including accounting, budgeting, procurement, federal grant administration, inventory control, and cash management. The section also provides support for all building facility management information technology and security within the agency. Business Services conducts the statutorily mandated triennial boating survey and fuel use survey. This section also manages external agency communication to assist boaters with knowledge of waterway obstructions, construction, marine events, clean marinas, ethanol free gasoline, boat ramps, and updates to boating regulations.

The Education section is responsible for implementing the statewide mandatory boater education program. It provides leadership and coordination for statewide water and boating safety through mandatory boater education campaigns and school programs. The Education section develops and distributes materials to promote safe boating including brochures, videos, and public service announcements, as well as providing grants to non-profits for boater safety training.

The Law Enforcement Program provides funding and training support for 32 county sheriffs' offices and the Oregon State Police to enforce boating laws and safe boating practices. This program promotes boating safety through the active management of contracts with county sheriffs' offices and the State Police to patrol Oregon's waterways and enforce relevant laws. This program provides funding and subject matter expertise for marine patrol boat purchasing, maintenance, and repair. The program provides relevant training to marine officers, gathers and analyzes law enforcement statistics, and participates in national programs to reduce accidents and fatalities.

The **Boating Facilities Program** provides grants and technical assistance for the maintenance and improvement of public recreational boating facilities statewide. Boating facilities grants are available to cities, counties, ports, park districts, state agencies, federal agencies, and Oregon's nine federally recognized Tribal governments. Boating facility grants can be used for the acquisition, development, and improvement of public boating access. The program administers federal grants available through Boating Infrastructure Grants and Clean Vessel Act programs. Private marinas can apply for grants to improve vessel waste collection facilities. Annual grants are also available to cities, counties, ports, park districts and state agencies to augment the maintenance of public boating access sites. Engineering, design, and project administration services, including

project planning and needs assessments, are part of this program. Program staff also provides technical assistance in acquiring environmental permits and review projects for impacts to navigation.

The **Aquatic Invasive Species Protection Program** became an independent budget structure during the 2011 Legislative session and is implemented under the Policy and Environmental Section. This program was created as a result of a law enacted by the 2009 Legislature with the intent of protecting the state from invasive species. This program manages the permitting process and education and outreach efforts which impact nonmotorized boaters, motorized boaters, and out of state visitors bringing their boats to recreate on Oregon waterways. Funding from the program is also provided to ODFW through an interagency agreement to perform roadside boat inspections for aquatic invasive species (AIS).

Environmental Factors and Trends Affecting Programs:

The Marine Board continues to see the popularity of water-based outdoor recreation increasing in Oregon while motorized boat registrations have declined. While the agency has diversified its revenue stream to include more money from non-motorized boaters, it still relies heavily on funding either directly or indirectly from motorized boating. The latest fuel usage survey was conducted in 2022 and was based on the 2021 boating season when the economy was doing well, gas prices were relatively low, so gas usage likely remained relatively stable. This survey establishes the fuel tax the agency receives for four years. Long term, the agencies reliance on fuel tax revenue will be difficult to replace with other revenue sources as boaters transition to electric and human powered boats. The impact of that will be more people on the water boating, with less money to fund enforcement, safety and access.

The growth in nonmotorized boating, particularly kayaking and stand-up paddleboarding, is bringing more users to the waterways, creating opportunities for more user conflict, particularly in urban, flatwater environments where different experiences are being sought by boaters. Increased needs for parking and restrooms combined with increased traffic on launch ramps and on the water are stressing the infrastructure capabilities and patrol resources at popular boating sites.

Adding to these challenges is the fact that newer motorboats tend to be larger and heavier and are used for increasingly diverse activities. Wake-sports, such as wake boarding and wake surfing, continue to grow in popularity. More users are competing to use the same waterways. This has resulted in conflicts between boaters and other waterway users, such as swimmers and waterfront property owners.

Additional on-water patrol, employing more fuel-efficient watercraft, new techniques for marine law enforcement, and a fine-tuned approach to training will be required to keep pace with new challenges resulting from congested waterways. The Marine Board provides the leadership necessary to facilitate high quality marine law enforcement statewide. Some of the biggest challenges facing this program are inflation due to increases in officer salary and benefits that outpace OSMB's ability to increase contract funding.

The demand for technical and financial assistance to help maintain, repair, and replace aging boating facilities continues to rise as local government revenues fall and budgets shrink. The Statewide Boating Access & Improvement Plan (2018-2023) lists \$225 million in desired projects identified by users and facility managers at 780 public boating access sites in Oregon. Restrictions on waterway development and wetlands issues can also complicate and delay the permitting of needed waterway access projects. Endangered Species Act (ESA) consultation requires longer lead times and more expense in complying with permit restrictions and conditions. Boating facilities designed by board engineers are continually refined to reflect permit conditions and environmental constraints to help speed up the permitting process. Construction is also implemented in a manner that protects the environment and makes boating sustainable; however, these projects generally come at a much higher cost as alternative materials, such as aluminum and high-density polyethylene, replace treated wood. Clean Vessel Act (CVA) projects directly enhance water quality where these facilities are installed. The agency will continue to play an important role in assisting local governments to comply with environmental restrictions that apply to boating facilities.

The agency will need to expand its in-house technical expertise and rely on outside sources of technical professional assistance to complete projects, using personal service contracts and other innovative means of accomplishing the agency mission without hiring additional staff.

Agency Initiatives

During the 2021-2023 biennium, the agency took significant steps to better serve all Oregon boaters. The agency engaged in updating facility designs to incorporate adaptive design and equipment to serve disabled boaters; engaged BIPOC and other underserved communities on education, facility siting and safety; and piloted Boating Safety Advocates to better connect with boaters on safety related issues.

Criteria for 2023-25 Budget Development

- a) Maintaining our current service level and limiting our spending to current resources.
- b) Addressing racial justice issues through action plans developed with the input of the communities we are engaging with.
- c) Through the Aquatic Invasive Species program, continue to educate boaters to prevent the introduction of aquatic nuisance species, specifically quagga and zebra mussels, which have spread to Nevada and California. Continue to work with partner agencies to implement strategies that prevent the spread.
- d) Through the Waterway Access program, increase waterway access to all of Oregon's waterways by supporting the acquisition of property, leases, or easements for the public to access waterways and construction and maintenance of boating access facilities. Support public bodies and non-profit entities to develop safety education courses and to purchase boating equipment to reduce barriers for underserved communities who wish to recreate on Oregon's waterways.
- e) Promote cleaner engine technology and proper boating etiquette and practices to encourage more sustainable boating.
- f) Continue implementation of the statewide mandatory boater education program. All operators of motorboats over 10 horsepower are required to carry a boater education card. Monitor boating accident and safety statistics for all boaters, including nonmotorized and boats with motors under 10 horsepower, to determine education and potential regulatory actions to improve waterway safety.

- g) Actively pursue Adopt-A-River partners for river segments lacking sponsors in partnership with SOLVE.
- h) Improve and enhance existing programs using dedicated other funds and federal fund revenues. Continue Clean Vessel Act (CVA) Grant programs and Boating Infrastructure Grant (BIG) federal aid programs. Provide financial incentives (grants) and education to reduce water pollution from marine toilets.
- i) Invest in staff training and information resource technology to take advantage of opportunities to better serve customers and business needs.
- j) Maintain and improve administration of boating programs, especially in vessel titling/registration. Maintain customer service at or above current service levels and avoid additional delays in document processing. Improve on-line renewal options for online transactions.
- K) Continue to improve performance through better supervision of law enforcement programs including contract monitoring, field visits and on-site audits. Support mandatory education program with marine enforcement personnel proctoring exams. Target reserve or special emphasis funds to be shifted to provide coverage in priority areas.
- Maintain staffing and support for public information and education programs, including the public school video program. Update school video programs; continue comprehensive public information campaign for boating safety.
- m) Continue to implement a life jacket wear campaign. Target deaths caused by failure to wear a life jacket as well as boating while intoxicated.
- n) Continue to create partnerships with marine dealers, manufacturers, trade groups and others to promote boating in Oregon.
- o) Continue engineering and technical assistance for construction projects to local governments and state agencies. Provide engineering for Fish and Wildlife boating projects under contract.

- p) Continue and improve partnerships with other agencies to effectively achieve program objectives in all areas of operation. Provide positive leadership, technical and financial assistance to local governments and other agencies in order to maximize program benefits.
- q) Utilize QRF and inmate products and services to meet program needs. The Board will continue to purchase facility grant signs and other appropriate products from Oregon Corrections Enterprises (OCE) that can be used to save money on facility grant projects.
- r) Maintain facility project supervision, including site inspections and liaison with sponsors. Provide enhanced levels of technical assistance for project permits and environmental protection on development projects.
- s) Seek to leverage outside sources of funding for safety programs, law enforcement, and facilities construction.
- t) Continue working on the implementation of the Clean Marina Program in cooperation with the Department of Land Conservation and Development (Coastal Zone Program), Department of Environmental Quality (Clean Water Act) and public and private marinas statewide.

State-Owned Buildings and Infrastructure

The Oregon State Marine Board does not own any facility. The agency's building is leased and most of the computing infrastructure belongs to the Department of Administrative Services (DAS)/Enterprise Information Services (ETS). Likewise, the registration system is managed through a subscription-based information technology arrangement.

Major Information Technology Projects/Initiatives

The budget does not consider any major investment in IT.

Marine Board, Oregon State Marine Board, Oregon State 2023-25 Biennium Leg. Adopted Budget Cross Reference Number: 25000-000-00-00-00000

Description	Positions	Full-Time Equivalent (FTE)	ALL FUNDS	General Fund	Lottery Funds	Other Funds	Federal Funds	Nonlimited Other Funds	Nonlimited Federal Funds
2021-23 Leg Adopted Budget	40	39.50	36,666,520	-		- 30,067,889	6,598,631	-	
2021-23 Emergency Boards	-	-	1,394,516	-		- 1,333,217	61,299	-	
2021-23 Leg Approved Budget	40	39.50	38,061,036	-		- 31,401,106	6,659,930	-	
2023-25 Base Budget Adjustments									
Net Cost of Position Actions									
Administrative Biennialized E-Board, Phase-Out	-	-	125,495	-		- 142,468	(16,973)	-	
Estimated Cost of Merit Increase			-	-			-	-	
Base Debt Service Adjustment			-	-			-	-	
Base Nonlimited Adjustment			-	-			-	-	
Capital Construction			-	-			-	-	
Subtotal 2023-25 Base Budget	40	39.50	38,186,531	-		- 31,543,574	6,642,957	-	
Essential Packages									
010 - Non-PICS Pers Svc/Vacancy Factor									
Vacancy Factor (Increase)/Decrease	-	-	(168,359)	-		- (168,359)	-	-	
Non-PICS Personal Service Increase/(Decrease)	-	-	(10,550)	-		- (11,329)	779	-	
Subtotal	-	-	(178,909)	-	,	- (179,688)	779	-	
020 - Phase In / Out Pgm & One-time Cost									
021 - Phase-in	-	-	200,000	-			200,000	-	
022 - Phase-out Pgm & One-time Costs	-	-	(1,112,580)	-		- (1,000,000)	(112,580)	-	
Subtotal	-	-	(912,580)	-		- (1,000,000)	87,420	-	
030 - Inflation & Price List Adjustments									
Cost of Goods & Services Increase/(Decrease)	-	-	1,021,267	-		- 778,075	243,192	-	
State Gov"t & Services Charges Increase/(Decrease	e)		132,324	-		- 132,324	-	-	

09/14/23 7:54 AM Page 1 of 20

BDV104 - Biennial Budget Summary BDV104

Marine Board, Oregon State Marine Board, Oregon State 2023-25 Biennium Leg. Adopted Budget Cross Reference Number: 25000-000-00-00-00000

Description	Positions	Full-Time Equivalent (FTE)	ALL FUNDS	General Fund	Lottery Funds	Other Funds	Federal Funds	Nonlimited Other Funds	Nonlimited Federal Funds
Subtotal	-	-	1,153,591	•		910,399	243,192	-	-
040 - Mandated Caseload									
040 - Mandated Caseload	-	-	-	-		-	-	-	-
050 - Fundshifts and Revenue Reductions									
050 - Fundshifts	-	-	-	-		-	-	-	-
060 - Technical Adjustments									
060 - Technical Adjustments	-	-	-	-		-	-	-	-
Subtotal: 2023-25 Current Service Level	40	39.50	38,248,633			31,274,285	6,974,348	-	-

Marine Board, Oregon State Marine Board, Oregon State 2023-25 Biennium Leg. Adopted Budget Cross Reference Number: 25000-000-00-00-00000

Description	Positions	Full-Time Equivalent (FTE)	ALL FUNDS	General Fund	Lottery Funds	Other Funds	Federal Funds	Nonlimited Other Funds	Nonlimited Federal Funds
Subtotal: 2023-25 Current Service Level	40	39.50	38,248,633	-		- 31,274,285	6,974,348	-	-
070 - Revenue Reductions/Shortfall									
070 - Revenue Shortfalls	-	-	-	-			-	-	-
Modified 2023-25 Current Service Level	40	39.50	38,248,633	-		- 31,274,285	6,974,348	-	-
080 - E-Boards									
081 - June 2022 Emergency Board	-	-	-	-		-	-	-	-
Subtotal Emergency Board Packages	-	-	-	-			-	-	-
Policy Packages									
090 - Analyst Adjustments	-	-	-	-			-	-	-
091 - Additional Analyst Adjustments	-	-	-	-		-	-	-	-
092 - Statewide AG Adjustment	-	-	-	-			-	-	-
093 - Statewide Adjustment DAS Chgs	-	-	-	-			-	-	-
801 - LFO Analyst Adjustments	-	-	-	-			-	-	-
802 - Vacant Position Reductions	-	-	-	-			-	-	-
810 - Statewide Adjustments	-	-	(51,334)	-		(51,334)	-	-	-
811 - Budget Reconciliation	-	-	-	-			-	-	-
813 - Policy Bills	-	-	-	-			-	-	-
816 - Capital Construction	-	-	-	-			-	-	-
100 - Boating Safety Advocate Program	5	3.00	274,051	-		274,051	-	-	-
101 - Position Management Plan	-	-	-	-			-	-	-
102 - ARPA CSFRF Limitation Request		-	750,000			750,000	-	-	-
Subtotal Policy Packages	5	3.00	972,717	-		972,717	-	-	

09/14/23 7:54 AM Page 3 of 20

BDV104 - Biennial Budget Summary BDV104

Marine Board, Oregon State Marine Board, Oregon State 2023-25 Biennium Leg. Adopted Budget Cross Reference Number: 25000-000-00-00-00000

Description	Positions	Full-Time Equivalent (FTE)		General Fund	Lottery Funds	Other Funds	Federal Funds	Nonlimited Other Funds	Nonlimited Federal Funds
Total 2023-25 Leg. Adopted Budget	45	42.50	39,221,350	-	ı	- 32,247,002	6,974,348	-	-
Percentage Change From 2021-23 Leg Approved Budget	12.50%	7.59%	3.05%	-		- 2.69%	4.72%	-	-
Percentage Change From 2023-25 Current Service Level	12.50%	7.59%	2.54%	-		- 3.11%	-	_	_

Page 4 of 20

Marine Board, Oregon State Administration / Education 2023-25 Biennium Leg. Adopted Budget Cross Reference Number: 25000-001-00-00-00000

Description	Positions	Full-Time Equivalent (FTE)	ALL FUNDS	General Fund	Lottery Funds	Other Funds	Federal Funds	Nonlimited Other Funds	Nonlimited Federal Funds
2021-23 Leg Adopted Budget	24	23.10	8,081,954	-		- 7,787,523	294,431	-	•
2021-23 Emergency Boards	-	-	1,238,595	-		- 1,188,595	50,000	-	
2021-23 Leg Approved Budget	24	23.10	9,320,549	-		- 8,976,118	344,431	-	
2023-25 Base Budget Adjustments									
Net Cost of Position Actions									
Administrative Biennialized E-Board, Phase-Out	-	-	204,398	-		- 204,398	-	-	
Estimated Cost of Merit Increase			-	-			-	-	
Base Debt Service Adjustment			-	-			-	-	
Base Nonlimited Adjustment			-	-			-	-	
Capital Construction			-	-			-	-	
Subtotal 2023-25 Base Budget	24	23.10	9,524,947	-		- 9,180,516	344,431	-	
Essential Packages									
010 - Non-PICS Pers Svc/Vacancy Factor									
Vacancy Factor (Increase)/Decrease	-	-	(111,117)	-		- (111,117)	-	-	
Non-PICS Personal Service Increase/(Decrease)	-	-	(991)	-		- (991)	-	-	
Subtotal	-	-	(112,108)	-		- (112,108)	-	-	
020 - Phase In / Out Pgm & One-time Cost									
021 - Phase-in	-	-	-	-			-	-	
022 - Phase-out Pgm & One-time Costs	-	-	(1,050,000)	-		- (1,000,000)	(50,000)	-	
Subtotal	-	-	(1,050,000)	-		- (1,000,000)	(50,000)	-	
030 - Inflation & Price List Adjustments									
Cost of Goods & Services Increase/(Decrease)	-	-	137,053	-		- 116,793	20,260	-	
State Gov"t & Services Charges Increase/(Decrease	e)		132,324	-		- 132,324	-	-	

09/14/23 7:54 AM Page 5 of 20

BDV104 - Biennial Budget Summary BDV104

Marine Board, Oregon State Administration / Education 2023-25 Biennium Leg. Adopted Budget Cross Reference Number: 25000-001-00-00-0000

Description	Positions	Full-Time Equivalent (FTE)	ALL FUNDS	General Fund	Lottery Funds	Other Funds	Federal Funds	Nonlimited Other Funds	Nonlimited Federal Funds
Subtotal	-	-	269,377	-	•	- 249,117	20,260	-	-
040 - Mandated Caseload									
040 - Mandated Caseload	-	-	-		•		-	-	-
050 - Fundshifts and Revenue Reductions									
050 - Fundshifts	-	-	-				-	-	-
060 - Technical Adjustments									
060 - Technical Adjustments	-	-	-	-	•		-	-	-
Subtotal: 2023-25 Current Service Level	24	23.10	8,632,216			- 8,317,525	314,691	-	-

Marine Board, Oregon State Administration / Education 2023-25 Biennium Leg. Adopted Budget Cross Reference Number: 25000-001-00-00-00000

Description	Positions	Full-Time Equivalent (FTE)	ALL FUNDS	General Fund	Lottery Funds	Other Funds	Federal Funds	Nonlimited Other Funds	Nonlimited Federal Funds
Subtotal: 2023-25 Current Service Level	24	23.10	8,632,216	-		- 8,317,525	314,691	-	-
070 - Revenue Reductions/Shortfall									
070 - Revenue Shortfalls	-	-	-	-			-	-	-
Modified 2023-25 Current Service Level	24	23.10	8,632,216	-		- 8,317,525	314,691	-	-
080 - E-Boards									
081 - June 2022 Emergency Board	-	-	-	-			-	-	-
Subtotal Emergency Board Packages	-	-	-	-			-	-	-
Policy Packages									
090 - Analyst Adjustments	-	-	-	-			-	-	-
091 - Additional Analyst Adjustments	-	-	-	-			-	-	-
092 - Statewide AG Adjustment	-	-	-	-			-	-	-
093 - Statewide Adjustment DAS Chgs	-	-	-	-			-	-	-
801 - LFO Analyst Adjustments	-	-	-	-			-	-	-
802 - Vacant Position Reductions	-	-	-	-			-	-	-
810 - Statewide Adjustments	-	-	(51,334)	-		- (51,334)	-	-	-
811 - Budget Reconciliation	-	-	-	-			-	-	-
813 - Policy Bills	-	-	-	-			-	-	-
816 - Capital Construction	-	-	-	-			-	-	-
100 - Boating Safety Advocate Program	-	0.50	103,006	-		- 103,006	-	-	-
101 - Position Management Plan	-	-	-	-			-	-	-
102 - ARPA CSFRF Limitation Request	-	-	750,000	-		- 750,000	-	-	-
Subtotal Policy Packages	-	0.50	801,672	-		- 801,672	-	-	-

09/14/23 7:54 AM Page 7 of 20

BDV104 - Biennial Budget Summary BDV104

Marine Board, Oregon State Administration / Education 2023-25 Biennium Leg. Adopted Budget Cross Reference Number: 25000-001-00-00-0000

Description	Positions	Full-Time Equivalent (FTE)		General Fund	Lottery Funds	Other Funds	Federal Funds	Nonlimited Other Funds	Nonlimited Federal Funds
Total 2023-25 Leg. Adopted Budget	24	23.60	9,433,888	-		- 9,119,197	314,691	-	-
Percentage Change From 2021-23 Leg Approved Budget	t -	2.16%	1.22%	-		- 1.59%	-8.63%	-	-
Percentage Change From 2023-25 Current Service Level	ـ -	2.16%	9.29%	_		- 9.64%	_	_	_

Marine Board, Oregon State Law Enforcement Program 2023-25 Biennium

Leg. Adopted Budget Cross Reference Number: 25000-002-00-00-00000

Description	Positions	Full-Time Equivalent (FTE)	ALL FUNDS	General Fund	Lottery Funds	Other Funds	Federal Funds	Nonlimited Other Funds	Nonlimited Federal Funds
2021-23 Leg Adopted Budget	6	6.20	15,741,369	-		- 11,557,988	4,183,381	-	
2021-23 Emergency Boards	-	-	51,982	-		- 51,982	-	-	
2021-23 Leg Approved Budget	6	6.20	15,793,351	-		- 11,609,970	4,183,381	-	
2023-25 Base Budget Adjustments									
Net Cost of Position Actions									
Administrative Biennialized E-Board, Phase-Out	-	-	(49,056)	-		- (49,056)	-	-	
Estimated Cost of Merit Increase			-	-			-	-	
Base Debt Service Adjustment			-	-			-	-	
Base Nonlimited Adjustment			-	-			-	-	
Capital Construction			-	-			-	-	
Subtotal 2023-25 Base Budget	6	6.20	15,744,295	-		- 11,560,914	4,183,381	-	
Essential Packages									
010 - Non-PICS Pers Svc/Vacancy Factor									
Vacancy Factor (Increase)/Decrease	-	-	(57,242)	-		(57,242)	-	-	
Non-PICS Personal Service Increase/(Decrease)	-	-	(2,787)	-		- (4,641)	1,854	-	
Subtotal	-	-	(60,029)	-		- (61,883)	1,854	-	•
020 - Phase In / Out Pgm & One-time Cost									
021 - Phase-in	-	-	-	-			-	-	
022 - Phase-out Pgm & One-time Costs	-	-	-	-			-	-	
Subtotal	-	-	-	-			-	-	•
030 - Inflation & Price List Adjustments									
Cost of Goods & Services Increase/(Decrease)	-	-	517,343	-		368,619	148,724	-	
Subtotal	-	-	517,343	-		- 368,619	148,724	-	

09/14/23 7:54 AM Page 9 of 20

BDV104 - Biennial Budget Summary BDV104

Marine Board, Oregon State Law Enforcement Program 2023-25 Biennium Leg. Adopted Budget Cross Reference Number: 25000-002-00-000000

Description	Positions	Full-Time Equivalent (FTE)	ALL FUNDS	General Fund	Lottery Funds	Other Funds	Federal Funds	Nonlimited Other Funds	Nonlimited Federal Funds
040 - Mandated Caseload		•							
040 - Mandated Caseload	-	-	-	-			-	-	-
050 - Fundshifts and Revenue Reductions									
050 - Fundshifts	-	-	-	-			-	-	-
060 - Technical Adjustments									
060 - Technical Adjustments	-	-	-	-		-	-	-	-
Subtotal: 2023-25 Current Service Level	6	6.20	16,201,609	-		- 11,867,650	4,333,959	-	-

Marine Board, Oregon State Law Enforcement Program 2023-25 Biennium

Leg. Adopted Budget Cross Reference Number: 25000-002-00-00-00000

Description	Positions	Full-Time Equivalent (FTE)	ALL FUNDS	General Fund	Lottery Funds	Other Funds	Federal Funds	Nonlimited Other Funds	Nonlimited Federal Funds
Subtotal: 2023-25 Current Service Level	6	6.20	16,201,609	-		- 11,867,650	4,333,959	-	-
070 - Revenue Reductions/Shortfall									
070 - Revenue Shortfalls	-	-	-	-			-	-	-
Modified 2023-25 Current Service Level	6	6.20	16,201,609	-		- 11,867,650	4,333,959	-	-
080 - E-Boards									
081 - June 2022 Emergency Board	-	-	-	-			-	-	-
Subtotal Emergency Board Packages	-	-	-	-			-	-	-
Policy Packages									
090 - Analyst Adjustments	-	-	-	-			-	-	-
091 - Additional Analyst Adjustments	-	-	-	-			-	-	-
092 - Statewide AG Adjustment	-	-	-	-			-	-	-
093 - Statewide Adjustment DAS Chgs	-	-	-	-			-	-	-
801 - LFO Analyst Adjustments	-	-	-	-			-	-	-
802 - Vacant Position Reductions	-	-	-	-			-	-	-
810 - Statewide Adjustments	-	-	-	-			-	-	-
811 - Budget Reconciliation	-	-	-	-			-	-	-
813 - Policy Bills	-	-	-	-			-	-	-
816 - Capital Construction	-	-	-	-			-	-	-
100 - Boating Safety Advocate Program	5	2.50	171,045	-		- 171,045	-	-	-
101 - Position Management Plan	-	-	-	-			-	-	-
102 - ARPA CSFRF Limitation Request	-	-	-	-			-	-	-
Subtotal Policy Packages	5	2.50	171,045	-		- 171,045	-		-

09/14/23 7:54 AM Page 11 of 20

BDV104 - Biennial Budget Summary BDV104

Marine Board, Oregon State Law Enforcement Program 2023-25 Biennium

Leg. Adopted Budget Cross Reference Number: 25000-002-00-00-0000

Description	Positions	Full-Time Equivalent (FTE)		General Fund	Lottery Funds	Other Funds	Federal Funds	Nonlimited Other Funds	Nonlimited Federal Funds
Total 2023-25 Leg. Adopted Budget	11	8.70	16,372,654	-		- 12,038,695	4,333,959	-	-
Percentage Change From 2021-23 Leg Approved Budget	83.33%	40.32%	3.67%	-		- 3.69%	3.60%	-	-
Percentage Change From 2023-25 Current Service Level	83.33%	40.32%	1.06%	_		- 1.44%	_	_	_

Marine Board, Oregon State Facility Programs 2023-25 Biennium Leg. Adopted Budget Cross Reference Number: 25000-003-00-00-00000

Description	Positions	Full-Time Equivalent (FTE)	ALL FUNDS	General Fund	Lottery Funds	Other Funds	Federal Funds	Nonlimited Other Funds	Nonlimited Federal Funds
2021-23 Leg Adopted Budget	9	9.00	11,087,753	-		9,029,514	2,058,239	-	
2021-23 Emergency Boards	-	-	95,699	-		84,400	11,299	-	
2021-23 Leg Approved Budget	9	9.00	11,183,452	-		9,113,914	2,069,538	-	
2023-25 Base Budget Adjustments									
Net Cost of Position Actions									
Administrative Biennialized E-Board, Phase-Out	-	-	(46,898)	-		(29,925)	(16,973)	-	
Estimated Cost of Merit Increase			-	-	-		-	-	
Base Debt Service Adjustment			-	-	-		-	-	
Base Nonlimited Adjustment			-	-	-		-	-	
Capital Construction			-	-	-		-	-	
Subtotal 2023-25 Base Budget	9	9.00	11,136,554	-		9,083,989	2,052,565	-	
Essential Packages									
010 - Non-PICS Pers Svc/Vacancy Factor									
Non-PICS Personal Service Increase/(Decrease)	-	-	(6,841)	-	-	(5,766)	(1,075)	-	
Subtotal	-	-	(6,841)	-		(5,766)	(1,075)	-	
020 - Phase In / Out Pgm & One-time Cost									
021 - Phase-in	-	-	200,000	-			200,000	-	
022 - Phase-out Pgm & One-time Costs	-	-	-	-			-	-	
Subtotal	-	_	200,000	-			200,000	-	
030 - Inflation & Price List Adjustments									
Cost of Goods & Services Increase/(Decrease)	-	-	349,298	-		275,090	74,208	-	
Subtotal	-	-	349,298	-		275,090	74,208	-	
040 - Mandated Caseload									

09/14/23 7:54 AM Page 13 of 20

BDV104 - Biennial Budget Summary BDV104

Marine Board, Oregon State Facility Programs 2023-25 Biennium Leg. Adopted Budget Cross Reference Number: 25000-003-00-00-00000

Description	Positions	Full-Time Equivalent (FTE)	ALL FUNDS	General Fund	Lottery Funds	Other Funds	Federal Funds	Nonlimited Other Funds	Nonlimited Federal Funds
040 - Mandated Caseload	-	-	-	-		-	-	-	-
050 - Fundshifts and Revenue Reductions									
050 - Fundshifts	-	-	-	-			-	-	-
060 - Technical Adjustments									
060 - Technical Adjustments	-	-	-	-		-	-	-	-
Subtotal: 2023-25 Current Service Level	9	9.00	11,679,011	-		9,353,313	2,325,698	-	-

Marine Board, Oregon State Facility Programs 2023-25 Biennium Leg. Adopted Budget Cross Reference Number: 25000-003-00-00-00000

Description	Positions	Full-Time Equivalent (FTE)	ALL FUNDS	General Fund	Lottery Funds	Other Funds	Federal Funds	Nonlimited Other Funds	Nonlimited Federal Funds
Subtotal: 2023-25 Current Service Level	9	9.00	11,679,011	-		- 9,353,313	2,325,698	-	-
070 - Revenue Reductions/Shortfall									
070 - Revenue Shortfalls	-	-	-	-			-	-	-
Modified 2023-25 Current Service Level	9	9.00	11,679,011	-		- 9,353,313	2,325,698	-	-
080 - E-Boards									
081 - June 2022 Emergency Board	-	-	-	-			-	-	-
Subtotal Emergency Board Packages	-	-	-	-			-	-	-
Policy Packages									
090 - Analyst Adjustments	-	-	-	-			-	-	-
091 - Additional Analyst Adjustments	-	-	-	-			-	-	-
092 - Statewide AG Adjustment	-	-	-	-			-	-	-
093 - Statewide Adjustment DAS Chgs	-	-	-	-			-	-	-
801 - LFO Analyst Adjustments	-	-	-	-			-	-	-
802 - Vacant Position Reductions	-	-	-	-			-	-	-
810 - Statewide Adjustments	-	-	-	-			-	-	-
811 - Budget Reconciliation	-	-	-	-			-	-	-
813 - Policy Bills	-	-	-	-			-	-	-
816 - Capital Construction	-	-	-	-			-	-	-
100 - Boating Safety Advocate Program	-	-	-	-			-	-	-
101 - Position Management Plan	-	-	-	-			-	-	-
102 - ARPA CSFRF Limitation Request		-		-				-	
Subtotal Policy Packages	-	-	-	-			-	-	-

09/14/23 7:54 AM Page 15 of 20

BDV104 - Biennial Budget Summary BDV104

Marine Board, Oregon State Facility Programs 2023-25 Biennium Leg. Adopted Budget Cross Reference Number: 25000-003-00-00-00000

Description	Positions	Full-Time Equivalent (FTE)		General Fund	Lottery Funds	Other Funds	Federal Funds	Nonlimited Other Funds	Nonlimited Federal Funds
Total 2023-25 Leg. Adopted Budget	9	9.00	11,679,011	-		- 9,353,313	2,325,698	-	-
Percentage Change From 2021-23 Leg Approved Budget	t -	-	4.43%	-		- 2.63%	12.38%	-	-
Percentage Change From 2023-25 Current Service Leve	l -	_	-	_			_	_	_

Marine Board, Oregon State **Aquatic and Invasive Species** 2023-25 Biennium

Leg. Adopted Budget Cross Reference Number: 25000-004-00-00-00000

Description	Positions	Full-Time Equivalent (FTE)	ALL FUNDS	General Fund	Lottery Funds	Other Funds	Federal Funds	Nonlimited Other Funds	Nonlimited Federal Funds
2021-23 Leg Adopted Budget	1	1.20	1,755,444	-		- 1,692,864	62,580	-	•
2021-23 Emergency Boards	-	-	8,240	-		- 8,240	-	-	
2021-23 Leg Approved Budget	1	1.20	1,763,684	-		- 1,701,104	62,580	-	
2023-25 Base Budget Adjustments									
Net Cost of Position Actions									
Administrative Biennialized E-Board, Phase-Out	-	-	17,051	-		- 17,051	-	-	
Estimated Cost of Merit Increase			-	-			-	-	
Base Debt Service Adjustment			-	-			-	-	
Base Nonlimited Adjustment			-	-			-	-	
Capital Construction			-	-			-	-	
Subtotal 2023-25 Base Budget	1	1.20	1,780,735	-		- 1,718,155	62,580	-	
Essential Packages									
010 - Non-PICS Pers Svc/Vacancy Factor									
Non-PICS Personal Service Increase/(Decrease)	-	-	69	-		- 69	-	-	
Subtotal	-	-	69	-		- 69	-	-	
020 - Phase In / Out Pgm & One-time Cost									
021 - Phase-in	-	-	-	-			-	-	
022 - Phase-out Pgm & One-time Costs	-	-	(62,580)	-			(62,580)	-	
Subtotal	-	-	(62,580)	-			(62,580)	-	
030 - Inflation & Price List Adjustments									
Cost of Goods & Services Increase/(Decrease)	-	-	17,573	-		- 17,573	-	-	
Subtotal	-	-	17,573	-		- 17,573	-	-	
040 - Mandated Caseload									
			Page	17 of 20			BD	V104 - Biennial I	Budget Summar

7:54 AM

BDV104 - Biennial Budget Summary BDV104

Marine Board, Oregon State Aquatic and Invasive Species 2023-25 Biennium Leg. Adopted Budget Cross Reference Number: 25000-004-00-00-00000

Description	Positions	Full-Time Equivalent (FTE)	ALL FUNDS	General Fund	Lottery Funds	Other Funds	Federal Funds	Nonlimited Other Funds	Nonlimited Federal Funds
040 - Mandated Caseload	-	-	-	-		-		-	-
050 - Fundshifts and Revenue Reductions									
050 - Fundshifts	-	-	-	-					-
060 - Technical Adjustments									
060 - Technical Adjustments	-	-	-	-					-
Subtotal: 2023-25 Current Service Level	1	1.20	1,735,797	-		1,735,797		- <u>-</u>	-

Marine Board, Oregon State Aquatic and Invasive Species 2023-25 Biennium

Leg. Adopted Budget Cross Reference Number: 25000-004-00-00-0000

Description	Positions	Full-Time Equivalent (FTE)	ALL FUNDS	General Fund	Lottery Funds	Other Funds	Federal Funds	Nonlimited Other Funds	Nonlimited Federal Funds
Subtotal: 2023-25 Current Service Level	1	1.20	1,735,797	-		- 1,735,797	-	. <u>-</u>	-
070 - Revenue Reductions/Shortfall									
070 - Revenue Shortfalls	-	-	-	-			-		-
Modified 2023-25 Current Service Level	1	1.20	1,735,797	-		- 1,735,797	-	-	-
080 - E-Boards									
081 - June 2022 Emergency Board	-	-	-	-			-		-
Subtotal Emergency Board Packages	-	-	-	-			-	-	-
Policy Packages									
090 - Analyst Adjustments	-	-	-	-			-		-
091 - Additional Analyst Adjustments	-	-	-	-			-	-	-
092 - Statewide AG Adjustment	-	-	-	-			-	-	-
093 - Statewide Adjustment DAS Chgs	-	-	-	-			-	-	-
801 - LFO Analyst Adjustments	-	-	-	-			-	-	-
802 - Vacant Position Reductions	-	-	-	-			-	-	-
810 - Statewide Adjustments	-	-	-	-			-	-	-
811 - Budget Reconciliation	-	-	-	-			-	-	-
813 - Policy Bills	-	-	-	-			-	-	-
816 - Capital Construction	-	-	-	-			-	-	-
100 - Boating Safety Advocate Program	-	-	-	-			-	-	-
101 - Position Management Plan	-	-	-	-			-		-
102 - ARPA CSFRF Limitation Request	-	-	-	-			-	<u>-</u>	-
Subtotal Policy Packages	_	-	-	-			-	· -	-

09/14/23 7:54 AM Page 19 of 20

BDV104 - Biennial Budget Summary BDV104

Marine Board, Oregon State Aquatic and Invasive Species 2023-25 Biennium

Leg. Adopted Budget Cross Reference Number: 25000-004-00-00-0000

Description	Positions	Full-Time Equivalent (FTE)		General Fund	Lottery Funds	Other Funds	Federal Funds	Nonlimited Other Funds	Nonlimited Federal Funds
Total 2023-25 Leg. Adopted Budget	1	1.20	1,735,797	-		- 1,735,797	-	-	-
Percentage Change From 2021-23 Leg Approved Budge	t -	-	-1.58%	-		2.04%	-100.00%	-	-
Percentage Change From 2023-25 Current Service Leve	l -	-	-	-		-	-	-	-

								P	rogra	m Pri	oritiza	ation fo	r 202	23-25					
gency Name:	Oregon St	ate Marine P	loard																
023-25 Biennium		ate Marine L	ourd											Agency	Number: 2	5000			
				Program/Di			£ 0.00	Di											
1 2	3	4	5	Frogram/DI	VISION Pr	8	10F 202	10	11	12	13	14	15	16	17	18	19	20	21
Priority (ranked with highest priority first)	Agency Initials	Program or Activity Initials	Program Unit/Activity Description	Identify Key Performance Measure(s)	Primary Purpose Program- Activity Code	GF	LF	OF	NL-OF	FF	NL-FF	TOTAL FUNDS	Pos.	FTE	New or Enhanced Program (Y/N)	Included as Reduction Option (Y/N)	Legal Req. Code (C, D, FM, FO, S)	Legal Citation	Explain What is Mandatory (for C, FM and FO Only)
	by detail l	oudget level i	rioritize each Budget Program Uni n ORBITS oritize activities:	it (Activities)		2 3 4 5 6 7 8 9	1 Civil Jus 2 Commun 3 Consum 4 Adminis 5 Crimina 6 Econom 7 Educatio 8 Emerger 9 Environ 9 Public H	ritice inity Develo er Protectic trative Fun I Justice ic Developr on & Skill D acy Services mental Prot ealth on, Heritag	on ction nent evelopment	·	sts	\$ - \$ - \$ - \$ - \$ - \$ - \$ - \$ -	C D FM FO	Constitu Debt Ser Federal	equirement ational rvice - Mandatory - Optional (on		o participat	e, certain requirem	ents exist)

22

Comments on Proposed Changes to CSL included in Agency Request

2023-25 43 107BF23

ACTIVITY OR PROGRAM	DESCRIBE REDUCTION	AMOUNT AND FUND TYPE	RANK AND JUSTIFICATION
(WHICH PROGRAM OR ACTIVITY WILL NOT BE UNDERTAKEN)	(DESCRIBE THE EFFECTS OF THIS REDUCTION. INCLUDE POSITIONS AND FTE IN 2021-23 AND 2023-25)	(GF, LF, OF, FF. IDENTIFY REVENUE SOURCE FOR OF, FF)	(RANK THE ACTIVITIES OR PROGRAMS NOT UNDERTAKEN IN ORDER OF LOWEST COST FOR BENEFIT OBTAINED)
Boating Facilities Construction. Maintenance Assistance (MAP). Small Grants.	Reduction of non-federal match to the federal funding. State and local governments would receive less funding to support annual operation and maintenance of boating access facilities (pumpout stations, dump stations, floating restrooms and sewage collection). The reduction in funds could cause restricted hours, seasonal closures and site amenities may be closed or have limited availability. Facility owners may also charge the public new or increased parking fees to use the recreational boating access facility. Reductions in the number and amount of grant awards impact statewide construction and the economic multiplier effect. It forces state, local governments and federal agencies to provide additional matching funds. This leads to delayed improvements, reduced tourism, and its impact on small businesses and local economies. Grant reductions lead to increased boating public complaints about antiquated and inefficient facilities. Maintaining and constructing boating facilities is expensive and specialized. Delayed construction projects normally lead to greater future costs when started.	\$1,977,143 - OF Revenue Source: Fuel Tax and Boat Registration and Title fees.	Priority 1 – ORS 830.140 (1)(2) ORS 830.150 (1)(2)

ACTIVITY OR PROGRAM	DESCRIBE REDUCTION	AMOUNT AND FUND TYPE	RANK AND JUSTIFICATION
(WHICH PROGRAM OR ACTIVITY WILL NOT BE UNDERTAKEN)	(DESCRIBE THE EFFECTS OF THIS REDUCTION. INCLUDE POSITIONS AND FTE IN 2021-23 AND 2023-25)	(GF, LF, OF, FF. IDENTIFY REVENUE SOURCE FOR OF, FF)	(RANK THE ACTIVITIES OR PROGRAMS NOT UNDERTAKEN IN ORDER OF LOWEST COST FOR BENEFIT OBTAINED)
Clean Vessel Act (CVA).	State and local governments would receive significant reduction in funding to support operation and maintenance of recreational boat pumpout stations, dump stations, floating restrooms and sewage collection. Less funding would be available to replace or renovate the sewage collection equipment. In-turn, the financial burden will not be offset by state or local governments, causing an increased likelihood of inoperable or closed pumpouts, dump stations, floating restrooms and sewage entering Oregon's waterways.	\$431,600 - FF Revenue Source: U.S. Fish and Wildlife Service - Clean Vessel Act.	Priority 2 – ORS 830.140 (1)(2) ORS 830.150 (1)(2)
 Law Enforcement Law Enforcement Intergovernmental Agreements. 	Reduction on the annual funding to county sheriff departments and the Oregon State Police, local governments could cancel or delay boat purchases, and some smaller counties would discontinue marine patrol.	\$586,302 - FF Revenue Source: U.S. Coast Guard — Boating Safety financial Assistance.	Priority 3 – ORS 830.140 (1)(2) ORS 830.150 (1)(2)
Law Enforcement Law Enforcement Intergovernmental Agreements.	Reduction of non-federal match to the federal funding, reduction on the annual funding to county sheriff departments and the Oregon State Police, local governments could cancel or delay boat purchases, and some smaller counties would discontinue marine patrol.	\$1,820,000 - OF Revenue Source: Fuel Tax and Boat Registration and Title fees.	Priority 4 – ORS 830.140 (1)(2) ORS 830.150 (1)(2)
Administration & Education Reduce accounting and IT staff and discretionary operating costs.	Position number 2082 and 2080 would be abolished. Information technology data backup services would be eliminated, and other discretionary costs would be discovered. Would cause reduced computer uptime and impact efficient revenue accounting.	\$293,000 – OF Revenue Source: Fuel Tax and Boat Registration and Title fees.	Priority 5 – ORS 830.140 (1)(2) ORS 830.150 (1)(2)

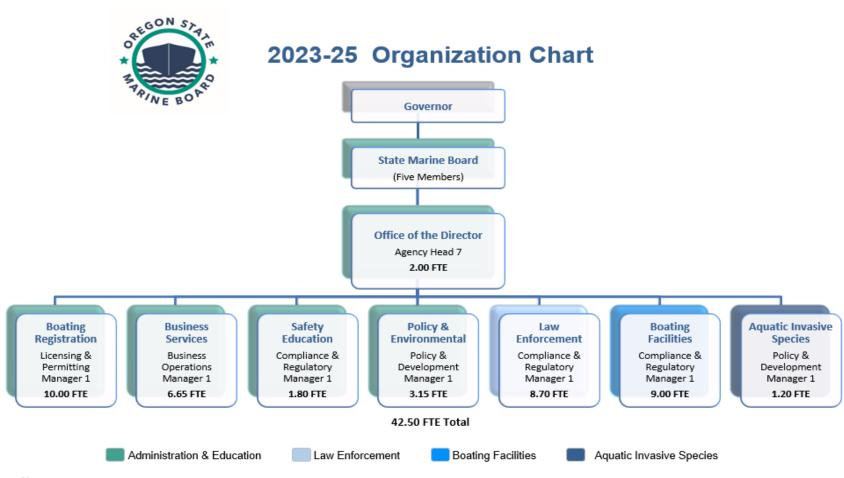
ACTIVITY OR PROGRAM	DESCRIBE REDUCTION	AMOUNT AND FUND TYPE	RANK AND JUSTIFICATION
(WHICH PROGRAM OR ACTIVITY WILL NOT BE UNDERTAKEN)	(DESCRIBE THE EFFECTS OF THIS REDUCTION. INCLUDE POSITIONS AND FTE IN 2021-23 AND 2023-25)	(GF, LF, OF, FF. IDENTIFY REVENUE SOURCE FOR OF, FF)	(RANK THE ACTIVITIES OR PROGRAMS NOT UNDERTAKEN IN ORDER OF LOWEST COST FOR BENEFIT OBTAINED)
 Administration & Education Reduce educational grants and supplies. 	The agency would eliminate educational grant awards and reduce materials used for training.	\$28,250 – FF Revenue Source: U.S. Coast Guard – Boating Safety financial Assistance.	Priority 6 – ORS 830.140 (1)(2) ORS 830.150 (1)(2)
Administration & Education • Reduce educational grants and supplies.	Reduction of non-federal match to the federal funding. The agency would eliminate educational grant awards and reduce materials used for training	\$65,000 – OF Revenue Source: Fuel Tax and Boat Registration and Title fees.	Priority 7 – ORS 830.140 (1)(2) ORS 830.150 (1)(2)
 Administration & Education Adopt-a-River Contract and Clean Marina program. Reduce postage and eliminate the contract. 	OSMB would reduce customer response time in matters of boat registrations and titles. Mailings for renewal reminders would be eliminated. Other services and supplies. Position number 2081 would be abolished.	\$176,000 – OF Revenue Source: Fuel Tax and Boat Registration and Title fees.	Priority 8 – ORS 830.140 (1)(2) ORS 830.150 (1)(2)
Guides and Outfitters Intergovernmental Agreements.	OSMB would reduce or eliminate certain contracts with Oregon State Police to enforce regulations related to Guides and Outfitters.	\$79,000 – OF Revenue Source: Guides and Outfitters registration fees.	Priority 9 – ORS 704.020

Agency Request

Governor's Budget

✓ Legislatively Adopted

ACTIVITY OR PROGRAM	DESCRIBE REDUCTION	AMOUNT AND FUND TYPE	RANK AND JUSTIFICATION
(WHICH PROGRAM OR ACTIVITY WILL NOT BE UNDERTAKEN)	(DESCRIBE THE EFFECTS OF THIS REDUCTION. INCLUDE POSITIONS AND FTE IN 2021-23 AND 2023-25)	(GF, LF, OF, FF. IDENTIFY REVENUE SOURCE FOR OF, FF)	(RANK THE ACTIVITIES OR PROGRAMS NOT UNDERTAKEN IN ORDER OF LOWEST COST FOR BENEFIT OBTAINED)
 Aquatic Invasive Species Reduce accounting staff and some discretionary operating costs. Eliminate program analyst and transfer program management to ODFW. 	Position number 2080 and 2081 would be abolished. Other costs for outreach, education, and some law enforcement reductions. Potential for environmental damage to municipal and commercial infrastructure could be severe.	\$281,000 – OF Revenue Source: Boat Registration Fees, Waterway Access Permits, and Out of State Aquatic Invasive Species Boat Tags.	Priority 10 – ORS 830.140 (1)(2) ORS 830.150 (1)(2)



Notes:

- The Safety Education and Law Enforcement sections are managed by the same position.
- b) The Policy & Environmental and Aquatic Invasive Species sections are managed by the same position.
- c) 2023-25 includes the reclassification of the principal executive positions to their respective management titles

Agencywide Program Unit Summary 2023-25 Biennium

2023-25 Biennium

Version: Z - 01 - Leg. Adopted Budget

Agencywide Program Unit Summary - BPR010

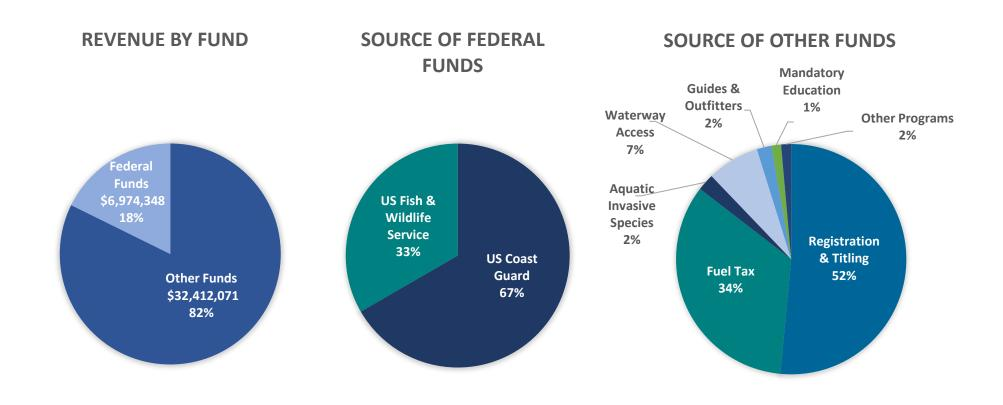
Agency Number: 25000

Summary Cross Reference Number	Cross Reference Description	2019-21 Actuals	2021-23 Leg Adopted Budget	2021-23 Leg Approved Budget	2023-25 Agency Request Budget	2023-25 Governor's Budget	2023-25 Leg. Adopted Budget					
001-00-00-0000	Administration / Education											
	Other Funds	7,196,239	7,787,523	8,976,118	9,170,531	9,105,036	9,119,197					
	Federal Funds	176,987	294,431	344,431	314,691	314,691	314,691					
	All Funds	7,373,226	8,081,954	9,320,549	9,485,222	9,419,727	9,433,888					
002-00-00-0000	Law Enforcement Program											
	Other Funds	10,518,645	11,557,988	11,609,970	12,038,695	12,038,695	12,038,695					
	Federal Funds	4,060,135	4,183,381	4,183,381	4,333,959	4,333,959	4,333,959					
	All Funds	14,578,780	15,741,369	15,793,351	16,372,654	16,372,654	16,372,654					
003-00-00-0000	Facility Programs											
	Other Funds	7,425,118	9,029,514	9,113,914	9,353,313	9,353,313	9,353,313					
	Federal Funds	1,359,407	2,058,239	2,069,538	2,325,698	2,325,698	2,325,698					
	All Funds	8,784,525	11,087,753	11,183,452	11,679,011	11,679,011	11,679,011					
004-00-00-0000	Aquatic and Invasive Species											
	Other Funds	1,280,792	1,692,864	1,701,104	1,735,797	1,735,797	1,735,797					
	Federal Funds	60,000	62,580	62,580	-	-	-					
	All Funds	1,340,792	1,755,444	1,763,684	1,735,797	1,735,797	1,735,797					
TOTAL AGENCY												
	Other Funds	26,420,794	30,067,889	31,401,106	32,298,336	32,232,841	32,247,002					
	Federal Funds	5,656,529	6,598,631	6,659,930	6,974,348	6,974,348	6,974,348					
	All Funds	32,077,323	36,666,520	38,061,036	39,272,684	39,207,189	39,221,350					
Agency Request		Governor's Budget										

Page _____



2023-25 Legislatively Adopted Budget Revenues



Source of Funds

The Oregon State Marine Board is truly a "user pays - user benefits" agency. Only fees and Federal grants support the agency. No General Fund or Lottery Funds. The Federal funds are derived ultimately from excise taxes on fishing and boating supplies and federal fuel tax.

Revenues fall into five categories; <u>General Operating</u> 70%, <u>Federal Grant Reimbursements</u> 18%, <u>Statutorily Dedicated</u> 8%, <u>Self-funded Programs</u> 3% and <u>Miscellaneous</u> 1%.

<u>General Operating</u> - Boat registrations and titles make up 42% while the annual boat fuel tax transfer from the Oregon Department of Transportation (ODOT) is 28%.

Boat Registration and Titles

Nationally, spending for new boats has increased at a double-digit percentage rate since 2015. In Oregon, the number of new boats registered has been steady since 2013. An average of 15,500 new boats have been registered annually.

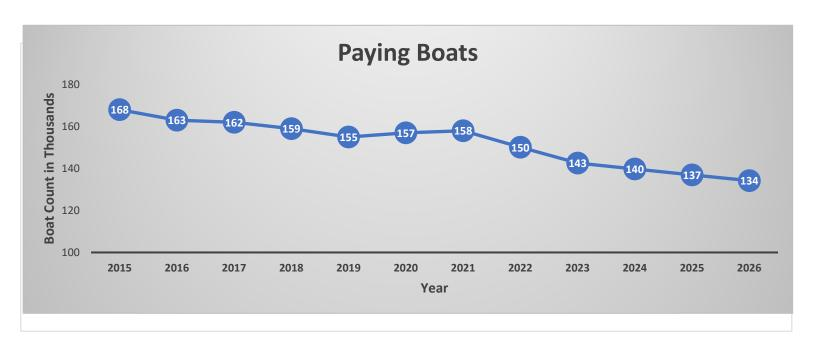
When the last two fee increases took place in 2015 and 2019, the numbers of renewals fell 9.5% and 10%, respectively. Historically, increases in fee registration has a negative impact in the registered boat count. In the last years, the fee increases have been implemented more to cope with the decline in revenue, rather than a consequence of increase in operation cost.

While the agency was expecting a 10% decline in boat count after the fee increase, boat counts have remained stable increasing slightly by 2% from 2019 to 158,570. Current trends still show a fair amount of uncertainty. With boat fuel costs currently at an all-time high the agency expects boat counts to decrease 5% each year into the 2023-25 biennium.

Agency Request

Governor's Budget

✓ Legislatively Adopted



Fuel Tax

Currently, ODOT transfers to the agency the Fuel Tax (\$0.37 per gallon) of the estimated gas consumption of active vessels in the state. Therefore, this source of revenue is very sensitive to gas prices, as it occurred in 2015, when the gas price plummeted 30%. Other variables that affect this revenue is the boat registration, which has been decreasing constantly during the last years; and the gas consumption survey, which is updated every four years by OSU.

In the spring of 2022, OSU conducted their fuel use survey for 2021 which resulted in an 11% increase in the consumption factor calculation while the Fuel Tax Rate also increased from \$0.36 to \$0.38. Both increases have contributed greatly to the climb in fuel tax revenue. Since the consumption factor will be good for three more years, even with the projected decrease in the number of active vessels, the agency's Fuel Tax Revenue will see fair levels of revenue until 2026.

<u>Federal Grant Reimbursements</u> - The Sport Fish Restoration and Boating Trust Fund allocate a portion of the fund each year to state recreational boating safety programs. This portion of the fund is managed by the U.S. Coast Guard but is allocated by formula to each participating state. These funds are mostly used for support of law enforcement, boating safety education projects, boat registration, and participation in national boating safety forums.

The trust fund is expected to keep the same level of funding. In the event of budget adjustments at the Federal level, the agency does not expect important cuts/restrictions. Each state/territory gets a level amount as one-third its award. The other thirds are based on the relative share of registered boats at year end and the relative share of the state's level of matching funds. Oregon is expected to receive about the same grant level as in the past. Although the boat count could decrease moderately, the size of the trust fund and maintenance of the match will help maintain current levels. No carryover of unused grant award is expected. This grant is 12% of agency total revenue.

The Oregon State Marine Board formally requests Legislative approval to apply for and receive USCG-Recreational Boating Safety (RBS) grant funds throughout the 2021-23 biennium.

U.S. Fish & Wildlife Services' Clean Vessel Act (CVA) and Boating Infrastructure Grant (BIG) are authorized under the Sport Fish Restoration and Boating Trust Fund. CVA funds are used to reduce the impact of untreated sewage on the environment by providing pump-out facilities and dump stations that are easily accessible to boats. Oregon competes successfully for competitive BIG grants. These funds provide for temporary moorages, mooring buoys, navigation aids, safe harbors and structural improvements that support access by larger, 26 foot and above boats.

Most grants require one dollar of state funds to match with three dollars of CVA funds. Currently, the agency has a backlog of approved grants in place to use available limitation. That limitation would increase if enough matching funds were available either from the Oregon State Marine Board or its partners. These grants comprise 6% of the agency's total revenue.

Agency Request

Governor's Budget

✓ Legislatively Adopted

The Oregon State Marine Board formally requests Legislative approval to apply for and receive USFWS-CVA and BIG grant funds throughout the 2021-23 biennium.

<u>Statutorily Dedicated</u> – The Aquatic Invasive Species Program and the Waterway Access Account program, comprise 9% (2% and 7%, respectively) of the agency's total revenue.

Kayaking, canoeing and other nonmotorized boating activities have been increasing since 2016. Until 2019, none of these activities were subject to any taxation or fee. The Waterway Access program, which was created during the 2019 Legislative session, established new fees on nonmotorized boats over ten feet. With this new source of revenue, the agency expects to reflect in its revenue the new trending on the use of small nonmotorized watercrafts and balance the decrease in the motorized boat count. During the 2019-21 biennium, the Waterway Access program sold 129,500 permits and generated \$2.86 million in revenue exceeding initial forecasts. Currently, sales are steady one year into the 2021-23 biennium at 58,000 permits sold and on pace to reach 120,000 by the end of the biennium (Many boat owners have multiple nonmotorized craft and since the statute allows for transferability of the tag among boats, the projections are based on the number of permits sold, rather than on the number of nonmotorized boats).

The Waterway Access program dedicates approximately 40% of the permit sale to the Aquatic Invasive Species Prevention Fund. The projection for the AIS program is at \$1.99 million, a 21% increase from the 2023-25 biennium.

<u>Self-funding programs</u> – Guides and Outfitters program is 2% of revenue and have shown an increase of 20% in the last two biennia. This program's revenue covers its costs with a slight surplus. The last fee increase was effective in January 2014.

Mandatory Education program is 1% of revenue. The paying population is declining over time because fewer new boaters join each year and the card quality has improved which reduces fees for duplicate Boater Education Cards.

Charter Boat revenue comprises less than 0.1% of revenue and current trends suggest little change from the current biennium.

Agency Request

Governor's Budget

✓ Legislatively Adopted

Towed Watersports comprises less than 0.1% of revenue. This program was created during the 2019 Legislative session and establishes the collection of a fee for the issuance and renewal of a two-year towed watersports endorsement decal required for towed watersports within the Newberg Pool Congested Zone on the Willamette River. In the 2022 Legislative session, wake surfing became banned on the Newberg pool and additionally any towed watersports including waterskiing, tubing and wakeboarding now require the Towed Watersports Education Endorsement. OSMB is anticipating around 700 transactions in the 2023-25 biennium.

Miscellaneous Revenues - consist of:

- 0.4% ODFW grant to assist with boating access projects.
- 0.4% Interest Income from the Oregon Treasurer at a projected rate of 2.5%.
- 0.2% Sales of publications, lists and collections generated for charging boaters the cost of boat removals.

Required Matching

The USCG-RBS grant requires a minimum \$1 state funds match to every \$1 federal funds. The Oregon State Marine Board easily maintains close to \$2 state funds for each RBS dollar. This is a continuation award that originated in October 1972, and its activity within the OSMB base budget.

Both the USFWS CVA and BIG require a minimum \$1 state funds match to every \$3 federal funds. The agency has no incentive to over- match on CVA funded programs but due to the competitive nature of the BIG grants, OSMB will frequently match at a higher rate and include local government funds and in-kind efforts as match on a project-by-project basis. This state-local partnership is partly why the Oregon State Marine Board is successful in winning BIG competitive grants.

Approval to Apply for and Receive Federal Funds

The Marine Board formally requests Legislative approval to apply for and receive the maximum amount of Federal funds from the RBS, CVA and BIG Section 306A and Section 319 programs that Oregon is eligible for in the 2023-25 biennium.

Programs Funded

In general, programs with specific fees are funded only with those fees (Mandatory Education cards, Charter Boats, Outfitters and Guides, Towed Watersports). Likewise, the AIS program is statutorily dedicated, and its revenues are restricted, as well as the Waterway Access Account.

ORS 830 stipulates all revenues be deposited into the Boating Safety, Law Enforcement, and Facilities Account at the State Treasury and that it is used for the purposes of the agency. Except for the specific programs above, this account funds all additional programs of the Marine Board. Revenue is collected in the Administration/Education division and transferred to Law Enforcement and Facility divisions to match expenditures.

Basis for Estimates

The major revenue sources discussed above hinge on boater activity. A different number of elements, such as the economy, behavioral compliance and demographics model this figure. Based on the last figures released in November 2021 by the Bureau of Economic Analysis, the outdoor recreation economy accounts for 2.2% of Oregon's GDP. Likewise, from all the outdoor recreation activities, Boating/Fishing share is 4.9%. Due to the recent events, Oregon's economy is very likely to face a recession and it is hard to predict for how long it will last.

The projected figures of boat population weigh the effects of Oregon's economy in the outdoor recreation sector, but also the inelasticity of revenue that has been historically seen. In terms or registration, boaters seem more sensitive to fee increases rather than changes in oil prices, unemployment, interest rates, etc.

The estimated boat population for the 2023-25 biennium should average 154,000. For the 2021-23 the revised average is 141,500 paying boats.

Agency Request

Governor's Budget

✓ Legislatively Adopted

During the 2021-23 biennium, each boat provides approximately \$204 per biennium as detailed:

- \$ 29 USCG RBS grant
- \$106 Average boat registration, \$5.95/foot plus \$5, 17.50 foot average.
- \$ 69 Gas Tax transfer from ODOT.

The USCG-RBS grant awards for 2023-25 are estimated to increase close to inflation over current levels. The actual grant awards will be closely watched and if are lower, OSMB will un-allocate limitation to match the shortfall.

The Grants from the USFWS for CVA and BIG were projected by using actual spending trends. Based on the finding of adequate BIG projects and match funding, the agency increased the spending estimate in essential policy package 022. If large projects do not end up materializing during the biennium, OSMB will un-allocate limitation to match the shortfall.

DETAIL OF LOTTERY FUNDS, OTHER FUNDS, AND FEDERAL FUNDS REVENUE

		ORBITS		2021-23		2023-25		
Source	Fund	Revenue Acct	2019-2021 Actual	Legislatively Adopted	2021-23 Estimated	Agency Request	Governor's	Legislatively Adopted
Boat Registration Fees	Other	0210	\$ 15,290,625	\$ 14,382,772	\$ 14,688,507	\$ 14,394,735	\$ 14,394,735	\$ 14,394,735
Boat Title Fees	Other	0210	\$ 2,922,161	\$ 3,053,125	\$ 2,461,073	\$ 2,338,015	\$ 2,338,015	\$ 2,338,015
Charter Boats	Other	0210	\$ 13,700	\$ 14,700	\$ 13,700	\$ 13,425	\$ 13,425	\$ 13,425
Education Certificates	Other	0210	\$ 534,918	\$ 277,334	\$ 447,727	\$ 438,760	\$ 438,760	\$ 438,760
Aquatic Invasive Species	Other	0210	\$ 1,760,437	\$ 1,572,629	\$ 790,598	\$ 774,785	\$ 774,785	\$ 774,785
Guides & Outfitters	Other	0210	\$ 692,780	\$ 656,015	\$ 660,016	\$ 666,615	\$ 666,615	\$ 666,615
Waterway Access	Other	0210	\$ 1,954,686	\$ 1,366,726	\$ 2,429,352	\$ 2,380,760	\$ 2,380,760	\$ 2,380,760
Towed Watersports	Other	0210	\$ 44,820	\$ 11,036	\$ 40,630	\$ 39,800	\$ 39,800	\$ 39,800
Fines and Forfeitures	Other	0505	\$ 106,300	\$ 105,000	\$ 96,114	\$ 94,190	\$ 94,190	\$ 94,190
Interest Income	Other	0605	\$ 149,699	\$ 148,000	\$ 126,478	\$ 123,950	\$ 123,950	\$ 123,950
Sales Income	Other	0705	\$ -	\$ 6,000	\$ -	\$ -	\$ -	\$ -
Donations	Other	0905	\$ -	\$ -	\$ 2,500	\$ -	\$ -	\$ -
Other Revenue	Other	0975	\$ 55,447	\$ 100,000	\$ 144,188	\$ 147,036	\$ 147,036	\$ 147,036
Motorboat Fuel Tax	Other	1730	\$ 9,309,404	\$ 8,580,000	\$ 10,486,000	\$ 11,000,000	\$ 11,000,000	\$ 11,000,000
USCG - RBS	Federal	0995	\$ 4,163,133	\$ 4,527,812	\$ 4,134,618	\$ 4,648,650	\$ 4,648,650	\$ 4,648,650
USFWS - CVA	Federal	0995	\$ 958,012	\$ 1,959,538	\$ 1,948,239	\$ 1,575,698	\$ 1,575,698	\$ 1,575,698
USFWS - BIG	Federal	0995	\$ 289,537	\$ 110,000	\$ 350,000	\$ 750,000	\$ 750,000	\$ 750,000
USDI – AIS	Federal	0995	\$ 60,000	\$ 62,580	\$ -	\$ -	\$ -	\$ -
Total			\$ 38,305,659	\$ 36,933,267	\$ 38,819,740	\$ 39,386,419	\$ 39,386,419	\$ 39,386,419

DETAIL OF LOTTERY FUNDS, OTHER FUNDS, AND FEDERAL FUNDS REVENUE

Marine Board, Oregon State 2023-25 Biennium

Agency Number: 25000 Cross Reference Number: 25000-000-00-00-00000

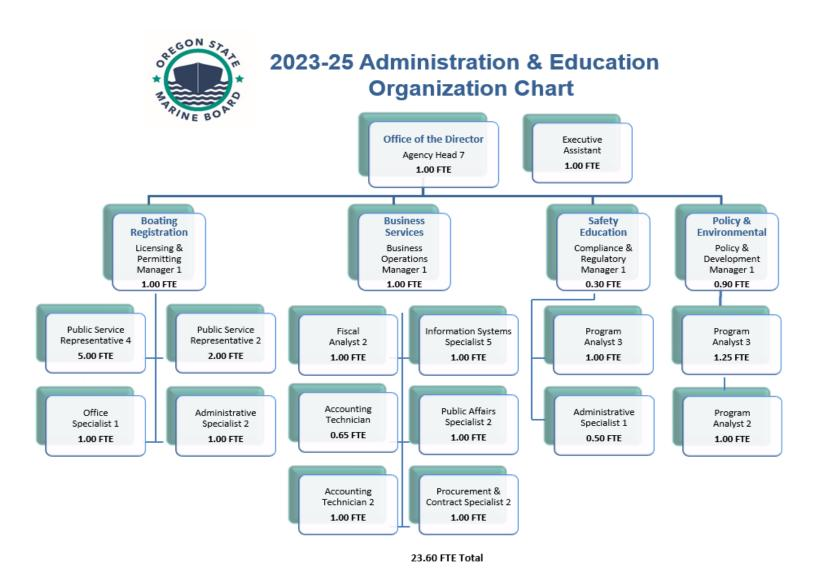
Source	2019-21 Actuals	2021-23 Leg Adopted Budget	2021-23 Leg Approved Budget	2023-25 Agency Request Budget	2023-25 Governor's Budget	2023-25 Leg. Adopted Budget
oourse.						
Other Funds	-		-			
Non-business Lic. and Fees	23,459,865	21,334,337	21,334,337	21,046,895	21,046,895	21,046,895
Fines and Forfeitures	106,575	105,000	105,000	94,190	94,190	94,190
Interest Income	149,698	148,000	148,000	123,950	123,950	123,950
Sales Income	-	6,000	6,000	-	-	-
Other Revenues	52,189	100,000	100,000	147,036	147,036	147,036
Federal Funds	(4,225)	-	-	-	-	-
Transfer In - Intrafund	17,250,006	19,263,860	19,400,242	21,719,913	21,719,913	21,719,913
Tsfr From Administrative Svcs	-	1,000,000	2,000,000	-	-	-
Tsfr From Transportation, Dept	9,309,404	8,580,000	8,580,000	11,000,000	11,000,000	11,000,000
Transfer Out - Intrafund	(17,250,006)	(19,263,860)	(19,400,242)	(21,719,913)	(21,719,913)	(21,719,913)
Total Other Funds	\$33,073,506	\$31,273,337	\$32,273,337	\$32,412,071	\$32,412,071	\$32,412,071
Federal Funds						
Other Revenues	53	-	-	-	-	-
Federal Funds	5,632,857	6,598,631	6,659,930	6,974,348	6,974,348	6,974,348
Total Federal Funds	\$5,632,910	\$6,598,631	\$6,659,930	\$6,974,348	\$6,974,348	\$6,974,348

Aç	gency Request
2023-25	Biennium

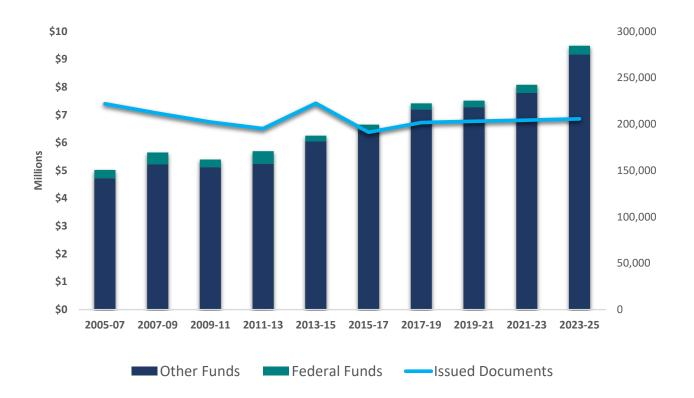
____ Governor's Budget Page ____



2023-25 Legislatively Adopted Budget Administration & Education Program



Primary Outcome Area: Secondary Outcome Area: Program Contact: Improving Government Healthy Environment Larry Warren, 503-378-2617



Program Overview

The Administration and Education Program includes support activities and operational elements that serve Oregon's boaters by efficiently carrying out the statutorily mandated activities with a focus on consistency, customer service, and reducing bureaucracy. Additionally, this program is responsible for implementing the mandatory boater education program and providing outreach and information to boaters.

Program Funding Request

The Marine Board is requesting that the Administration and Education Program be approved at the Continuing Service Level based on the 2021-2023 Legislatively Approved Budget. This includes \$9,119,197 of Other Funds and \$314,691 of Federal Funds for a total of \$9,433,888 and 23.60 FTE.

Program Description

The Oregon State Marine Board is Oregon's recreational boating agency, serving the recreational boating public through education, enforcement, access and environmental stewardship. OSMB's programs serve the owners of 158,570 registered boats, an estimated 300,000 non-registered boats, over 1,300 outfitters and guides, 70 charter vessel operators, 64 registered Clean Marinas, and 2,783 floating property owners. The Marine Board's focus on waterway stewardship integrates all components of boating in Oregon under one agency to serve the boater, reduce boating's impact on the environment and promote safe and respectful shared usage of Oregon's waterways.

The Administration Program is the boater services component of the Marine Board which plays an important part in implementing the Boating Safety Policy for the State of Oregon (ORS 830.100). The Administration Program includes internal and external services that are focused on efficiency, accountability, and customer engagement. These three traits guide the work of this program in dealing with both internal and external customers and set the overall tone for agency operations.

This program provides leadership to carry out the work of all agency programs in accordance with statutory obligations, by establishing an agency budget, collecting revenues, procuring supplies and services, providing facilities and equipment to accomplish the agency's mission, and establishing and updating policies and rules. This program engages other stakeholders for the purpose of waterway management and boating safety, and advocates on behalf of boaters with a variety of local, state, and federal agencies. This program engages boaters through education and public information outreach intended to make their boating experience safe and enjoyable. This program also engages boaters and other stakeholders on environmental issues to reduce the impact of boating on waterways. The mandatory education component is a statutorily mandated credential that is proof of completion of mandatory training.

To accomplish the work of this program, the agency partners with federal agencies including the U.S. Coast Guard, U.S. Army Corps of Engineers, U.S. Fish and Wildlife Service, Bureau of Land Management, and U.S. Forest Service. This program partners with state agencies, including Oregon Department of Fish and Wildlife, Oregon Parks and Recreation Department, Department of Environmental Quality, Department of State Lands, Columbia River Gorge Commission, and State Police. This program partners with port districts, park districts, county sheriffs, special districts, cities, private marina operators, volunteer instructors, and non-governmental organizations.

Cost drivers for this program are primarily personnel costs and services and supply costs. The program is leveraging technology to encourage more boaters to use online options for titling, registration, information, and education and has reduced print and traditional media costs through the use of social media. These approaches, however, only serve a portion of the boating public as the average age of registered boaters continues to increase and not all boaters have access to, or a willingness to use, technology-based options.

Program Justification and Link to 10-Year Outcome

All activities within the Administration Program are required to carry out the state recreational boating program outlined in ORS 830 and to act as the receiving agency for Sport Fish Restoration and Boating Trust Fund dollars available through the Federal Boating Safety Act. Approximately 48% of the Administrative Budget would be considered support services. The remainder of the budget and most personnel directly support the delivery of ORS 830 mandated programs. Administrative services comprise only 8.9% of the overall OSMB budget.

Agency Request	Governor's Budget	✓ Legislatively Adopted

The work in the Director's Office and Education Section directly supports Strategy 3 of the Safety Outcome Area (Ensure the safety of people in the community) by establishing regulations to address dangers, informing boaters of safety issues on waterways, and educating boaters on how to operate boats and rules governing operations. The Clean Marina and abandoned and derelict vessel removal activities directly support Strategy 1 in the Health Environment Outcome Area (Invest in programs that improve water quality and air quality) by keeping pollutants out of the waterways and removing potential hazards from the waterway.

Program Performance

The table below includes workload data contained in the above graphs

Biennium	Total Registration & Title Documents	Mandatory Education Cards	*Waterway Access Permits
2005-07	222,019	67,238	
2007-09	211,681	65,812	
2009-11	202,186	41,895	
2011-13	195,150	33,141	
2013-15	222,484	29,815	
2015-17	191,322	26,169	
2017-19	201,743	22,253	
2019-21	203,098	26,741	24,770
2021-23	204,387	22,284	24,146
2023-25	205,667	21,949	24,630

^{*}Waterway Access Permits are sold by both OSMB and ODFW. Above table only includes sales by OSMB.

Enabling Legislation/Program Authorization

ORS 830.082 – Mandatory boating safety education

ORS 830.110 - Powers and duties of board

ORS 830.115 – Boating survey

ORS 830.135 – State Marine Director

ORS 830.375 – Authorization required to hold marine events

ORS 830.435 – Ocean charter vessel license.

Funding Streams

General Fund is not appropriated to OSMB programs. ORS 830.140 requires that all funds received by the Marine Board are deposited in the Boating Safety, Law Enforcement and Facility Account and may only be used for the purpose of administering and enforcing provisions of ORS 830, for providing funds to law enforcement agencies to provide enforcement, and for providing funds to governmental agencies for construction and maintenance of boating facilities.

Administration and Education collects registration and fee revenues for all of OSMB programs, except the Aquatic Invasive Species Program. Agency revenues are as follows:

Excluding the dedicated Aquatic Invasive Species Fees, revenue is comprised of Registration & Titling fees (48.70%), Boating Fuel Tax (37.21%) Federal Grants (1.06%) Waterway Access (8.05%) Outfitter & Guides (2.26%), Mandatory Education (1.48%) Other (1.24%).

Significant Proposed Program Changes from 2021-23

The Marine Board is not requesting any significant program changes for the Administration and Education Program for the 2023-25 biennium and is requesting the program be maintained at the Current Service Level.

Program Unit Narrative

The Administration and Education Program is the leadership, outreach, revenue, finance, and boater services component of the Marine Board which plays a leading role in implementing the Boating Safety Policy for the State of Oregon (ORS 830.100).

The **Director's Office** is responsible for leading the agency and administering statewide boating programs and laws. This office supports the five-member Governor-appointed board, performs human resources tasks in liaison with DAS HRSD, writes and updates agency policies, and oversees all agency administration.

The **Titling and Registration** section is responsible for the Oregon state titling and registration of all motorized watercraft, sailboats 12 feet or longer, and floating homes. Major cost drivers of this program are database costs, personnel costs to assist customers and process transactions, and specialty printing and postage costs. OSMB invested in a new system platform in 2014 which increase efficiencies and reduce postage costs through enhancing online services and communication. The number of transactions that are completed online has increased every year since 2014 and is currently at 48%. OSMB continues to enhance its online store through NIC-USA (the e-commerce provider for the state) to provide customers additional online services, increase convenience and usage, and reduce overall processing costs.

The **Education** section coordinates statewide water safety programs including K-12 educational programs, the mandatory boating safety education program, the towed watersports education program, and watercraft rental safety. In addition to coordinating the education programs and providing vendor sponsored internet-based courses and exams, the Education Section also issues all the mandatory education cards and provides replacement cards when requested. Major cost drivers for this program are personnel, printing of cards and training materials, and postage.

The **Policy and Environmental** section managers strategic planning, agency rulemaking, stakeholder committees, abandoned and derelict vessel (ADV) removals, and the Clean Marina certification program. Clean Marina and ADV removals are environmentally focused and provide funding to help keep our waterways clean. Marinas that achieve the Clean Marina certification are authorized to fly a Clean Marina flag and are recognized on the OSMB website. The ADV subaccount provides up to \$150,000 biennially to assist with the cost of removing and discarding of abandoned boats less than 200 Gross Tons in Oregon waters. The primary customers are public agencies who have authority under the law to remove vessels. Both programs are very small and efficient with regards to overhead.

The **Business Services** section is responsible for all financial services and information technology (IT) for the agency. This seven-person section focuses on communications, budgeting, accounting, payroll, procurement, property control, cash management, federal grant administration, financial reporting, information services, and networking and desktop support. Additionally, Business Services manages statutorily mandated boater and fuel use surveys. The section handles all agency press releases, media inquiries, publications and social media regarding navigational hazards, boating safety advisories, and changes to rules and laws that affect boaters. The Business Services section serves internal customers, federal grant partners, local and state grantees, and staff in the Department of Administrative Services (DAS) and Legislative Fiscal Office. This section's major cost factors are rent, DAS service charges, IT support services, personnel costs, and costs for statutorily mandated surveys.

Revenues & Expenditures

The Administration & Education program records all revenue except for Aquatic Invasive Species and a Boating Facilities program contract. Two-thirds of the new Waterway Access Permit fee (effective January 1, 2020) is recorded as revenue in the Administration & Education Program, with the remaining one-third transferred to the Aquatic Invasive Species Program. Administration and Education revenue is transferred to Law Enforcement and Boating Facilities programs to match expenditures.

Programs within Admin-Education that are self-supporting are: Charter Boats and Mandatory Education. All other activities are supported by Boat Fuel Tax, Registration & Title fees, and the US Coast Guard Grant.

The U.S. Coast Guard's Recreational Boating Safety grant program provides funding for Oregon's participation in national boating coordination, a portion of safety education programs and assist in costs for operating the registration data system. OSMB exceeds the required match of \$1 state funds per \$1 grant funds.

In the 2022 February Legislative Session OSMB was given legislative approval to spend \$1 million in American Rescue Plan Act Coronavirus State Fiscal Recovery Funds during the 2021-23 biennium. The funds are to be used for the purpose of the Willamette River Abandoned and Derelict Vessel Response Project to remove Abandoned Derelict Vessels on the Willamette River. Policy Option Package 102 is requesting \$750,000 of the ARPA funds to be carried over to be spent in the 2023-25 biennium. OSMB has until December 31, 2024, to incur all costs related to the project.

Expenditure Summary:

Description	Other Funds	Federal Funds	Total	FTE
Personal Services	\$ 5,610,861	\$ -	\$ 5,610,861	
Services & Supplies	3,498,948	314,691	3,813,639	
Capital Outlay	-	-	-	
Special Payments	9,388	-	9,388	
Subtotal	\$ 9,119,197	\$ 314,691	\$ 9,433,888	23.60

Background & Trends

Nationwide, spending on recreational boating activities continues to see a growth while supply chain shortages drive steady demand. Coastal fisheries with stable long seasons continue to gain interest as inland fishing seasons are shorter. The diversification of boat types is in a high state of innovation as electric motor technologies continue to pioneer new possibilities in the future. On one spectrum recreational boats continue to get bigger, on the other spectrum small boats specifically paddle craft continue to gain popularity as a new boaters take to the water. Long-term economic outlook related to inflation and high fuel prices will likely have negative impacts counterbalancing some of the trends we have seen in motorized boating growth. Based on these competing and unknown forces, recreational boating will likely see a great deal of flux in the coming biennium and will be difficult to forecast.

In Oregon, the number of new boats entering the system has been stable for the last 10 years. However, the retention rate for currently registered motorized boats (the number of boats that renew their registrations each year) has been lower than historic averages resulting in net decreases in the number of registered boats in Oregon. While the registration numbers for 2021-2022 looked strong, the agency expects a decrease in motorboat registrations (new and renewals) in 2023 and 2024 because of the predicted economic downturn. Sales of the new waterway access permit have been stronger than expected. This too may be a result of the surge in outdoor recreation that has been reported because of the COVID restrictions on other activities.

ESSENTIAL PACKAGES 010 - 060

Purpose

Essential Package 010 | Vacancy Factor and Non-ORPICS Personal Services. The goal of this calculation is to project budget savings reasonably expected from staff turnover in the 2023-25 biennium, as well as changes in personal services not reflected in ORPICS.

Essential Package 022 | Cost of Phased-out Programs and One-time Cost. To reflect special expenditures that occur in the biennium and align the federal expenditures with the federal revenues.

Essential Package 031 | Standard Inflation. To recognize the general increase of prices in expenditures.

How Achieved

Essential Package 010 | Vacancy Factor and Non-ORPICS Personal Services. The DAS CFO provides data on employee transfers and separations to use in projecting savings from vacancies.

Essential Package 022 | Cost of Phased-out Programs and One-time Cost. This package includes the phase out of ARPA funds that were received as a transfer in from DAS in the 2021-23 biennium and the expenditure limitation that was given during February Legislative Session. Also, \$50,000 of federal funds were phased out from the NOAA grant that are not anticipated to continue in future biennia.

Essential Package 031 | Standard Inflation. The biennial inflation is applied at 4.2 percent to most Services and Supplies, non-ORPICS Personal Services cost, and some Special Payments; 8.8% to Professional Services accounts.

Staffing Impact

No staffing impact is foreseen.

Quantifying Results These packages maintain operations at the service level of the 2021-23 Legislatively Approved Budget and realign expenditures to better reflect program activity.

Revenue Sources

Current revenues from fuel tax, program fees and registrations, and federal grants.

✓ Legislatively Adopted Agency Request Governor's Budget

POLICY OPTION PACKAGE 100 - BOATING SAFETY ADVOCATE PROGRAM

Purpose

This package expands the current 0.5 FTE dedicated to the Towed Watersports Education Program implementation to 1.0 FTE to broaden the position so that it serves not only towed watersports participants, but all motorized boaters and nonmotorized boaters in the greater Portland area.

A full-time position would allow the incumbent to build relationships with stakeholders and stakeholder groups and can further our vision of bringing more equitable access to boating safety information and boating opportunities. This position will collaborate with the Boating Safety Advocates and apply the same work to the Metro area. Boating Safety Advocates will teach boating safety, coordinate with area law enforcement when appropriate, gather data and information as needed by the Marine Board, and monitor local boating activities for safety and compliance.

For more information on the Boating Safety Advocates please see the Policy Option Package 100 under the Law Enforcement Program.

How Achieved This package will be funded by a reduction in ending balance of \$103,006.

Staffing Impact Under the Administration & Education Program this will add 0.50 FTE.

Quantifying Results This package will allow the agency to expand its engagement with boaters and non-boaters alike in the Metro area by adding \$103,006 to the Personal Services budget.

Revenue Sources Current revenues from fuel tax, program fees and registrations, and federal grants.

POLICY OPTION PACKAGE 101 - POSITION MANAGEMENT PLAN

Purpose To reflect in ORBITS/ORPICS the Class Title of the Registration Manager and the Policy and Environmental

Manager that is related to the job description and duties that they have been performing in the last years.

How Achieved The positions are reclassified to Licensing and Permitting Manager 1 and Policy and Development Manager 1 in

ORPICS. This is only a technical adjustment that does not have any fiscal impact on final expenditure level.

Staffing Impact Since this is only a technical adjustment, there is no change in the FTE.

Quantifying Results This package will allow the agency to reflect its correct classification titles for the two manager positions without

adding any additional labor costs to the Personal Services budget.

Revenue Sources No fiscal impact, N/A.

POLICY OPTION PACKAGE 102 - ARPA CSFRF LIMITATION REQUEST

Purpose To carry over the unused limitation received from February 2022 Legislative session to spend the \$1 million in

American Rescue Plan Act Coronavirus State Fiscal Recovery Funds.

How Achieved The package adds \$750,000 to Services and Supplies to be used to carry out the Willamette River Abandoned and

Derelict Vessel Response project that is funded by the ARPA CSFRF.

Staffing Impact There is no staffing impact from this package.

Quantifying Results This package will allow OSMB to finish spending the \$1 million funds given as a transfer by DAS and received

under ARPA CSFRF. OSMB has until December 31, 2024, to incur all costs related to the project.

Revenue Sources OSMB received \$1 million as a transfer in from DAS during the 2021-23 biennium. Therefore, OSMB will continue

spending from the beginning balance of ARPA funds that carry over into the 2023-25 biennium.

Agency Request Governor's Budget ✓ **Legislatively Adopted**

POLICY PACKAGE 810 - STATEWIDE ADJUSTMENTS

Purpose Policy Package 810 | Statewide Adjustments. SB 5506 authorizes changes to appropriations and expenditure

limitations for the biennium ending June 30, 2025.

How Achieved Policy Package 810 | Statewide Adjustments. This package reduces services and supplies by \$51,334 reflecting

adjustments to statewide government service charges, Attorney General charges and other services and supplies.

Staffing Impact None of these packages require changes to the FTE.

Quantifying Results Package 810 will reduce expenditures in Services and Supplies by \$51,334.

Revenue Sources Current revenues from fuel tax, program fees and registrations and federal grants.

Marine Board, Oregon State

Pkg: 010 - Vacancy Factor and Non-ORPICS Personal Services

December 1	General Fund	Lottery Funds	Other Funds	Federal Funds	Nonlimited Other Funds	Nonlimited Federal Funds	All Funds
Description							
Personal Services							
Pension Obligation Bond	-	-	(2,871)	-	-		(2,871)
Unemployment Assessments	-	-	305	-	-	. <u>-</u>	305
Mass Transit Tax	-	-	1,575	-	-	<u>-</u>	1,575
Vacancy Savings	-	-	(111,117)	-	-	-	(111,117)
Total Personal Services	-	-	(\$112,108)	-	-	· -	(\$112,108)
Total Expenditures							
Total Expenditures	-	-	(112,108)	-	-	-	(112,108)
Total Expenditures	-	-	(\$112,108)	-	-	· -	(\$112,108)
Ending Balance							
Ending Balance	-	-	112,108	-	-		112,108
Total Ending Balance	-	-	\$112,108	-	-		\$112,108

Agency Request	Governor's Budget	
2023-25 Biennium	Page	Essential and

Marine Board, Oregon State

Pkg: 022 - Phase-out Pgm & One-time Costs

Description	General Fund	Lottery Funds	Other Funds	Federal Funds	Nonlimited Other Funds	Nonlimited Federal Funds	All Funds
•							
Revenues							
Federal Funds	-			(50,000)	-		(50,000)
Tsfr From Administrative Svcs	-		- (2,000,000)	-	-	-	(2,000,000)
Total Revenues	<u> </u>		- (\$2,000,000)	(\$50,000)			(\$2,050,000)
Services & Supplies							
Professional Services	-		- (1,000,000)	(50,000)	-		(1,050,000)
Other Services and Supplies	-			-	-	. <u>-</u>	-
Total Services & Supplies	-		- (\$1,000,000)	(\$50,000)			(\$1,050,000)
Total Expenditures							
Total Expenditures	-		- (1,000,000)	(50,000)	-		(1,050,000)
Total Expenditures	-		- (\$1,000,000)	(\$50,000)			(\$1,050,000)
Ending Balance							
Ending Balance	-		- (1,000,000)	-	-		(1,000,000)
Total Ending Balance	-		- (\$1,000,000)	-		-	(\$1,000,000)

Agency Request	Governor's Budget	Legislatively Adopted
2023-25 Biennium	Page	Essential and Policy Package Fiscal Impact Summary - BPR013

Marine Board, Oregon State Pkg: 031 - Standard Inflation

Description	General Fund	Lottery Funds	Other Funds	Federal Funds	Nonlimited Other Funds	Nonlimited Federal Funds	All Funds
Services & Supplies							
Instate Travel	-	-	1,421	-	-	-	1,421
Out of State Travel	-	-	575	261	-	-	836
Employee Training	-	-	1,162	126	-	-	1,288
Office Expenses	-	-	10,577	87	-	-	10,664
Telecommunications	-	-	3,296	-	-	-	3,296
State Gov. Service Charges	-	-	132,324	-	-	-	132,324
Data Processing	-	_	3,795	-	_	-	3,795
Publicity and Publications	-	-	6,042	1,790	-	-	7,832
Professional Services	-	_	30,710	2,751	_	-	33,461
IT Professional Services	-	-	1,052	12,352	-	-	13,404
Attorney General	-	_	16,797	-	-	-	16,797
Dues and Subscriptions	-	_	381	583	-	-	964
Facilities Rental and Taxes	-	_	24,478	-	-	-	24,478
Other Services and Supplies	-	-	12,835	2,310	-	-	15,145
Expendable Prop 250 - 5000	-	-	169	-	-	-	169
IT Expendable Property	-	-	3,125	-	-	-	3,125
Total Services & Supplies	-	-	\$248,739	\$20,260	-	-	\$268,999
Special Payments							
Dist to Counties	-	-	378	-	-	-	378
Total Special Payments	-	-	\$378	-	-	-	\$378

Agency Request	Governor's Budget	Legislatively Adopted
2023-25 Biennium	Page	Essential and Policy Package Fiscal Impact Summary - BPR013

Marine Board, Oregon State Pkg: 031 - Standard Inflation

Cross Reference Name: Administration / Education Cross Reference Number: 25000-001-00-00-00000

Description	General Fund	Lottery Funds	Other Funds	Federal Funds	Nonlimited Other Funds	Nonlimited Federal Funds	All Funds
Total Expenditures							
Total Expenditures	-	-	249,117	20,260	-	-	269,377
Total Expenditures	-		\$249,117	\$20,260	-	-	\$269,377
Ending Balance							
Ending Balance	-	-	(249,117)	(20,260)	-	-	(269,377)
Total Ending Balance	-	-	(\$249,117)	(\$20,260)	-	-	(\$269,377)

____ Agency Request 2023-25 Biennium

__ Governor's Budget
Page ____

_____ Legislatively Adopted
Essential and Policy Package Fiscal Impact Summary - BPR013

Marine Board, Oregon State Pkg: 092 - Statewide AG Adjustment

Description	General Fund	Lottery Funds	Other Funds	Federal Funds	Nonlimited Other Funds	Nonlimited Federal Funds	All Funds
Services & Supplies							
Attorney General	-	-	-	-	-	-	<u>-</u>
Total Services & Supplies	-	-	-	-	-	. <u>-</u>	-
Total Expenditures Total Expenditures	_	_	-	<u>-</u>	_	. <u>-</u>	_
Total Expenditures	-	-	-	-	-	-	-
Ending Balance							
Ending Balance	-	-	-	-	-	-	-
Total Ending Balance	-	-	-	-	-	-	-

Agency Request	Governor's Budget	Legislatively Adopte
2023-25 Biennium	Page	Essential and Policy Package Fiscal Impact Summary - BPR01

Marine Board, Oregon State

Pkg: 093 - Statewide Adjustment DAS Chgs

Cross Reference Name: Administration / Education Cross Reference Number: 25000-001-00-00-00000

Description	General Fund	Lottery Funds	Other Funds	Federal Funds	Nonlimited Other Funds	Nonlimited Federal Funds	All Funds
Services & Supplies							
State Gov. Service Charges	-	-	-	-	-	. <u>-</u>	-
Other Services and Supplies	-	-	-	-	-	-	-
Total Services & Supplies	-	-	-	-	-		-
Total Expenditures							
Total Expenditures	-	-	-	-	-	-	-
Total Expenditures	-	-	-	-	-		-
Ending Balance							
Ending Balance	-	-	-	-	-	-	-
Total Ending Balance	-	-	-	-	-	-	-

_____ Agency Request _____ Governor's Budget
2023-25 Biennium Page ______ Essential and Po

Marine Board, Oregon State

Pkg: 100 - Boating Safety Advocate Program

Description	General Fund	Lottery Funds	Other Funds	Federal Funds	Nonlimited Other Funds	Nonlimited Federal Funds	All Funds
Personal Services	•						
Class/Unclass Sal. and Per Diem	-	-	66,012	-	-	-	66,012
Empl. Rel. Bd. Assessments	-	-	27	-	-	-	27
Public Employees' Retire Cont	-	-	11,830	-	-	-	11,830
Social Security Taxes	-	-	5,050	-	-	-	5,050
Paid Family Medical Leave Insurance	-	-	264	-	-	-	264
Worker's Comp. Assess. (WCD)	-	-	23	-	-	· -	23
Flexible Benefits	-	<u>-</u>	19,800	<u>-</u>	<u>-</u>	<u>-</u>	19,800
Total Personal Services	-	-	\$103,006	-	-	<u> </u>	\$103,006
Total Expenditures							
Total Expenditures	-	-	103,006	-	-	-	103,006
Total Expenditures	-	-	\$103,006	-		-	\$103,006
Ending Balance							
Ending Balance	-	-	(103,006)	-	-	. <u>-</u>	(103,006)
Total Ending Balance	-	-	(\$103,006)	-	•	-	(\$103,006)
Total FTE							
Total FTE							0.50
Total FTE	-	-	-	-	-		0.50

Agency Request	Governor's Budget	Legislatively Adopted
2023-25 Biennium	Page	Essential and Policy Package Fiscal Impact Summary - BPR013

Marine Board, Oregon State
Pkg: 102 - ARPA CSFRF Limitation Request

Cross Reference Name: Administration / Education Cross Reference Number: 25000-001-00-00-00000

Description	General Fund	Lottery Funds	Other Funds	Federal Funds	Nonlimited Other Funds	Nonlimited Federal Funds	All Funds
Services & Supplies							
Other Services and Supplies	-		- 750,000	-	-	<u>-</u>	750,000
Total Services & Supplies	<u>-</u>		- \$750,000	-		_	\$750,000
Total Expenditures							
Total Expenditures	-		- 750,000	-	-	-	750,000
Total Expenditures	-		- \$750,000	-	-	-	\$750,000
Ending Balance							
Ending Balance	-		- (750,000)	-	-	_	(750,000)
Total Ending Balance	-		- (\$750,000)	-	-	-	(\$750,000)

____ Agency Request 2023-25 Biennium

__ Governor's Budget
Page ____

_____ Legislatively Adopted
Essential and Policy Package Fiscal Impact Summary - BPR013

Marine Board, Oregon State
Pkg: 810 - Statewide Adjustments

Cross Reference Name: Administration / Education Cross Reference Number: 25000-001-00-00-00000

Description	General Fund	Lottery Funds	Other Funds	Federal Funds	Nonlimited Other Funds	Nonlimited Federal Funds	All Funds
Services & Supplies							
State Gov. Service Charges	-	-	(19,897)	-	-	-	(19,897)
Attorney General	-	-	(6,823)	-	-	-	(6,823)
Other Services and Supplies	-	-	(24,614)	-	-		(24,614)
Total Services & Supplies	-		(\$51,334)	-	•		(\$51,334)
Total Expenditures							
Total Expenditures	-	-	(51,334)	-	-		(51,334)
Total Expenditures	-		(\$51,334)				(\$51,334)
Ending Balance							
Ending Balance	-	-	51,334	-	-	-	51,334
Total Ending Balance	-		- \$51,334	-		· -	\$51,334

____ Agency Request 2023-25 Biennium

__ Governor's Budget
Page ____

_____ Legislatively Adopted
Essential and Policy Package Fiscal Impact Summary - BPR013

DETAIL OF LOTTERY FUNDS, OTHER FUNDS, AND FEDERAL FUNDS REVENUE

		ORBITS		2021-23			2023-25	
Source	Fund	Revenue Acct	2019-2021 Actual	Legislatively Adopted	2021-23 Estimated	Agency Request	Governor's	Legislatively Adopted
Boat Registration Fees	Other	0210	\$ 15,290,625	\$ 14,382,772	\$ 14,688,507	\$ 14,394,735	\$ 14,394,735	\$ 14,394,735
Boat Title Fees	Other	0210	\$ 2,922,161	\$ 3,053,125	\$ 2,461,073	\$ 2,338,015	\$ 2,338,015	\$ 2,338,015
Charter Boats	Other	0210	\$ 13,700	\$ 14,700	\$ 13,700	\$ 13,425	\$ 13,425	\$ 13,425
Education Certificates	Other	0210	\$ 534,918	\$ 277,334	\$ 447,727	\$ 438,760	\$ 438,760	\$ 438,760
Waterway Access	Other	0210	\$ 1,954,686	\$ 1,366,726	\$ 2,429,352	\$ 2,380,760	\$ 2,380,760	\$ 2,380,760
Towed Watersports	Other	0210	\$ 44,820	\$ 11,036	\$ 40,630	\$ 39,800	\$ 39,800	\$ 39,800
Fines and Forfeitures	Other	0505	\$ 106,300	\$ 105,000	\$ 96,114	\$ 94,190	\$ 94,190	\$ 94,190
Interest Income	Other	0605	\$ 125,316	\$ 136,865	\$ 105,877	\$ 103,760	\$ 103,760	\$ 103,760
Sales Income	Other	0705	\$ -	\$ 286	\$ -	\$ -	\$ -	\$ -
Donations	Other	0905	\$ -	\$ -	\$ 2,500	\$ -	\$ -	\$ -
Other Revenue	Other	0975	\$ (101,605)	\$ 16,664	\$ 16,808	\$ 16,470	\$ 16,470	\$ 16,470
Motorboat Fuel Tax	Other	1730	\$ 9,309,404	\$ 8,580,000	\$ 10,486,000	\$ 11,000,000	\$ 11,000,000	\$ 11,000,000
Transfer In – Intrafund	Other	1010	\$ 151,800	\$ -	\$ -	\$ -	\$ -	\$ -
Transfer Out – Intrafund	Other	2020	\$(17,250,006)	\$(19,400,242)	\$(20,525,327)	\$ (21,719,913)	\$ (21,719,913)	\$(21,719,913)
USCG – RBS	Federal	0995	\$ 153,371	\$ 344,431	\$ 166,707	\$ 314,691	\$ 314,691	\$ 314,691
Total			\$ 13,255,490	\$ 8,888,697	\$ 10,429,668	\$ 9,414,693	\$ 9,414,693	\$ 9,414,693

Agency Request Governor's Budget

✓ Legislatively Adopted

DETAIL OF LOTTERY FUNDS, OTHER FUNDS, AND FEDERAL FUNDS REVENUE

Marine Board, Oregon State 2023-25 Biennium

Agency Number: 25000 Cross Reference Number: 25000-001-00-00-00000

Source	2019-21 Actuals	2021-23 Leg Adopted Budget	2021-23 Leg Approved Budget	2023-25 Agency Request Budget	2023-25 Governor's Budget	2023-25 Leg. Adopted Budget
Course						
Other Funds						•
Non-business Lic. and Fees	20,761,139	19,105,693	19,105,693	19,605,495	19,605,495	19,605,495
Fines and Forfeitures	106,575	105,000	105,000	94,190	94,190	94,190
Interest Income	125,315	136,865	136,865	103,760	103,760	103,760
Sales Income	-	286	286	-	-	-
Other Revenues	(101,605)	16,664	16,664	16,470	16,470	16,470
Transfer In - Intrafund	151,800	-	-	-	-	-
Tsfr From Administrative Svcs	-	1,000,000	2,000,000	-	-	-
Tsfr From Transportation, Dept	9,309,404	8,580,000	8,580,000	11,000,000	11,000,000	11,000,000
Transfer Out - Intrafund	(17,250,006)	(19,263,860)	(19,400,242)	(21,719,913)	(21,719,913)	(21,719,913)
Total Other Funds	\$13,102,622	\$9,680,648	\$10,544,266	\$9,100,002	\$9,100,002	\$9,100,002
Federal Funds						
Federal Funds	153,371	294,431	344,431	314,691	314,691	314,691
Total Federal Funds	\$153,371	\$294,431	\$344,431	\$314,691	\$314,691	\$314,691

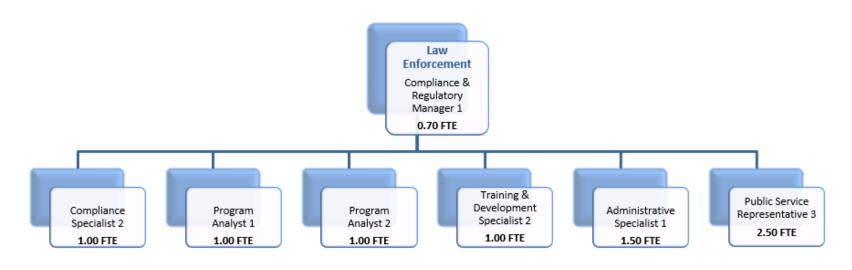
Aç	gency Request
2023-25	Biennium



2023-25 Legislatively Adopted Budget Law Enforcement Program

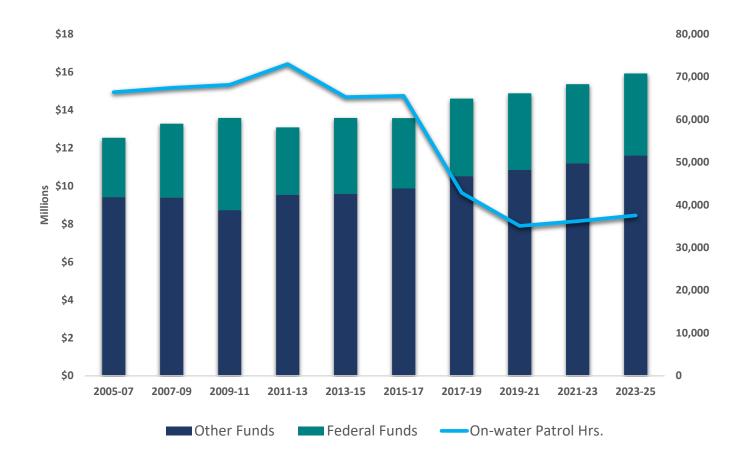


2023-25 Law Enforcement Organization Chart



8.70 FTE Total

 Primary Outcome Area: Secondary Outcome Area: Program Contact: Safety Healthy Environment Larry Warren, 503-378-2617



Agency Request

Governor's Budget

✓ Legislatively Adopted

Program Overview

The Law Enforcement Program provides statewide boating law administration and contracts for boating law enforcement and related services on over 600 boatable lakes, 75 major rivers, and 15 estuaries totaling more than 787,000 acres of water.

Program Funding Request

The Marine Board is requesting that the Law Enforcement Program be approved at the Continuing Service Level based on the 2021-2023 Legislatively Approved Budget. This includes \$12,038,695 of Other Funds and \$4,333,959 of Federal Funds for a total of \$16,372,654 and 8.70 FTE. At this funding level the agency expects to achieve 37,544 on-water patrol hours by our law enforcement partners.

Program Description

The Law Enforcement Program provides funds to 32 county sheriff's offices and the Oregon State Police (OSP) to serve boaters and enforce laws on Oregon's waterways. Funding allocation is primarily based on boat use within the county's jurisdiction. Safety patrols target critical boating safety issues including boating under the influence, life jackets, and compliance with education requirements. When on patrol, deputies and troopers also conduct boat inspections to improve compliance, checking for required safety equipment and proper documentation.

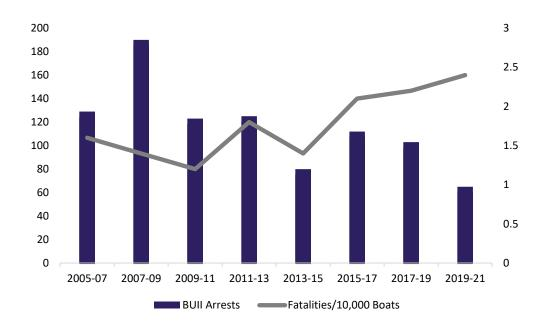
Program Justification and Link to Long Term Outcomes

The purpose of the Law Enforcement Program is to further the Marine Board's mission by providing for safety on our waterways. Funding provided by the Marine Board, and through the Marine Board from the federal Sport Fish Restoration and Boating Trust Fund, provides a significant of the marine patrol funding for 32 county sheriff's offices and currently provides funding for 5 OSP Fish and Wildlife Troopers and one dedicated outfitter guide enforcement officer. The sheriff's deputies and OSP troopers are the primary source for providing boating safety enforcement on Oregon's waterways, including making sure boaters comply with boat operation rules, they carry and use the correct safety equipment, and hazards are mitigated on our waterways.

These efforts support Strategy 3.1 by increasing public safety presence and integrating state and local enforcement. They also support Strategy 3.3 by assisting coordination and response to marine related disasters. Although not a mission of the Marine Board, the assets we provide can be used by local authorities in the event of natural or other water-based disasters, or emergencies such as search and rescue and body recoveries.

Program Performance

One of the key measures for waterway safety is the number of boater fatalities in Oregon. Success is measured by the reduction in the number of boater fatalities.



	Fatalities			
	/ 10,000	BUII	On-water	
Biennium	Boats	Arrests	Patrol Hrs.	Contract \$
2005-07	1.6	129	66,375	\$10,286,608
2007-09	1.4	190	67,397	\$11,586,471
2009-11	1.2	123	68,096	\$12,052,525
2011-13	1.8	125	71,126	\$12,238,078
2013-15	1.4	80	61,808	\$11,438,948
2015-17	2.1	112	60,634	\$11,850,985
2017-19	2.2	103	42,805	\$12,674,102
2019-21	2.4	65	35,082	\$11,141,159

- Oregon in 2020 saw a sharp increase in boating-related fatalities and incidents with many of the deaths being preventable with basic boating safety practices.
- The number of boating incidents and fatalities has been high for four years in a row, with much of the growth
 coming from the non-motorized boating segment. Many operators of small paddle craft don't see themselves
 as boaters and don't recognize the need for basic safety precautions and equipment.
- Wildfires of 2020 impacted recreational boating on several waterways. Waterway obstructions that can create
 a life safety issue for boaters continues to increase in numbers while requiring more agency staff time and
 marine law enforcement resources.
- Nationally, 85% of people who drown in recreational boating accidents were not wearing a life jacket. State
 law requires life jackets to be worn by youth under 13 and by persons navigating class three or larger
 whitewater. Encouraging boaters to wear their lifejackets, particularly in riskier situations such as solo
 operation, near coastal bar crossings, and cold-water boating continues to be an agency priority.

Enabling Legislation/Program Authorization

ORS 830.110 Powers and duties of the board ORS 830.140 Boating Safety, Law Enforcement and Facility Account

Funding Streams

General Fund is not appropriated to Marine Board programs. Per ORS 830.140, all funds received by the Marine Board are deposited in the Boating Safety, Law Enforcement and Facility Account and may only be used for the purpose of administering and enforcing provisions of ORS 830, for providing funds to law enforcement agencies to provide enforcement, and for providing funds for construction and maintenance of boating facilities and for boating equipment and safety education.

The Law Enforcement Program is funded by boat registration and titling fees, marine fuel tax revenues, and the US Coast Guard's Recreational Boater Safety Grant.

Twenty-six percent of the program funds are from a competitive grant administered by the USCG Recreational Boating Safety program. A 50% match is required, but the Marine Board normally matches at 200%.

Significant Proposed Program Changes from 2023-25

The Marine Board is not requesting any significant program changes for the Law Enforcement Program for the 2023-25 biennium and is requesting the program be maintained at the Current Service Level.

Program Unit Narrative

About 90% of the Law Enforcement program budget is special payments to state and county law enforcement partners through inter-agency and intergovernmental agreements for patrol services, training, and boat equipment. Each county and the State Police enter into an agreement with Marine Board for services to support the Marine Board boating safety mission, including on-water patrols, shore patrols, obstruction removal, derelict and abandoned vessel removal, school-based education programs, patrol vessel procurement, towing vehicle leases, vessel maintenance, and other related functions. The remainder of program funds are spent on Marine Board personnel costs, services and supplies, and Marie Board sponsored training events directly supporting law enforcement partners.

Marine Board staff provide specifications and subject matter expertise for patrol vessel procurement, conduct inspections at boat builders during the construction of Marine Board funded boats, monitor boat maintenance, and coordinate repairs. In addition, the Marine Board procures and places waterway markers (buoys and signs) and coordinates the removal of waterway obstructions that are an extraordinary hazard to navigation (mostly downed trees on rivers).

The Marine Board provides marine-specific training to county and state law enforcement officers to improve skills, safety, and effectiveness. These courses include swift water survival and rescue training, a two-week basic marine academy, one week drift boat course to learn to read whitewater and navigate nonmotorized vessels through class III rapids, a three-day personal watercraft patrol-and-operation course, and a one-week jet boat course that focuses on operation in whitewater in restricted environments. Costs include instructors, materials, and lodging.

Outfitter Guide licensing is managed within the Law Enforcement Program. Oregon's outfitter guide laws, ORS 704, ensures that all persons who take customers-for-hire into Oregon's outdoors for fishing, hunting, biking, hiking or other outdoor activities are properly licensed, insured, and bonded. The program licenses over 1,300 outfitters and guides statewide and approximately 70 charter vessel operators. Agency staff chairs the guide advisory committee to review and update rules and regulations, address industry concerns, and ensure safe and legal operation. Most outfitter guides are fishing guides operating within Oregon's boating community, so there is strong benefit to managing this program parallel to other aspects of Oregon's recreational boating program.

Agency Request

Governor's Budget

 $\checkmark \ \ Legislatively \ Adopted$

Revenues & Expenditures

Revenues are detailed on form BPR012 which is included later in this tab.

Activities are supported by boat fuel tax, registration and title fees, and the US Coast Guard's Recreational Boater Safety Grant. All expenditures in the Law Enforcement program are covered by revenues transferred from the Administration & Education program.

The U.S. Coast Guard's Recreational Boater Safety grant provides funding for Law Enforcement contracts and boat purchases. Special payments to counties and the Oregon State Police account for approximately 90% of the grant award budget. The required match is \$1 state funds per every \$1 grant funds. The actual budgeted match is 70% state funds to 30% federal funds.

Expenditure Summary:

Description	Other Funds	Federal Funds	Total	FTE
Personal Services	\$ 1,651,601	\$ 45,987	\$ 1,697,588	
Services & Supplies	521,864	-	521,864	
Capital Outlay	-	-	-	
Special Payments	9,865,230	4,287,972	14,153,202	
Subtotal	\$ 12,038,695	\$ 4,333,959	\$ 16,372,654	8.70

Background & Trends

Oregon continues to see growth and participation in outdoor nature-based activities, including recreational boating and more specifically non-motorized boating. This contributes to the continued high number of boating fatalities, increased user conflict, conflict between boating and non-boating user groups, and a higher level of public interest and expectation in Marine Board enforcement strategies and actions. Boater inexperience especially on cold and hazardous waterways continues to be a large factor of boating fatalities. Balancing available resources with increases in use, managing user conflict, effectively enforcing new regulations, and working to educate and prevent boating-related fatalities will be the primary focus of the Marine Board in 2023-25. This will require continued modernization of our boater education resources, and improved outreach efforts to engage all boaters in propagating the boating safety mission.

ESSENTIAL PACKAGES 010 - 060

Purpose <u>Essential Package 010 | Vacancy Factor and Non-ORPICS Personal Services.</u> The goal of this calculation

is to project budget savings reasonably expected from staff turnover in the 2023-25 biennium, as well as

changes in personal services not reflected in ORPICS.

<u>Essential Package 031 | Standard Inflation</u>. To recognize the general increase of prices in expenditures.

How Achieved <u>Essential Package 010 | Vacancy Factor and Non-ORPICS Personal Services.</u> The DAS CFO provides data

on employee transfers and separations to use in projecting savings from vacancies.

Essential Package 031 | Standard Inflation. The biennial inflation is applied at 4.2 percent to most Services

and Supplies and non-ORPICS Personal Services cost, and some Special Payments; 8.8 percent to

Professional Services.

Staffing Impact No staffing impact is foreseen.

Quantifying Results These packages maintain operations at the service level of the 2021-23 Legislatively Approved Budget and

realign expenditures to better reflect program activity.

Revenue Sources Current revenues from fuel tax, program fees and registrations, and federal grants.

POLICY OPTION PACKAGE 100 - BOATING SAFETY ADVOCATE PROGRAM

Purpose

ORS 830.100 states the following: "It is the policy of this state to promote safety for persons and property in and connected with the use, operation and equipment of boats and to promote uniformity of laws relating thereto." In addition, ORS 830.110 states that the board shall have the power and duty to: (7) Publicize the advantage of safe boating; and (11) Publish and distribute to the interested public the boating laws of this state and resumes or explanations of those laws.

The Marine Board continues to see an increase in boating-related fatalities with many deaths being preventable with basic boating safety practices. Historically, marine law enforcement officers carried water safety messaging into local schools and communities, but that is no longer feasible in many communities. As more and more Oregonians recreate on or near the water each year, the Marine Board seeks a new methodology to deliver boating and water safety education into local communities using local passionate boaters who know their communities.

The purpose of the position is to engage with schools, communities, boating groups, and organizations to deliver boating and water safety education. Engagement efforts include developing and delivering focused, relevant, and effective messaging to recreational boaters of all types and all communities. The position works to identify and build partnerships to promulgate boating safety and water safety awareness specially to underserved communities, rural boating organizations, and new boaters.

How Achieved

This package will reduce special payments by \$171,045 and then absorb the other \$171,045 through its ending balance.

Staffing Impact

This package adds five full time seasonal employees to the Law Enforcement Program for a total of 2.50 FTE

Quantifying Results This package will allow the agency to increase hours dedicated to promoting boating safety by adding \$342,090 to the Personal Services budget and reducing special payments by \$171,045.

Revenue Sources

Current revenues from fuel tax, program fees and registrations, and federal grants.

✓ Legislatively Adopted Agency Request Governor's Budget

Marine Board, Oregon State

Pkg: 010 - Vacancy Factor and Non-ORPICS Personal Services

Cross Reference Name: Law Enforcement Program Cross Reference Number: 25000-002-00-00-00000

Description	General Fund	Lottery Funds	Other Funds	Federal Funds	Nonlimited Other Funds	Nonlimited Federal Funds	All Funds
Description							
Personal Services							
Temporary Appointments	-	-	-	1,722	-	. <u>-</u>	1,722
Pension Obligation Bond	-	-	(4,621)	-	-	. <u>-</u>	(4,621)
Social Security Taxes	-	-	-	132	-	. <u>-</u>	132
Unemployment Assessments	-	-	12	-	-	. <u>-</u>	12
Mass Transit Tax	-	-	(32)	-	-	-	(32)
Vacancy Savings	-	-	(57,242)	-	-	· -	(57,242)
Total Personal Services	-	-	(\$61,883)	\$1,854		-	(\$60,029)
Total Expenditures							
Total Expenditures	-	-	(61,883)	1,854	-	-	(60,029)
Total Expenditures	-	-	(\$61,883)	\$1,854			(\$60,029)
Ending Balance							
Ending Balance	-	-	61,883	(1,854)	-		60,029
Total Ending Balance	-	-	\$61,883	(\$1,854)		-	\$60,029

Agency Request	Governor's Budget	Legislatively Adopted
2023-25 Biennium	Page	Essential and Policy Package Fiscal Impact Summary - BPR013

Marine Board, Oregon State
Pkg: 022 - Phase-out Pgm & One-time Costs

Cross Reference Name: Law Enforcement Program Cross Reference Number: 25000-002-00-000000

Description	General Fund	Lottery Funds	Other Funds	Federal Funds	Nonlimited Other Funds	Nonlimited Federal Funds	All Funds
Special Payments							
Dist to Counties	-	-	-	-	-	-	-
Total Special Payments	-	-	-	-	-	-	-
Total Expenditures							
Total Expenditures Total Expenditures	-						- -
Ending Balance							
Ending Balance	-		-	-	-	-	
Total Ending Balance	-	-	-	-	<u>-</u>	-	<u>-</u>

Agency Request	Governor's Budget	Legislatively Adopte
2023-25 Biennium	Page	Essential and Policy Package Fiscal Impact Summary - BPR01

Marine Board, Oregon State Pkg: 031 - Standard Inflation

Cross Reference Name: Law Enforcement Program Cross Reference Number: 25000-002-00-000000

Description	General Fund	Lottery Funds	Other Funds	Federal Funds	Nonlimited Other Funds	Nonlimited Federal Funds	All Funds
Services & Supplies							
Instate Travel	-	-	6,131	-	-	-	6,131
Out of State Travel	-	-	136	-	-	-	136
Employee Training	-	-	895	-	-	-	895
Office Expenses	-	-	568	-	-	· -	568
Telecommunications	-	-	452	-	-	-	452
Publicity and Publications	-	-	2,228	-	-	. <u>-</u>	2,228
Professional Services	-	-	4,037	-	-	. <u>-</u>	4,037
IT Professional Services	-	-	1,001	-		. <u>-</u>	1,001
Dues and Subscriptions	-	-	121	-		. <u>-</u>	121
Other Services and Supplies	-	-	7,993	-	-	. <u>-</u>	7,993
Total Services & Supplies	-	-	\$23,562	-		-	\$23,562
Special Payments							
Dist to Counties	-	-	345,057	148,724	-	-	493,781
Total Special Payments		-	\$345,057	\$148,724		-	\$493,781
Total Expenditures							
Total Expenditures	-	-	368,619	148,724	-	. <u>-</u>	517,343
Total Expenditures	-	-	\$368,619	\$148,724			\$517,343
Ending Balance							
Ending Balance	-	-	(368,619)	(148,724)	-	. <u>-</u>	(517,343)
Total Ending Balance	-		(\$368,619)	(\$148,724)			(\$517,343)
Agency Request			Governor's Budge	t			egislatively Adopted
2023-25 Biennium			Page		Essential and Police	y Package Fiscal Impac	t Summary - BPR013

Marine Board, Oregon State

Pkg: 100 - Boating Safety Advocate Program

Cross Reference Name: Law Enforcement Program Cross Reference Number: 25000-002-00-00-00000

Description	General Fund	Lottery Funds	Other Funds	Federal Funds	Nonlimited Other Funds	Nonlimited Federal Funds	All Funds
Personal Services			1				
Class/Unclass Sal. and Per Diem	-	-	192,780	-	-	. <u>-</u>	192,780
Empl. Rel. Bd. Assessments	-	-	- 130	-	-	. <u>-</u>	130
Public Employees' Retire Cont	-	-	34,545	-	-	. <u>-</u>	34,545
Social Security Taxes	-	-	14,750	-	-	<u>-</u>	14,750
Paid Family Medical Leave Insurance	-	-	- 770	-	-	. <u>-</u>	770
Worker's Comp. Assess. (WCD)	-	-	- 115	-	-	. <u>-</u>	115
Flexible Benefits	-	-	99,000	-	-	-	99,000
Total Personal Services	<u> </u>		\$342,090	-		<u> </u>	\$342,090
Special Payments							
Dist to Counties	-	-	(171,045)	-	-	. <u>-</u>	(171,045)
Total Special Payments	-		- (\$171,045)	-			(\$171,045)
Total Expenditures							
Total Expenditures	-	-	171,045	-	-	<u>-</u>	171,045
Total Expenditures	-		- \$171,045	-			\$171,045
Ending Balance							
Ending Balance	-	-	(171,045)	-	-		(171,045)
Total Ending Balance	-		- (\$171,045)	-		-	(\$171,045)

Agency Request	Governor's Budget	Legislatively Adopted
2023-25 Biennium	Page	Essential and Policy Package Fiscal Impact Summary - BPR013

Marine Board, Oregon State

Pkg: 100 - Boating Safety Advocate Program

Cross Reference Name: Law Enforcement Program Cross Reference Number: 25000-002-00-00-00000

Description	General Fund	Lottery Funds	Other Funds	Federal Funds	Nonlimited Other Funds	Nonlimited Federal Funds	All Funds
Total Positions					•		
Total Positions							5
Total Positions	-	-	<u>-</u>	-	-	-	5
Total FTE							
Total FTE							2.50
Total FTE	-	-	-	-	-	-	2.50

____ Agency Request 2023-25 Biennium

__ Governor's Budget
Page ____

_____ Legislatively Adopted
Essential and Policy Package Fiscal Impact Summary - BPR013

DETAIL OF LOTTERY FUNDS, OTHER FUNDS, AND FEDERAL FUNDS REVENUE

		ORBITS		2021-23			2023-25	
Source	Fund	Revenue Acct	2019-2021 Actual	Legislatively Adopted	2021-23 Estimated	Agency Request	Governor's	Legislatively Adopted
Guides & Outfitters	Other	0210	\$ 692,780	\$ 656,015	\$ 660,016	\$ 666,615	\$ 666,615	\$ 666,615
Sales Income	Other	0705	\$ -	\$ 5,714	\$ -	\$ -	\$ -	\$ -
Transfer In – Intrafund	Other	1010	\$ 9,818,736	\$ 10,369,664	\$ 10,369,664	\$ 11,364,850	\$ 11,364,850	\$ 11,364,850
Other Revenues	Other	0975	\$ 11,351	\$ -	\$ 7,379	\$ 7,230	\$ 7,230	\$ 7,230
USCG – RBS	Federal	0995	\$ 4,009,762	\$ 4,183,381	\$ 3,967,911	\$ 4,333,959	\$ 4,333,959	\$ 4,333,959
Total			\$ 14,532,629	\$ 15,214,774	\$ 15,004,970	\$ 16,372,654	\$ 16,372,654	\$ 16,372,654

Agency Request Governor's Budget ✓ **Legislatively Adopted**

DETAIL OF LOTTERY FUNDS, OTHER FUNDS, AND FEDERAL FUNDS REVENUE

Marine Board, Oregon State

Agency Number: 25000
2023-25 Biennium

Cross Reference Number: 25000-002-00-00000

Source	2019-21 Actuals	2021-23 Leg Adopted Budget	2021-23 Leg Approved Budget	2023-25 Agency Request Budget	2023-25 Governor's Budget	2023-25 Leg. Adopted Budget
Course						
Other Funds	•		•			•
Non-business Lic. and Fees	692,780	656,015	656,015	666,615	666,615	666,615
Sales Income	-	5,714	5,714	-	-	-
Other Revenues	11,351	-	-	7,230	7,230	7,230
Federal Funds	(4,225)	-	-	-	-	-
Transfer In - Intrafund	9,818,736	10,317,682	10,369,664	11,364,850	11,364,850	11,364,850
Total Other Funds	\$10,518,642	\$10,979,411	\$11,031,393	\$12,038,695	\$12,038,695	\$12,038,695
Federal Funds						
Federal Funds	4,060,132	4,183,381	4,183,381	4,333,959	4,333,959	4,333,959
Total Federal Funds	\$4,060,132	\$4,183,381	\$4,183,381	\$4,333,959	\$4,333,959	\$4,333,959

Agency Request	Governor's Budget	Legislatively Adopted
2023-25 Biennium	Page	Detail of LF, OF, and FF Revenues - BPR012



2023-25 Legislatively Adopted Budget Boating Facilities Program



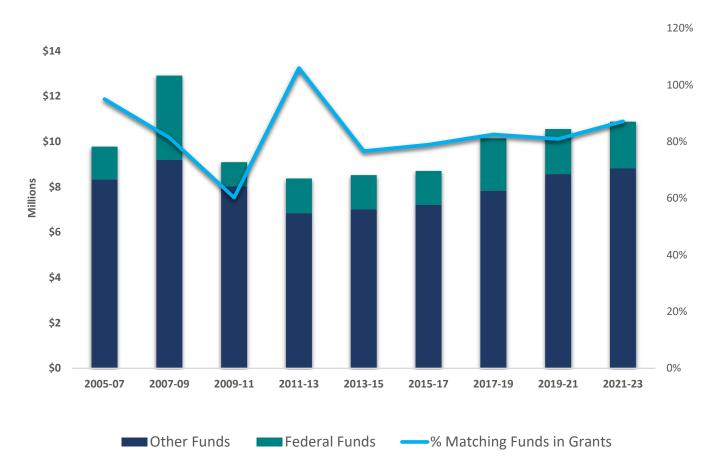
2023-25 Boating Facilities Organization Chart



Agency Request Governor's Budget ✓ **Legislatively Adopted**



Economy and Jobs Healthy Environment Larry Warren, 503-378-2617



Agency Request

Governor's Budget

✓ Legislatively Adopted

Program Overview

The Boating Facilities Program provides grants and technical assistance to local, state, federal agencies and Oregon's nine federally recognized Tribal governments to renovate, construct, and maintain approximately 1,500 public motorized and nonmotorized boating access facilities in Oregon. In addition, the Boating Facilities Program provides grant funding to the above identified entities and non-governmental organizations to increase opportunities for underserved communities to experience nonmotorized boating in a safe and fun way.

Program Funding Request

The Marine Board is requesting that the Boating Facility Program be approved at the Continuing Service Level based on the 2021-2023 Legislatively Approved Budget. This includes \$9,353,313 of Other Funds and \$2,325,698 of Federal Funds for a total of \$11,679,011 and 9.0 FTE. At this funding level the agency expects to award \$9,105,700 in grant funds to government agencies, Tribal governments, and non-governmental organizations for the construction and maintenance of boating access facilities and for boating equipment, on-water experience and education to underserved communities.

Program Description

Oregon's boating access facilities provide recreational opportunities for owners of Oregon's 158,570 registered motorboats, thousands of out-of-state boats, and an estimated 250,000 nonmotorized boats. Nearly 1,500 public boating access sites around the state are owned and managed by port and park districts, cities, counties, state and federal agencies, and tribal governments. The Boating Facilities Program works with these partners to improve access and services available to boaters through grants to help acquire, develop, improve and maintain these sites. In addition, the Program offers technical assistance to eligible grant applicants in the form of design, engineering, and environmental permitting services. Grants are also provided to the above identified parties and non-governmental and private entities to increase opportunities for underserved communities to experience kayaking, rafting, canoeing, and stand up paddleboarding safely. The Boating Facilities Program also partners with private marinas to provide Clean Vessel Act funding for recreational boater sewage waste collection facilities.

The most significant cost factors are the rising costs of materials (including aluminum, steel, asphalt, concrete, etc.), fuel, and labor. In addition, environmental, local planning, and land use permitting requirements and fees contribute to increasing costs and time for boating access improvements.

Program Justification and Link to 10-Year Outcome

The Marine Board invests state and federal funds in recreational boating access throughout the state. Most are located in rural locales on lakes, reservoirs, and rivers. Marine Board grants are primarily focused on renovating, constructing and maintaining public access for recreational boaters to allow them to fish, sail, water-ski, paddle etc. Funded items include property acquisition, launch ramps, docks, access roads, parking, restrooms, debris booms, marine fuel stations, gangways, utilities, and boat sewage collection equipment. The resulting improvements serve local resident boaters and attract boaters from around the state and region – making a significant contribution to tourism, which is an important strategy for many local communities. With an estimated 3.8 million boat use days annually by Oregon boaters, these expenditures are significant in local rural economies. Expenditures made by boaters from out of state are in addition to those made by resident boaters.

Public entities are the main recipients of Marine Board grants. However, grant-funded facilities are built by private construction companies with materials and equipment typically purchased locally through private businesses. In the past ten years, 75% of contractors working on Marine Board grant-funded projects are Oregon companies. The others were from neighboring states. Compared to large public works projects, boating facilities built with Marine Board grant funds are relatively small. In the past ten years, half of all contractors working on Marine Board-funded projects had 20 or fewer employees and 85% had fewer than 50 employees. This means that local contractors are generally the successful bidders due to their lower overhead and closer proximity to work sites. With grant projects scattered around the state and work often needing to be done during limited in-water work periods, each project is routinely awarded by the grant recipient to a different small contractor. These contractors provide family-wage jobs and employ skilled labor, often at prevailing BOLI and/or Davis-Bacon rates.

Program Performance

Key Performance Measures	20011-13	2013-15	2015-175	2017-19	2019-21	2021-23
Gallons of Boat Sewage Properly Disposed	1,628,751	1,153,060	1,080,082	991,964	1,280,956	281,730*
Percentage of Matching Funds in Grants	77%	51%	100%	100%	100%	100%
Number of Days to Process Grant Awards	36	10	13	10	20	19
Number of Days to Process Reimbursements	5.7	8.2	9.2	7.2	5.5	8
Other Measures	2011-13	2013-15	2015-17	2017-19	2019-21	2021-23
Number of Boating Facility Grants	41	66	87	51	39	47
Number of Boating Facility Grantees	27	50	50	36	26	39
Average Boating Facility Grant Award	\$204,740	\$67,394	\$45,788	\$85,175	\$97,642	\$87,292
Boating Facility Grant Investment/Registered Boat	\$47.26	\$26.65	\$25.21	\$27.32	\$23.95	\$9.89
Number of MAP Participants	168	176	170	156	161	148
Average MAP Grant/Participant	\$13,681	\$13,244	\$13,253	\$14,007	\$13,511	\$13,920
Number of MAP Sites	538	653	645	617	624	610
Average MAP Grant/Site	\$4,272	\$3,569	\$3,507	\$3,542	\$3,486	\$3,378
Maintenance (MAP) Investment/Registered Boat	\$13.69	\$13.97	\$12.39	\$13.74	\$13.68	\$12.50

^{*}Method of data collection has changed. Information is provided with maintenance grant reimbursements throughout the biennial period.

Enabling Legislation/Program Authorization

830.110 Powers and duties of the board 830.140 Boating Safety, Law Enforcement and Facility Account

Funding Streams

General Funds are not appropriated to Marine Board programs. Per ORS 830.140, all funds received by the Marine Board are deposited in the Boating Safety, Law Enforcement and Facility Account and may only be used for the purpose of administering and enforcing provisions of ORS 830, for providing funds to law enforcement agencies to provide enforcement, and for providing funds for construction and maintenance of boating facilities and for boating equipment and safety education. Additionally, per ORS 830.615 Waterway Access Funds may are received by the Marine Board for nonmotorized boating access improvements and increased opportunities for underserved communities to experience nonmotorized boating safely.

The Facility Program is funded by boat registration and titling fees, marine fuel tax revenues, waterway access permits and federal Boating Infrastructure Grants and Clean Vessel Act grants.

Twenty percent of program funding is from US Fish and Wildlife Service grants, including Clean Vessel Act and Boating Infrastructure Grant funds. These grants require a minimum 25% non-federal match to 75% federal funds but is commonly exceeded by this program.

Significant Proposed Program Changes from 2021-23

The Marine Board is not requesting any significant program changes for the Facilities Program for the 2023-25 biennium and is requesting the program be maintained at the Current Service Level.

Program Unit Narrative

Boating Facility Grants (BFG) and Waterway Access Grants (WAG) for construction and construction related projects are competitive and applicants are required to provide matching funds. Competitive grant funding opportunities are generally provided three times each biennium. Agency staff score grant applications using Priority Rating Criteria and the public is provided an opportunity to comment on grant applications which is taken into consideration before making funding recommendations for the Board to consider. Waterway Access Grants for education, equipment and increased opportunities for underserved communities to experience nonmotorized boating are competitive and applicants are required to provide matching funds. The competitive grants follow a similar priority rating and funding consideration process as the construction grants.

Eligible applicants can also apply for Small Grants which can be considered at any time during the biennium for minor projects that do not exceed \$50,000 total project cost.

Ports, park districts, cities, counties and state agencies can also choose to participate in the Maintenance Assistance Grant program (MAG), which provides biennial grants on a formula basis to augment maintenance of eligible public boating facilities.

In addition to state funds, the Marine Board is authorized by the US Fish & Wildlife Service to administer two federal grant programs: The Clean Vessel Act (CVA) and the Boating Infrastructure Grant (BIG) program. The Marine Board also coordinates with the Oregon Department of Fish & Wildlife (ODFW) to identify boating facility projects for ODFW to allocate federal Sport Fish Restoration (SFR) grants. The Boating Facilities Program typically provides the non-federal matching funds on the cooperative projects.

Revenues & Expenditures

Revenues are detailed on form BPR013 which is included later in this tab.

Activities are supported by revenue collected from boat fuel tax, registration and title fees, and waterway access permits sales. All expenditures in the Boating Facility program are covered by revenues transferred from the Administration & Education program.

In addition to state funds, the Marine Board is authorized by the US Fish & Wildlife Service to administer two federal grant programs: The Clean Vessel Act (CVA) and the Boating Infrastructure Grant (BIG) program. The Marine Board also coordinates with the Oregon Department of Fish & Wildlife (ODFW) to identify boating facility projects for ODFW to allocate federal Sport Fish Restoration (SFR) funds. The Boating Facilities Program typically provides the non-federal matching funds to the cooperatively funded projects.

Expenditure Summary:

Description	Other Funds	Federal Funds	Total	FTE
Personal Services	\$ 2,207,046	\$ 209,641	\$ 2,416,687	
Services & Supplies	129,352	27,272	156,624	
Capital Outlay	-	-	-	
Special Payments	7,016,915	2,088,785	9,105,700	
Subtotal	\$ 9,353,313	\$ 2,325,698	\$ 11,679,011	9.00

Background & Trends

The agency's Statewide Boating Access & Improvement Plan (2018-2023) lists \$225 million in desired improvements identified by users and boating access site managers at 780 public boating access sites in Oregon. The ability of grant applicants, especially counties (largest boating facility providers), to provide matching funds for BFGs is also diminished as local economies, revenues, and budgets continue to shrink. Each year, facilities at public boating access sites reach the end of their useful life. The public entities that manage parks with boating sites have seen steadily declining revenues and shrinking budgets and are having to rely more heavily on competitive grants from the Marine Board to address renovation, construction and maintenance issues for their aging boating infrastructure.

Additionally, facility managers rely on the Marine Board to navigate an ever-increasingly complex permitting processes to keep boating facilities safe for boaters to use. Sites that cannot be improved through a grant will continue to deteriorate only to be added to a growing backlog of deferred work statewide.

ESSENTIAL PACKAGES 010 - 060

Purpose

<u>Essential Package 010 | Vacancy Factor and Non-ORPICS Personal Services.</u> The goal of this calculation is to project budget savings reasonably expected from staff turnover in the 2023-25 biennium, as well as changes in personal services not reflected in ORPICS.

<u>Essential Package 021 | Cost of Phased-in Programs and One-time Cost.</u> To reflect special expenditures that occur in the biennium and align the federal expenditures with the federal revenues.

Essential Package 031 | Standard Inflation. To recognize the general increase of prices in expenditures.

How Achieved

<u>Essential Package 010 | Vacancy Factor and Non-ORPICS Personal Services.</u> The DAS CFO provides data on employee transfers and separations to use in projecting savings from vacancies.

<u>Essential Package 021 | Cost of Phased-in Programs and One-time Cost.</u> This package includes additional expenditures in Special Payments (Federal Funds) to match the projected increase in Federal Revenue that the agency is forecasting.

<u>Essential Package 031 | Standard Inflation</u>. The biennial inflation is applied at 4.2 percent to most Services and Supplies and non-ORPICS Personal Services cost, and some Special Payments; 8.8 percent to Professional Services.

Staffing Impact No staffing impact is foreseen.

Quantifying Results These packages maintain operations at the service level of the 2021-23 Legislatively Approved Budget and realign expenditures to better reflect program activity.

Revenue Sources Current revenues from fuel tax, program fees and registrations, and federal grants.

Agency Request

Governor's Budget

✓ Legislatively Adopted

Marine Board, Oregon State

Pkg: 010 - Vacancy Factor and Non-ORPICS Personal Services

Cross Reference Name: Facility Programs
Cross Reference Number: 25000-003-00-00-00000

Description	General Fund	Lottery Funds	Other Funds	Federal Funds	Nonlimited Other Funds	Nonlimited Federal Funds	All Funds
Personal Services							
Pension Obligation Bond	-	-	(6,006)	(1,075)	-	-	(7,081)
Unemployment Assessments	-	-	. 113	-	-	-	113
Mass Transit Tax	-	-	127	-	-	-	127
Total Personal Services	-	-	(\$5,766)	(\$1,075)	-	<u>-</u>	(\$6,841)
Total Expenditures							
Total Expenditures	-	-	(5,766)	(1,075)	-	-	(6,841)
Total Expenditures	-	-	(\$5,766)	(\$1,075)	-		(\$6,841)
Ending Balance							
Ending Balance	-	-	5,766	1,075	-	-	6,841
Total Ending Balance	-	-	\$5,766	\$1,075	-	-	\$6,841

____ Agency Request 2023-25 Biennium

_ Governor's Budget

_____ Legislatively Adopted
Essential and Policy Package Fiscal Impact Summary - BPR013

Page _____

Marine Board, Oregon State

Pkg: 021 - Phase-in

Cross Reference Name: Facility Programs
Cross Reference Number: 25000-003-00-00-00000

Description	General Fund	Lottery Funds	Other Funds	Federal Funds	Nonlimited Other Funds	Nonlimited Federal Funds	All Funds
Special Payments							
Dist to Cities	-	-	-	12,200	-	-	12,200
Dist to Counties	-	-	-	157,450	-	-	157,450
Dist to Other Gov Unit	-	-	-	30,350	-	-	30,350
Total Special Payments	-	-	-	\$200,000	-	. <u>-</u>	\$200,000
Total Francischuse							
Total Expenditures				000.000			000.000
Total Expenditures	-	-	-	200,000	-	-	200,000
Total Expenditures	-	-	<u>-</u>	\$200,000	-	· <u>-</u>	\$200,000
Ending Balance							
Ending Balance	-	-	-	(200,000)	-	-	(200,000)
Total Ending Balance	-	-	-	(\$200,000)	-	-	(\$200,000)

____ Agency Request 2023-25 Biennium

__ Governor's Budget
Page ____

_____ Legislatively Adopted
Essential and Policy Package Fiscal Impact Summary - BPR013

Marine Board, Oregon State Pkg: 031 - Standard Inflation

Cross Reference Name: Facility Programs
Cross Reference Number: 25000-003-00-00-00000

Description	General Fund	Lottery Funds	Other Funds	Federal Funds	Nonlimited Other Funds	Nonlimited Federal Funds	All Funds
Services & Supplies	•						
Instate Travel	-	-	420	95	-	. <u>-</u>	515
Out of State Travel	-	-	316	69	-	. <u>-</u>	385
Employee Training	-	-	663	109	-	. <u>-</u>	772
Office Expenses	-	-	441	217	-	. <u>-</u>	658
Telecommunications	-	-	476	25	-	· -	501
Data Processing	-	_	391	-	-	-	391
Publicity and Publications	-	_	133	64	-	-	197
IT Professional Services	-	-	290	-	-	. <u>-</u>	290
Dues and Subscriptions	-	_	125	-	-	-	125
Other Services and Supplies	-	_	1,084	355	-	-	1,439
IT Expendable Property	-	-	1,019	165	-	-	1,184
Total Services & Supplies		-	\$5,358	\$1,099	-	-	\$6,457
Special Payments							
Dist to Cities	-	-	85,744	4,455	-	. <u>-</u>	90,199
Dist to Counties	-	-	121,577	57,556	-	. <u>-</u>	179,133
Dist to Other Gov Unit	-	-	62,411	11,098	-	. <u>-</u>	73,509
Total Special Payments	-	-	\$269,732	\$73,109		-	\$342,841
Total Expenditures							
Total Expenditures	-	-	275,090	74,208	-		349,298
Total Expenditures	-	-	\$275,090	\$74,208	-		\$349,298

Agency Request ____ Governor's Budget ____ Legislatively Adopted 2023-25 Biennium Page ____ Essential and Policy Package Fiscal Impact Summary - BPR013

Marine Board, Oregon State Pkg: 031 - Standard Inflation

Cross Reference Name: Facility Programs Cross Reference Number: 25000-003-00-00-00000

Description	General Fund	Lottery Funds	Other Funds	Federal Funds	Nonlimited Other Funds	Nonlimited Federal Funds	All Funds
Ending Balance							
Ending Balance	-	-	(275,090)	(74,208)	-	-	(349,298)
Total Ending Balance	-	-	(\$275,090)	(\$74,208)	-	-	(\$349,298)

Agency Request 2023-25 Biennium

Governor's Budget

Legislatively Adopted

Page _____

DETAIL OF LOTTERY FUNDS, OTHER FUNDS, AND FEDERAL FUNDS REVENUE

		ORBITS		2021-23			2023-25	
Source	Fund	Revenue Acct	2019-2021 Actual	Legislatively Adopted	2021-23 Estimated	Agency Request	Governor's	Legislatively Adopted
Other Revenue	Other	0975	\$ 145,701	\$ 83,336	\$ 120,000	\$ 123,336	\$ 123,336	\$ 123,336
Transfer In – Intrafund	Other	1010	\$ 7,279,470	\$ 9,030,578	\$ 9,030,578	\$ 9,229,977	\$ 9,229,977	\$ 9,229,977
USFWS – CVA	Federal	0995	\$ 958,012	\$ 1,959,538	\$ 1,948,239	\$ 1,575,698	\$ 1,575,698	\$ 1,575,698
USFWS - BIG	Federal	0995	\$ 289,537	\$ 110,000	\$ 350,000	\$ 750,000	\$ 750,000	\$ 750,000
Total			\$ 8,672,720	\$ 11,183,452	\$11,448,817	\$ 11,679,011	\$ 11,679,011	\$ 11,679,011

DETAIL OF LOTTERY FUNDS, OTHER FUNDS, AND FEDERAL FUNDS REVENUE

Marine Board, Oregon State

Agency Number: 25000
2023-25 Biennium

Cross Reference Number: 25000-003-00-00000

Source	2019-21 Actuals	2021-23 Leg Adopted Budget	2021-23 Leg Approved Budget	2023-25 Agency Request Budget	2023-25 Governor's Budget	2023-25 Leg. Adopted Budget
Other Funds						
Other Revenues	145,648	83,336	83,336	123,336	123,336	123,336
Transfer In - Intrafund	7,279,470	8,946,178	9,030,578	9,229,977	9,229,977	9,229,977
Total Other Funds	\$7,425,118	\$9,029,514	\$9,113,914	\$9,353,313	\$9,353,313	\$9,353,313
Federal Funds						
Other Revenues	53	-	-	-	-	-
Federal Funds	1,359,354	2,058,239	2,069,538	2,325,698	2,325,698	2,325,698
Total Federal Funds	\$1,359,407	\$2,058,239	\$2,069,538	\$2,325,698	\$2,325,698	\$2,325,698

____ Agency Request 2023-25 Biennium

_ Governor's Budget

Legislatively Adopted

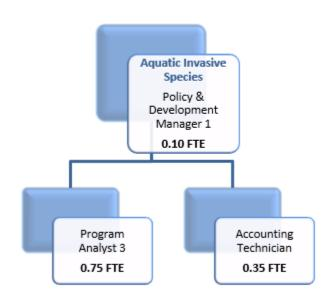
Page _____ Detail of LF, OF, and FF Revenues - BPR012



2023-25 Legislatively Adopted Budget Aquatic Invasive Species Prevention Program



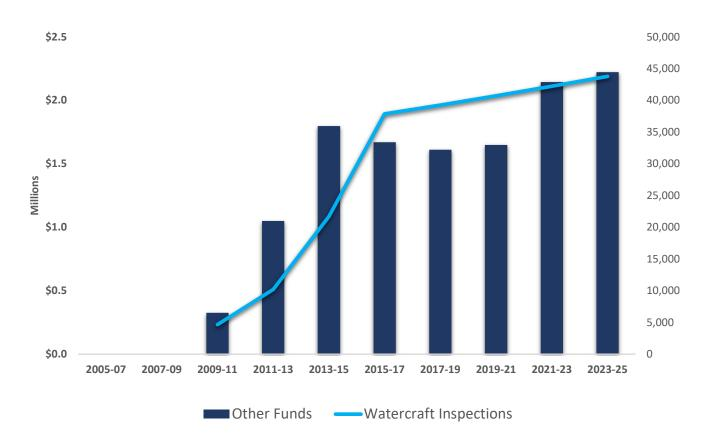
2023-25 Aquatic Invasive Species Organization Chart



1.20 FTE Total

Primary Outcome Area: Secondary Outcome Area: Program Contact:

Healthy Environment Economy and Jobs Larry Warren, 503-378-2617



Program Overview

The Aquatic Invasive Species Prevention Program's (AISPP) purpose is to protect Oregon against the introduction and spread of aquatic invasive species.

Program Funding Request

The Marine Board is requesting that the Aquatic Invasive Species Program be approved at the Continuing Service Level based on the 2021-23 Legislatively Approved Budget. This includes \$1,735,797 of Other Funds and 1.20 FTE. At this funding level the agency expects to inspect 15,500 boats at the boarder inspection stations.

Program Description

The Aquatic Invasive Species Program primarily impacts Oregon's boaters because they must comply with the clean boat laws and a portion of the boating fees they pay are dedicated to the program. However, all users of Oregon's waterways benefit when invasive species are effectively managed. Certain aquatic invasive species can severely impact irrigation and municipal water supplies, significantly degrade hydropower operations, create human and animal safety issues, and damage fishing and wildlife species by degrading habitat or preying on native species.

The Oregon Department of Fish and Wildlife (ODFW) is the primary partner in the program, and they receive 65 % of the budget to run the boat inspection stations. ODFW employees staff each station and are specifically trained and certified as watercraft inspectors. Each station has a hot-water decontamination unit, a mobile office or shade structure, and signage directing boaters to the inspection station. County Sheriffs and State Police provide enforcement at the inspection stations and enforcement of the permit requirements. Other costs are for education and outreach materials, administration of the permitting system, and AIS coordination efforts with other state and federal entities.

Agency Request

Governor's Budget

✓ Legislatively Adopted

Program Justification and Link to 10-Year Outcome

This program's performance has links between several of the healthy environment strategies. Preventing new AIS from arriving in the state and containing any existing AIS to current locations, directly impacts the work of Strategies 1, 2, 3 and 4. Aquatic Invasive Species have very negative impacts on sensitive salmon in-water habitat and invasive vegetation can alter water dissolved oxygen, directly impacting fish survivability while aquatic invasive snails or mussels compete for vital food sources that fish also need. In strategy 3, the goal is to reduce Oregonians' exposure to toxics, and a specific reference is made to the negative impacts that toxic algae blooms have upon water quality, and consequently, human health. By preventing the introduction and controlling the spread of existing AIS, this program aims to mitigate the negative impacts that AIS contribute to toxic algae blooms. By protecting Oregon's waterbodies against AIS spread, the state's recreational resources can be kept in their current condition, resulting in great opportunities for Oregonians to recreate on clean waterways.

The AIS program represents the type of coordination identified as a program goal in Strategy 5. This program has been a collaborative effort between OSMB and ODFW. Additionally, the Oregon Invasive Species Council plays an important role in providing guidance and supporting legislative changes to improve the programs impact. The implementation of this program requires constant coordination between ODFW and OSMB and has benefitted from the capabilities of each agency to serve this program.

Program Performance

The primary activity supported by the program is highway boat inspections looking for watercraft transporting AIS. Six watercraft inspection teams are stationed near or at Oregon's southern, eastern, and northern borders. With the addition of federal funds from the Water Resources Development Act during the past several federal fiscal year cycles, ODFW has been able to expand the operations of the inspection stations annually. Watercraft inspections occur year-round at the Ashland and Ontario stations, but due to financial limitations, all other stations operate from May to September to correspond with the busy boating season and the time when most watercraft are transported. Over the past two years the inspection numbers have dropped slightly coinciding with the COVID pandemic, which negatively affected the inspection station operations state-wide. Additionally, summer wildfires during 2020 and 2021 caused some stations to close temporarily due to unhealthy outdoor working conditions for inspectors.

Also, it is important to note that during the first two years of the program the watercraft inspection stations were operating under the original law from 2009 that only allowed for voluntary inspections. In 2011, new legislation was passed that created a mandatory requirement that all watercrafts must stop at an inspection station when open. This requirement makes the program more effective and better able to protect Oregon against the spread of AIS and allows for more inspections to occur annually.

Year	Clean Boats	Dirty Boats	Total Inspected
2010	2833	19	2852
2011	3536	78	3614
2012	4623	51	4675
2013	7162	279	7441
2014	11280	210	11490
2015	12672	281	12953
2016	16434	391	16825
2017	20727	299	21026
2018	27825	365	28190
2019	26373	396	26769
2020	19747	264	23040
2021	19747	239	19982

Enabling Legislation/Program Authorization

ORS 830.560	Launching boat with aquatic invasive species prohibited; rules
ORS 830.565	Permit required
ORS 830.570	Board to issue permit; fees
ORS 830.575	Annual fee for permit
ORS 830.580	Rules
ORS 830.585	Aquatic Invasive Species Prevention Fund; uses of fund
ORS 830.589	Watercraft check stations: rules: penalty

Funding Streams

This program is funded from statutorily dedicated fees (Other Funds) per ORS 830.585 "Aquatic Invasive Species Prevention Fund".

Starting in 2017, the U.S. Army Corps of Engineers has distributed federal funds allocated through the Water Resources Development Act to help support inspection stations being operated within the Columbia River Basin within the states of Oregon, Washington, Idaho and Montana. ODFW has received these funds in the form of grants. The funds distributed from the Aquatic Invasive Species Prevention fund to ODFW are used as the required 1:1 match for the Water Resources Development Act grants. Future grants from Water Resources Development Act are uncertain as they are authorized and allocated by Congress year to year.

Significant Proposed Program Changes from 2021-23

The Marine Board is not requesting any significant program changes for the Aquatic Invasive Species Program for the 2023-25 biennium and is requesting the program be maintained at the Current Service Level.

Program Unit Narrative

The Aquatic Invasive Species program funds the operation of boat inspection stations and education and outreach to the boating public. The top priority of the program is preventing the introduction of Quagga and Zebra mussels and the aquatic plant Hydrilla into Oregon's freshwater rivers and lake. A secondary priority is preventing the further spread of *Eurasian watermilfoil* and the *New Zealand Mudsnail*, which already contaminate some of Oregon's waterbodies.

The program is funded entirely by permits on recreational boats. The program is funded through a \$5 per boat transfer from all motorboat's registrations and a transfer of 1/3 of the fee collected from all Waterway Access Permits (required to be carried on all nonmotorized boats 10' or longer operating on the water). Non-resident powerboat operators must obtain a \$20 annual permit before operating in Oregon. Oregon provides an exemption on the Columbia and Snake rivers for Washington and Idaho resident boaters. Funds are collected by the Marine Board with a large portion distributed to ODFW to oversee inspection station equipment, staffing, and administration.

Inspection stations are open, depending on location, from early spring to late fall at the primary southern, eastern, and northern highways entering the state. All boats entering the state, whether towed or carried, must stop at open inspection stations. ODFW staff inspect each boat for aquatic invasive species presence and will decontaminate as necessary. Each person is given a copy of the inspection form and released. The Marine Board funds county sheriff marine patrols, along with Oregon State Police, to staff inspection stations at set intervals, for the purpose of enforcing the mandatory administrative check station by warning or citing those individuals who fail to stop. Marine law enforcement will also check boat operators for their Waterway Access Permit when they are conducting safety inspections or enforcement stops on waters across the state throughout the year.

Costs related to the inspection stations are the primary expense. Each station is staffed by ODFW seasonal employees certified as watercraft inspectors. Each station has a hot-water decontamination unit, a mobile office or shade structure, and signage directing boaters to the inspection station. Boat permit materials, printing, signage for waterway access points, database management, and program administration are other costs. OSMB has significantly reduced administrative costs since the program was initiated. As of 2020, permits are now issued electronically, which further reduces administrative costs.

Staff involvement in multi-state AIS prevention and coordination efforts may present new opportunities for public outreach initiatives.

Revenues & Expenditures

Revenues are detailed on form BPR012 which is included later in this tab.

\$5 per motorboat registration is transferred to the program and 1/3 of the fee collected from all Waterway Access Permits is transferred to the program. Motorized boats fund approximately 66% of program revenues. Transfers from the Waterway Access Permit sales to the Aquatic Invasive Species program are summarized below:

Permit	Fee
1-week	\$1
1-year	\$5
2-year	\$10
1-year Livery 6-10 boats	\$30
1-year Livery 11-20 boats	\$55
1-year Livery 20+ boats	\$100

Expenditure Summary:

Description	Other Funds	Federal Funds	Total	FTE
Personal Services	\$ 335,521	\$ -	\$ 335,521	
Services & Supplies	113,110	-	113,110	
Capital Outlay	-	-	-	
Special Payments	1,287,166	-	1,287,166	
Subtotal	\$ 1,735,797	\$ -	\$ 1,735,797	1.20

The major cost drivers that affect the program include the ODFW inspection contract, law enforcement contracts with county sheriffs and the Oregon State Police, printing costs for outreach and education materials (boat ramp signage, brochures, etc.), watercraft inspection station staffing and supplies (mobile boat decontamination equipment and highway signage), and state personnel costs.

Background & Trends

The permit fee that funds this program is directly tied to the number of registered boats and the number of nonmotorized boats 10' and longer. While participation in nonmotorized boating seems to be increasing, the number of registered motorized boats is decreasing.

Ideally, alternate funding sources would broaden prevention efforts and effectiveness. The negative economic impacts of invasive species to hydropower facilities, navigation locks, fish passage structures and hatcheries, water supply and treatment facilities, boats and marine infrastructure, recreation, tourism, and waterfront property values within Oregon and the entire Columbia River Basin has been conservatively estimated to be in the tens of millions of dollars. This annual cost to Oregon and the other Pacific Northwest states is a serious threat to our natural resources and economic health.

Another significant threat to the program is the potential for a large and damaging outbreak of an aquatic invasive species. The AIS program does not maintain an emergency response fund. The potential for unplanned and unfinanced mitigation cost is unknown.

ESSENTIAL PACKAGES 010 - 060

Essential Package 010 | Vacancy Factor and Non-ORPICS Personal Services. The goal of this calculation is to project budget savings reasonably expected from staff turnover in the 2023-25 biennium, as well as changes in personal services not reflected in ORPICS.

Essential Package 022 | Cost of Phased-out Programs and One-time Cost. To reflect special expenditures that occur in the biennium and align the federal expenditures with the federal revenues.

Essential Package 031 | Standard Inflation. To recognize the general increase of prices in expenditures.

How Achieved

Essential Package 010 | Vacancy Factor and Non-ORPICS Personal Services. The DAS CFO provides data on employee transfers and separations to use in projecting savings from vacancies.

Essential Package 022 | Cost of Phased-out Programs and One-time Cost. This package phases out the Federal Revenue and Expenditures that are not expected to continue into the 2023-25 biennium.

Essential Package 031 | Standard Inflation. The biennial inflation is applied at 4.3 percent to most Services and Supplies and non-ORPICS Personal Services cost, and some Special Payments; 8.8 for Professional Services.

Staffing Impact

No staffing impact is foreseen.

Quantifying Results These packages maintain operations at the service level of the 2019-21 Legislatively Approved Budget and realign expenditures to better reflect program activity.

Revenue Sources

Current revenues from registration \$5 fee, Waterway Access Permit sales, and out of state AIS permits.

Agency Request

Governor's Budget

✓ Legislatively Adopted

Marine Board, Oregon State

Pkg: 010 - Vacancy Factor and Non-ORPICS Personal Services

Cross Reference Name: Aquatic and Invasive Species
Cross Reference Number: 25000-004-00-00-00000

Description	General Fund	Lottery Funds	Other Funds	Federal Funds	Nonlimited Other Funds	Nonlimited Federal Funds	All Funds
,							
Personal Services					•		
Pension Obligation Bond	-	-	(41)	-	-	-	(41)
Mass Transit Tax	-	-	110	-	-	-	110
Total Personal Services	-	-	\$69	-	-	-	\$69
		-				-	
Total Expenditures							
Total Expenditures	-	-	69	-	-	-	69
Total Expenditures	-	-	\$69	-	-	-	\$69
Ending Balance							
Ending Balance	-	-	(69)	-	-	-	(69)
Total Ending Balance	-	-	(\$69)	-	-	-	(\$69)

____ Agency Request 2023-25 Biennium

_ Governor's Budget

Page _____

_____ Legislatively Adopted
Essential and Policy Package Fiscal Impact Summary - BPR013

Marine Board, Oregon State

Pkg: 022 - Phase-out Pgm & One-time Costs

Cross Reference Name: Aquatic and Invasive Species
Cross Reference Number: 25000-004-00-00-0000

Description	General Fund	Lottery Funds	Other Funds	Federal Funds	Nonlimited Other Funds	Nonlimited Federal Funds	All Funds
-							
Revenues							
Federal Funds	-	-	-	(62,580)	-	-	(62,580)
Total Revenues	-	-	-	(\$62,580)		-	(\$62,580)
Special Payments							
Dist to Counties	-	-	-	(62,580)	-	-	(62,580)
Total Special Payments	-	-	-	(\$62,580)	-	-	(\$62,580)
Total Expenditures							
Total Expenditures	-	-	-	(62,580)	-	-	(62,580)
Total Expenditures	-	-	-	(\$62,580)		-	(\$62,580)
Ending Balance							
Ending Balance	-	-	-	-	-	-	
Total Ending Balance	-	-	-	-	-	-	-

Agency Request	Governor's Budget	Legislatively Adopted
2023-25 Biennium	Page	Essential and Policy Package Fiscal Impact Summary - BPR013

Marine Board, Oregon State Pkg: 031 - Standard Inflation

Cross Reference Name: Aquatic and Invasive Species
Cross Reference Number: 25000-004-00-00-0000

Description	General Fund	Lottery Funds	Other Funds	Federal Funds	Nonlimited Other Funds	Nonlimited Federal Funds	All Funds
Services & Supplies	_1				1		
Instate Travel	-	-	94	-		-	94
Out of State Travel	-	-	174	-		<u>-</u>	174
Employee Training	-	-	25	-		<u>-</u>	25
Office Expenses	-	-	237	-	·	<u>-</u>	237
Telecommunications	-	-	87	-	·	-	87
Data Processing	-	-	193	-	·	-	193
Publicity and Publications	-	-	478	-	·	<u>-</u>	478
IT Professional Services	-	-	4,943	-	·	<u>-</u>	4,943
Other Services and Supplies	-	-	765	-	·	<u>-</u>	765
IT Expendable Property	-	-	42	-	·	-	42
Total Services & Supplies		-	\$7,038	-			\$7,038
Special Payments							
Dist to Counties	-	-	7,494	-		-	7,494
Dist to Other Gov Unit	-	-	3,041	-	·	<u>-</u>	3,041
Total Special Payments	-	-	\$10,535	-			\$10,535
Total Expenditures							
Total Expenditures	-	-	17,573	-		<u>-</u>	17,573
Total Expenditures	-	-	\$17,573	-			\$17,573

Agency Request	Governor's Budget	Legislatively Adopted
2023-25 Biennium	Page	Essential and Policy Package Fiscal Impact Summary - BPR013

Marine Board, Oregon State Pkg: 031 - Standard Inflation

Cross Reference Name: Aquatic and Invasive Species
Cross Reference Number: 25000-004-00-00-00000

Description	General Fund	Lottery Funds	Other Funds	Federal Funds	Nonlimited Other Funds	Nonlimited Federal Funds	All Funds
Ending Balance							
Ending Balance	-	-	(17,573)	-	-	-	(17,573)
Total Ending Balance	-	-	(\$17,573)	-	-	-	(\$17,573)

____ Agency Request 2023-25 Biennium

_ Governor's Budget

Page _____

_____ Legislatively Adopted
Essential and Policy Package Fiscal Impact Summary - BPR013

DETAIL OF LOTTERY FUNDS, OTHER FUNDS, AND FEDERAL FUNDS REVENUE

		ORBITS				2021-23				2023-25	
Source	Fund	Revenue Acct	2	2019-2021 Actual	L	egislatively Adopted	2021-23 Estimated	Agency Request	(Governor's	egislatively Adopted
Aquatic Invasive Species	Other	0210	\$	1,760,437	\$	1,572,629	\$ 790,598	\$ 774,785	\$	774,785	\$ 774,785
Interest Income	Other	0605	\$	24,383	\$	11,135	\$ 20,601	\$ 20,190	\$	20,190	\$ 20,190
Transfer In – Intrafund	Other	1010	\$	-	\$	-	\$ 1,125,086	\$ 1,125,086	\$	1,125,086	\$ 1,125,086
USDI - AIS	Federal	0995	\$	60,000	\$	62,580	\$ -	\$ -	\$	-	\$ -
Total			\$	1,844,820	\$	1,646,344	\$ 1,936,285	\$ 1,920,061	\$	1,920,061	\$ 1,920,061

DETAIL OF LOTTERY FUNDS, OTHER FUNDS, AND FEDERAL FUNDS REVENUE

Marine Board, Oregon State

Agency Number: 25000
2023-25 Biennium

Cross Reference Number: 25000-004-00-00000

Source	2019-21 Actuals	2021-23 Leg Adopted Budget	2021-23 Leg Approved Budget	2023-25 Agency Request Budget	2023-25 Governor's Budget	2023-25 Leg. Adopted Budget
Other Funds						
Non-business Lic. and Fees	2,005,946	1,572,629	1,572,629	774,785	774,785	774,785
Interest Income	24,383	11,135	11,135	20,190	20,190	20,190
Other Revenues	(3,205)	-	-	-	-	-
Transfer In - Intrafund	-	-	-	1,125,086	1,125,086	1,125,086
Total Other Funds	\$2,027,124	\$1,583,764	\$1,583,764	\$1,920,061	\$1,920,061	\$1,920,061
Federal Funds						
Federal Funds	60,000	62,580	62,580	-	-	-
Total Federal Funds	\$60,000	\$62,580	\$62,580	-	-	-

____ Agency Request ____ Governor's Budget ____ Legislatively Adopted 2023-25 Biennium ____ Detail of LF, OF, and FF Revenues - BPR012



2023-25 Legislatively Adopted Budget Special Reports

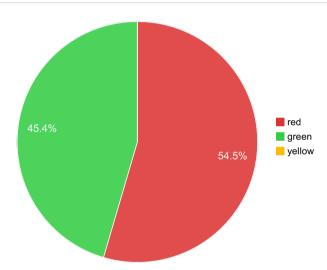
Marine Board, Oregon State

Annual Performance Progress Report

Reporting Year 2022

Published: 9/22/2022 8:45:46 AM

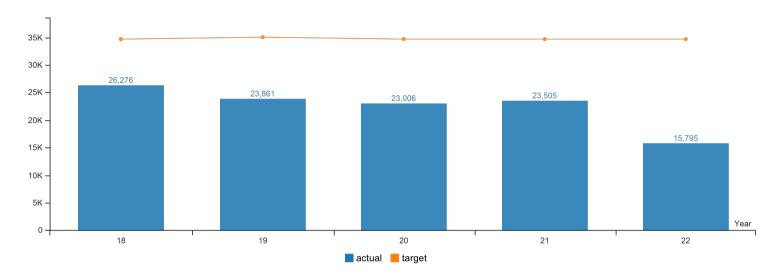
KPM#	Approved Key Performance Measures (KPMs)
1	Number of boat patrol hours conducted on the water
2	Number of boat operators arrested for boating under the Influence of Intoxicants (BUII)
3	Boating fatalities per 100,000 registered boats
4	Percent of inspected boaters who are in compliance with the requirement to carry a Mandatory Boater Education Card -
5	Number of gallons of boater generated-sewage not deposited in Oregon waters as a result of Marine Board facilities
6	Ratio of matching funds from other sources to Marine Board funds
7	Average number of days it takes to process and award grant funds
8	Average number of days it takes to process requests for grant reimbursements
9	Customer Service - Percent of customers rating their satisfaction with the agency's customer service as "good" or "excellent": overall, timeliness, accuracy, helpfulness, expertise, availability of information.
10	Percent of total best practices met by the Board
11	Number of boat Inspections for aquatic invasive species with actual inspections



Performance Summary	Green	Yellow	Red		
	= Target to -5%	= Target -5% to -15%	= Target > -15%		
Summary Stats:	45.45%	0%	54.55%		

KPM #1	Number of boat patrol hours conducted on the water
	Data Collection Period: Jul 01 - Jun 30

^{*} Upward Trend = positive result



Report Year	2018	2019	2020	2021	2022
Number of Boat Patrol Hours Conducted on the Water					
Actual	26,276	23,861	23,006	23,505	15,795
Target	34,650	35,000	34,650	34,650	34,650

How Are We Doing

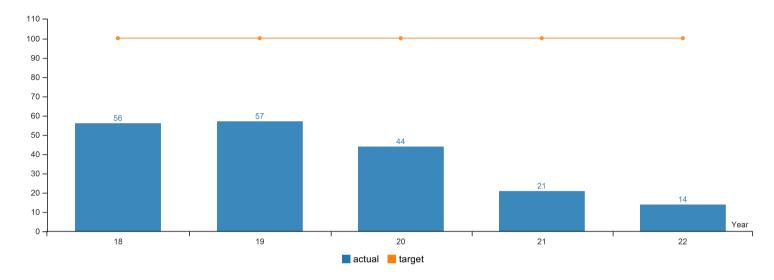
The number of boat patrol hours conducted on the water continues to decrease significantly. To supplement the absence of law enforcement on the water, the education and outreach efforts have been amplified in areas of life jacket compliance, paddling safety, and a holistic approach to modernizing our delivery of basic boating education.

Factors Affecting Results

Law enforcement partners are being overwhelmed by nonboating related enforcement priorities, staffing shortages, and budget constraints. Several contracted law enforcement partners reported unfilled positions or officers being pulled from marine and assigned to other duties.

KPM #2	Number of boat operators arrested for boating under the Influence of Intoxicants (BUII)			
	Data Collection Period: Jul 01 - Jun 30			

^{*} Upward Trend = positive result



Report Year	2018	2019	2020	2021	2022		
Number of Boat Operators Arrested for Boating Under the Influence (BUII)							
Actual	56	57	44	21	14		
Target	100	100	100	100	100		

How Are We Doing

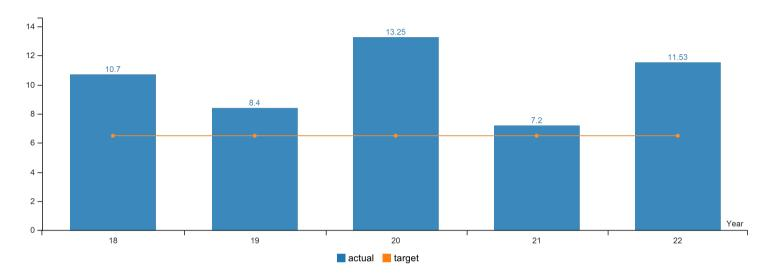
The number continues to decline as Oregon BUII related incidents and fatalities has declined significantly. However, anecdotal evidence continues to show that the use of alcohol and drugs is still common on Oregon's waterways.

Factors Affecting Results

Several jurisdictions are less willing to emphasize BUII patrols or even prosecute nonmotorized operators under the influence. It is perceived that nonmotorized operators under the influence impact on reactional boating incidents and fatalities is minor compared to motorized boats due to the speed and impact risks involved. Reduced patrol hours on the water also certainly impacts overall BUII arrest numbers as less resources are available.

KPM #3	Boating fatalities per 100,000 registered boats
	Data Collection Period: Jan 01 - Dec 31

^{*} Upward Trend = negative result



Report Year	2018	2019	2020	2021	2022		
Boating Fatalities per 100,000 Registered Boats							
Actual	10.70	8.40	13.25	7.20	11.53		
Target	6.50	6.50	6.50	6.50	6.50		

How Are We Doing

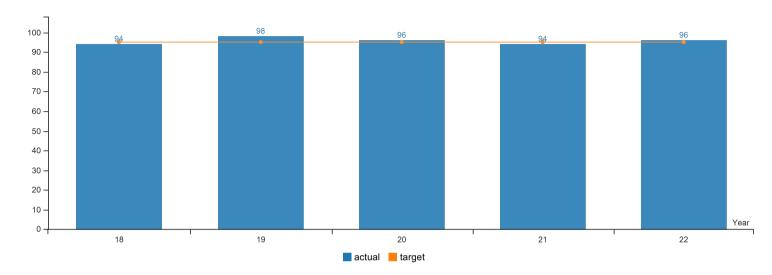
Boating fatalities in Oregon continue to highlight the importance of boating education and life jacket wear rates. As motorized boating fatalities have been consistent, nonmotorized boating fatalities continue to increase.

Factors Affecting Results

Most nonmotorized boaters purchase their kayak or stand up paddleboard at a big box stores. There is a misconception that kayaks and stand up paddleboards are not boats, which often leads people with a false sense of security thinking they are not dangerous. Safety compliance with nonmotorized users is very low, and life jacket safety messaging continues to be an agency focus.

Data Collection Period: Jan 01 - Dec 31

^{*} Upward Trend = positive result



Report Year	2018	2019	2020	2021	2022		
Percent of Inspected Boaters who are in Compliance with the Requirements to Carry a Mandatory Boater Education Card							
Actual	94%	98%	96%	94%	96%		
Target	95%	95%	95%	95%	95%		

How Are We Doing

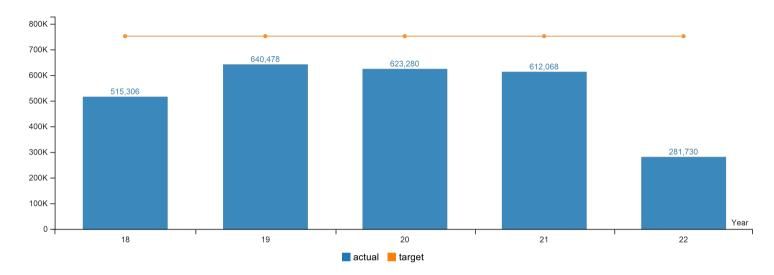
Boater Education Card (BEC) compliance remains high as classes are available online, virtually, or in person. There is a strong correlation between operator inexperience and not having a BEC when looking at accidents and fatalities. Over half of the boat operator fatalities reported in this current period did not have a BEC.

Factors Affecting Results

The mandatory BEC program has been in place for over twenty years now. Modernizing our education materials and incorporating additional educational courses specific to paddling, coastal waterway operations, and towed watersports continues to be a priority.

KPM #5 Number of gallons of boater generated-sewage not deposited in Oregon waters as a result of Marine Board facilities.
Data Collection Period: Oct 01 - Sep 30

^{*} Upward Trend = positive result



Report Year	2018	2019	2020	2021	2022		
Number of Gallons of Human Waste Sewage not Deposited in Oregon Waters as a result of Marine Board Facilities							
Actual	515,306	640,478	623,280	612,068	281,730		
Target	750,000	750,000	750,000	750,000	750,000		

How Are We Doing

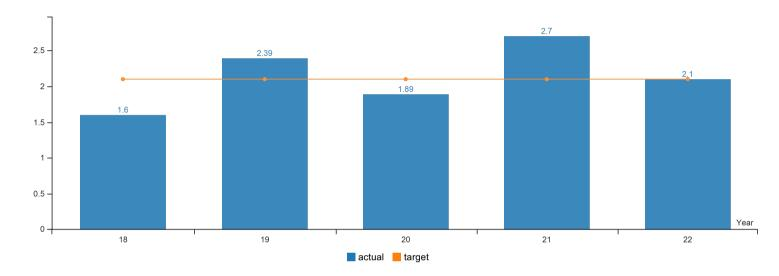
This is below the targeted amount.

Factors Affecting Results

The program rules were changed, so this information is reported when grant recipients request reimbursment.

Data Collection Period: Jul 01 - Jun 30

^{*} Upward Trend = positive result



Report Year	2018	2019	2020	2021	2022		
Ratio of Matching Funds from other Sources to Marine Board Funds							
Actual	1.60	2.39	1.89	2.70	2.10		
Target	2.10	2.10	2.10	2.10	2.10		

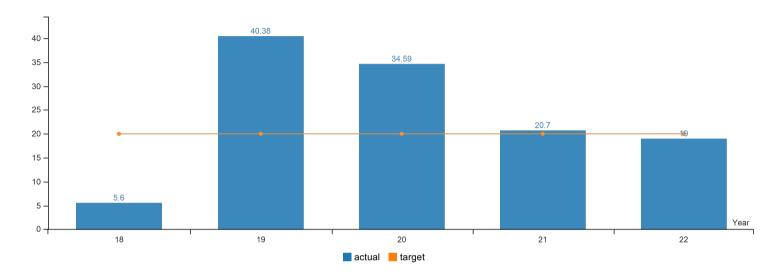
How Are We Doing

On target.

Factors Affecting Results

KPM #7	Average number of days it takes to process and award grant funds
	Data Collection Period: Oct 01 - Sep 30

^{*} Upward Trend = negative result



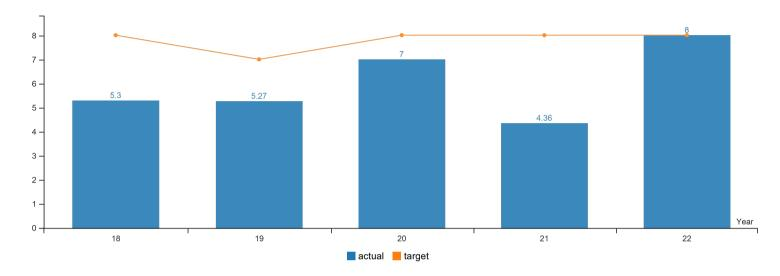
Report Year	2018	2019	2020	2021	2022		
Average Number of Days it takes to Process and Award Grant Funds							
Actual	5.60	40.38	34.59	20.70	19		
Target	20	20	20	20	20		

How Are We Doing

Factors Affecting Results

KPM #8	Average number of days it takes to process requests for grant reimbursements
	Data Collection Period: Oct 01 - Sep 30

^{*} Upward Trend = negative result



Report Year	2018	2019	2020	2021	2022		
Average Number of Days it takes to Process Requests for Reimbursements							
Actual	5.30	5.27	7	4.36	8		
Target	8	7	8	8	8		

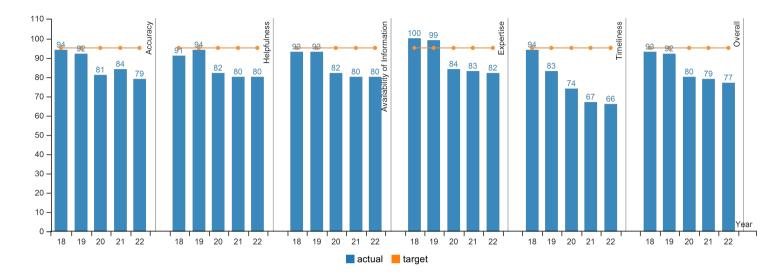
How Are We Doing

On target.

Factors Affecting Results

KPM #9 Customer Service - Percent of customers rating their satisfaction with the agency's customer service as "good" or "excellent": overall, timeliness, accuracy, helpfulness, expertise, availability of information.

Data Collection Period: Jul 01 - Jun 30



Report Year	2018	2019	2020	2021	2022
Accuracy					
Actual	94%	92%	81%	84%	79%
Target	95%	95%	95%	95%	95%
Helpfulness					
Actual	91%	94%	82%	80%	80%
Target	95%	95%	95%	95%	95%
Availability of Information					
Actual	93%	93%	82%	80%	80%
Target	95%	95%	95%	95%	95%
Expertise					
Actual	100%	99%	84%	83%	82%
Target	95%	95%	95%	95%	95%
Timeliness					
Actual	94%	83%	74%	67%	66%
Target	95%	95%	95%	95%	95%
Overall					
Actual	93%	92%	80%	79%	77%
Target	95%	95%	95%	95%	95%

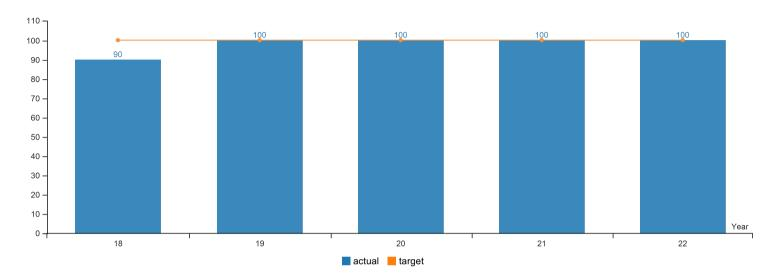
Satisfaction levels are slightly below (2%), compared to previous year.

Factors Affecting Results

Largest contributing factor is turnover within the registration program. Within the last year we lost three long term employees and a manager in a small unit. We have since hired and are currently training the new staff.

Data Collection Period: Jul 01 - Jun 30

* Upward Trend = positive result



Report Year	2018	2019	2020	2021	2022				
Percent of Best Management Practices met by the	Percent of Best Management Practices met by the Board								
Actual	90%	100%	100%	100%	100%				
Target	100%	100%	100%	100%	100%				

How Are We Doing

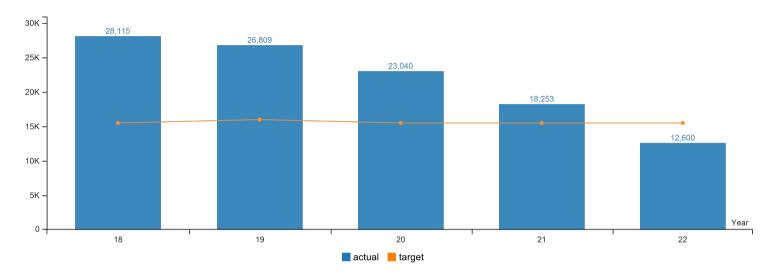
Executive Director's performance expectations are current, Executive Director receives annual performance feedback, the agency's mission and high-level goals are current and applicable, the board reviews the Annual Performance Progress Report, the board is appropriately involved in review of agency's key communications, the board is appropriately involved in policy-making activities, the agency's policy option packages are aligned with their mission and goals, the board reviews all proposed budgets, the board periodically reviews key financial information and audit findings, the board is appropriately accounting for resources, the agency adheres to accounting rules and other relevant financial controls, Board members act in accordance with their roles as public representatives, the board coordinates with others where responsibilities and interest overlap, the board members identify and attend appropriate training sessions, and the board reviews its management practices to ensure best practices are utilized.

Factors Affecting Results

After the pandemic we're currently holding Board Meetings in person and held throughout the state.

KPM #11	Number of boat Inspections for aquatic invasive species with actual inspections
	Data Collection Period: Jan 01 - Dec 31

^{*} Upward Trend = positive result



Report Year	2018	2019	2020	2021	2022
Number of inspections					
Actual	28,115	26,809	23,040	18,253	12,600
Target	15,500	16,000	15,500	15,500	15,500

How Are We Doing

A slight decrease in the number of inspections compared to 2021 as several factors have led to less boats being inspected.

Factors Affecting Results

The Oregon Marine Board partners with the Oregon Department of Fish and Wildlife on this program to support the efforts financially through boater fees. These funds are currently matched with federal funding from the U.S. Army Corps of Engineers, with all funds going to ODFW for program implementation. In 2022 ODFW had extreme challenges with hiring and retaining enough qualified staff to start the season with. Additionally, some inspectors left their positions even before starting their first day out in the field, causing operations at some inspection stations to be limited until more staff could be hired and trained and in one situation, the inspection station (Brookings location) never opened for the summer season due to inadequate employment applications. Another contributing factor to lower than expected numbers is the high cost of fuel during the summer of 2022. This higher cost of fuel to travel from out-of-state has limited some boaters travel distance and so less boats entered the state during 2022 as compared to previous years.

AFFIRMATIVE ACTION REPORT

DIVERSITY AND INCLUSION~AFFIRMATIVE ACTION POLICY STATEMENT

The Marine Board's Diversity and Inclusion~Affirmative Action Plan applies to all employees, board members, interns, contractors/vendors and volunteers of the Oregon State Marine Board. The plan governs all matters relating to all human resources selection and decision practices, such as: advertisement, benefits, compensation and discipline including probation, suspension and termination for cause or layoff, employee facilities, performance evaluation, recruitment, hire, social/recreational programs, training, as well as, delivery of Marine Board services.

The Marine Board is committed to attempting to establish and maintain a diverse workforce, reflective of the diverse population within the State of Oregon. The Marine Board is committed to a Diversity and Inclusion~Affirmative Action program that provides equal opportunities for all persons regardless of race, color, religion, sex, sexual orientation, national origin, marital status, age or disability.

It is the policy of the Marine Board to provide an environment for each applicant and employee that is free from sexual harassment, as well as, harassment and intimidation on account of an individual's race, color, religion, gender, sexual orientation, national origin, age or disability.

The Marine Board's commitment towards Diversity and Inclusion~Affirmative Action in the workplace is realized through a variety of programs and measures:

a. The Marine Board is an equal opportunity employer committed to a pro-active role in the recruitment and selection process. The Marine Board will continue in its attempt to use diverse recruitment strategies to identify and attract candidates and, to the best of its ability, establish interview panels that represent protected class groups.

- b. The Marine Board is committed to providing broad and culturally enriched training, career growth and developmental opportunities to all employees on an equal basis, enabling them to further advance and promote their knowledge, skills and abilities and their value of diversity.
- c. The Marine Board's Diversity and Inclusion efforts reinforce respectful treatment of others in the workplace. These efforts focus on identifying ways to work better together, reducing conflict by increasing understanding, improving collaboration, fostering teamwork, and increasing productivity and quality of services delivered by the Marine Board.

AGENCY'S ORGANIZATION STRUCTURE AND RESPONSIBILITIES FOR IMPLEMENTATION

The Marine Board was created in 1959 by the Oregon Legislature (ORS 830.105) in response to the growing popularity of recreational boating and the federal Boating Safety Act of 1958. The governing board consists of five members appointed by the governor and confirmed by the senate. The Marine Board sets state boating policy and has the authority to enact rules for boat operation.

The Marine Board delegates the responsibility for implementation of and adherence to the Diversity and Inclusion~Affirmative Action goals to the agency Director. The Director provides leadership and monitors progress toward meeting goals and objectives. The annual performance evaluation for the Director includes evaluation of Diversity and Inclusion~Affirmative Action efforts and accomplishments.

The Director is responsible for the daily operations of the agency. In addition to the Director's administrative area, the agency is divided into five program sections: Boating Safety, Registration, Facilities, Business Services, and Policy and Environment. The agency has five program area managers. There are no supervisors. The agency has no Human Resources department.

The Director has appointed an Affirmative Action representative. The Affirmative Action representative reports to the Director and is responsible for attending monthly DI/AA/EEO workgroup meetings, drafting policy, and arranging trainings, as requested. Funds are budgeted, through administration, to support agency Diversity and Inclusion~Affirmative Action training goals, as needed.

All employees are expected to adhere to the equal employment laws, rules, regulations and Diversity and Inclusion~Affirmative Action policies as presented. The adherence to Diversity and Inclusion~Affirmative Action goals and policies is the responsibility all managers and staff. Responsibilities are outlined within individual position descriptions.

Marine Board managers are held accountable and are evaluated on their efforts and accomplishments in promoting the Diversity and Inclusion~Affirmative Action goals and objectives of the agency. Managers are evaluated on their Diversity and Inclusion~Affirmative Action efforts and accomplishments during their annual performance evaluation.

The Marine Board is committed to diversity and inclusion. Diversity and Inclusion efforts reinforce respectful treatment of others in the workplace. These efforts focus on identifying ways to work better together, reducing conflict by increasing understanding, improving collaboration, fostering teamwork, and increasing productivity and quality of services delivered by the Marine Board.

PROBLEM ANALYSIS AND ACTION PLAN

For the 2023-25 biennium, the Marine Board is budgeted for 39.50 FTE, representing 40 full-time employees, one full-time vacant position.

Due to the small size of the agency, many of the EEO categories are presented by a single employee. Through June 2022, the workforce was represented by 55% woman and 45% men. The agency surpassed the 5% Person of Color diversity employment goal for a total representation of 10.5%.

DEVELOPMENT AND IMPLEMENTATION OF PROGRAMS

In the pursuit of enhancing the goals of Diversity and Inclusion~Affirmative Action, the Affirmative Action Representative will continue attendance at the monthly DI/AA/EEO workgroup meetings and distribute educational, cultural and training opportunities to staff.

The Marine Board will continue its active involvement with community outreach. Marine Board staff conducts boating and water safety outreach to schools, groups, other agencies, governmental entities, and agents. Employees are encouraged to participate in activities and events which will better help them understand each other and the clients we serve and pursue developmental and training opportunities.

The goal of the Oregon State Marine Board is to enhance the staff's ability to work effectively with an increasingly diverse workforce and consumer population. To accomplish this goal, in accordance with State Policy 50.045.01, the Marine Board provides equal opportunities for professional growth and career advancement for all employees. Managers will continue to work closely with their staff to identify areas of career growth and needed skill enhancement, as appropriate. Employees are encouraged to attend developmental-training courses, conferences, and workshops, and apply for promotional opportunities and job rotations.

The Marine Board has updated its 2023-2025 Affirmative Action Plan to enhance Diversity and Inclusion~Affirmative Action through recruitment, selection, and retention, while accomplishing the agency's mission of providing recreational boating services.



Racial Equity Impact Statement

RACIAL EQUITY IMPACT STATEMENT

In 2018, Oregon State Marine Board leadership recognized that to remain relevant in the future and to serve all Oregonians, the agency needed to improve its engagement with underserved communities. The result was implementation of ideas based on perceptions about what underserved communities needed with little initial engagement with the communities we were trying to serve. While there have been positive results from that effort, the impact and magnitude of the change have been dampened by our lack of collaboration and proactive involvement. After recognizing the shortcomings of our initial effort, the agency has now developed a Community Engagement Plan that provides framework that strengthens our ability to deliver boating safety education to underserved communities. Delivering education that is inclusive and resonates with Oregon's diverse boating community is a top priority for the Boating Safety program.

The Boating Safety program serves recreational boaters across the state of Oregon. Primary program functions consist of developing and administering boating education, managing contracts with 32 county sheriffs and Oregon State Police to provide on water law enforcement, and promoting boating safety with outreach materials. The Boating Safety program area most important to equitable outcomes for all boaters is education and outreach.

When the Marine Board was established in 1959, one of the primary functions was to contract with county sheriffs for on-water enforcement and education for boaters. This relationship has resulted in countless life-saving efforts, classroom education in schools, and many boating accidents avoided by enforcing boating laws. As the program has evolved, we have seen resource constraints on sheriffs across the state result in challenges with meeting the growing needs of boaters. In addition, the increase in new boaters from diverse communities across Oregon has demonstrated a need to evaluate how we should deliver direct boating education and outreach.

In 2021, the agency piloted a small project where we contracted with people, we titled Boating Safety Advocates. The goal was to create a role that interacts with boaters on the water, shore, and in the community to enhance boating safety without the persona of traditional law enforcement. The initial results were positive, and the agency would like to expand that pilot to include areas of the state that would more likely engage with underserved communities. The agency is working to expand this program with budget and policy decisions as we integrate this model into our existing model of service. We believe the best approach is to enhance boating safety by integrating a Boating Safety Advocate program with our existing education and outreach programs.

Agency Request Governor's Budget ✓ **Legislatively Adopted**

Modernizing boating education materials and our overall approach, for the future with a focus on adaptability and flexibility only strengthens our ability to delivery boating safety education to underserved communities. Boating education directly benefits diverse communities across Oregon as new boaters recreate on waterways and are at risk to unknown dangers of water. Outreach efforts will be strengthened while building partnerships within underserved communities to develop and deliver focused, relevant, and effective messaging to recreational boaters of all types and all communities.

The agency's Boating Safety Advocates outreach will help to eliminate barriers by working directly with underserved community partners. Outreach efforts will also prioritize collaboration with partners and empowering ambassadors within underserved communities to shape our messaging and approach.

To date, data has not been collected to provide a comprehensive understanding of underserved community interactions with waterways and boating safety. Boating incident and fatality reports indicate boater inexperience and a lack of lifejackets as the largest contributing factor to fatalities. We need to communicate better with community leaders, nonprofit organizations, underserved boaters, water safety educators, and other stakeholders to help shape our understanding and rationalization on data-influenced decision making. We believe these Boating Safety Advocates can help us achieve that goal.

Agency staff are and will continue to consult and actively engage with racial and environmental justice groups representing boaters across Oregon. The agency will develop a Boating Safety Advocate advisory group to complete assessments and prioritize and implement goals that align with the program purpose. Leading with compassion, affirming our agency values, acknowledging all voices, and amplifying feedback from underserved communities only makes our agency more effective in achieving our overall agency mission of serving all Oregon boaters.

Agency Request

Governor's Budget

✓ Legislatively Adopted

Summary Cross Reference Listing and Packages 2023-25 Biennium

Agency Number: 25000

BAM Analyst: Filimoehala, Sione

Budget Coordinator: Cornish, Christy - (503)378-2630

Cross Reference Number	Cross Reference Description	Package Number	Priority	Package Description	Package Group
001-00-00-00000	Administration / Education	010	0	Vacancy Factor and Non-ORPICS Personal Services	Essential Packages
001-00-00-00000	Administration / Education	021	0	Phase-in	Essential Packages
001-00-00-00000	Administration / Education	022	0	Phase-out Pgm & One-time Costs	Essential Packages
001-00-00-00000	Administration / Education	031	0	Standard Inflation	Essential Packages
001-00-00-00000	Administration / Education	032	0	Above Standard Inflation	Essential Packages
001-00-00-00000	Administration / Education	033	0	Exceptional Inflation	Essential Packages
001-00-00-00000	Administration / Education	070	0	Revenue Shortfalls	Policy Packages
001-00-00-00000	Administration / Education	081	0	June 2022 Emergency Board	Policy Packages
001-00-00-00000	Administration / Education	090	0	Analyst Adjustments	Policy Packages
001-00-00-00000	Administration / Education	091	0	Additional Analyst Adjustments	Policy Packages
001-00-00-00000	Administration / Education	092	0	Statewide AG Adjustment	Policy Packages
001-00-00-00000	Administration / Education	093	0	Statewide Adjustment DAS Chgs	Policy Packages
001-00-00-00000	Administration / Education	801	0	LFO Analyst Adjustments	Policy Packages
001-00-00-00000	Administration / Education	802	0	Vacant Position Reductions	Policy Packages
001-00-00-00000	Administration / Education	810	0	Statewide Adjustments	Policy Packages
001-00-00-00000	Administration / Education	811	0	Budget Reconciliation	Policy Packages
001-00-00-00000	Administration / Education	813	0	Policy Bills	Policy Packages
001-00-00-00000	Administration / Education	816	0	Capital Construction	Policy Packages
001-00-00-00000	Administration / Education	100	0	Boating Safety Advocate Program	Policy Packages
001-00-00-00000	Administration / Education	101	0	Position Management Plan	Policy Packages
001-00-00-00000	Administration / Education	102	0	ARPA CSFRF Limitation Request	Policy Packages
002-00-00-00000	Law Enforcement Program	010	0	Vacancy Factor and Non-ORPICS Personal Services	Essential Packages

09/14/23 7:50 AM Page 1 of 4

Summary Cross Reference Listing and Packages

BSU-003A

Summary Cross Reference Listing and Packages 2023-25 Biennium

Agency Number: 25000

BAM Analyst: Filimoehala, Sione

Budget Coordinator: Cornish, Christy - (503)378-2630

Cross Reference Number	Cross Reference Description	Package Number	Priority	Package Description	Package Group
002-00-00-00000	Law Enforcement Program	021	0	Phase-in	Essential Packages
002-00-00-00000	Law Enforcement Program	022	0	Phase-out Pgm & One-time Costs	Essential Packages
002-00-00-00000	Law Enforcement Program	031	0	Standard Inflation	Essential Packages
002-00-00-00000	Law Enforcement Program	032	0	Above Standard Inflation	Essential Packages
002-00-00-00000	Law Enforcement Program	033	0	Exceptional Inflation	Essential Packages
002-00-00-00000	Law Enforcement Program	070	0	Revenue Shortfalls	Policy Packages
002-00-00-00000	Law Enforcement Program	081	0	June 2022 Emergency Board	Policy Packages
002-00-00-00000	Law Enforcement Program	090	0	Analyst Adjustments	Policy Packages
002-00-00-00000	Law Enforcement Program	091	0	Additional Analyst Adjustments	Policy Packages
002-00-00-00000	Law Enforcement Program	092	0	Statewide AG Adjustment	Policy Packages
002-00-00-00000	Law Enforcement Program	093	0	Statewide Adjustment DAS Chgs	Policy Packages
002-00-00-00000	Law Enforcement Program	801	0	LFO Analyst Adjustments	Policy Packages
002-00-00-00000	Law Enforcement Program	802	0	Vacant Position Reductions	Policy Packages
002-00-00-00000	Law Enforcement Program	810	0	Statewide Adjustments	Policy Packages
002-00-00-00000	Law Enforcement Program	811	0	Budget Reconciliation	Policy Packages
002-00-00-00000	Law Enforcement Program	813	0	Policy Bills	Policy Packages
002-00-00-00000	Law Enforcement Program	816	0	Capital Construction	Policy Packages
002-00-00-00000	Law Enforcement Program	100	0	Boating Safety Advocate Program	Policy Packages
003-00-00-00000	Facility Programs	010	0	Vacancy Factor and Non-ORPICS Personal Services	Essential Packages
003-00-00-00000	Facility Programs	021	0	Phase-in	Essential Packages
003-00-00-00000	Facility Programs	022	0	Phase-out Pgm & One-time Costs	Essential Packages
003-00-00-00000	Facility Programs	031	0	Standard Inflation	Essential Packages

09/14/23 7:50 AM Page 2 of 4

Summary Cross Reference Listing and Packages

BSU-003A

Summary Cross Reference Listing and Packages 2023-25 Biennium

Agency Number: 25000

BAM Analyst: Filimoehala, Sione

Budget Coordinator: Cornish, Christy - (503)378-2630

Cross Reference Number	Cross Reference Description	Package Number	Priority	Package Description	Package Group
003-00-00-00000	Facility Programs	032	0	Above Standard Inflation	Essential Packages
003-00-00-00000	Facility Programs	033	0	Exceptional Inflation	Essential Packages
003-00-00-00000	Facility Programs	070	0	Revenue Shortfalls	Policy Packages
003-00-00-00000	Facility Programs	081	0	June 2022 Emergency Board	Policy Packages
003-00-00-00000	Facility Programs	090	0	Analyst Adjustments	Policy Packages
003-00-00-00000	Facility Programs	091	0	Additional Analyst Adjustments	Policy Packages
003-00-00-00000	Facility Programs	092	0	Statewide AG Adjustment	Policy Packages
003-00-00-00000	Facility Programs	093	0	Statewide Adjustment DAS Chgs	Policy Packages
003-00-00-00000	Facility Programs	801	0	LFO Analyst Adjustments	Policy Packages
003-00-00-00000	Facility Programs	802	0	Vacant Position Reductions	Policy Packages
003-00-00-00000	Facility Programs	810	0	Statewide Adjustments	Policy Packages
003-00-00-00000	Facility Programs	811	0	Budget Reconciliation	Policy Packages
003-00-00-00000	Facility Programs	813	0	Policy Bills	Policy Packages
003-00-00-00000	Facility Programs	816	0	Capital Construction	Policy Packages
004-00-00-00000	Aquatic and Invasive Species	010	0	Vacancy Factor and Non-ORPICS Personal Services	Essential Packages
004-00-00-00000	Aquatic and Invasive Species	021	0	Phase-in	Essential Packages
004-00-00-00000	Aquatic and Invasive Species	022	0	Phase-out Pgm & One-time Costs	Essential Packages
004-00-00-00000	Aquatic and Invasive Species	031	0	Standard Inflation	Essential Packages
004-00-00-00000	Aquatic and Invasive Species	032	0	Above Standard Inflation	Essential Packages
004-00-00-00000	Aquatic and Invasive Species	033	0	Exceptional Inflation	Essential Packages
004-00-00-00000	Aquatic and Invasive Species	070	0	Revenue Shortfalls	Policy Packages
004-00-00-00000	Aquatic and Invasive Species	081	0	June 2022 Emergency Board	Policy Packages

09/14/23 7:50 AM Page 3 of 4

Summary Cross Reference Listing and Packages

BSU-003A

Summary Cross Reference Listing and Packages 2023-25 Biennium

Agency Number: 25000

BAM Analyst: Filimoehala, Sione

Budget Coordinator: Cornish, Christy - (503)378-2630

Cross Reference Number	Cross Reference Description	Package Number	Priority	Package Description	Package Group
004-00-00-0000	Aquatic and Invasive Species	090	0	Analyst Adjustments	Policy Packages
004-00-00-00000	Aquatic and Invasive Species	091	0	Additional Analyst Adjustments	Policy Packages
004-00-00-00000	Aquatic and Invasive Species	092	0	Statewide AG Adjustment	Policy Packages
004-00-00-00000	Aquatic and Invasive Species	093	0	Statewide Adjustment DAS Chgs	Policy Packages
004-00-00-00000	Aquatic and Invasive Species	801	0	LFO Analyst Adjustments	Policy Packages
004-00-00-00000	Aquatic and Invasive Species	802	0	Vacant Position Reductions	Policy Packages
004-00-00-00000	Aquatic and Invasive Species	810	0	Statewide Adjustments	Policy Packages
004-00-00-00000	Aquatic and Invasive Species	811	0	Budget Reconciliation	Policy Packages
004-00-00-00000	Aquatic and Invasive Species	813	0	Policy Bills	Policy Packages
004-00-00-00000	Aquatic and Invasive Species	816	0	Capital Construction	Policy Packages
004-00-00-00000	Aquatic and Invasive Species	101	0	Position Management Plan	Policy Packages

Policy Package List by Priority 2023-25 Biennium

Agency Number: 25000

BAM Analyst: Filimoehala, Sione

Budget Coordinator: Cornish, Christy - (503)378-2630

Priority	Policy Pkg Number	Policy Pkg Description	Summary Cross Reference Number	Cross Reference Description
0	070	Revenue Shortfalls	001-00-00-00000	Administration / Education
			002-00-00-0000	Law Enforcement Program
			003-00-00-0000	Facility Programs
			004-00-00-0000	Aquatic and Invasive Species
	081	June 2022 Emergency Board	001-00-00-00000	Administration / Education
			002-00-00-00000	Law Enforcement Program
			003-00-00-0000	Facility Programs
			004-00-00-0000	Aquatic and Invasive Species
	090	Analyst Adjustments	001-00-00-0000	Administration / Education
			002-00-00-0000	Law Enforcement Program
			003-00-00-0000	Facility Programs
			004-00-00-0000	Aquatic and Invasive Species
	091	Additional Analyst Adjustments	001-00-00-0000	Administration / Education
			002-00-00-0000	Law Enforcement Program
			003-00-00-0000	Facility Programs
			004-00-00-0000	Aquatic and Invasive Species
	092	Statewide AG Adjustment	001-00-00-0000	Administration / Education
			002-00-00-0000	Law Enforcement Program
			003-00-00-0000	Facility Programs
			004-00-00-0000	Aquatic and Invasive Species
	093	Statewide Adjustment DAS Chgs	001-00-00-00000	Administration / Education
			002-00-00-00000	Law Enforcement Program
			003-00-00-00000	Facility Programs

09/14/23 7:53 AM Page 1 of 3

Policy Package List by Priority
BSU-004A

Policy Package List by Priority 2023-25 Biennium

Agency Number: 25000

BAM Analyst: Filimoehala, Sione

Budget Coordinator: Cornish, Christy - (503)378-2630

Priority	Policy Pkg Number	Policy Pkg Description	Summary Cross Reference Number	Cross Reference Description
0	093	Statewide Adjustment DAS Chgs	004-00-00-00000	Aquatic and Invasive Species
	100	Boating Safety Advocate Program	001-00-00-0000	Administration / Education
			002-00-00-0000	Law Enforcement Program
	101	Position Management Plan	001-00-00-0000	Administration / Education
			004-00-00-0000	Aquatic and Invasive Species
	102	ARPA CSFRF Limitation Request	001-00-00-0000	Administration / Education
	801	LFO Analyst Adjustments	001-00-00-00000	Administration / Education
			002-00-00-00000	Law Enforcement Program
			003-00-00-0000	Facility Programs
			004-00-00-0000	Aquatic and Invasive Species
	802	Vacant Position Reductions	001-00-00-0000	Administration / Education
			002-00-00-0000	Law Enforcement Program
			003-00-00-0000	Facility Programs
			004-00-00-0000	Aquatic and Invasive Species
	810	Statewide Adjustments	001-00-00-0000	Administration / Education
			002-00-00-0000	Law Enforcement Program
			003-00-00-0000	Facility Programs
			004-00-00-0000	Aquatic and Invasive Species
	811	Budget Reconciliation	001-00-00-0000	Administration / Education
			002-00-00-0000	Law Enforcement Program
			003-00-00-00000	Facility Programs
			004-00-00-00000	Aquatic and Invasive Species
	813	Policy Bills	001-00-00-00000	Administration / Education

09/14/23 7:53 AM Page 2 of 3

Policy Package List by Priority
BSU-004A

Policy Package List by Priority 2023-25 Biennium

Agency Number: 25000

BAM Analyst: Filimoehala, Sione

Budget Coordinator: Cornish, Christy - (503)378-2630

Priority	Policy Pkg Number	Policy Pkg Description	Summary Cross Reference Number	Cross Reference Description
0	813	Policy Bills	002-00-00-0000	Law Enforcement Program
			003-00-00-0000	Facility Programs
			004-00-00-0000	Aquatic and Invasive Species
	816	Capital Construction	001-00-00-0000	Administration / Education
			002-00-00-0000	Law Enforcement Program
			003-00-00-0000	Facility Programs
			004-00-00-0000	Aquatic and Invasive Species

2023-25 Biennium

7:55 AM

Marine Board, Oregon State

Description	2019-21 Actuals	2021-23 Leg Adopted Budget	2021-23 Leg Approved Budget	2023-25 Agency Request Budget	2023-25 Governor's Budget	2023-25 Leg. Adopted Budget
BEGINNING BALANCE	•					
0025 Beginning Balance						
3400 Other Funds Ltd	5,468,799	5,512,330	5,512,330	9,816,710	9,816,710	9,816,710
6400 Federal Funds Ltd	23,619	-	-	-	-	
All Funds	5,492,418	5,512,330	5,512,330	9,816,710	9,816,710	9,816,710
REVENUE CATEGORIES						
LICENSES AND FEES						
0210 Non-business Lic. and Fees						
3400 Other Funds Ltd	23,459,865	21,334,337	21,334,337	21,046,895	21,046,895	21,046,895
FINES, RENTS AND ROYALTIES						
0505 Fines and Forfeitures						
3400 Other Funds Ltd	106,575	105,000	105,000	94,190	94,190	94,190
INTEREST EARNINGS						
0605 Interest Income						
3400 Other Funds Ltd	149,698	148,000	148,000	123,950	123,950	123,950
SALES INCOME						
0705 Sales Income						
3400 Other Funds Ltd	-	6,000	6,000	-	-	
OTHER						
0975 Other Revenues						
3400 Other Funds Ltd	52,189	100,000	100,000	147,036	147,036	147,036
6400 Federal Funds Ltd	53	-	-	-	-	
All Funds	52,242	100,000	100,000	147,036	147,036	147,036
09/14/23		Page 1 of 39		BDV103A - Budg	et Support - Detail Re	venues & Expenditure

Agency Number: 25000

BDV103A

Cross Reference Number: 25000-000-00-00-00000

2023-25 Biennium

Marine Board, Oregon State

Description	2019-21 Actuals	2021-23 Leg Adopted Budget	2021-23 Leg Approved Budget	2023-25 Agency Request Budget	2023-25 Governor's Budget	2023-25 Leg. Adopted Budget
FEDERAL FUNDS REVENUE	•	•				
0995 Federal Funds						
3400 Other Funds Ltd	(4,225)	-	-	-	-	
6400 Federal Funds Ltd	5,632,857	6,598,631	6,659,930	6,974,348	6,974,348	6,974,348
All Funds	5,628,632	6,598,631	6,659,930	6,974,348	6,974,348	6,974,348
TRANSFERS IN						
1010 Transfer In - Intrafund						
3400 Other Funds Ltd	17,250,006	19,263,860	19,400,242	21,719,913	21,719,913	21,719,913
1107 Tsfr From Administrative Svcs						
3400 Other Funds Ltd	-	1,000,000	2,000,000	-	-	
1730 Tsfr From Transportation, Dept						
3400 Other Funds Ltd	9,309,404	8,580,000	8,580,000	11,000,000	11,000,000	11,000,000
TRANSFERS IN						
3400 Other Funds Ltd	26,559,410	28,843,860	29,980,242	32,719,913	32,719,913	32,719,913
TOTAL TRANSFERS IN	\$26,559,410	\$28,843,860	\$29,980,242	\$32,719,913	\$32,719,913	\$32,719,913
EVENUE CATEGORIES						
3400 Other Funds Ltd	50,323,512	50,537,197	51,673,579	54,131,984	54,131,984	54,131,984
6400 Federal Funds Ltd	5,632,910	6,598,631	6,659,930	6,974,348	6,974,348	6,974,348
OTAL REVENUE CATEGORIES	\$55,956,422	\$57,135,828	\$58,333,509	\$61,106,332	\$61,106,332	\$61,106,332
RANSFERS OUT						
2010 Transfer Out - Intrafund						
3400 Other Funds Ltd	(17,250,006)	(19,263,860)	(19,400,242)	(21,719,913)	(21,719,913)	(21,719,913
AVAILABLE REVENUES						
9/14/23 :55 AM	Page 2 of 39 BDV103A - Budget Support - Detail Revenues &				venues & Expenditure BDV103	

Agency Number: 25000

Cross Reference Number: 25000-000-00-00-00000

2023-25 Biennium

Marine Board, Oregon State

09/14/23

7:55 AM

2021-23 Leg 2021-23 Leg 2023-25 Agency 2023-25 Leg. 2019-21 Actuals 2023-25 Adopted Budget Approved Request Budget Governor's Adopted Budget Description Budget **Budget** 3400 Other Funds Ltd 42,228,781 42,228,781 38,542,305 36,785,667 37,785,667 42,228,781 6400 Federal Funds Ltd 5.656.529 6.598.631 6.659.930 6.974.348 6.974.348 6.974.348 **TOTAL AVAILABLE REVENUES** \$44,198,834 \$43,384,298 \$44,445,597 \$49,203,129 \$49,203,129 \$49,203,129 **EXPENDITURES** PERSONAL SERVICES **SALARIES & WAGES** 3110 Class/Unclass Sal. and Per Diem 3400 Other Funds Ltd 5.524.712 5.769.339 6,102,556 6,314,837 6.314.837 6.314.837 6400 Federal Funds Ltd 77,944 141.801 153,100 135.079 135.079 135.079 All Funds 5,602,656 5,911,140 6,255,656 6,449,916 6,449,916 6,449,916 3160 Temporary Appointments 7.068 3400 Other Funds Ltd 6400 Federal Funds Ltd 40.997 40.997 42.719 42.719 42.719 All Funds 7.068 40.997 40.997 42.719 42.719 42.719 3170 Overtime Payments 3400 Other Funds Ltd 1.420 3190 All Other Differential 3400 Other Funds Ltd 25,105 6400 Federal Funds Ltd (147)All Funds 24,958 **SALARIES & WAGES** 5,558,305 3400 Other Funds Ltd 5,769,339 6,102,556 6,314,837 6,314,837 6,314,837 6400 Federal Funds Ltd 77,797 182,798 194,097 177,798 177,798 177,798

Page 3 of 39

Agency Number: 25000

Cross Reference Number: 25000-000-00-00-00000

BDV103A - Budget Support - Detail Revenues & Expenditures

BDV103A

Budget Support - Detail Revenues and Expenditures 2023-25 Biennium

Marine Board, Oregon State

Cross Reference Number: 25000-000-00-00-00000

Agency Number: 25000

Description	2019-21 Actuals	2021-23 Leg Adopted Budget	2021-23 Leg Approved Budget	2023-25 Agency Request Budget	2023-25 Governor's Budget	2023-25 Leg. Adopted Budget
TOTAL SALARIES & WAGES	\$5,636,102	\$5,952,137	\$6,296,653	\$6,492,635	\$6,492,635	\$6,492,635
OTHER PAYROLL EXPENSES						
3210 Empl. Rel. Bd. Assessments						
3400 Other Funds Ltd	2,031	2,247	2,247	2,202	2,202	2,202
6400 Federal Funds Ltd	21	49	49	44	44	44
All Funds	2,052	2,296	2,296	2,246	2,246	2,246
3220 Public Employees' Retire Cont						
3400 Other Funds Ltd	954,989	987,673	987,673	1,130,976	1,130,976	1,130,976
6400 Federal Funds Ltd	14,140	24,291	24,291	24,206	24,206	24,206
All Funds	969,129	1,011,964	1,011,964	1,155,182	1,155,182	1,155,182
3221 Pension Obligation Bond						
3400 Other Funds Ltd	310,464	333,613	333,613	320,074	320,074	320,074
6400 Federal Funds Ltd	4,218	8,214	8,214	7,139	7,139	7,139
All Funds	314,682	341,827	341,827	327,213	327,213	327,213
3230 Social Security Taxes						
3400 Other Funds Ltd	420,000	440,715	440,715	480,688	480,688	480,688
6400 Federal Funds Ltd	5,928	13,985	13,985	13,601	13,601	13,601
All Funds	425,928	454,700	454,700	494,289	494,289	494,289
3240 Unemployment Assessments						
3400 Other Funds Ltd	-	10,214	10,214	10,644	10,644	10,644
3241 Paid Family Medical Leave Insurance						
3400 Other Funds Ltd	-	-	-	24,976	24,976	24,976
6400 Federal Funds Ltd	-	-	-	540	540	540
1/23		Page 4 of 39		BDV103A - Budg	et Support - Detail Re	venues & Expenditures

7:55 AM

2023-25 Biennium

Marine Board, Oregon State

Description	2019-21 Actuals	2021-23 Leg Adopted Budget	2021-23 Leg Approved Budget	2023-25 Agency Request Budget	2023-25 Governor's Budget	2023-25 Leg. Adopted Budget
All Funds	-	- -	<u>-</u>	25,516	25,516	25,516
3250 Worker's Comp. Assess. (WCD)						
3400 Other Funds Ltd	1,561	1,783	1,783	1,916	1,916	1,916
6400 Federal Funds Ltd	20	38	38	38	38	38
All Funds	1,581	1,821	1,821	1,954	1,954	1,954
3260 Mass Transit Tax						
3400 Other Funds Ltd	33,236	34,557	34,557	36,337	36,337	36,337
6400 Federal Funds Ltd	6	-	-	-	-	
All Funds	33,242	34,557	34,557	36,337	36,337	36,337
3270 Flexible Benefits						
3400 Other Funds Ltd	1,344,787	1,483,795	1,483,795	1,650,738	1,650,738	1,650,738
6400 Federal Funds Ltd	18,043	31,148	31,148	32,262	32,262	32,262
All Funds	1,362,830	1,514,943	1,514,943	1,683,000	1,683,000	1,683,000
3280 Other OPE						
3400 Other Funds Ltd	1,068	-	-	-	-	
OTHER PAYROLL EXPENSES						
3400 Other Funds Ltd	3,068,136	3,294,597	3,294,597	3,658,551	3,658,551	3,658,551
6400 Federal Funds Ltd	42,376	77,725	77,725	77,830	77,830	77,830
TOTAL OTHER PAYROLL EXPENSES	\$3,110,512	\$3,372,322	\$3,372,322	\$3,736,381	\$3,736,381	\$3,736,381
P.S. BUDGET ADJUSTMENTS						
3455 Vacancy Savings						
3400 Other Funds Ltd	-	-	-	(168,359)	(168,359)	(168,359)
ERSONAL SERVICES				. ,	,	•
1/22		Page 5 of 20		DDV4004 Davids	-4.0	wanuas ⁹ Evnanditura

Agency Number: 25000

Cross Reference Number: 25000-000-00-00-00000

Budget Support - Detail Revenues and Expenditures 2023-25 Biennium

Marine Board, Oregon State

Cross Reference Number: 25000-000-00-00-00000

Agency Number: 25000

Description	2019-21 Actuals	2021-23 Leg Adopted Budget	2021-23 Leg Approved Budget	2023-25 Agency Request Budget	2023-25 Governor's Budget	2023-25 Leg. Adopted Budget
3400 Other Funds Ltd	8,626,441	9,063,936	9,397,153	9,805,029	9,805,029	9,805,029
6400 Federal Funds Ltd	120,173	260,523	271,822	255,628	255,628	255,628
TOTAL PERSONAL SERVICES	\$8,746,614	\$9,324,459	\$9,668,975	\$10,060,657	\$10,060,657	\$10,060,657
SERVICES & SUPPLIES						
4100 Instate Travel						
3400 Other Funds Ltd	161,809	185,065	185,065	200,131	200,131	200,131
6400 Federal Funds Ltd	791	2,257	2,257	2,352	2,352	2,352
All Funds	162,600	187,322	187,322	202,483	202,483	202,483
4125 Out of State Travel						
3400 Other Funds Ltd	11,180	28,583	28,583	29,784	29,784	29,784
6400 Federal Funds Ltd	636	7,866	7,866	8,196	8,196	8,196
All Funds	11,816	36,449	36,449	37,980	37,980	37,980
4150 Employee Training						
3400 Other Funds Ltd	65,420	10,347	10,347	68,092	68,092	68,092
6400 Federal Funds Ltd	4,967	2,589	2,589	5,824	5,824	5,824
All Funds	70,387	12,936	12,936	73,916	73,916	73,910
4175 Office Expenses						
3400 Other Funds Ltd	242,205	381,516	381,516	293,339	293,339	293,339
6400 Federal Funds Ltd	6	7,245	7,245	7,549	7,549	7,549
All Funds	242,211	388,761	388,761	300,888	300,888	300,888
4200 Telecommunications						
3400 Other Funds Ltd	98,303	75,655	75,655	106,966	106,966	106,966
6400 Federal Funds Ltd	-	591	591	616	616	616
0/4 4/00		D 0 -600		DDV400A Doods	-4 O D-4-!! D-	

09/14/23 7:55 AM

Marine Board, Oregon State

Cross Reference Number: 25000-000-00-00-00000 **2023-25 Biennium**

Description	2019-21 Actuals	2021-23 Leg Adopted Budget	2021-23 Leg Approved Budget	2023-25 Agency Request Budget	2023-25 Governor's Budget	2023-25 Leg. Adopted Budget
All Funds	98,303	76,246	76,246	107,582	107,582	107,582
4225 State Gov. Service Charges						
3400 Other Funds Ltd	490,098	479,875	479,875	612,199	578,383	592,302
4250 Data Processing						
3400 Other Funds Ltd	89,734	50,283	50,283	108,662	108,662	108,662
4275 Publicity and Publications						
3400 Other Funds Ltd	184,861	236,455	236,455	220,336	220,336	220,336
6400 Federal Funds Ltd	37,627	12,888	12,888	46,001	46,001	46,001
All Funds	222,488	249,343	249,343	266,337	266,337	266,337
4300 Professional Services						
3400 Other Funds Ltd	437,713	394,858	1,394,858	429,605	429,605	429,605
6400 Federal Funds Ltd	13,770	31,267	81,267	34,018	34,018	34,018
All Funds	451,483	426,125	1,476,125	463,623	463,623	463,623
4315 IT Professional Services						
3400 Other Funds Ltd	121,227	82,801	82,801	90,087	90,087	90,087
6400 Federal Funds Ltd	101,455	140,363	140,363	152,715	152,715	152,715
All Funds	222,682	223,164	223,164	242,802	242,802	242,802
4325 Attorney General						
3400 Other Funds Ltd	23,967	95,062	95,062	111,859	106,691	105,036
4375 Employee Recruitment and Develop						
3400 Other Funds Ltd	2,290	-	-	-	-	-
4400 Dues and Subscriptions						
3400 Other Funds Ltd	11,151	11,950	11,950	15,577	15,577	15,577
122		Page 7 of 20		DD1//201 D I	at Support - Datail Ba	0.5

09/14/23 7:55 AM

Page 7 of 39

BDV103A - Budget Support - Detail Revenues & Expenditures BDV103A

Agency Number: 25000

2023-25 Biennium

7:55 AM

Marine Board, Oregon State

Description	2019-21 Actuals	2021-23 Leg Adopted Budget	2021-23 Leg Approved Budget	2023-25 Agency Request Budget	2023-25 Governor's Budget	2023-25 Leg. Adopted Budget
6400 Federal Funds Ltd	12,450	13,876	13,876	14,459	14,459	14,459
All Funds	23,601	25,826	25,826	30,036	30,036	30,036
4425 Facilities Rental and Taxes						
3400 Other Funds Ltd	541,464	582,818	582,818	607,296	607,296	607,296
4650 Other Services and Supplies						
3400 Other Funds Ltd	454,531	600,938	600,938	1,312,615	1,286,104	1,288,00
6400 Federal Funds Ltd	56,102	78,464	78,464	66,129	66,129	66,129
All Funds	510,633	679,402	679,402	1,378,744	1,352,233	1,354,13
4700 Expendable Prop 250 - 5000						
3400 Other Funds Ltd	6,853	4,026	4,026	4,195	4,195	4,19
6400 Federal Funds Ltd	-	9,183	9,183	-	-	
All Funds	6,853	13,209	13,209	4,195	4,195	4,19
4715 IT Expendable Property						
3400 Other Funds Ltd	99,572	59,679	59,679	103,865	103,865	103,86
6400 Federal Funds Ltd	1,360	14,015	14,015	4,104	4,104	4,10
All Funds	100,932	73,694	73,694	107,969	107,969	107,96
SERVICES & SUPPLIES						
3400 Other Funds Ltd	3,042,378	3,279,911	4,279,911	4,314,608	4,249,113	4,263,27
6400 Federal Funds Ltd	229,164	320,604	370,604	341,963	341,963	341,96
TOTAL SERVICES & SUPPLIES	\$3,271,542	\$3,600,515	\$4,650,515	\$4,656,571	\$4,591,076	\$4,605,23
SPECIAL PAYMENTS						
6015 Dist to Cities						
3400 Other Funds Ltd	906,093	2,041,519	2,041,519	2,127,263	2,127,263	2,127,26
9/14/23	Page 8 of 39 BDV103A - Budget Support - Detail				et Support - Detail Re	venues & Expenditure

Agency Number: 25000

BDV103A

Cross Reference Number: 25000-000-00-00-00000

Budget Support - Detail Revenues and Expenditures 2023-25 Biennium

Marine Board, Oregon State

Cross Reference Number: 25000-000-00-00-00000

Agency Number: 25000

Description	2019-21 Actuals	2021-23 Leg Adopted Budget	2021-23 Leg Approved Budget	2023-25 Agency Request Budget	2023-25 Governor's Budget	2023-25 Leg. Adopted Budget
6400 Federal Funds Ltd	14,400	106,069	106,069	122,724	122,724	122,724
All Funds	920,493	2,147,588	2,147,588	2,249,987	2,249,987	2,249,987
6020 Dist to Counties						
3400 Other Funds Ltd	9,167,512	11,297,764	11,297,764	11,601,225	11,601,225	11,601,225
6400 Federal Funds Ltd	3,752,355	4,973,993	4,973,993	5,275,143	5,275,143	5,275,143
All Funds	12,919,867	16,271,757	16,271,757	16,876,368	16,876,368	16,876,368
6025 Dist to Other Gov Unit						
3400 Other Funds Ltd	1,189,341	1,558,370	1,558,370	1,623,822	1,623,822	1,623,822
6400 Federal Funds Ltd	544,083	264,237	264,237	305,685	305,685	305,685
All Funds	1,733,424	1,822,607	1,822,607	1,929,507	1,929,507	1,929,507
6030 Dist to Non-Gov Units						
3400 Other Funds Ltd	109,040	-	-	-	-	-
6400 Federal Funds Ltd	2,996	-	-	-	-	-
All Funds	112,036	-	-	-	-	-
6048 Spc Pmt to Public Universities						
6400 Federal Funds Ltd	228,796	-	-	-	-	-
6085 Other Special Payments						
3400 Other Funds Ltd	46,496	-	-	-	-	-
6400 Federal Funds Ltd	29,627	-	-	-	-	-
All Funds	76,123	-	-	-	-	-
6257 Spc Pmt to Police, Dept of State						
3400 Other Funds Ltd	1,626,115	1,501,740	1,501,740	1,501,740	1,501,740	1,501,740
6400 Federal Funds Ltd	641,535	598,205	598,205	598,205	598,205	598,205

09/14/23 7:55 AM

2023-25 Biennium

Marine Board, Oregon State

Description	2019-21 Actuals	2021-23 Leg Adopted Budget	2021-23 Leg Approved Budget	2023-25 Agency Request Budget	2023-25 Governor's Budget	2023-25 Leg. Adopted Budget
All Funds	2,267,650	2,099,945	2,099,945	2,099,945	2,099,945	2,099,945
6634 Spc Pmt to Parks and Rec Dept						
3400 Other Funds Ltd	674,269	325,000	325,000	325,000	325,000	325,000
6400 Federal Funds Ltd	93,400	75,000	75,000	75,000	75,000	75,000
All Funds	767,669	400,000	400,000	400,000	400,000	400,000
6635 Spc Pmt to Fish/Wildlife, Dept of						
3400 Other Funds Ltd	1,033,109	999,649	999,649	999,649	999,649	999,649
SPECIAL PAYMENTS						
3400 Other Funds Ltd	14,751,975	17,724,042	17,724,042	18,178,699	18,178,699	18,178,699
6400 Federal Funds Ltd	5,307,192	6,017,504	6,017,504	6,376,757	6,376,757	6,376,757
TOTAL SPECIAL PAYMENTS	\$20,059,167	\$23,741,546	\$23,741,546	\$24,555,456	\$24,555,456	\$24,555,456
EXPENDITURES						
3400 Other Funds Ltd	26,420,794	30,067,889	31,401,106	32,298,336	32,232,841	32,247,002
6400 Federal Funds Ltd	5,656,529	6,598,631	6,659,930	6,974,348	6,974,348	6,974,348
TOTAL EXPENDITURES	\$32,077,323	\$36,666,520	\$38,061,036	\$39,272,684	\$39,207,189	\$39,221,350
ENDING BALANCE						
3400 Other Funds Ltd	12,121,511	6,717,778	6,384,561	9,930,445	9,995,940	9,981,779
TOTAL ENDING BALANCE	\$12,121,511	\$6,717,778	\$6,384,561	\$9,930,445	\$9,995,940	\$9,981,779
AUTHORIZED POSITIONS						
8150 Class/Unclass Positions	40	40	40	45	45	45
TOTAL AUTHORIZED POSITIONS	40	40	40	45	45	45
AUTHORIZED FTE						
8250 Class/Unclass FTE Positions	39.25	39.50	39.50	42.50	42.50	42.50
09/14/23 7:55 AM		Page 10 of 39		BDV103A - Budg	et Support - Detail Re	venues & Expenditure

Agency Number: 25000

Cross Reference Number: 25000-000-00-00-00000

Agency Number: 25000

Cross Reference Number: 25000-000-00-000000

Budget Support - Detail Revenues and Expenditures 2023-25 Biennium

Marine Board, Oregon State

Description	2019-21 Actuals	2021-23 Leg Adopted Budget	2021-23 Leg Approved Budget	2023-25 Agency Request Budget	2023-25 Governor's Budget	2023-25 Leg. Adopted Budget
TOTAL AUTHORIZED FTE	39.25	39.50	39.50	42.50	42.50	42.50

Cross Reference Number: 25000-001-00-00-00000

Agency Number: 25000

Administration / Education

Description	2019-21 Actuals	2021-23 Leg Adopted Budget	2021-23 Leg Approved Budget	2023-25 Agency Request Budget	2023-25 Governor's Budget	2023-25 Leg. Adopted Budget
BEGINNING BALANCE	•			•		
0025 Beginning Balance						
3400 Other Funds Ltd	4,911,891	4,710,896	4,710,896	8,749,527	8,749,527	8,749,527
6400 Federal Funds Ltd	23,616	-	-	-	-	-
All Funds	4,935,507	4,710,896	4,710,896	8,749,527	8,749,527	8,749,527
REVENUE CATEGORIES						
LICENSES AND FEES						
0210 Non-business Lic. and Fees						
3400 Other Funds Ltd	20,761,139	19,105,693	19,105,693	19,605,495	19,605,495	19,605,495
FINES, RENTS AND ROYALTIES						
0505 Fines and Forfeitures						
3400 Other Funds Ltd	106,575	105,000	105,000	94,190	94,190	94,190
INTEREST EARNINGS						
0605 Interest Income						
3400 Other Funds Ltd	125,315	136,865	136,865	103,760	103,760	103,760
SALES INCOME						
0705 Sales Income						
3400 Other Funds Ltd	-	286	286	-	-	-
OTHER						
0975 Other Revenues						
3400 Other Funds Ltd	(101,605)	16,664	16,664	16,470	16,470	16,470
FEDERAL FUNDS REVENUE						
0995 Federal Funds						
09/14/23		Page 12 of 39		BDV103A - Buda	et Support - Detail Pe	venues & Expenditures

Administration / Education

Cross Reference Number: 25000-001-00-00-00000

Agency Number: 25000

Description	2019-21 Actuals	2021-23 Leg Adopted Budget	2021-23 Leg Approved Budget	2023-25 Agency Request Budget	2023-25 Governor's Budget	2023-25 Leg. Adopted Budget
6400 Federal Funds Ltd	153,371	294,431	344,431	314,691	314,691	314,691
TRANSFERS IN						
1010 Transfer In - Intrafund						
3400 Other Funds Ltd	151,800	-	-	-	-	-
1107 Tsfr From Administrative Svcs						
3400 Other Funds Ltd	-	1,000,000	2,000,000	-	-	
1730 Tsfr From Transportation, Dept						
3400 Other Funds Ltd	9,309,404	8,580,000	8,580,000	11,000,000	11,000,000	11,000,000
TRANSFERS IN						
3400 Other Funds Ltd	9,461,204	9,580,000	10,580,000	11,000,000	11,000,000	11,000,000
TOTAL TRANSFERS IN	\$9,461,204	\$9,580,000	\$10,580,000	\$11,000,000	\$11,000,000	\$11,000,000
REVENUE CATEGORIES						
3400 Other Funds Ltd	30,352,628	28,944,508	29,944,508	30,819,915	30,819,915	30,819,915
6400 Federal Funds Ltd	153,371	294,431	344,431	314,691	314,691	314,691
TOTAL REVENUE CATEGORIES	\$30,505,999	\$29,238,939	\$30,288,939	\$31,134,606	\$31,134,606	\$31,134,606
TRANSFERS OUT						
2010 Transfer Out - Intrafund						
3400 Other Funds Ltd	(17,250,006)	(19,263,860)	(19,400,242)	(21,719,913)	(21,719,913)	(21,719,913)
AVAILABLE REVENUES						
3400 Other Funds Ltd	18,014,513	14,391,544	15,255,162	17,849,529	17,849,529	17,849,529
6400 Federal Funds Ltd	176,987	294,431	344,431	314,691	314,691	314,691
TOTAL AVAILABLE REVENUES	\$18,191,500	\$14,685,975	\$15,599,593	\$18,164,220	\$18,164,220	\$18,164,220

09/14/23 7:55 AM Page 13 of 39

BDV103A - Budget Support - Detail Revenues & Expenditures BDV103A

Cross Reference Number: 25000-001-00-00-00000

Agency Number: 25000

Administration / Education

Description	2019-21 Actuals	2021-23 Leg Adopted Budget	2021-23 Leg Approved Budget	2023-25 Agency Request Budget	2023-25 Governor's Budget	2023-25 Leg. Adopted Budget
PERSONAL SERVICES	·	·				
SALARIES & WAGES						
3110 Class/Unclass Sal. and Per Diem						
3400 Other Funds Ltd	3,131,380	3,303,317	3,491,912	3,628,776	3,628,776	3,628,776
3160 Temporary Appointments						
3400 Other Funds Ltd	7,068	-	-	-	-	
3170 Overtime Payments						
3400 Other Funds Ltd	501	-	-	-	-	
3190 All Other Differential						
3400 Other Funds Ltd	23,356	-	-	-	-	
SALARIES & WAGES						
3400 Other Funds Ltd	3,162,305	3,303,317	3,491,912	3,628,776	3,628,776	3,628,776
TOTAL SALARIES & WAGES	\$3,162,305	\$3,303,317	\$3,491,912	\$3,628,776	\$3,628,776	\$3,628,770
OTHER PAYROLL EXPENSES						
3210 Empl. Rel. Bd. Assessments						
3400 Other Funds Ltd	1,220	1,342	1,342	1,249	1,249	1,249
3220 Public Employees' Retire Cont						
3400 Other Funds Ltd	536,110	565,243	565,243	649,634	649,634	649,634
3221 Pension Obligation Bond						
3400 Other Funds Ltd	177,098	191,170	191,170	188,299	188,299	188,299
3230 Social Security Taxes						
3400 Other Funds Ltd	238,330	252,064	252,064	275,202	275,202	275,202
3240 Unemployment Assessments						
9/14/23		Page 14 of 39		BDV103A - Budg	et Support - Detail Re	venues & Expenditure

Administration / Education

Description	2019-21 Actuals	2021-23 Leg Adopted Budget	2021-23 Leg Approved Budget	2023-25 Agency Request Budget	2023-25 Governor's Budget	2023-25 Leg. Adopted Budget
3400 Other Funds Ltd	-	7,259	7,259	7,564	7,564	7,564
3241 Paid Family Medical Leave Insurance						
3400 Other Funds Ltd	-	-	-	14,232	14,232	14,232
3250 Worker's Comp. Assess. (WCD)						
3400 Other Funds Ltd	927	1,065	1,065	1,085	1,085	1,085
3260 Mass Transit Tax						
3400 Other Funds Ltd	19,158	19,802	19,802	21,377	21,377	21,377
3270 Flexible Benefits						
3400 Other Funds Ltd	809,985	885,708	885,708	934,560	934,560	934,560
3280 Other OPE						
3400 Other Funds Ltd	1,068	-	-	-	-	
OTHER PAYROLL EXPENSES						
3400 Other Funds Ltd	1,783,896	1,923,653	1,923,653	2,093,202	2,093,202	2,093,202
TOTAL OTHER PAYROLL EXPENSES	\$1,783,896	\$1,923,653	\$1,923,653	\$2,093,202	\$2,093,202	\$2,093,202
P.S. BUDGET ADJUSTMENTS						
3455 Vacancy Savings						
3400 Other Funds Ltd	-	-	-	(111,117)	(111,117)	(111,117
PERSONAL SERVICES						
3400 Other Funds Ltd	4,946,201	5,226,970	5,415,565	5,610,861	5,610,861	5,610,861
TOTAL PERSONAL SERVICES	\$4,946,201	\$5,226,970	\$5,415,565	\$5,610,861	\$5,610,861	\$5,610,86
SERVICES & SUPPLIES						
4100 Instate Travel						
3400 Other Funds Ltd	8,603	43,843	43,843	35,264	35,264	35,264
/14/23 55 AM		Page 15 of 39		BDV103A - Budge	et Support - Detail Re	venues & Expenditure BDV103

Agency Number: 25000

Administration / Education

Cross Reference Number: 25000-001-00-00-00000

Agency Number: 25000

Description	2019-21 Actuals	2021-23 Leg Adopted Budget	2021-23 Leg Approved Budget	2023-25 Agency Request Budget	2023-25 Governor's Budget	2023-25 Leg. Adopted Budget
4125 Out of State Travel						
3400 Other Funds Ltd	4,312	13,681	13,681	14,256	14,256	14,256
6400 Federal Funds Ltd	-	6,213	6,213	6,474	6,474	6,474
All Funds	4,312	19,894	19,894	20,730	20,730	20,730
4150 Employee Training						
3400 Other Funds Ltd	26,325	2,661	2,661	28,823	28,823	28,823
6400 Federal Funds Ltd	1,813	-	-	3,126	3,126	3,126
All Funds	28,138	2,661	2,661	31,949	31,949	31,949
4175 Office Expenses						
3400 Other Funds Ltd	226,195	351,837	351,837	262,414	262,414	262,414
6400 Federal Funds Ltd	-	2,081	2,081	2,168	2,168	2,168
All Funds	226,195	353,918	353,918	264,582	264,582	264,582
4200 Telecommunications						
3400 Other Funds Ltd	75,818	63,478	63,478	81,774	81,774	81,774
4225 State Gov. Service Charges						
3400 Other Funds Ltd	463,568	479,875	479,875	612,199	578,383	592,302
4250 Data Processing						
3400 Other Funds Ltd	89,734	30,363	30,363	94,158	94,158	94,158
4275 Publicity and Publications						
3400 Other Funds Ltd	122,464	193,864	193,864	149,906	149,906	149,900
6400 Federal Funds Ltd	37,627	11,371	11,371	44,420	44,420	44,420
All Funds	160,091	205,235	205,235	194,326	194,326	194,32
4300 Professional Services						
•		Da 40 a 600		DDV/400A Doveloo	-4 Comment - Detail De	

Administration / Education

Cross Reference Number: 25000-001-00-00-00000

Agency Number: 25000

Description	2019-21 Actuals	2021-23 Leg Adopted Budget	2021-23 Leg Approved Budget	2023-25 Agency Request Budget	2023-25 Governor's Budget	2023-25 Leg. Adopted Budget
3400 Other Funds Ltd	187,624	348,979	1,348,979	379,689	379,689	379,689
6400 Federal Funds Ltd	-	31,267	81,267	34,018	34,018	34,018
All Funds	187,624	380,246	1,430,246	413,707	413,707	413,707
4315 IT Professional Services						
3400 Other Funds Ltd	75,032	11,956	11,956	13,008	13,008	13,008
6400 Federal Funds Ltd	101,455	140,363	140,363	152,715	152,715	152,715
All Funds	176,487	152,319	152,319	165,723	165,723	165,723
4325 Attorney General						
3400 Other Funds Ltd	12,490	95,062	95,062	111,859	106,691	105,036
4375 Employee Recruitment and Develop						
3400 Other Funds Ltd	2,290	-	-	-	-	
4400 Dues and Subscriptions						
3400 Other Funds Ltd	5,181	9,083	9,083	9,464	9,464	9,464
6400 Federal Funds Ltd	12,000	13,876	13,876	14,459	14,459	14,459
All Funds	17,181	22,959	22,959	23,923	23,923	23,923
4425 Facilities Rental and Taxes						
3400 Other Funds Ltd	539,387	582,818	582,818	607,296	607,296	607,296
4650 Other Services and Supplies						
3400 Other Funds Ltd	321,156	275,606	275,606	1,068,441	1,041,930	1,043,827
6400 Federal Funds Ltd	21,096	70,001	70,001	57,311	57,311	57,311
All Funds	342,252	345,607	345,607	1,125,752	1,099,241	1,101,138
4700 Expendable Prop 250 - 5000						
3400 Other Funds Ltd	4,984	4,026	4,026	4,195	4,195	4,195
100		Dawa 47 a600		DDV/400A Davids	at Comment - Data!! Da	

2023-25 Dieminum

Administration / Education

Description	2019-21 Actuals	2021-23 Leg Adopted Budget	2021-23 Leg Approved Budget	2023-25 Agency Request Budget	2023-25 Governor's Budget	2023-25 Leg. Adopted Budget
6400 Federal Funds Ltd	-	9,183	9,183	-	-	
All Funds	4,984	13,209	13,209	4,195	4,195	4,195
4715 IT Expendable Property						
3400 Other Funds Ltd	75,835	44,411	44,411	77,536	77,536	77,536
6400 Federal Funds Ltd	-	10,076	10,076	-	-	
All Funds	75,835	54,487	54,487	77,536	77,536	77,536
SERVICES & SUPPLIES						
3400 Other Funds Ltd	2,240,998	2,551,543	3,551,543	3,550,282	3,484,787	3,498,948
6400 Federal Funds Ltd	173,991	294,431	344,431	314,691	314,691	314,691
TOTAL SERVICES & SUPPLIES	\$2,414,989	\$2,845,974	\$3,895,974	\$3,864,973	\$3,799,478	\$3,813,639
SPECIAL PAYMENTS						
6020 Dist to Counties						
3400 Other Funds Ltd	-	9,010	9,010	9,388	9,388	9,388
6030 Dist to Non-Gov Units						
3400 Other Funds Ltd	9,040	-	-	-	-	
6400 Federal Funds Ltd	2,996	-	-	-	-	
All Funds	12,036	-	-	-	-	
SPECIAL PAYMENTS						
3400 Other Funds Ltd	9,040	9,010	9,010	9,388	9,388	9,388
6400 Federal Funds Ltd	2,996	-	-	-	-	
TOTAL SPECIAL PAYMENTS	\$12,036	\$9,010	\$9,010	\$9,388	\$9,388	\$9,388
(PENDITURES						
3400 Other Funds Ltd	7,196,239	7,787,523	8,976,118	9,170,531	9,105,036	9,119,197
/14/23 55 AM		Page 18 of 39		BDV103A - Budge	et Support - Detail Re	venues & Expenditure

Agency Number: 25000

Cross Reference Number: 25000-001-00-00-00000

Agency Number: 25000

Budget Support - Detail Revenues and Expenditures 2023-25 Biennium

Administration / Education

Description	2019-21 Actuals	2021-23 Leg Adopted Budget	2021-23 Leg Approved Budget	2023-25 Agency Request Budget	2023-25 Governor's Budget	2023-25 Leg. Adopted Budget
6400 Federal Funds Ltd	176,987	294,431	344,431	314,691	314,691	314,691
TOTAL EXPENDITURES	\$7,373,226	\$8,081,954	\$9,320,549	\$9,485,222	\$9,419,727	\$9,433,888
ENDING BALANCE						
3400 Other Funds Ltd	10,818,274	6,604,021	6,279,044	8,678,998	8,744,493	8,730,332
TOTAL ENDING BALANCE	\$10,818,274	\$6,604,021	\$6,279,044	\$8,678,998	\$8,744,493	\$8,730,332
AUTHORIZED POSITIONS						
8150 Class/Unclass Positions	24	24	24	24	24	24
TOTAL AUTHORIZED POSITIONS	24	24	24	24	24	24
AUTHORIZED FTE						
8250 Class/Unclass FTE Positions	23.10	23.10	23.10	23.60	23.60	23.60
TOTAL AUTHORIZED FTE	23.10	23.10	23.10	23.60	23.60	23.60

2023-25 Biennium

Law Enforcement Program

2019-21 Actuals 2021-23 Leg 2021-23 Leg 2023-25 Agency 2023-25 Leg. 2023-25 Description Adopted Budget Approved Request Budget Governor's Adopted Budget Budget Budget **BEGINNING BALANCE** 0025 Beginning Balance 3400 Other Funds Ltd 3 578,577 578,577 3 6400 Federal Funds Ltd All Funds 6 578,577 578,577 **REVENUE CATEGORIES** LICENSES AND FEES 0210 Non-business Lic. and Fees 3400 Other Funds Ltd 692.780 656.015 656,015 666.615 666.615 666.615 SALES INCOME 0705 Sales Income 3400 Other Funds Ltd 5,714 5,714 **OTHER** 0975 Other Revenues 3400 Other Funds Ltd 11,351 7,230 7,230 7,230 **FEDERAL FUNDS REVENUE** 0995 Federal Funds 3400 Other Funds Ltd (4,225)6400 Federal Funds Ltd 4,060,132 4,183,381 4,183,381 4,333,959 4,333,959 4,333,959 All Funds 4,055,907 4,183,381 4,183,381 4,333,959 4,333,959 4,333,959 **TRANSFERS IN** 1010 Transfer In - Intrafund 3400 Other Funds Ltd 9,818,736 10,317,682 10,369,664 11,364,850 11,364,850 11,364,850 09/14/23 Page 20 of 39 BDV103A - Budget Support - Detail Revenues & Expenditures 7:55 AM BDV103A

Agency Number: 25000

2023-25 Biennium

Law Enforcement Program

Description	2019-21 Actuals	2021-23 Leg Adopted Budget	2021-23 Leg Approved Budget	2023-25 Agency Request Budget	2023-25 Governor's Budget	2023-25 Leg. Adopted Budget
REVENUE CATEGORIES	•					
3400 Other Funds Ltd	10,518,642	10,979,411	11,031,393	12,038,695	12,038,695	12,038,695
6400 Federal Funds Ltd	4,060,132	4,183,381	4,183,381	4,333,959	4,333,959	4,333,959
TOTAL REVENUE CATEGORIES	\$14,578,774	\$15,162,792	\$15,214,774	\$16,372,654	\$16,372,654	\$16,372,654
AVAILABLE REVENUES						
3400 Other Funds Ltd	10,518,645	11,557,988	11,609,970	12,038,695	12,038,695	12,038,695
6400 Federal Funds Ltd	4,060,135	4,183,381	4,183,381	4,333,959	4,333,959	4,333,959
TOTAL AVAILABLE REVENUES	\$14,578,780	\$15,741,369	\$15,793,351	\$16,372,654	\$16,372,654	\$16,372,654
EXPENDITURES						
PERSONAL SERVICES						
SALARIES & WAGES						
3110 Class/Unclass Sal. and Per Diem						
3400 Other Funds Ltd	894,871	861,941	913,923	1,042,447	1,042,447	1,042,447
3160 Temporary Appointments						
6400 Federal Funds Ltd	-	40,997	40,997	42,719	42,719	42,719
3170 Overtime Payments						
3400 Other Funds Ltd	866	-	-	-	-	-
3190 All Other Differential						
3400 Other Funds Ltd	3,186	-	-	-	-	-
SALARIES & WAGES						
3400 Other Funds Ltd	898,923	861,941	913,923	1,042,447	1,042,447	1,042,447
6400 Federal Funds Ltd	-	40,997	40,997	42,719	42,719	42,719
TOTAL SALARIES & WAGES	\$898,923	\$902,938	\$954,920	\$1,085,166	\$1,085,166	\$1,085,166

09/14/23 7:55 AM Agency Number: 25000

2023-25 Biennium

Law Enforcement Program

Description	2019-21 Actuals	2021-23 Leg Adopted Budget	2021-23 Leg Approved Budget	2023-25 Agency Request Budget	2023-25 Governor's Budget	2023-25 Leg. Adopted Budget
OTHER PAYROLL EXPENSES		,		,		
3210 Empl. Rel. Bd. Assessments						
3400 Other Funds Ltd	361	360	360	458	458	458
3220 Public Employees' Retire Cont						
3400 Other Funds Ltd	160,242	147,652	147,652	186,806	186,806	186,806
3221 Pension Obligation Bond						
3400 Other Funds Ltd	51,071	49,528	49,528	44,907	44,907	44,907
3230 Social Security Taxes						
3400 Other Funds Ltd	68,052	65,939	65,939	79,750	79,750	79,750
6400 Federal Funds Ltd	-	3,136	3,136	3,268	3,268	3,268
All Funds	68,052	69,075	69,075	83,018	83,018	83,018
3240 Unemployment Assessments						
3400 Other Funds Ltd	-	276	276	288	288	288
3241 Paid Family Medical Leave Insurance						
3400 Other Funds Ltd	-	-	-	4,169	4,169	4,169
3250 Worker's Comp. Assess. (WCD)						
3400 Other Funds Ltd	266	285	285	400	400	400
3260 Mass Transit Tax						
3400 Other Funds Ltd	5,196	5,130	5,130	5,098	5,098	5,098
3270 Flexible Benefits						
3400 Other Funds Ltd	251,690	237,357	237,357	344,520	344,520	344,520
OTHER PAYROLL EXPENSES						
3400 Other Funds Ltd	536,878	506,527	506,527	666,396	666,396	666,396
1/23		Page 22 of 39		BDV403A Bude	of Cumpart Datail Da	venues & Evnenditures

09/14/23 7:55 AM Page 22 of 39 BDV103A - Budget Support - Detail Revenues & Expenditures

Agency Number: 25000

BDV103A

2023-25 Biennium

7:55 AM

Law Enforcement Program

Description	2019-21 Actuals	2021-23 Leg Adopted Budget	2021-23 Leg Approved Budget	2023-25 Agency Request Budget	2023-25 Governor's Budget	2023-25 Leg. Adopted Budget
6400 Federal Funds Ltd	-	3,136	3,136	3,268	3,268	3,268
TOTAL OTHER PAYROLL EXPENSES	\$536,878	\$509,663	\$509,663	\$669,664	\$669,664	\$669,664
P.S. BUDGET ADJUSTMENTS						
3455 Vacancy Savings						
3400 Other Funds Ltd	-	-	-	(57,242)	(57,242)	(57,242)
PERSONAL SERVICES						
3400 Other Funds Ltd	1,435,801	1,368,468	1,420,450	1,651,601	1,651,601	1,651,601
6400 Federal Funds Ltd	-	44,133	44,133	45,987	45,987	45,987
TOTAL PERSONAL SERVICES	\$1,435,801	\$1,412,601	\$1,464,583	\$1,697,588	\$1,697,588	\$1,697,588
SERVICES & SUPPLIES						
4100 Instate Travel						
3400 Other Funds Ltd	144,537	128,973	128,973	152,104	152,104	152,104
4125 Out of State Travel						
3400 Other Funds Ltd	5,763	3,230	3,230	3,366	3,366	3,366
4150 Employee Training						
3400 Other Funds Ltd	21,886	1,303	1,303	22,198	22,198	22,198
4175 Office Expenses						
3400 Other Funds Ltd	8,268	13,526	13,526	14,094	14,094	14,094
4200 Telecommunications						
3400 Other Funds Ltd	9,839	4,759	4,759	11,211	11,211	11,211
4225 State Gov. Service Charges						
3400 Other Funds Ltd	12,020	-	-	-	-	-
4275 Publicity and Publications						
9/14/23		Page 23 of 39		BDV103A - Budg	et Support - Detail Re	venues & Expenditures

Agency Number: 25000

BDV103A

Cross Reference Number: 25000-002-00-00-00000

Agency Number: 25000

Law Enforcement Program

Description	2019-21 Actuals	2021-23 Leg Adopted Budget	2021-23 Leg Approved Budget	2023-25 Agency Request Budget	2023-25 Governor's Budget	2023-25 Leg. Adopted Budget
3400 Other Funds Ltd	51,344	28,054	28,054	55,282	55,282	55,282
4300 Professional Services						
3400 Other Funds Ltd	26,036	45,879	45,879	49,916	49,916	49,916
4315 IT Professional Services						
3400 Other Funds Ltd	26,851	11,376	11,376	12,377	12,377	12,377
4325 Attorney General						
3400 Other Funds Ltd	11,220	-	-	-	-	-
4400 Dues and Subscriptions						
3400 Other Funds Ltd	2,770	888	888	3,009	3,009	3,009
4425 Facilities Rental and Taxes						
3400 Other Funds Ltd	1,879	-	-	-	-	-
4650 Other Services and Supplies						
3400 Other Funds Ltd	109,389	260,314	260,314	198,307	198,307	198,307
6400 Federal Funds Ltd	34,789	-	-	-	-	-
All Funds	144,178	260,314	260,314	198,307	198,307	198,307
4715 IT Expendable Property						
3400 Other Funds Ltd	932	-	-	-	-	-
SERVICES & SUPPLIES						
3400 Other Funds Ltd	432,734	498,302	498,302	521,864	521,864	521,864
6400 Federal Funds Ltd	34,789	-	-	-	-	-
TOTAL SERVICES & SUPPLIES	\$467,523	\$498,302	\$498,302	\$521,864	\$521,864	\$521,864

SPECIAL PAYMENTS

6020 Dist to Counties

2023-25 Biennium

Law Enforcement Program

Description	2019-21 Actuals	2021-23 Leg Adopted Budget	2021-23 Leg Approved Budget	2023-25 Agency Request Budget	2023-25 Governor's Budget	2023-25 Leg. Adopted Budget
3400 Other Funds Ltd	7,037,840	8,215,637	8,215,637	8,389,649	8,389,649	8,389,649
6400 Federal Funds Ltd	3,427,141	3,541,043	3,541,043	3,689,767	3,689,767	3,689,767
All Funds	10,464,981	11,756,680	11,756,680	12,079,416	12,079,416	12,079,416
6085 Other Special Payments						
3400 Other Funds Ltd	21,645	-	-	-	-	-
6257 Spc Pmt to Police, Dept of State						
3400 Other Funds Ltd	1,590,625	1,475,581	1,475,581	1,475,581	1,475,581	1,475,581
6400 Federal Funds Ltd	598,205	598,205	598,205	598,205	598,205	598,205
All Funds	2,188,830	2,073,786	2,073,786	2,073,786	2,073,786	2,073,786
SPECIAL PAYMENTS						
3400 Other Funds Ltd	8,650,110	9,691,218	9,691,218	9,865,230	9,865,230	9,865,230
6400 Federal Funds Ltd	4,025,346	4,139,248	4,139,248	4,287,972	4,287,972	4,287,972
TOTAL SPECIAL PAYMENTS	\$12,675,456	\$13,830,466	\$13,830,466	\$14,153,202	\$14,153,202	\$14,153,202
EXPENDITURES						
3400 Other Funds Ltd	10,518,645	11,557,988	11,609,970	12,038,695	12,038,695	12,038,695
6400 Federal Funds Ltd	4,060,135	4,183,381	4,183,381	4,333,959	4,333,959	4,333,959
TOTAL EXPENDITURES	\$14,578,780	\$15,741,369	\$15,793,351	\$16,372,654	\$16,372,654	\$16,372,654
AUTHORIZED POSITIONS						
8150 Class/Unclass Positions	6	6	6	11	11	11
TOTAL AUTHORIZED POSITIONS	6	6	6	11	11	11
AUTHORIZED FTE						
8250 Class/Unclass FTE Positions	6.20	6.20	6.20	8.70	8.70	8.70
TOTAL AUTHORIZED FTE	6.20	6.20	6.20	8.70	8.70	8.70

09/14/23 7:55 AM Agency Number: 25000

Facility Programs

Cross Reference Number: 25000-003-00-00-00000

Agency Number: 25000

Description	2019-21 Actuals	2021-23 Leg Adopted Budget	2021-23 Leg Approved Budget	2023-25 Agency Request Budget	2023-25 Governor's Budget	2023-25 Leg. Adopted Budget
REVENUE CATEGORIES						
OTHER						
0975 Other Revenues						
3400 Other Funds Ltd	145,648	83,336	83,336	123,336	123,336	123,336
6400 Federal Funds Ltd	53	-	-	-	-	-
All Funds	145,701	83,336	83,336	123,336	123,336	123,336
FEDERAL FUNDS REVENUE						
0995 Federal Funds						
6400 Federal Funds Ltd	1,359,354	2,058,239	2,069,538	2,325,698	2,325,698	2,325,698
TRANSFERS IN						
1010 Transfer In - Intrafund						
3400 Other Funds Ltd	7,279,470	8,946,178	9,030,578	9,229,977	9,229,977	9,229,977
REVENUE CATEGORIES						
3400 Other Funds Ltd	7,425,118	9,029,514	9,113,914	9,353,313	9,353,313	9,353,313
6400 Federal Funds Ltd	1,359,407	2,058,239	2,069,538	2,325,698	2,325,698	2,325,698
TOTAL REVENUE CATEGORIES	\$8,784,525	\$11,087,753	\$11,183,452	\$11,679,011	\$11,679,011	\$11,679,011
AVAILABLE REVENUES						
3400 Other Funds Ltd	7,425,118	9,029,514	9,113,914	9,353,313	9,353,313	9,353,313
6400 Federal Funds Ltd	1,359,407	2,058,239	2,069,538	2,325,698	2,325,698	2,325,698
TOTAL AVAILABLE REVENUES	\$8,784,525	\$11,087,753	\$11,183,452	\$11,679,011	\$11,679,011	\$11,679,011

EXPENDITURES

PERSONAL SERVICES

SALARIES & WAGES

Facility Programs

Description	2019-21 Actuals	2021-23 Leg Adopted Budget	2021-23 Leg Approved Budget	2023-25 Agency Request Budget	2023-25 Governor's Budget	2023-25 Leg. Adopted Budget
3110 Class/Unclass Sal. and Per Diem				·		
3400 Other Funds Ltd	1,326,167	1,404,159	1,488,559	1,425,281	1,425,281	1,425,281
6400 Federal Funds Ltd	77,944	141,801	153,100	135,079	135,079	135,079
All Funds	1,404,111	1,545,960	1,641,659	1,560,360	1,560,360	1,560,360
3190 All Other Differential						
3400 Other Funds Ltd	(1,809)	-	-	-	-	-
6400 Federal Funds Ltd	(147)	-	-	-	-	-
All Funds	(1,956)	-	-	-	-	-
SALARIES & WAGES						
3400 Other Funds Ltd	1,324,358	1,404,159	1,488,559	1,425,281	1,425,281	1,425,281
6400 Federal Funds Ltd	77,797	141,801	153,100	135,079	135,079	135,079
TOTAL SALARIES & WAGES	\$1,402,155	\$1,545,960	\$1,641,659	\$1,560,360	\$1,560,360	\$1,560,360
OTHER PAYROLL EXPENSES						
3210 Empl. Rel. Bd. Assessments						
3400 Other Funds Ltd	391	473	473	433	433	433
6400 Federal Funds Ltd	21	49	49	44	44	44
All Funds	412	522	522	477	477	477
3220 Public Employees' Retire Cont						
3400 Other Funds Ltd	232,980	240,532	240,532	255,411	255,411	255,411
6400 Federal Funds Ltd	14,140	24,291	24,291	24,206	24,206	24,206
All Funds	247,120	264,823	264,823	279,617	279,617	279,617
3221 Pension Obligation Bond						
3400 Other Funds Ltd	72,451	81,335	81,335	75,329	75,329	75,329
00		D 07 - f 00		DDV400A Doods	-4 O and - Dadail Da	

09/14/23 7:55 AM Page 27 of 39

BDV103A - Budget Support - Detail Revenues & Expenditures BDV103A

Agency Number: 25000

Facility Programs

Cross Reference Number: 25000-003-00-00-00000

Agency Number: 25000

Description	2019-21 Actuals	2021-23 Leg Adopted Budget	2021-23 Leg Approved Budget	2023-25 Agency Request Budget	2023-25 Governor's Budget	2023-25 Leg. Adopted Budget
6400 Federal Funds Ltd	4,218	8,214	8,214	7,139	7,139	7,139
All Funds	76,669	89,549	89,549	82,468	82,468	82,468
3230 Social Security Taxes						
3400 Other Funds Ltd	100,561	107,418	107,418	109,033	109,033	109,033
6400 Federal Funds Ltd	5,928	10,849	10,849	10,333	10,333	10,333
All Funds	106,489	118,267	118,267	119,366	119,366	119,366
3240 Unemployment Assessments						
3400 Other Funds Ltd	-	2,679	2,679	2,792	2,792	2,792
3241 Paid Family Medical Leave Insurance						
3400 Other Funds Ltd	-	-	-	5,701	5,701	5,70
6400 Federal Funds Ltd	-	-	-	540	540	540
All Funds	-	-	-	6,241	6,241	6,241
3250 Worker's Comp. Assess. (WCD)						
3400 Other Funds Ltd	324	376	376	376	376	376
6400 Federal Funds Ltd	20	38	38	38	38	38
All Funds	344	414	414	414	414	414
3260 Mass Transit Tax						
3400 Other Funds Ltd	7,846	8,425	8,425	8,552	8,552	8,552
6400 Federal Funds Ltd	6	-	-	-	-	
All Funds	7,852	8,425	8,425	8,552	8,552	8,552
3270 Flexible Benefits						
3400 Other Funds Ltd	251,533	312,940	312,940	324,138	324,138	324,138
6400 Federal Funds Ltd	18,043	31,148	31,148	32,262	32,262	32,262

Facility Programs

7:55 AM

Cross Reference Number: 25000-003-00-00-00000

Agency Number: 25000

BDV103A

Description	2019-21 Actuals	2021-23 Leg Adopted Budget	2021-23 Leg Approved Budget	2023-25 Agency Request Budget	2023-25 Governor's Budget	2023-25 Leg. Adopted Budget
All Funds	269,576	344,088	344,088	356,400	356,400	356,400
OTHER PAYROLL EXPENSES						
3400 Other Funds Ltd	666,086	754,178	754,178	781,765	781,765	781,765
6400 Federal Funds Ltd	42,376	74,589	74,589	74,562	74,562	74,562
TOTAL OTHER PAYROLL EXPENSES	\$708,462	\$828,767	\$828,767	\$856,327	\$856,327	\$856,327
PERSONAL SERVICES						
3400 Other Funds Ltd	1,990,444	2,158,337	2,242,737	2,207,046	2,207,046	2,207,046
6400 Federal Funds Ltd	120,173	216,390	227,689	209,641	209,641	209,641
TOTAL PERSONAL SERVICES	\$2,110,617	\$2,374,727	\$2,470,426	\$2,416,687	\$2,416,687	\$2,416,687
SERVICES & SUPPLIES						
4100 Instate Travel						
3400 Other Funds Ltd	8,339	10,007	10,007	10,427	10,427	10,427
6400 Federal Funds Ltd	791	2,257	2,257	2,352	2,352	2,352
All Funds	9,130	12,264	12,264	12,779	12,779	12,779
4125 Out of State Travel						
3400 Other Funds Ltd	212	7,520	7,520	7,836	7,836	7,836
6400 Federal Funds Ltd	636	1,653	1,653	1,722	1,722	1,722
All Funds	848	9,173	9,173	9,558	9,558	9,558
4150 Employee Training						
3400 Other Funds Ltd	17,209	5,792	5,792	16,455	16,455	16,455
6400 Federal Funds Ltd	3,154	2,589	2,589	2,698	2,698	2,698
All Funds	20,363	8,381	8,381	19,153	19,153	19,153
4175 Office Expenses						
9/14/23		Page 29 of 39		BDV103A - Budg	et Support - Detail Re	venues & Expenditure

Facility Programs

Cross Reference Number: 25000-003-00-00-00000

Agency Number: 25000

Description	2019-21 Actuals	2021-23 Leg Adopted Budget	2021-23 Leg Approved Budget	2023-25 Agency Request Budget	2023-25 Governor's Budget	2023-25 Leg. Adopted Budget
3400 Other Funds Ltd	6,637	10,503	10,503	10,944	10,944	10,944
6400 Federal Funds Ltd	6	5,164	5,164	5,381	5,381	5,381
All Funds	6,643	15,667	15,667	16,325	16,325	16,325
4200 Telecommunications						
3400 Other Funds Ltd	11,185	6,340	6,340	11,816	11,816	11,816
6400 Federal Funds Ltd	-	591	591	616	616	616
All Funds	11,185	6,931	6,931	12,432	12,432	12,432
4225 State Gov. Service Charges						
3400 Other Funds Ltd	14,270	-	-	-	-	-
4250 Data Processing						
3400 Other Funds Ltd	-	15,320	15,320	9,711	9,711	9,711
4275 Publicity and Publications						
3400 Other Funds Ltd	601	3,166	3,166	3,299	3,299	3,299
6400 Federal Funds Ltd	-	1,517	1,517	1,581	1,581	1,581
All Funds	601	4,683	4,683	4,880	4,880	4,880
4300 Professional Services						
3400 Other Funds Ltd	224,053	-	-	-	-	-
6400 Federal Funds Ltd	13,770	-	-	-	-	-
All Funds	237,823	-	-	-	-	-
4315 IT Professional Services						
3400 Other Funds Ltd	4,872	3,298	3,298	3,588	3,588	3,588
4325 Attorney General						
3400 Other Funds Ltd	257	-	-	-	-	-

Facility Programs

Agency Number: 25000

Cross Reference Number: 25000-003-00-00-00000

Description	2019-21 Actuals	2021-23 Leg Adopted Budget	2021-23 Leg Approved Budget	2023-25 Agency Request Budget	2023-25 Governor's Budget	2023-25 Leg. Adopted Budget
4400 Dues and Subscriptions	•	•				
3400 Other Funds Ltd	3,200	1,979	1,979	3,104	3,104	3,104
6400 Federal Funds Ltd	450	-	-	-	-	-
All Funds	3,650	1,979	1,979	3,104	3,104	3,104
4650 Other Services and Supplies						
3400 Other Funds Ltd	12,342	45,799	45,799	26,883	26,883	26,883
6400 Federal Funds Ltd	217	8,463	8,463	8,818	8,818	8,818
All Funds	12,559	54,262	54,262	35,701	35,701	35,70
4700 Expendable Prop 250 - 5000						
3400 Other Funds Ltd	1,869	-	-	-	-	
4715 IT Expendable Property						
3400 Other Funds Ltd	22,805	14,270	14,270	25,289	25,289	25,289
6400 Federal Funds Ltd	1,360	3,939	3,939	4,104	4,104	4,104
All Funds	24,165	18,209	18,209	29,393	29,393	29,393
SERVICES & SUPPLIES						
3400 Other Funds Ltd	327,851	123,994	123,994	129,352	129,352	129,352
6400 Federal Funds Ltd	20,384	26,173	26,173	27,272	27,272	27,272
TOTAL SERVICES & SUPPLIES	\$348,235	\$150,167	\$150,167	\$156,624	\$156,624	\$156,624
SPECIAL PAYMENTS						
6015 Dist to Cities						
3400 Other Funds Ltd	906,093	2,041,519	2,041,519	2,127,263	2,127,263	2,127,263
6400 Federal Funds Ltd	14,400	106,069	106,069	122,724	122,724	122,724
All Funds	920,493	2,147,588	2,147,588	2,249,987	2,249,987	2,249,987
09/14/23		Page 31 of 39		BDV103A - Budg	et Support - Detail Re	venues & Expenditure

Budget Support - Detail Revenues and Expenditures 2023-25 Biennium Facility Programs

Cross Reference Number: 25000-003-00-00-00000

Agency Number: 25000

Description	2019-21 Actuals	2021-23 Leg Adopted Budget	2021-23 Leg Approved Budget	2023-25 Agency Request Budget	2023-25 Governor's Budget	2023-25 Leg. Adopted Budget
6020 Dist to Counties	•		•	•		
3400 Other Funds Ltd	2,107,263	2,894,693	2,894,693	3,016,270	3,016,270	3,016,27
6400 Federal Funds Ltd	308,544	1,370,370	1,370,370	1,585,376	1,585,376	1,585,37
All Funds	2,415,807	4,265,063	4,265,063	4,601,646	4,601,646	4,601,64
6025 Dist to Other Gov Unit						
3400 Other Funds Ltd	1,189,341	1,485,971	1,485,971	1,548,382	1,548,382	1,548,38
6400 Federal Funds Ltd	544,083	264,237	264,237	305,685	305,685	305,68
All Funds	1,733,424	1,750,208	1,750,208	1,854,067	1,854,067	1,854,06
6030 Dist to Non-Gov Units						
3400 Other Funds Ltd	100,000	-	-	-	-	
6048 Spc Pmt to Public Universities						
6400 Federal Funds Ltd	228,796	-	-	-	-	
6085 Other Special Payments						
3400 Other Funds Ltd	24,851	-	-	-	-	
6400 Federal Funds Ltd	29,627	-	-	-	-	
All Funds	54,478	-	-	-	-	
6634 Spc Pmt to Parks and Rec Dept						
3400 Other Funds Ltd	674,269	325,000	325,000	325,000	325,000	325,00
6400 Federal Funds Ltd	93,400	75,000	75,000	75,000	75,000	75,00
All Funds	767,669	400,000	400,000	400,000	400,000	400,00
6635 Spc Pmt to Fish/Wildlife, Dept of						
3400 Other Funds Ltd	105,006	-	-	-	-	

Facility Programs

Description	2019-21 Actuals	2021-23 Leg Adopted Budget	2021-23 Leg Approved Budget	2023-25 Agency Request Budget	2023-25 Governor's Budget	2023-25 Leg. Adopted Budget
3400 Other Funds Ltd	5,106,823	6,747,183	6,747,183	7,016,915	7,016,915	7,016,915
6400 Federal Funds Ltd	1,218,850	1,815,676	1,815,676	2,088,785	2,088,785	2,088,785
TOTAL SPECIAL PAYMENTS	\$6,325,673	\$8,562,859	\$8,562,859	\$9,105,700	\$9,105,700	\$9,105,700
EXPENDITURES						
3400 Other Funds Ltd	7,425,118	9,029,514	9,113,914	9,353,313	9,353,313	9,353,313
6400 Federal Funds Ltd	1,359,407	2,058,239	2,069,538	2,325,698	2,325,698	2,325,698
TOTAL EXPENDITURES	\$8,784,525	\$11,087,753	\$11,183,452	\$11,679,011	\$11,679,011	\$11,679,011
AUTHORIZED POSITIONS						
8150 Class/Unclass Positions	9	9	9	9	9	9
TOTAL AUTHORIZED POSITIONS	9	9	9	9	9	9
AUTHORIZED FTE						
8250 Class/Unclass FTE Positions	8.75	9.00	9.00	9.00	9.00	9.00
TOTAL AUTHORIZED FTE	8.75	9.00	9.00	9.00	9.00	9.00

Agency Number: 25000

Cross Reference Number: 25000-004-00-00-00000

Agency Number: 25000

Budget Support - Detail Revenues and Expenditures 2023-25 Biennium

Aquatic and Invasive Species

Description	2019-21 Actuals	2021-23 Leg Adopted Budget	2021-23 Leg Approved Budget	2023-25 Agency Request Budget	2023-25 Governor's Budget	2023-25 Leg. Adopted Budget
BEGINNING BALANCE	·					
0025 Beginning Balance						
3400 Other Funds Ltd	556,905	222,857	222,857	1,067,183	1,067,183	1,067,183
REVENUE CATEGORIES						
LICENSES AND FEES						
0210 Non-business Lic. and Fees						
3400 Other Funds Ltd	2,005,946	1,572,629	1,572,629	774,785	774,785	774,785
INTEREST EARNINGS						
0605 Interest Income						
3400 Other Funds Ltd	24,383	11,135	11,135	20,190	20,190	20,190
OTHER						
0975 Other Revenues						
3400 Other Funds Ltd	(3,205)	-	-	-	-	-
FEDERAL FUNDS REVENUE						
0995 Federal Funds						
6400 Federal Funds Ltd	60,000	62,580	62,580	-	-	
TRANSFERS IN						
1010 Transfer In - Intrafund						
3400 Other Funds Ltd	-	-	-	1,125,086	1,125,086	1,125,086
REVENUE CATEGORIES						
3400 Other Funds Ltd	2,027,124	1,583,764	1,583,764	1,920,061	1,920,061	1,920,061
6400 Federal Funds Ltd	60,000		62,580		-	
TOTAL REVENUE CATEGORIES	\$2,087,124	<u> </u>	\$1,646,344		\$1,920,061	\$1,920,061

Cross Reference Number: 25000-004-00-00-00000

Agency Number: 25000

Budget Support - Detail Revenues and Expenditures 2023-25 Biennium

Aquatic and Invasive Species

Description	2019-21 Actuals	2021-23 Leg Adopted Budget	2021-23 Leg Approved Budget	2023-25 Agency Request Budget	2023-25 Governor's Budget	2023-25 Leg. Adopted Budget
AVAILABLE REVENUES	•					
3400 Other Funds Ltd	2,584,029	1,806,621	1,806,621	2,987,244	2,987,244	2,987,244
6400 Federal Funds Ltd	60,000	62,580	62,580	-	-	
TOTAL AVAILABLE REVENUES	\$2,644,029	\$1,869,201	\$1,869,201	\$2,987,244	\$2,987,244	\$2,987,24
EXPENDITURES						
PERSONAL SERVICES						
SALARIES & WAGES						
3110 Class/Unclass Sal. and Per Diem						
3400 Other Funds Ltd	172,294	199,922	208,162	218,333	218,333	218,333
3170 Overtime Payments						
3400 Other Funds Ltd	53	-	-	-	-	
3190 All Other Differential						
3400 Other Funds Ltd	372	-	-	-	-	
SALARIES & WAGES						
3400 Other Funds Ltd	172,719	199,922	208,162	218,333	218,333	218,333
TOTAL SALARIES & WAGES	\$172,719	\$199,922	\$208,162	\$218,333	\$218,333	\$218,333
OTHER PAYROLL EXPENSES						
3210 Empl. Rel. Bd. Assessments						
3400 Other Funds Ltd	59	72	72	62	62	62
3220 Public Employees' Retire Cont						
3400 Other Funds Ltd	25,657	34,246	34,246	39,125	39,125	39,125
3221 Pension Obligation Bond						
3400 Other Funds Ltd	9,844	11,580	11,580	11,539	11,539	11,539
09/14/23		Page 35 of 39		BDV103A - Budge	et Support - Detail Re	venues & Expenditure

09/14/23 7:55 AM DV103A - Budget Support - Detail Revenues & Expenditures BDV103A

2023-25 Biennium

Aquatic and Invasive Species

Cross Reference Number: 25000-004-00-00-00000

Agency Number: 25000

Description	2019-21 Actuals	2021-23 Leg Adopted Budget	2021-23 Leg Approved Budget	2023-25 Agency Request Budget	2023-25 Governor's Budget	2023-25 Leg. Adopted Budget
3230 Social Security Taxes	•					
3400 Other Funds Ltd	13,057	15,294	15,294	16,703	16,703	16,703
3241 Paid Family Medical Leave Insurance						
3400 Other Funds Ltd	-	-	-	874	874	874
3250 Worker's Comp. Assess. (WCD)						
3400 Other Funds Ltd	44	57	57	55	55	55
3260 Mass Transit Tax						
3400 Other Funds Ltd	1,036	1,200	1,200	1,310	1,310	1,310
3270 Flexible Benefits						
3400 Other Funds Ltd	31,579	47,790	47,790	47,520	47,520	47,520
OTHER PAYROLL EXPENSES						
3400 Other Funds Ltd	81,276	110,239	110,239	117,188	117,188	117,188
TOTAL OTHER PAYROLL EXPENSES	\$81,276	\$110,239	\$110,239	\$117,188	\$117,188	\$117,188
PERSONAL SERVICES						
3400 Other Funds Ltd	253,995	310,161	318,401	335,521	335,521	335,521
TOTAL PERSONAL SERVICES	\$253,995	\$310,161	\$318,401	\$335,521	\$335,521	\$335,521
SERVICES & SUPPLIES						
4100 Instate Travel						
3400 Other Funds Ltd	330	2,242	2,242	2,336	2,336	2,336
4125 Out of State Travel						
3400 Other Funds Ltd	893	4,152	4,152	4,326	4,326	4,326
4150 Employee Training						
3400 Other Funds Ltd	-	591	591	616	616	616
09/14/23		Page 36 of 39		BDV103A - Budg	et Support - Detail Re	venues & Expenditures

Aquatic and Invasive Species

Description	2019-21 Actuals	2021-23 Leg Adopted Budget	2021-23 Leg Approved Budget	2023-25 Agency Request Budget	2023-25 Governor's Budget	2023-25 Leg. Adopted Budget
4175 Office Expenses	·					
3400 Other Funds Ltd	1,105	5,650	5,650	5,887	5,887	5,887
4200 Telecommunications						
3400 Other Funds Ltd	1,461	1,078	1,078	2,165	2,165	2,165
4225 State Gov. Service Charges						
3400 Other Funds Ltd	240	-	-	-	-	-
4250 Data Processing						
3400 Other Funds Ltd	-	4,600	4,600	4,793	4,793	4,793
4275 Publicity and Publications						
3400 Other Funds Ltd	10,452	11,371	11,371	11,849	11,849	11,849
4315 IT Professional Services						
3400 Other Funds Ltd	14,472	56,171	56,171	61,114	61,114	61,114
4425 Facilities Rental and Taxes						
3400 Other Funds Ltd	198	-	-	-	-	-
4650 Other Services and Supplies						
3400 Other Funds Ltd	11,644	19,219	19,219	18,984	18,984	18,984
4715 IT Expendable Property						
3400 Other Funds Ltd	-	998	998	1,040	1,040	1,040
SERVICES & SUPPLIES						
3400 Other Funds Ltd	40,795	106,072	106,072	113,110	113,110	113,110
TOTAL SERVICES & SUPPLIES	\$40,795	\$106,072	\$106,072	\$113,110	\$113,110	\$113,110

SPECIAL PAYMENTS

6020 Dist to Counties

Agency Number: 25000

2025-25 Dicililani

Aquatic and Invasive Species

Description	2019-21 Actuals	2021-23 Leg Adopted Budget	2021-23 Leg Approved Budget	2023-25 Agency Request Budget	2023-25 Governor's Budget	2023-25 Leg. Adopted Budget
3400 Other Funds Ltd	22,409	178,424	178,424	185,918	185,918	185,918
6400 Federal Funds Ltd	16,670	62,580	62,580	-	-	-
All Funds	39,079	241,004	241,004	185,918	185,918	185,918
6025 Dist to Other Gov Unit						
3400 Other Funds Ltd	-	72,399	72,399	75,440	75,440	75,440
6257 Spc Pmt to Police, Dept of State						
3400 Other Funds Ltd	35,490	26,159	26,159	26,159	26,159	26,159
6400 Federal Funds Ltd	43,330	-	-	-	-	
All Funds	78,820	26,159	26,159	26,159	26,159	26,159
6635 Spc Pmt to Fish/Wildlife, Dept of						
3400 Other Funds Ltd	928,103	999,649	999,649	999,649	999,649	999,649
SPECIAL PAYMENTS						
3400 Other Funds Ltd	986,002	1,276,631	1,276,631	1,287,166	1,287,166	1,287,166
6400 Federal Funds Ltd	60,000	62,580	62,580	-	-	
TOTAL SPECIAL PAYMENTS	\$1,046,002	\$1,339,211	\$1,339,211	\$1,287,166	\$1,287,166	\$1,287,166
EXPENDITURES						
3400 Other Funds Ltd	1,280,792	1,692,864	1,701,104	1,735,797	1,735,797	1,735,797
6400 Federal Funds Ltd	60,000	62,580	62,580	-	-	
TOTAL EXPENDITURES	\$1,340,792	\$1,755,444	\$1,763,684	\$1,735,797	\$1,735,797	\$1,735,797
ENDING BALANCE						
3400 Other Funds Ltd	1,303,237	113,757	105,517	1,251,447	1,251,447	1,251,447
TOTAL ENDING BALANCE	\$1,303,237	\$113,757	\$105,517	\$1,251,447	\$1,251,447	\$1,251,447

AUTHORIZED POSITIONS

09/14/23 7:55 AM Page 38 of 39

BDV103A - Budget Support - Detail Revenues & Expenditures BDV103A

Agency Number: 25000

Cross Reference Number: 25000-004-00-00-00000

Agency Number: 25000

Budget Support - Detail Revenues and Expenditures 2023-25 Biennium

Aquatic and Invasive Species

Description	2019-21 Actuals	2021-23 Leg Adopted Budget	2021-23 Leg Approved Budget	2023-25 Agency Request Budget	2023-25 Governor's Budget	2023-25 Leg. Adopted Budget
8150 Class/Unclass Positions	1	1	1	1	1	1
TOTAL AUTHORIZED POSITIONS	1	1	1	1	1	1
AUTHORIZED FTE						
8250 Class/Unclass FTE Positions	1.20	1.20	1.20	1.20	1.20	1.20
TOTAL AUTHORIZED FTE	1.20	1.20	1.20	1.20	1.20	1.20

Agency Number: 25000

Cross Reference Number:25000-001-00-00-00000

ANA100A - Version / Column Comparison Report - Detail

ANA100A

Version / Column Comparison Report - Detail 2023-25 Biennium

Administration / Education

09/14/23 7:55 AM

Description	Governor's Budget (Y-01) 2023-25 Base Budget	Leg. Adopted Budget (Z-01) 2023-25 Base Budget	Column 2 minus Column 1	% Change from Column 1 to Column 2
	Column 1	Column 2		
BEGINNING BALANCE				
0025 Beginning Balance				
3400 Other Funds Ltd	8,749,527	8,749,527	0	-
REVENUE CATEGORIES				
LICENSES AND FEES				
0210 Non-business Lic. and Fees				
3400 Other Funds Ltd	19,605,495	19,605,495	0	-
FINES, RENTS AND ROYALTIES				
0505 Fines and Forfeitures				
3400 Other Funds Ltd	94,190	94,190	0	-
INTEREST EARNINGS				
0605 Interest Income				
3400 Other Funds Ltd	103,760	103,760	0	-
OTHER				
0975 Other Revenues				
3400 Other Funds Ltd	16,470	16,470	0	-
FEDERAL FUNDS REVENUE				
0995 Federal Funds				
6400 Federal Funds Ltd	364,691	364,691	0	-
TRANSFERS IN				
1107 Tsfr From Administrative Svcs				
3400 Other Funds Ltd	2,000,000	2,000,000	0	-
1730 Tsfr From Transportation, Dept				
3400 Other Funds Ltd	11,000,000	11,000,000	0	-

Page 1 of 22

Agency Number: 25000

ANA100A

Version / Column Comparison Report - Detail 2023-25 Biennium

Cross Reference Number:25000-001-00-00-00000

Administration / Education

7:55 AM

Description	Governor's Budget (Y-01) 2023-25 Base Budget	Leg. Adopted Budget (Z-01) 2023-25 Base Budget	Column 2 minus Column 1	% Change from Column 1 to Column 2
	Column 1	Column 2		
TOTAL TRANSFERS IN	·			
3400 Other Funds Ltd	13,000,000	13,000,000	0	-
TOTAL REVENUES				
3400 Other Funds Ltd	32,819,915	32,819,915	0	-
6400 Federal Funds Ltd	364,691	364,691	0	-
TOTAL REVENUES	\$33,184,606	\$33,184,606	0	-
TRANSFERS OUT				
2010 Transfer Out - Intrafund				
3400 Other Funds Ltd	(21,719,913)	(21,719,913)	0	-
AVAILABLE REVENUES				
3400 Other Funds Ltd	19,849,529	19,849,529	0	-
6400 Federal Funds Ltd	364,691	364,691	0	-
TOTAL AVAILABLE REVENUES	\$20,214,220	\$20,214,220	0	-
EXPENDITURES				
PERSONAL SERVICES				
SALARIES & WAGES				
3110 Class/Unclass Sal. and Per Diem				
3400 Other Funds Ltd	3,562,764	3,562,764	0	-
OTHER PAYROLL EXPENSES				
3210 Empl. Rel. Bd. Assessments				
3400 Other Funds Ltd	1,222	1,222	0	-
3220 Public Employees' Retire Cont				
3400 Other Funds Ltd	637,804	637,804	0	-
3221 Pension Obligation Bond				
09/14/23	Page 2 of 2	22	ANA100A - Version / Colu	umn Comparison Report - Detai

Cross Reference Number:25000-001-00-00-00000

Version / Column Comparison Report - Detail 2023-25 Biennium

Administration / Education

Description	Governor's Budget (Y-01) 2023-25 Base Budget	Leg. Adopted Budget (Z-01) 2023-25 Base Budget	Column 2 minus Column 1	% Change from Column 1 to Column 2
	Column 1	Column 2		
3400 Other Funds Ltd	191,170	191,170	0	-
3230 Social Security Taxes				
3400 Other Funds Ltd	270,152	270,152	0	-
3240 Unemployment Assessments				
3400 Other Funds Ltd	7,259	7,259	0	-
3241 Paid Family Medical Leave Insurance				
3400 Other Funds Ltd	13,968	13,968	0	-
3250 Worker's Comp. Assess. (WCD)				
3400 Other Funds Ltd	1,062	1,062	0	-
3260 Mass Transit Tax				
3400 Other Funds Ltd	19,802	19,802	0	-
3270 Flexible Benefits				
3400 Other Funds Ltd	914,760	914,760	0	-
TOTAL OTHER PAYROLL EXPENSES				
3400 Other Funds Ltd	2,057,199	2,057,199	0	-
TOTAL PERSONAL SERVICES				
3400 Other Funds Ltd	5,619,963	5,619,963	0	-
SERVICES & SUPPLIES				
4100 Instate Travel				
3400 Other Funds Ltd	33,843	33,843	0	-
4125 Out of State Travel				
3400 Other Funds Ltd	13,681	13,681	0	-
6400 Federal Funds Ltd	6,213	6,213	0	-
All Funds	19,894	19,894	0	<u>-</u>

09/14/23 7:55 AM Page 3 of 22

ANA100A - Version / Column Comparison Report - Detail

ANA100A

Version / Column Comparison Report - Detail 2023-25 Biennium

Cross Reference Number:25000-001-00-00-00000

Administration / Education

Description	Governor's Budget (Y-01) 2023-25 Base Budget	Leg. Adopted Budget (Z-01) 2023-25 Base Budget	Column 2 minus Column 1	% Change from Column 1 to Column 2
	Column 1	Column 2		
4150 Employee Training				
3400 Other Funds Ltd	27,661	27,661	0	-
6400 Federal Funds Ltd	3,000	3,000	0	-
All Funds	30,661	30,661	0	-
4175 Office Expenses				
3400 Other Funds Ltd	251,837	251,837	0	-
6400 Federal Funds Ltd	2,081	2,081	0	-
All Funds	253,918	253,918	0	-
4200 Telecommunications				
3400 Other Funds Ltd	78,478	78,478	0	-
4225 State Gov. Service Charges				
3400 Other Funds Ltd	479,875	479,875	0	-
4250 Data Processing				
3400 Other Funds Ltd	90,363	90,363	0	-
4275 Publicity and Publications				
3400 Other Funds Ltd	143,864	143,864	0	-
6400 Federal Funds Ltd	42,630	42,630	0	-
All Funds	186,494	186,494	0	-
4300 Professional Services				
3400 Other Funds Ltd	1,348,979	1,348,979	0	-
6400 Federal Funds Ltd	81,267	81,267	0	-
All Funds	1,430,246	1,430,246	0	-
4315 IT Professional Services				
3400 Other Funds Ltd	11,956	11,956	0	-

09/14/23 7:55 AM Page 4 of 22

ANA100A - Version / Column Comparison Report - Detail

ANA100A

Version / Column Comparison Report - Detail 2023-25 Biennium

Cross Reference Number:25000-001-00-00-00000

Description	Governor's Budget (Y-01) 2023-25 Base Budget	Leg. Adopted Budget (Z-01) 2023-25 Base Budget	Column 2 minus Column 1	% Change from Column 1 to Column 2
	Column 1	Column 2		
6400 Federal Funds Ltd	140,363	140,363	0	-
All Funds	152,319	152,319	0	-
4325 Attorney General				
3400 Other Funds Ltd	95,062	95,062	0	-
4400 Dues and Subscriptions				
3400 Other Funds Ltd	9,083	9,083	0	-
6400 Federal Funds Ltd	13,876	13,876	0	-
All Funds	22,959	22,959	0	-
4425 Facilities Rental and Taxes				
3400 Other Funds Ltd	582,818	582,818	0	-
4650 Other Services and Supplies				
3400 Other Funds Ltd	305,606	305,606	0	-
6400 Federal Funds Ltd	55,001	55,001	0	-
All Funds	360,607	360,607	0	-
4700 Expendable Prop 250 - 5000				
3400 Other Funds Ltd	4,026	4,026	0	-
4715 IT Expendable Property				
3400 Other Funds Ltd	74,411	74,411	0	-
TOTAL SERVICES & SUPPLIES				
3400 Other Funds Ltd	3,551,543	3,551,543	0	-
6400 Federal Funds Ltd	344,431	344,431	0	-
TOTAL SERVICES & SUPPLIES	\$3,895,974	\$3,895,974	0	-

SPECIAL PAYMENTS

6020 Dist to Counties

Version / Column Comparison Report - Detail 2023-25 Biennium

Cross Reference Number:25000-001-00-00-00000

Administration / Education

Description	Governor's Budget (Y-01) 2023-25 Base Budget	Leg. Adopted Budget (Z-01) 2023-25 Base Budget	Column 2 minus Column 1	% Change from Column 1 to Column 2
	Column 1	Column 2		
3400 Other Funds Ltd	9,010	9,010	0	-
TOTAL EXPENDITURES				
3400 Other Funds Ltd	9,180,516	9,180,516	0	-
6400 Federal Funds Ltd	344,431	344,431	0	-
TOTAL EXPENDITURES	\$9,524,947	\$9,524,947	0	-
ENDING BALANCE				
3400 Other Funds Ltd	10,669,013	10,669,013	0	-
6400 Federal Funds Ltd	20,260	20,260	0	-
TOTAL ENDING BALANCE	\$10,689,273	\$10,689,273	0	-
AUTHORIZED POSITIONS				
8150 Class/Unclass Positions	24	24	0	-
AUTHORIZED FTE				
8250 Class/Unclass FTE Positions	23.10	23.10	0	-

Agency Number: 25000

Version / Column Comparison Report - Detail 2023-25 Biennium

Cross Reference Number:25000-002-00-00-00000

Law Enforcement Program

Description	Governor's Budget (Y-01) 2023-25 Base Budget	Leg. Adopted Budget (Z-01) 2023-25 Base Budget	Column 2 minus Column 1	% Change from Column 1 to Column 2
	Column 1	Column 2	,	
REVENUE CATEGORIES	•			
LICENSES AND FEES				
0210 Non-business Lic. and Fees				
3400 Other Funds Ltd	666,615	666,615	0	-
OTHER				
0975 Other Revenues				
3400 Other Funds Ltd	7,230	7,230	0	-
FEDERAL FUNDS REVENUE				
0995 Federal Funds				
6400 Federal Funds Ltd	4,333,959	4,333,959	0	-
TRANSFERS IN				
1010 Transfer In - Intrafund				
3400 Other Funds Ltd	11,364,850	11,364,850	0	-
TOTAL REVENUES				
3400 Other Funds Ltd	12,038,695	12,038,695	0	-
6400 Federal Funds Ltd	4,333,959	4,333,959	0	-
TOTAL REVENUES	\$16,372,654	\$16,372,654	0	-
AVAILABLE REVENUES				
3400 Other Funds Ltd	12,038,695	12,038,695	0	-
6400 Federal Funds Ltd	4,333,959	4,333,959	0	-
TOTAL AVAILABLE REVENUES	\$16,372,654	\$16,372,654	0	
EXPENDITURES				
PERSONAL SERVICES				
SALARIES & WAGES				

SALARIES & WAGES

09/14/23

Page 7 of 22

ANA100A - Version / Column Comparison Report - Detail

ANA100A

7:55 AM

Cross Reference Number:25000-002-00-00000

Version / Column Comparison Report - Detail 2023-25 Biennium

Law Enforcement Program

Description	Governor's Budget (Y-01) 2023-25 Base Budget	Leg. Adopted Budget (Z-01) 2023-25 Base Budget	Column 2 minus Column 1	% Change from Column 1 to Column 2
	Column 1	Column 2		
3110 Class/Unclass Sal. and Per Diem	·			
3400 Other Funds Ltd	849,667	849,667	0	-
3160 Temporary Appointments				
6400 Federal Funds Ltd	40,997	40,997	0	-
TOTAL SALARIES & WAGES				
3400 Other Funds Ltd	849,667	849,667	0	-
6400 Federal Funds Ltd	40,997	40,997	0	-
TOTAL SALARIES & WAGES	\$890,664	\$890,664	0	-
OTHER PAYROLL EXPENSES				
3210 Empl. Rel. Bd. Assessments				
3400 Other Funds Ltd	328	328	0	-
3220 Public Employees' Retire Cont				
3400 Other Funds Ltd	152,261	152,261	0	-
3221 Pension Obligation Bond				
3400 Other Funds Ltd	49,528	49,528	0	-
3230 Social Security Taxes				
3400 Other Funds Ltd	65,000	65,000	0	-
6400 Federal Funds Ltd	3,136	3,136	0	-
All Funds	68,136	68,136	0	-
3240 Unemployment Assessments				
3400 Other Funds Ltd	276	276	0	-
3241 Paid Family Medical Leave Insurance				
3400 Other Funds Ltd	3,399	3,399	0	-
3250 Worker's Comp. Assess. (WCD)				

ANA100A

Cross Reference Number:25000-002-00-00000

Version / Column Comparison Report - Detail 2023-25 Biennium

Law Enforcement Program

Description	Governor's Budget (Y-01) 2023-25 Base Budget	Leg. Adopted Budget (Z-01) 2023-25 Base Budget	Column 2 minus Column 1	% Change from Column 1 to Column 2
	Column 1	Column 2		
3400 Other Funds Ltd	285	285	0	-
3260 Mass Transit Tax				
3400 Other Funds Ltd	5,130	5,130	0	-
3270 Flexible Benefits				
3400 Other Funds Ltd	245,520	245,520	0	-
TOTAL OTHER PAYROLL EXPENSES				
3400 Other Funds Ltd	521,727	521,727	0	-
6400 Federal Funds Ltd	3,136	3,136	0	-
TOTAL OTHER PAYROLL EXPENSES	\$524,863	\$524,863	0	-
TOTAL PERSONAL SERVICES				
3400 Other Funds Ltd	1,371,394	1,371,394	0	-
6400 Federal Funds Ltd	44,133	44,133	0	-
TOTAL PERSONAL SERVICES	\$1,415,527	\$1,415,527	0	-
SERVICES & SUPPLIES				
4100 Instate Travel				
3400 Other Funds Ltd	145,973	145,973	0	-
4125 Out of State Travel				
3400 Other Funds Ltd	3,230	3,230	0	-
4150 Employee Training				
3400 Other Funds Ltd	21,303	21,303	0	-
4175 Office Expenses				
3400 Other Funds Ltd	13,526	13,526	0	-
4200 Telecommunications				
3400 Other Funds Ltd	10,759	10,759	0	-
/14/23	Page 9 of 2	22	ANA100A - Version / Col	umn Comparison Report - Deta

7:55 AM

Agency Number: 25000

Cross Reference Number:25000-002-00-00000

Version / Column Comparison Report - Detail 2023-25 Biennium

Law Enforcement Program

Description	Governor's Budget (Y-01) 2023-25 Base Budget	Leg. Adopted Budget (Z-01) 2023-25 Base Budget	Column 2 minus Column 1	% Change from Column 1 to Column 2
	Column 1	Column 2		
4275 Publicity and Publications	•			
3400 Other Funds Ltd	53,054	53,054	0	-
4300 Professional Services				
3400 Other Funds Ltd	45,879	45,879	0	-
4315 IT Professional Services				
3400 Other Funds Ltd	11,376	11,376	0	-
4400 Dues and Subscriptions				
3400 Other Funds Ltd	2,888	2,888	0	-
4650 Other Services and Supplies				
3400 Other Funds Ltd	190,314	190,314	0	-
TOTAL SERVICES & SUPPLIES				
3400 Other Funds Ltd	498,302	498,302	0	-
SPECIAL PAYMENTS				
6020 Dist to Counties				
3400 Other Funds Ltd	8,215,637	8,215,637	0	-
6400 Federal Funds Ltd	3,541,043	3,541,043	0	-
All Funds	11,756,680	11,756,680	0	-
6257 Spc Pmt to Police, Dept of State				
3400 Other Funds Ltd	1,475,581	1,475,581	0	-
6400 Federal Funds Ltd	598,205	598,205	0	-
All Funds	2,073,786	2,073,786	0	-
TOTAL SPECIAL PAYMENTS				
3400 Other Funds Ltd	9,691,218	9,691,218	0	-
6400 Federal Funds Ltd	4,139,248	4,139,248	0	-

09/14/23 7:55 AM Page 10 of 22

ANA100A - Version / Column Comparison Report - Detail

ANA100A

Cross Reference Number:25000-002-00-00000

Version / Column Comparison Report - Detail 2023-25 Biennium

Law Enforcement Program

Description	Governor's Budget (Y-01) 2023-25 Base Budget	Leg. Adopted Budget (Z-01) 2023-25 Base Budget	Column 2 minus Column 1	% Change from Column 1 to Column 2
	Column 1	Column 2		
TOTAL SPECIAL PAYMENTS	\$13,830,466	\$13,830,466	0	-
TOTAL EXPENDITURES				
3400 Other Funds Ltd	11,560,914	11,560,914	0	-
6400 Federal Funds Ltd	4,183,381	4,183,381	0	-
TOTAL EXPENDITURES	\$15,744,295	\$15,744,295	0	-
ENDING BALANCE				
3400 Other Funds Ltd	477,781	477,781	0	-
6400 Federal Funds Ltd	150,578	150,578	0	-
TOTAL ENDING BALANCE	\$628,359	\$628,359	0	-
AUTHORIZED POSITIONS				
8150 Class/Unclass Positions	6	6	0	-
AUTHORIZED FTE				
8250 Class/Unclass FTE Positions	6.20	6.20	0	<u>-</u>

Agency Number: 25000

ANA100A

Version / Column Comparison Report - Detail 2023-25 Biennium

Cross Reference Number:25000-003-00-00-00000

Facility Programs

7:55 AM

Description	Governor's Budget (Y-01) 2023-25 Base Budget	Leg. Adopted Budget (Z-01) 2023-25 Base Budget	Column 2 minus Column 1	% Change from Column 1 to Column 2
	Column 1	Column 2		
REVENUE CATEGORIES	•			
OTHER				
0975 Other Revenues				
3400 Other Funds Ltd	123,336	123,336	0	-
FEDERAL FUNDS REVENUE				
0995 Federal Funds				
6400 Federal Funds Ltd	2,325,698	2,325,698	0	-
TRANSFERS IN				
1010 Transfer In - Intrafund				
3400 Other Funds Ltd	9,229,977	9,229,977	0	-
TOTAL REVENUES				
3400 Other Funds Ltd	9,353,313	9,353,313	0	-
6400 Federal Funds Ltd	2,325,698	2,325,698	0	-
TOTAL REVENUES	\$11,679,011	\$11,679,011	0	-
AVAILABLE REVENUES				
3400 Other Funds Ltd	9,353,313	9,353,313	0	-
6400 Federal Funds Ltd	2,325,698	2,325,698	0	-
TOTAL AVAILABLE REVENUES	\$11,679,011	\$11,679,011	0	-
EXPENDITURES				
PERSONAL SERVICES				
SALARIES & WAGES				
3110 Class/Unclass Sal. and Per Diem				
3400 Other Funds Ltd	1,425,281	1,425,281	0	-
6400 Federal Funds Ltd	135,079	135,079	0	-
09/14/23	Page 12 of	22	ANA100A - Version / Col	umn Comparison Report - Detai

Cross Reference Number:25000-003-00-00-00000

Version / Column Comparison Report - Detail 2023-25 Biennium Facility Programs

Description	Governor's Budget (Y-01) 2023-25 Base Budget	Leg. Adopted Budget (Z-01) 2023-25 Base Budget	Column 2 minus Column 1	% Change from Column 1 to Column 2
	Column 1	Column 2		
All Funds	1,560,360	1,560,360	0	-
OTHER PAYROLL EXPENSES				
3210 Empl. Rel. Bd. Assessments				
3400 Other Funds Ltd	433	433	0	-
6400 Federal Funds Ltd	44	44	0	-
All Funds	477	477	0	-
3220 Public Employees' Retire Cont				
3400 Other Funds Ltd	255,411	255,411	0	-
6400 Federal Funds Ltd	24,206	24,206	0	-
All Funds	279,617	279,617	0	-
3221 Pension Obligation Bond				
3400 Other Funds Ltd	81,335	81,335	0	-
6400 Federal Funds Ltd	8,214	8,214	0	-
All Funds	89,549	89,549	0	-
3230 Social Security Taxes				
3400 Other Funds Ltd	109,033	109,033	0	-
6400 Federal Funds Ltd	10,333	10,333	0	-
All Funds	119,366	119,366	0	-
3240 Unemployment Assessments				
3400 Other Funds Ltd	2,679	2,679	0	-
3241 Paid Family Medical Leave Insurance				
3400 Other Funds Ltd	5,701	5,701	0	-
6400 Federal Funds Ltd	540	540	0	-
All Funds	6,241	6,241	0	-

09/14/23 7:55 AM Page 13 of 22

ANA100A - Version / Column Comparison Report - Detail

ANA100A

7:55 AM

Agency Number: 25000

ANA100A

Version / Column Comparison Report - Detail 2023-25 Biennium Facility Programs Cross Reference Number:25000-003-00-00-00000

Description	Governor's Budget (Y-01) 2023-25 Base Budget	Leg. Adopted Budget (Z-01) 2023-25 Base Budget	Column 2 minus Column 1	% Change from Column 1 to Column 2
	Column 1	Column 2		
3250 Worker's Comp. Assess. (WCD)	·	<u> </u>		
3400 Other Funds Ltd	376	376	0	-
6400 Federal Funds Ltd	38	38	0	-
All Funds	414	414	0	-
3260 Mass Transit Tax				
3400 Other Funds Ltd	8,425	8,425	0	-
3270 Flexible Benefits				
3400 Other Funds Ltd	324,138	324,138	0	-
6400 Federal Funds Ltd	32,262	32,262	0	-
All Funds	356,400	356,400	0	-
TOTAL OTHER PAYROLL EXPENSES				
3400 Other Funds Ltd	787,531	787,531	0	-
6400 Federal Funds Ltd	75,637	75,637	0	-
TOTAL OTHER PAYROLL EXPENSES	\$863,168	\$863,168	0	-
TOTAL PERSONAL SERVICES				
3400 Other Funds Ltd	2,212,812	2,212,812	0	-
6400 Federal Funds Ltd	210,716	210,716	0	-
TOTAL PERSONAL SERVICES	\$2,423,528	\$2,423,528	0	-
SERVICES & SUPPLIES				
4100 Instate Travel				
3400 Other Funds Ltd	10,007	10,007	0	-
6400 Federal Funds Ltd	2,257	2,257	0	-
All Funds	12,264	12,264	0	-
4125 Out of State Travel				
0/14/23	Page 14 of	22	ANA100A - Version / Col	umn Comparison Report - Deta

Version / Column Comparison Report - Detail 2023-25 Biennium Facility Programs Cross Reference Number:25000-003-00-00-00000

Description	Governor's Budget (Y-01) 2023-25 Base Budget	Leg. Adopted Budget (Z-01) 2023-25 Base Budget	Column 2 minus Column 1	% Change from Column 1 to Column 2
	Column 1	Column 2		
3400 Other Funds Ltd	7,520	7,520	0	-
6400 Federal Funds Ltd	1,653	1,653	0	-
All Funds	9,173	9,173	0	-
4150 Employee Training				
3400 Other Funds Ltd	15,792	15,792	0	-
6400 Federal Funds Ltd	2,589	2,589	0	-
All Funds	18,381	18,381	0	-
4175 Office Expenses				
3400 Other Funds Ltd	10,503	10,503	0	-
6400 Federal Funds Ltd	5,164	5,164	0	-
All Funds	15,667	15,667	0	-
4200 Telecommunications				
3400 Other Funds Ltd	11,340	11,340	0	-
6400 Federal Funds Ltd	591	591	0	-
All Funds	11,931	11,931	0	-
4250 Data Processing				
3400 Other Funds Ltd	9,320	9,320	0	-
4275 Publicity and Publications				
3400 Other Funds Ltd	3,166	3,166	0	-
6400 Federal Funds Ltd	1,517	1,517	0	-
All Funds	4,683	4,683	0	-
4315 IT Professional Services				
3400 Other Funds Ltd	3,298	3,298	0	-
4400 Dues and Subscriptions				

09/14/23 7:55 AM

ANA100A

7:55 AM

ANA100A

Version / Column Comparison Report - Detail 2023-25 Biennium Facility Programs Cross Reference Number:25000-003-00-00-00000

Description	Governor's Budget (Y-01) 2023-25 Base Budget	Leg. Adopted Budget (Z-01) 2023-25 Base Budget	Column 2 minus Column 1	% Change from Column 1 to Column 2
	Column 1	Column 2		
3400 Other Funds Ltd	2,979	2,979	0	-
4650 Other Services and Supplies				
3400 Other Funds Ltd	25,799	25,799	0	-
6400 Federal Funds Ltd	8,463	8,463	0	-
All Funds	34,262	34,262	0	-
4715 IT Expendable Property				
3400 Other Funds Ltd	24,270	24,270	0	-
6400 Federal Funds Ltd	3,939	3,939	0	-
All Funds	28,209	28,209	0	-
TOTAL SERVICES & SUPPLIES				
3400 Other Funds Ltd	123,994	123,994	0	-
6400 Federal Funds Ltd	26,173	26,173	0	-
TOTAL SERVICES & SUPPLIES	\$150,167	\$150,167	0	-
SPECIAL PAYMENTS				
6015 Dist to Cities				
3400 Other Funds Ltd	2,041,519	2,041,519	0	-
6400 Federal Funds Ltd	106,069	106,069	0	-
All Funds	2,147,588	2,147,588	0	-
6020 Dist to Counties				
3400 Other Funds Ltd	2,894,693	2,894,693	0	-
6400 Federal Funds Ltd	1,370,370	1,370,370	0	-
All Funds	4,265,063	4,265,063	0	-
6025 Dist to Other Gov Unit				
3400 Other Funds Ltd	1,485,971	1,485,971	0	-
14/23	Page 16 of 2	22	ANA100A - Version / Col	umn Comparison Report - Detai

Version / Column Comparison Report - Detail 2023-25 Biennium Facility Programs Cross Reference Number:25000-003-00-00-00000

Description	Governor's Budget (Y-01) 2023-25 Base Budget	Leg. Adopted Budget (Z-01) 2023-25 Base Budget	Column 2 minus Column 1	% Change from Column 1 to Column 2
	Column 1	Column 2		
6400 Federal Funds Ltd	264,237	264,237	0	-
All Funds	1,750,208	1,750,208	0	-
6634 Spc Pmt to Parks and Rec Dept				
3400 Other Funds Ltd	325,000	325,000	0	-
6400 Federal Funds Ltd	75,000	75,000	0	-
All Funds	400,000	400,000	0	-
TOTAL SPECIAL PAYMENTS				
3400 Other Funds Ltd	6,747,183	6,747,183	0	-
6400 Federal Funds Ltd	1,815,676	1,815,676	0	-
TOTAL SPECIAL PAYMENTS	\$8,562,859	\$8,562,859	0	-
TOTAL EXPENDITURES				
3400 Other Funds Ltd	9,083,989	9,083,989	0	-
6400 Federal Funds Ltd	2,052,565	2,052,565	0	-
TOTAL EXPENDITURES	\$11,136,554	\$11,136,554	0	-
ENDING BALANCE				
3400 Other Funds Ltd	269,324	269,324	0	-
6400 Federal Funds Ltd	273,133	273,133	0	-
TOTAL ENDING BALANCE	\$542,457	\$542,457	0	-
AUTHORIZED POSITIONS				
8150 Class/Unclass Positions	9	9	0	-
AUTHORIZED FTE				
8250 Class/Unclass FTE Positions	9.00	9.00	0	-

09/14/23

ANA100A

Agency Number: 25000

ANA100A

Version / Column Comparison Report - Detail 2023-25 Biennium

Cross Reference Number:25000-004-00-00-00000

Aquatic and Invasive Species

7:55 AM

Description	Governor's Budget (Y-01) 2023-25 Base Budget	Leg. Adopted Budget (Z-01) 2023-25 Base Budget	Column 2 minus Column 1	% Change from Column 1 to Column 2
	Column 1	Column 2		
BEGINNING BALANCE	·			
0025 Beginning Balance				
3400 Other Funds Ltd	1,067,183	1,067,183	0	-
REVENUE CATEGORIES				
LICENSES AND FEES				
0210 Non-business Lic. and Fees				
3400 Other Funds Ltd	774,785	774,785	0	-
INTEREST EARNINGS				
0605 Interest Income				
3400 Other Funds Ltd	20,190	20,190	0	-
FEDERAL FUNDS REVENUE				
0995 Federal Funds				
6400 Federal Funds Ltd	62,580	62,580	0	-
TRANSFERS IN				
1010 Transfer In - Intrafund				
3400 Other Funds Ltd	1,125,086	1,125,086	0	-
TOTAL REVENUES				
3400 Other Funds Ltd	1,920,061	1,920,061	0	-
6400 Federal Funds Ltd	62,580	62,580	0	-
TOTAL REVENUES	\$1,982,641	\$1,982,641	0	-
AVAILABLE REVENUES				
3400 Other Funds Ltd	2,987,244	2,987,244	0	-
6400 Federal Funds Ltd	62,580	62,580	0	-
TOTAL AVAILABLE REVENUES	\$3,049,824	\$3,049,824	0	-
09/14/23	Page 18 of	22	ANA100A - Version / Colu	ımn Comparison Report - Detail

Agency Number: 25000

Version / Column Comparison Report - Detail 2023-25 Biennium

Cross Reference Number:25000-004-00-00-00000

Aquatic and Invasive Species

Description	Governor's Budget (Y-01) 2023-25 Base Budget	Leg. Adopted Budget (Z-01) 2023-25 Base Budget	Column 2 minus Column 1	% Change from Column 1 to Column 2
	Column 1	Column 2		
EXPENDITURES				
PERSONAL SERVICES				
SALARIES & WAGES				
3110 Class/Unclass Sal. and Per Diem				
3400 Other Funds Ltd	218,333	218,333	0	-
OTHER PAYROLL EXPENSES				
3210 Empl. Rel. Bd. Assessments				
3400 Other Funds Ltd	62	62	0	-
3220 Public Employees' Retire Cont				
3400 Other Funds Ltd	39,125	39,125	0	-
3221 Pension Obligation Bond				
3400 Other Funds Ltd	11,580	11,580	0	-
3230 Social Security Taxes				
3400 Other Funds Ltd	16,703	16,703	0	-
3241 Paid Family Medical Leave Insurance				
3400 Other Funds Ltd	874	874	0	-
3250 Worker's Comp. Assess. (WCD)				
3400 Other Funds Ltd	55	55	0	-
3260 Mass Transit Tax				
3400 Other Funds Ltd	1,200	1,200	0	-
3270 Flexible Benefits				
3400 Other Funds Ltd	47,520	47,520	0	-
TOTAL OTHER PAYROLL EXPENSES				
3400 Other Funds Ltd	117,119	117,119	0	-
	Page 19 of	22	ANA100A - Version / Col	umn Comparison Report - Detail

7:55 AM

ANA100A - Version / Column Comparison Report - Detail

ANA100A

Cross Reference Number:25000-004-00-00-00000

Version / Column Comparison Report - Detail 2023-25 Biennium

Aquatic and Invasive Species

Description	Governor's Budget (Y-01) 2023-25 Base Budget	Leg. Adopted Budget (Z-01) 2023-25 Base Budget	Column 2 minus Column 1	% Change from Column 1 to Column 2
	Column 1	Column 2		
TOTAL PERSONAL SERVICES				
3400 Other Funds Ltd	335,452	335,452	0	-
SERVICES & SUPPLIES				
4100 Instate Travel				
3400 Other Funds Ltd	2,242	2,242	0	-
4125 Out of State Travel				
3400 Other Funds Ltd	4,152	4,152	0	-
4150 Employee Training				
3400 Other Funds Ltd	591	591	0	-
4175 Office Expenses				
3400 Other Funds Ltd	5,650	5,650	0	-
4200 Telecommunications				
3400 Other Funds Ltd	2,078	2,078	0	-
4250 Data Processing				
3400 Other Funds Ltd	4,600	4,600	0	-
4275 Publicity and Publications				
3400 Other Funds Ltd	11,371	11,371	0	-
4315 IT Professional Services				
3400 Other Funds Ltd	56,171	56,171	0	-
4650 Other Services and Supplies				
3400 Other Funds Ltd	18,219	18,219	0	-
4715 IT Expendable Property				
3400 Other Funds Ltd	998	998	0	-

09/14/23 7:55 AM

TOTAL SERVICES & SUPPLIES

Page 20 of 22

ANA100A - Version / Column Comparison Report - Detail

ANA100A

ANA100A

Version / Column Comparison Report - Detail 2023-25 Biennium

Aquatic and Invasive Species

7:55 AM

Cross Reference Number:25000-004-00-00-00000

Description	Governor's Budget (Y-01) 2023-25 Base Budget	Leg. Adopted Budget (Z-01) 2023-25 Base Budget	Column 2 minus Column 1	% Change from Column 1 to Column 2
	Column 1	Column 2		
3400 Other Funds Ltd	106,072	106,072	0	-
SPECIAL PAYMENTS				
6020 Dist to Counties				
3400 Other Funds Ltd	178,424	178,424	0	-
6400 Federal Funds Ltd	62,580	62,580	0	-
All Funds	241,004	241,004	0	-
6025 Dist to Other Gov Unit				
3400 Other Funds Ltd	72,399	72,399	0	-
6257 Spc Pmt to Police, Dept of State				
3400 Other Funds Ltd	26,159	26,159	0	-
6635 Spc Pmt to Fish/Wildlife, Dept of				
3400 Other Funds Ltd	999,649	999,649	0	-
TOTAL SPECIAL PAYMENTS				
3400 Other Funds Ltd	1,276,631	1,276,631	0	-
6400 Federal Funds Ltd	62,580	62,580	0	-
TOTAL SPECIAL PAYMENTS	\$1,339,211	\$1,339,211	0	-
TOTAL EXPENDITURES				
3400 Other Funds Ltd	1,718,155	1,718,155	0	-
6400 Federal Funds Ltd	62,580	62,580	0	-
TOTAL EXPENDITURES	\$1,780,735	\$1,780,735	0	-
ENDING BALANCE				
3400 Other Funds Ltd	1,269,089	1,269,089	0	-
AUTHORIZED POSITIONS				
8150 Class/Unclass Positions	1	1	0	-
09/14/23	Page 21 of 2	22	ANA100A - Version / Colu	umn Comparison Report - Detai

Version / Column Comparison Report - Detail 2023-25 Biennium

Cross Reference Number:25000-004-00-00-00000

Agency Number: 25000

ANA100A

Aquatic and Invasive Species

Description	Governor's Budget (Y-01) 2023-25 Base Budget	Leg. Adopted Budget (Z-01) 2023-25 Base Budget	Column 2 minus Column 1	% Change from Column 1 to Column 2
	Column 1	Column 2		

AUTHORIZED FTE

8250 Class/Unclass FTE Positions

Agency Number: 25000

Package Comparison Report - Detail 2023-25 Biennium

Cross Reference Number: 25000-001-00-00-00000 Package: Vacancy Factor and Non-ORPICS Personal Services

Administration / Education

Description	Governor's Budget (Y-01)	Leg. Adopted Budget (Z-01)	Column 2 Minus Column 1	% Change from Column 1 to Column 2
	Column 1	Column 2		
XPENDITURES				
PERSONAL SERVICES				
OTHER PAYROLL EXPENSES				
3221 Pension Obligation Bond				
3400 Other Funds Ltd	(2,871)	(2,871)	0	0.00%
3240 Unemployment Assessments				
3400 Other Funds Ltd	305	305	0	0.00%
3260 Mass Transit Tax				
3400 Other Funds Ltd	1,575	1,575	0	0.00%
OTHER PAYROLL EXPENSES				
3400 Other Funds Ltd	(991)	(991)	0	0.00%
TOTAL OTHER PAYROLL EXPENSES	(\$991)	(\$991)	\$0	0.00%
P.S. BUDGET ADJUSTMENTS				
3455 Vacancy Savings				
3400 Other Funds Ltd	(111,117)	(111,117)	0	0.00%
PERSONAL SERVICES				
3400 Other Funds Ltd	(112,108)	(112,108)	0	0.00%
TOTAL PERSONAL SERVICES	(\$112,108)	(\$112,108)	\$0	0.00%

Package Comparison Report - Detail 2023-25 Biennium Administration / Education

Cross Reference Number: 25000-001-00-00-00000

Agency Number: 25000

Package: Vacancy Factor and Non-ORPICS Personal Services

Description	Governor's Budget (Y-01)	Leg. Adopted Budget (Z-01)	Column 2 Minus Column 1	% Change from Column 1 to Column 2
	Column 1	Column 2		
3400 Other Funds Ltd	(112,108)	(112,108)	0	0.00%
TOTAL EXPENDITURES	(\$112,108)	(\$112,108)	\$0	0.00%
ENDING BALANCE				
3400 Other Funds Ltd	112,108	112,108	0	0.00%
TOTAL ENDING BALANCE	\$112,108	\$112,108	\$0	0.00%

Package Comparison Report - Detail 2023-25 Biennium

Administration / Education

Agency Number: 25000

Cross Reference Number: 25000-001-00-00-00000

Package: Phase-out Pgm & One-time Costs

ANA101A

Description	Governor's Budget (Y-01)	Leg. Adopted Budget (Z-01)	Column 2 Minus Column 1	% Change from Column 1 to Column 2
	Column 1	Column 2		
REVENUE CATEGORIES				
FEDERAL FUNDS REVENUE				
0995 Federal Funds				
6400 Federal Funds Ltd	(50,000)	(50,000)	0	0.00%
TRANSFERS IN				
1107 Tsfr From Administrative Svcs				
3400 Other Funds Ltd	(2,000,000)	(2,000,000)	0	0.00%
REVENUE CATEGORIES				
3400 Other Funds Ltd	(2,000,000)	(2,000,000)	0	0.00%
6400 Federal Funds Ltd	(50,000)	(50,000)	0	0.00%
TOTAL REVENUE CATEGORIES	(\$2,050,000)	(\$2,050,000)	\$0	0.00%
AVAILABLE REVENUES				
3400 Other Funds Ltd	(2,000,000)	(2,000,000)	0	0.00%
6400 Federal Funds Ltd	(50,000)	(50,000)	0	0.00%
TOTAL AVAILABLE REVENUES	(\$2,050,000)	(\$2,050,000)	\$0	0.00%
EXPENDITURES				
SERVICES & SUPPLIES				
4300 Professional Services				
3400 Other Funds Ltd	(1,000,000)	(1,000,000)	0	0.00%
09/14/23	Page	3 of 34	ANA101A - Pa	ackage Comparison Report - Det

Package Comparison Report - Detail 2023-25 Biennium Administration / Education Cross Reference Number: 25000-001-00-00-00000

Package: Phase-out Pgm & One-time Costs
Pkg Group: ESS Pkg Type: 020 Pkg Number: 022

Agency Number: 25000

Description	Governor's Budget (Y-01)	Leg. Adopted Budget (Z-01)	Column 2 Minus Column 1	% Change from Column 1 to Column 2
	Column 1	Column 2		
6400 Federal Funds Ltd	(50,000)	(50,000)	0	0.00%
All Funds	(1,050,000)	(1,050,000)	0	0.00%
SERVICES & SUPPLIES				
3400 Other Funds Ltd	(1,000,000)	(1,000,000)	0	0.00%
6400 Federal Funds Ltd	(50,000)	(50,000)	0	0.00%
TOTAL SERVICES & SUPPLIES	(\$1,050,000)	(\$1,050,000)	\$0	0.00%
EXPENDITURES				
3400 Other Funds Ltd	(1,000,000)	(1,000,000)	0	0.00%
6400 Federal Funds Ltd	(50,000)	(50,000)	0	0.00%
TOTAL EXPENDITURES	(\$1,050,000)	(\$1,050,000)	\$0	0.00%
ENDING BALANCE				
3400 Other Funds Ltd	(1,000,000)	(1,000,000)	0	0.00%
6400 Federal Funds Ltd	-	-	0	0.00%
TOTAL ENDING BALANCE	(\$1,000,000)	(\$1,000,000)	\$0	0.00%

Administration / Education

Package Comparison Report - Detail 2023-25 Biennium

Cross Reference Number: 25000-001-00-00-00000

Package: Standard Inflation

Agency Number: 25000

Description	Governor's Budget (Y-01)	Leg. Adopted Budget (Z-01)	Column 2 Minus Column 1	% Change from Column 1 to Column 2
	Column 1	Column 2		
EXPENDITURES				
SERVICES & SUPPLIES				
4100 Instate Travel				
3400 Other Funds Ltd	1,421	1,421	0	0.00%
4125 Out of State Travel				
3400 Other Funds Ltd	575	575	0	0.00%
6400 Federal Funds Ltd	261	261	0	0.00%
All Funds	836	836	0	0.00%
4150 Employee Training				
3400 Other Funds Ltd	1,162	1,162	0	0.00%
6400 Federal Funds Ltd	126	126	0	0.00%
All Funds	1,288	1,288	0	0.00%
4175 Office Expenses				
3400 Other Funds Ltd	10,577	10,577	0	0.00%
6400 Federal Funds Ltd	87	87	0	0.00%
All Funds	10,664	10,664	0	0.00%
4200 Telecommunications				
3400 Other Funds Ltd	3,296	3,296	0	0.00%
4225 State Gov. Service Charges				

Package Comparison Report - Detail 2023-25 Biennium

Administration / Education

Cross Reference Number: 25000-001-00-00-00000

Package: Standard Inflation

Agency Number: 25000

Description	Governor's Budget (Y-01)	Leg. Adopted Budget (Z-01)	Column 2 Minus Column 1	% Change from Column 1 to Column 2
	Column 1	Column 2		
3400 Other Funds Ltd	132,324	132,324	0	0.00%
4250 Data Processing				
3400 Other Funds Ltd	3,795	3,795	0	0.00%
4275 Publicity and Publications				
3400 Other Funds Ltd	6,042	6,042	0	0.00%
6400 Federal Funds Ltd	1,790	1,790	0	0.00%
All Funds	7,832	7,832	0	0.00%
4300 Professional Services				
3400 Other Funds Ltd	30,710	30,710	0	0.00%
6400 Federal Funds Ltd	2,751	2,751	0	0.00%
All Funds	33,461	33,461	0	0.00%
4315 IT Professional Services				
3400 Other Funds Ltd	1,052	1,052	0	0.00%
6400 Federal Funds Ltd	12,352	12,352	0	0.00%
All Funds	13,404	13,404	0	0.00%
4325 Attorney General				
3400 Other Funds Ltd	16,797	16,797	0	0.00%
4400 Dues and Subscriptions				
3400 Other Funds Ltd	381	381	0	0.00%

Package Comparison Report - Detail 2023-25 Biennium

Administration / Education

Cross Reference Number: 25000-001-00-00-00000

Package: Standard Inflation

Agency Number: 25000

Description	Governor's Budget (Y-01)	Leg. Adopted Budget (Z-01)	Column 2 Minus Column 1	% Change from Column 1 to Column 2
	Column 1	1 Column 2		
6400 Federal Funds Ltd	583	583	0	0.00%
All Funds	964	964	0	0.00%
4425 Facilities Rental and Taxes				
3400 Other Funds Ltd	24,478	24,478	0	0.00%
4650 Other Services and Supplies				
3400 Other Funds Ltd	12,835	12,835	0	0.00%
6400 Federal Funds Ltd	2,310	2,310	0	0.00%
All Funds	15,145	15,145	0	0.00%
4700 Expendable Prop 250 - 5000				
3400 Other Funds Ltd	169	169	0	0.00%
4715 IT Expendable Property				
3400 Other Funds Ltd	3,125	3,125	0	0.00%
SERVICES & SUPPLIES				
3400 Other Funds Ltd	248,739	248,739	0	0.00%
6400 Federal Funds Ltd	20,260	20,260	0	0.00%
TOTAL SERVICES & SUPPLIES	\$268,999	\$268,999	\$0	0.00%
SPECIAL PAYMENTS				
6020 Dist to Counties				
3400 Other Funds Ltd	378	378	0	0.00%

Package Comparison Report - Detail 2023-25 Biennium

Administration / Education

Cross Reference Number: 25000-001-00-00-00000

Package: Standard Inflation

Agency Number: 25000

Description	Governor's Budget (Y-01)	Leg. Adopted Budget (Z-01)	Column 2 Minus Column 1	% Change from Column 1 to Column 2
	Column 1	Column 2		
EXPENDITURES			•	'
3400 Other Funds Ltd	249,117	249,117	0	0.00%
6400 Federal Funds Ltd	20,260	20,260	0	0.00%
TOTAL EXPENDITURES	\$269,377	\$269,377	\$0	0.00%
ENDING BALANCE				
3400 Other Funds Ltd	(249,117)	(249,117)	0	0.00%
6400 Federal Funds Ltd	(20,260)	(20,260)	0	0.00%
TOTAL ENDING BALANCE	(\$269,377)	(\$269,377)	\$0	0.00%

Package Comparison Report - Detail 2023-25 Biennium

Administration / Education

Cross Reference Number: 25000-001-00-00-00000

Package: Statewide AG Adjustment

Agency Number: 25000

Pkg Group: POL Pkg Type: 090 Pkg Number: 092

Description	Governor's Budget (Y-01)	Leg. Adopted Budget (Z-01)	Column 2 Minus Column 1	% Change from Column 1 to Column 2
	Column 1	Column 2		
EXPENDITURES				•
SERVICES & SUPPLIES				
4325 Attorney General				
3400 Other Funds Ltd	(5,168)	-	5,168	100.00%
SERVICES & SUPPLIES				
3400 Other Funds Ltd	(5,168)	-	5,168	100.00%
TOTAL SERVICES & SUPPLIES	(\$5,168)	-	\$5,168	100.00%
EXPENDITURES				
3400 Other Funds Ltd	(5,168)	-	5,168	100.00%
TOTAL EXPENDITURES	(\$5,168)	-	\$5,168	100.00%
ENDING BALANCE				
3400 Other Funds Ltd	5,168	-	(5,168)	(100.00%)
TOTAL ENDING BALANCE	\$5,168	-	(\$5,168)	(100.00%)

Package Comparison Report - Detail 2023-25 Biennium Administration / Education Cross Reference Number: 25000-001-00-00-00000

Package: Statewide Adjustment DAS Chgs

Agency Number: 25000

Pkg Group: POL Pkg Type: 090 Pkg Number: 093

Description	Governor's Budget (Y-01)	Leg. Adopted Budget (Z-01)	Column 2 Minus Column 1	% Change from Column 1 to Column 2
	Column 1	Column 2		
EXPENDITURES	•			
SERVICES & SUPPLIES				
4225 State Gov. Service Charges				
3400 Other Funds Ltd	(33,816)	-	33,816	100.00%
4650 Other Services and Supplies				
3400 Other Funds Ltd	(26,511)	-	26,511	100.00%
SERVICES & SUPPLIES				
3400 Other Funds Ltd	(60,327)	-	60,327	100.00%
TOTAL SERVICES & SUPPLIES	(\$60,327)	-	\$60,327	100.00%
EXPENDITURES				
3400 Other Funds Ltd	(60,327)	-	60,327	100.00%
TOTAL EXPENDITURES	(\$60,327)	-	\$60,327	100.00%
ENDING BALANCE			-	-
3400 Other Funds Ltd	60,327	-	(60,327)	(100.00%)
TOTAL ENDING BALANCE	\$60,327	-	(\$60,327)	(100.00%)

Package Comparison Report - Detail 2023-25 Biennium

Administration / Education

Cross Reference Number: 25000-001-00-00-00000

Package: Boating Safety Advocate Program

Agency Number: 25000

Pkg Group: POL Pkg Type: POL Pkg Number: 100

Description	Governor's Budget (Y-01)	Leg. Adopted Budget (Z-01)	Column 2 Minus Column 1	% Change from Column 1 to Column 2
	Column 1	Column 2		
EXPENDITURES	•	•	•	•
PERSONAL SERVICES				
SALARIES & WAGES				
3110 Class/Unclass Sal. and Per Diem				
3400 Other Funds Ltd	66,012	66,012	0	0.00%
OTHER PAYROLL EXPENSES				
3210 Empl. Rel. Bd. Assessments				
3400 Other Funds Ltd	27	27	0	0.00%
3220 Public Employees Retire Cont				
3400 Other Funds Ltd	11,830	11,830	0	0.00%
3230 Social Security Taxes				
3400 Other Funds Ltd	5,050	5,050	0	0.00%
3241 Paid Family Medical Leave Insurance				
3400 Other Funds Ltd	264	264	0	0.00%
3250 Workers Comp. Assess. (WCD)				
3400 Other Funds Ltd	23	23	0	0.00%
3270 Flexible Benefits				
3400 Other Funds Ltd	19,800	19,800	0	0.00%
OTHER PAYROLL EXPENSES				

ANA101A

Package Comparison Report - Detail 2023-25 Biennium Administration / Education

Cross Reference Number: 25000-001-00-00-00000

Package: Boating Safety Advocate Program

Agency Number: 25000

Pkg Group: POL Pkg Type: POL Pkg Number: 100

Description	Governor's Budget (Y-01)	Leg. Adopted Budget (Z-01)	Column 2 Minus Column 1	% Change from Column 1 to Column 2
	Column 1	Column 2		
3400 Other Funds Ltd	36,994	36,994	0	0.00%
TOTAL OTHER PAYROLL EXPENSES	\$36,994	\$36,994	\$0	0.00%
PERSONAL SERVICES				
3400 Other Funds Ltd	103,006	103,006	0	0.00%
TOTAL PERSONAL SERVICES	\$103,006	\$103,006	\$0	0.00%
EXPENDITURES				
3400 Other Funds Ltd	103,006	103,006	0	0.00%
TOTAL EXPENDITURES	\$103,006	\$103,006	\$0	0.00%
ENDING BALANCE				
3400 Other Funds Ltd	(103,006)	(103,006)	0	0.00%
TOTAL ENDING BALANCE	(\$103,006)	(\$103,006)	\$0	0.00%
AUTHORIZED FTE				
8250 Class/Unclass FTE Positions	0.50	0.50	0.00	0.00%

Package Comparison Report - Detail 2023-25 Biennium Administration / Education

Cross Reference Number: 25000-001-00-00-00000

Package: ARPA CSFRF Limitation Request

Agency Number: 25000

Pkg Group: POL Pkg Type: POL Pkg Number: 102

Description	Governor's Budget (Y-01)	Leg. Adopted Budget (Z-01)	Column 2 Minus Column 1	% Change from Column 1 to Column 2
	Column 1	Column 2		
EXPENDITURES				·
SERVICES & SUPPLIES				
4650 Other Services and Supplies				
3400 Other Funds Ltd	750,000	750,000	0	0.00%
SERVICES & SUPPLIES				
3400 Other Funds Ltd	750,000	750,000	0	0.00%
TOTAL SERVICES & SUPPLIES	\$750,000	\$750,000	\$0	0.00%
EXPENDITURES				
3400 Other Funds Ltd	750,000	750,000	0	0.00%
TOTAL EXPENDITURES	\$750,000	\$750,000	\$0	0.00%
ENDING BALANCE				
3400 Other Funds Ltd	(750,000)	(750,000)	0	0.00%
TOTAL ENDING BALANCE	(\$750,000)	(\$750,000)	\$0	0.00%

Package Comparison Report - Detail 2023-25 Biennium

Administration / Education

Cross Reference Number: 25000-001-00-00-00000

Package: Statewide Adjustments

Agency Number: 25000

Pkg Group: POL Pkg Type: LFO Pkg Number: 810

Description	Governor's Budget (Y-01)	Leg. Adopted Budget (Z-01)	Column 2 Minus Column 1	% Change from Column 1 to Column 2
	Column 1	Column 2		
EXPENDITURES				
SERVICES & SUPPLIES				
4225 State Gov. Service Charges				
3400 Other Funds Ltd	-	(19,897)	(19,897)	100.00%
4325 Attorney General				
3400 Other Funds Ltd	-	(6,823)	(6,823)	100.00%
4650 Other Services and Supplies				
3400 Other Funds Ltd	-	(24,614)	(24,614)	100.00%
SERVICES & SUPPLIES				
3400 Other Funds Ltd	-	(51,334)	(51,334)	100.00%
TOTAL SERVICES & SUPPLIES	-	(\$51,334)	(\$51,334)	100.00%
EXPENDITURES				
3400 Other Funds Ltd	-	(51,334)	(51,334)	100.00%
TOTAL EXPENDITURES	-	(\$51,334)	(\$51,334)	100.00%
ENDING BALANCE				
3400 Other Funds Ltd	-	51,334	51,334	100.00%
TOTAL ENDING BALANCE	-	\$51,334	\$51,334	100.00%

Agency Number: 25000

ANA101A - Package Comparison Report - Detail

ANA101A

Package Comparison Report - Detail 2023-25 Biennium

Cross Reference Number: 25000-002-00-00-00000 Package: Vacancy Factor and Non-ORPICS Personal Services

Law Enforcement Program

Pkg Group: ESS Pkg Type: 010 Pkg Number: 010

Description	Governor's Budget (Y-01)	Leg. Adopted Budget (Z-01)	Column 2 Minus Column 1	% Change from Column 1 to Column 2
	Column 1	Column 2		
EXPENDITURES	•	•		•
PERSONAL SERVICES				
SALARIES & WAGES				
3160 Temporary Appointments				
6400 Federal Funds Ltd	1,722	1,722	0	0.00%
SALARIES & WAGES				
6400 Federal Funds Ltd	1,722	1,722	0	0.00%
TOTAL SALARIES & WAGES	\$1,722	\$1,722	\$0	0.00%
OTHER PAYROLL EXPENSES				
3221 Pension Obligation Bond				
3400 Other Funds Ltd	(4,621)	(4,621)	0	0.00%
3230 Social Security Taxes				
6400 Federal Funds Ltd	132	132	0	0.00%
3240 Unemployment Assessments				
3400 Other Funds Ltd	12	12	0	0.00%
3260 Mass Transit Tax				
3400 Other Funds Ltd	(32)	(32)	0	0.00%
OTHER PAYROLL EXPENSES				
3400 Other Funds Ltd	(4,641)	(4,641)	0	0.00%

Page 15 of 34

09/14/23

Package Comparison Report - Detail 2023-25 Biennium

Law Enforcement Program

Agency Number: 25000

Cross Reference Number: 25000-002-00-00000

Package: Vacancy Factor and Non-ORPICS Personal Services

Description	Governor's Budget (Y-01)	Leg. Adopted Budget (Z-01)	Column 2 Minus Column 1	% Change from Column 1 to Column 2
	Column 1	Column 2		
6400 Federal Funds Ltd	132	132	0	0.00%
TOTAL OTHER PAYROLL EXPENSES	(\$4,509)	(\$4,509)	\$0	0.00%
P.S. BUDGET ADJUSTMENTS				
3455 Vacancy Savings				
3400 Other Funds Ltd	(57,242)	(57,242)	0	0.00%
PERSONAL SERVICES				
3400 Other Funds Ltd	(61,883)	(61,883)	0	0.00%
6400 Federal Funds Ltd	1,854	1,854	0	0.00%
TOTAL PERSONAL SERVICES	(\$60,029)	(\$60,029)	\$0	0.00%
EXPENDITURES				
3400 Other Funds Ltd	(61,883)	(61,883)	0	0.00%
6400 Federal Funds Ltd	1,854	1,854	0	0.00%
TOTAL EXPENDITURES	(\$60,029)	(\$60,029)	\$0	0.00%
ENDING BALANCE				
3400 Other Funds Ltd	61,883	61,883	0	0.00%
6400 Federal Funds Ltd	(1,854)	(1,854)	0	0.00%
TOTAL ENDING BALANCE	\$60,029	\$60,029	\$0	0.00%

Package Comparison Report - Detail 2023-25 Biennium

Law Enforcement Program

Cross Reference Number: 25000-002-00-00-00000

Package: Standard Inflation

Agency Number: 25000

Description	Governor's Budget (Y-01)	Leg. Adopted Budget (Z-01)	Column 2 Minus Column 1	% Change from Column 1 to Column 2
	Column 1	Column 2		
EXPENDITURES	,	•		•
SERVICES & SUPPLIES				
4100 Instate Travel				
3400 Other Funds Ltd	6,131	6,131	0	0.00%
4125 Out of State Travel				
3400 Other Funds Ltd	136	136	0	0.00%
4150 Employee Training				
3400 Other Funds Ltd	895	895	0	0.00%
4175 Office Expenses				
3400 Other Funds Ltd	568	568	0	0.00%
4200 Telecommunications				
3400 Other Funds Ltd	452	452	0	0.00%
4275 Publicity and Publications				
3400 Other Funds Ltd	2,228	2,228	0	0.00%
4300 Professional Services				
3400 Other Funds Ltd	4,037	4,037	0	0.00%
4315 IT Professional Services				
3400 Other Funds Ltd	1,001	1,001	0	0.00%
4400 Dues and Subscriptions				

Package Comparison Report - Detail 2023-25 Biennium

Law Enforcement Program

Cross Reference Number: 25000-002-00-00-00000

Package: Standard Inflation

Agency Number: 25000

Description	Governor's Budget (Y-01)	Leg. Adopted Budget (Z-01)	Column 2 Minus Column 1	% Change from Column 1 to Column 2
	Column 1	Column 2		
3400 Other Funds Ltd	121	121	0	0.00%
4650 Other Services and Supplies				
3400 Other Funds Ltd	7,993	7,993	0	0.00%
SERVICES & SUPPLIES				
3400 Other Funds Ltd	23,562	23,562	0	0.00%
TOTAL SERVICES & SUPPLIES	\$23,562	\$23,562	\$0	0.00%
SPECIAL PAYMENTS				
6020 Dist to Counties				
3400 Other Funds Ltd	345,057	345,057	0	0.00%
6400 Federal Funds Ltd	148,724	148,724	0	0.00%
All Funds	493,781	493,781	0	0.00%
EXPENDITURES				
3400 Other Funds Ltd	368,619	368,619	0	0.00%
6400 Federal Funds Ltd	148,724	148,724	0	0.00%
TOTAL EXPENDITURES	\$517,343	\$517,343	\$0	0.00%
ENDING BALANCE				
3400 Other Funds Ltd	(368,619)	(368,619)	0	0.00%
6400 Federal Funds Ltd	(148,724)	(148,724)	0	0.00%
TOTAL ENDING BALANCE	(\$517,343)	(\$517,343)	\$0	0.00%

Package Comparison Report - Detail 2023-25 Biennium

Law Enforcement Program

Cross Reference Number: 25000-002-00-00-00000

Agency Number: 25000

Package: Boating Safety Advocate Program

Pkg Group: POL Pkg Type: POL Pkg Number: 100

Description	Governor's Budget (Y-01)	Leg. Adopted Budget (Z-01)	Column 2 Minus Column 1	% Change from Column 1 to Column 2
	Column 1	Column 2		
EXPENDITURES				
PERSONAL SERVICES				
SALARIES & WAGES				
3110 Class/Unclass Sal. and Per Diem				
3400 Other Funds Ltd	192,780	192,780	0	0.00%
SALARIES & WAGES				
3400 Other Funds Ltd	192,780	192,780	0	0.00%
TOTAL SALARIES & WAGES	\$192,780	\$192,780	\$0	0.00%
OTHER PAYROLL EXPENSES				
3210 Empl. Rel. Bd. Assessments				
3400 Other Funds Ltd	130	130	0	0.00%
3220 Public Employees Retire Cont				
3400 Other Funds Ltd	34,545	34,545	0	0.00%
3230 Social Security Taxes				
3400 Other Funds Ltd	14,750	14,750	0	0.00%
3241 Paid Family Medical Leave Insurance				
3400 Other Funds Ltd	770	770	0	0.00%
3250 Workers Comp. Assess. (WCD)				
3400 Other Funds Ltd	115	115	0	0.00%

Agency Number: 25000

ANA101A

Package Comparison Report - Detail 2023-25 Biennium

Cross Reference Number: 25000-002-00-00-00000
Package: Boating Safety Advocate Program

Law Enforcement Program

Pkg Group: POL Pkg Type: POL Pkg Number: 100

Description	Governor's Budget (Y-01)	Leg. Adopted Budget (Z-01)	Column 2 Minus Column 1	% Change from Column 1 to Column 2
	Column 1	Column 2		
3270 Flexible Benefits				•
3400 Other Funds Ltd	99,000	99,000	0	0.00%
OTHER PAYROLL EXPENSES				
3400 Other Funds Ltd	149,310	149,310	0	0.00%
TOTAL OTHER PAYROLL EXPENSES	\$149,310	\$149,310	\$0	0.00%
PERSONAL SERVICES				
3400 Other Funds Ltd	342,090	342,090	0	0.00%
TOTAL PERSONAL SERVICES	\$342,090	\$342,090	\$0	0.00%
SPECIAL PAYMENTS				
6020 Dist to Counties				
3400 Other Funds Ltd	(171,045)	(171,045)	0	0.00%
EXPENDITURES				
3400 Other Funds Ltd	171,045	171,045	0	0.00%
TOTAL EXPENDITURES	\$171,045	\$171,045	\$0	0.00%
ENDING BALANCE				
3400 Other Funds Ltd	(171,045)	(171,045)	0	0.00%
TOTAL ENDING BALANCE	(\$171,045)	(\$171,045)	\$0	0.00%
AUTHORIZED POSITIONS				
8150 Class/Unclass Positions	5	5	0	0.00%
09/14/23	Page	20 of 34	ANA101A - Pa	ackage Comparison Report - Detai

Package Comparison Report - Detail 2023-25 Biennium

Law Enforcement Program

Cross Reference Number: 25000-002-00-00-00000

Package: Boating Safety Advocate Program

Agency Number: 25000

Pkg Group: POL Pkg Type: POL Pkg Number: 100

Description	Governor's Budget (Y-01)	Leg. Adopted Budget (Z-01)	Column 2 Minus Column 1	% Change from Column 1 to Column 2
	Column 1	Column 2		
AUTHORIZED FTE				,

8250 Class/Unclass FTE Positions

2.50

2.50

0.00

0.00%

Package Comparison Report - Detail 2023-25 Biennium

Facility Programs

Cross Reference Number: 25000-003-00-00-00000

Agency Number: 25000

Package: Vacancy Factor and Non-ORPICS Personal Services

Description	Governor's Budget (Y-01)	Leg. Adopted Budget (Z-01)	Column 2 Minus Column 1	% Change from Column 1 to Column 2
	Column 1	Column 2		
EXPENDITURES				
PERSONAL SERVICES				
OTHER PAYROLL EXPENSES				
3221 Pension Obligation Bond				
3400 Other Funds Ltd	(6,006)	(6,006)	0	0.00%
6400 Federal Funds Ltd	(1,075)	(1,075)	0	0.00%
All Funds	(7,081)	(7,081)	0	0.00%
3240 Unemployment Assessments				
3400 Other Funds Ltd	113	113	0	0.00%
3260 Mass Transit Tax				
3400 Other Funds Ltd	127	127	0	0.00%
OTHER PAYROLL EXPENSES				
3400 Other Funds Ltd	(5,766)	(5,766)	0	0.00%
6400 Federal Funds Ltd	(1,075)	(1,075)	0	0.00%
TOTAL OTHER PAYROLL EXPENSES	(\$6,841)	(\$6,841)	\$0	0.00%
EXPENDITURES				
3400 Other Funds Ltd	(5,766)	(5,766)	0	0.00%
6400 Federal Funds Ltd	(1,075)	(1,075)	0	0.00%
TOTAL EXPENDITURES	(\$6,841)	(\$6,841)	\$0	0.00%

Agency Number: 25000 Package Comparison Report - Detail Cross Reference Number: 25000-003-00-00-00000

2023-25 Biennium Package: Vacancy Factor and Non-ORPICS Personal Services Pkg Group: ESS Pkg Type: 010 Pkg Number: 010 **Facility Programs**

Description	Governor's Budget (Y-01)	Leg. Adopted Budget (Z-01)	Column 2 Minus Column 1	% Change from Column 1 to Column 2
	Column 1	Column 2		
ENDING BALANCE				•
3400 Other Funds Ltd	5,766	5,766	0	0.00%
6400 Federal Funds Ltd	1,075	1,075	0	0.00%
TOTAL ENDING BALANCE	\$6,841	\$6,841	\$0	0.00%

Package Comparison Report - Detail 2023-25 Biennium

Cross Reference Number: 25000-003-00-00-00000

Package: Phase-in

Agency Number: 25000

Facility Programs Pkg Group: ESS Pkg Type: 020 Pkg Number: 021

Description	Governor's Budget (Y-01)	Leg. Adopted Budget (Z-01)	Column 2 Minus	% Change from
		, ,	Column 1	Column 1 to Column 2
	Column 1	Column 2		
EXPENDITURES	•			
SPECIAL PAYMENTS				
6015 Dist to Cities				
6400 Federal Funds Ltd	12,200	12,200	0	0.00%
6020 Dist to Counties				
6400 Federal Funds Ltd	157,450	157,450	0	0.00%
6025 Dist to Other Gov Unit				
6400 Federal Funds Ltd	30,350	30,350	0	0.00%
SPECIAL PAYMENTS				
6400 Federal Funds Ltd	200,000	200,000	0	0.00%
TOTAL SPECIAL PAYMENTS	\$200,000	\$200,000	\$0	0.00%
EXPENDITURES				
6400 Federal Funds Ltd	200,000	200,000	0	0.00%
TOTAL EXPENDITURES	\$200,000	\$200,000	\$0	0.00%
ENDING BALANCE				
6400 Federal Funds Ltd	(200,000)	(200,000)	0	0.00%
TOTAL ENDING BALANCE	(\$200,000)	(\$200,000)	\$0	0.00%

Facility Programs

Package Comparison Report - Detail 2023-25 Biennium

Cross Reference Number: 25000-003-00-00-00000

Package: Standard Inflation

Agency Number: 25000

Description	Governor's Budget (Y-01)	Leg. Adopted Budget (Z-01)	Column 2 Minus Column 1	% Change from Column 1 to Column 2
	Column 1	Column 2		
PENDITURES		•		•
ERVICES & SUPPLIES				
4100 Instate Travel				
3400 Other Funds Ltd	420	420	0	0.00%
6400 Federal Funds Ltd	95	95	0	0.00%
All Funds	515	515	0	0.00%
4125 Out of State Travel				
3400 Other Funds Ltd	316	316	0	0.00%
6400 Federal Funds Ltd	69	69	0	0.00%
All Funds	385	385	0	0.00%
4150 Employee Training				
3400 Other Funds Ltd	663	663	0	0.00%
6400 Federal Funds Ltd	109	109	0	0.00%
All Funds	772	772	0	0.00%
4175 Office Expenses				
3400 Other Funds Ltd	441	441	0	0.00%
6400 Federal Funds Ltd	217	217	0	0.00%
All Funds	658	658	0	0.00%
4200 Telecommunications				

Facility Programs

Package Comparison Report - Detail 2023-25 Biennium

Cross Reference Number: 25000-003-00-00-00000

Package: Standard Inflation

Agency Number: 25000

Description	Governor's Budget (Y-01)	Leg. Adopted Budget (Z-01)	Column 2 Minus Column 1	% Change from Column 1 to Column 2
	Column 1	Column 2		
3400 Other Funds Ltd	476	476	0	0.00%
6400 Federal Funds Ltd	25	25	0	0.00%
All Funds	501	501	0	0.00%
4250 Data Processing				
3400 Other Funds Ltd	391	391	0	0.00%
4275 Publicity and Publications				
3400 Other Funds Ltd	133	133	0	0.00%
6400 Federal Funds Ltd	64	64	0	0.00%
All Funds	197	197	0	0.00%
4315 IT Professional Services				
3400 Other Funds Ltd	290	290	0	0.00%
4400 Dues and Subscriptions				
3400 Other Funds Ltd	125	125	0	0.00%
4650 Other Services and Supplies				
3400 Other Funds Ltd	1,084	1,084	0	0.00%
6400 Federal Funds Ltd	355	355	0	0.00%
All Funds	1,439	1,439	0	0.00%
4715 IT Expendable Property				
3400 Other Funds Ltd	1,019	1,019	0	0.00%

Agency Number: 25000 Cross Reference Number: 25000-003-00-00-00000

Package: Standard Inflation Pkg Group: ESS Pkg Type: 030 Pkg Number: 031

Package Comparison Report - Detail **2023-25 Biennium Facility Programs**

Description	Governor's Budget (Y-01)	Leg. Adopted Budget (Z-01)	Column 2 Minus Column 1	% Change from Column 1 to Column 2
	Column 1	Column 2		
6400 Federal Funds Ltd	165	165	0	0.00%
All Funds	1,184	1,184	0	0.00%
SERVICES & SUPPLIES				
3400 Other Funds Ltd	5,358	5,358	0	0.00%
6400 Federal Funds Ltd	1,099	1,099	0	0.00%
TOTAL SERVICES & SUPPLIES	\$6,457	\$6,457	\$0	0.00%
SPECIAL PAYMENTS				
6015 Dist to Cities				
3400 Other Funds Ltd	85,744	85,744	0	0.00%
6400 Federal Funds Ltd	4,455	4,455	0	0.00%
All Funds	90,199	90,199	0	0.00%
6020 Dist to Counties				
3400 Other Funds Ltd	121,577	121,577	0	0.00%
6400 Federal Funds Ltd	57,556	57,556	0	0.00%
All Funds	179,133	179,133	0	0.00%
6025 Dist to Other Gov Unit				
3400 Other Funds Ltd	62,411	62,411	0	0.00%
6400 Federal Funds Ltd	11,098	11,098	0	0.00%
All Funds	73,509	73,509	0	0.00%

Package Comparison Report - Detail 2023-25 Biennium Facility Programs Cross Reference Number: 25000-003-00-00-00000

Package: Standard Inflation

Agency Number: 25000

Description	Governor's Budget (Y-01)	Leg. Adopted Budget (Z-01)	Column 2 Minus Column 1	% Change from Column 1 to Column 2
	Column 1	Column 2		
SPECIAL PAYMENTS	,			'
3400 Other Funds Ltd	269,732	269,732	0	0.00%
6400 Federal Funds Ltd	73,109	73,109	0	0.00%
TOTAL SPECIAL PAYMENTS	\$342,841	\$342,841	\$0	0.00%
EXPENDITURES				
3400 Other Funds Ltd	275,090	275,090	0	0.00%
6400 Federal Funds Ltd	74,208	74,208	0	0.00%
TOTAL EXPENDITURES	\$349,298	\$349,298	\$0	0.00%
ENDING BALANCE				
3400 Other Funds Ltd	(275,090)	(275,090)	0	0.00%
6400 Federal Funds Ltd	(74,208)	(74,208)	0	0.00%
TOTAL ENDING BALANCE	(\$349,298)	(\$349,298)	\$0	0.00%

Agency Number: 25000

Cross Reference Number: 25000-004-00-00-00000

Package Comparison Report - Detail 2023-25 Biennium

Package: Vacancy Factor and Non-ORPICS Personal Services

Aquatic and Invasive Species

Description	Governor's Budget (Y-01)	Leg. Adopted Budget (Z-01)	Column 2 Minus Column 1	% Change from Column 1 to Column 2
	Column 1	Column 2		
EXPENDITURES			•	,
PERSONAL SERVICES				
OTHER PAYROLL EXPENSES				
3221 Pension Obligation Bond				
3400 Other Funds Ltd	(41)	(41)	0	0.00%
3260 Mass Transit Tax				
3400 Other Funds Ltd	110	110	0	0.00%
OTHER PAYROLL EXPENSES				
3400 Other Funds Ltd	69	69	0	0.00%
TOTAL OTHER PAYROLL EXPENSES	\$69	\$69	\$0	0.00%
EXPENDITURES				
3400 Other Funds Ltd	69	69	0	0.00%
TOTAL EXPENDITURES	\$69	\$69	\$0	0.00%
ENDING BALANCE				
3400 Other Funds Ltd	(69)	(69)	0	0.00%
TOTAL ENDING BALANCE	(\$69)	(\$69)	\$0	0.00%

Package Comparison Report - Detail 2023-25 Biennium

Aquatic and Invasive Species

Agency Number: 25000

Cross Reference Number: 25000-004-00-00-00000

Package: Phase-out Pgm & One-time Costs

ANA101A

Description	Governor's Budget (Y-01)	Leg. Adopted Budget (Z-01)	Column 2 Minus Column 1	% Change from Column 1 to Column 2
	Column 1	Column 2		
REVENUE CATEGORIES		·		
FEDERAL FUNDS REVENUE				
0995 Federal Funds				
6400 Federal Funds Ltd	(62,580)	(62,580)	0	0.00%
AVAILABLE REVENUES				
6400 Federal Funds Ltd	(62,580)	(62,580)	0	0.00%
TOTAL AVAILABLE REVENUES	(\$62,580)	(\$62,580)	\$0	0.00%
EXPENDITURES				
SPECIAL PAYMENTS				
6020 Dist to Counties				
6400 Federal Funds Ltd	(62,580)	(62,580)	0	0.00%
SPECIAL PAYMENTS				
6400 Federal Funds Ltd	(62,580)	(62,580)	0	0.00%
TOTAL SPECIAL PAYMENTS	(\$62,580)	(\$62,580)	\$0	0.00%
EXPENDITURES				
6400 Federal Funds Ltd	(62,580)	(62,580)	0	0.00%
TOTAL EXPENDITURES	(\$62,580)	(\$62,580)	\$0	0.00%
ENDING BALANCE				
6400 Federal Funds Ltd	-	-	0	0.00%
09/14/23	Page	30 of 34	ANA101A - Pa	ackage Comparison Report - Det

Package Comparison Report - Detail 2023-25 Biennium

Cross Reference Number: 25000-004-00-00-00000

Package: Phase-out Pgm & One-time Costs

Agency Number: 25000

Aquatic and Invasive Species Pkg Group: ESS Pkg Type: 020 Pkg Number: 022

Description	Governor's Budget (Y-01)	Leg. Adopted Budget (Z-01)	Column 2 Minus Column 1	% Change from Column 1 to Column 2
	Column 1	Column 2		
TOTAL ENDING BALANCE	-	-	\$0	0.00%

Package Comparison Report - Detail 2023-25 Biennium

Cross Reference Number: 25000-004-00-00-00000

Package: Standard Inflation

Agency Number: 25000

Aquatic and Invasive Species

Description	Governor's Budget (Y-01)	Leg. Adopted Budget (Z-01)	Column 2 Minus Column 1	% Change from Column 1 to Column 2
	Column 1	Column 2		
XPENDITURES				,
SERVICES & SUPPLIES				
4100 Instate Travel				
3400 Other Funds Ltd	94	94	0	0.00%
4125 Out of State Travel				
3400 Other Funds Ltd	174	174	0	0.00%
4150 Employee Training				
3400 Other Funds Ltd	25	25	0	0.00%
4175 Office Expenses				
3400 Other Funds Ltd	237	237	0	0.00%
4200 Telecommunications				
3400 Other Funds Ltd	87	87	0	0.00%
4250 Data Processing				
3400 Other Funds Ltd	193	193	0	0.00%
4275 Publicity and Publications				
3400 Other Funds Ltd	478	478	0	0.00%
4315 IT Professional Services				
3400 Other Funds Ltd	4,943	4,943	0	0.00%
4650 Other Services and Supplies				
2// 4/02		00 (04		

Package Comparison Report - Detail 2023-25 Biennium

Aquatic and Invasive Species

Cross Reference Number: 25000-004-00-00-00000

Package: Standard Inflation

Agency Number: 25000

Pkg Group: ESS Pkg Type: 030 Pkg Number: 031

Description	Governor's Budget (Y-01)	Leg. Adopted Budget (Z-01)	Column 2 Minus Column 1	% Change from Column 1 to Column 2
	Column 1	Column 2		
3400 Other Funds Ltd	765	765	0	0.00%
4715 IT Expendable Property				
3400 Other Funds Ltd	42	42	0	0.00%
SERVICES & SUPPLIES				
3400 Other Funds Ltd	7,038	7,038	0	0.00%
TOTAL SERVICES & SUPPLIES	\$7,038	\$7,038	\$0	0.00%
SPECIAL PAYMENTS				
6020 Dist to Counties				
3400 Other Funds Ltd	7,494	7,494	0	0.00%
6025 Dist to Other Gov Unit				
3400 Other Funds Ltd	3,041	3,041	0	0.00%
SPECIAL PAYMENTS				
3400 Other Funds Ltd	10,535	10,535	0	0.00%
TOTAL SPECIAL PAYMENTS	\$10,535	\$10,535	\$0	0.00%
EXPENDITURES				
3400 Other Funds Ltd	17,573	17,573	0	0.00%
TOTAL EXPENDITURES	\$17,573	\$17,573	\$0	0.00%
ENDING BALANCE				
3400 Other Funds Ltd	(17,573)	(17,573)	0	0.00%
00/44/22	Page	22 of 24	ANA101A Pa	akaga Camparisan Banart Dat

ANA101A

Package Comparison Report - Detail 2023-25 Biennium

Cross Reference Number: 25000-004-00-00-00000

Package: Standard Inflation

Agency Number: 25000

Aquatic and Invasive Species

Description	Governor's Budget (Y-01)	Leg. Adopted Budget (Z-01)	Column 2 Minus Column 1	% Change from Column 1 to Column 2
	Column 1	Column 2		
TOTAL ENDING BALANCE	(\$17,573)	(\$17,573)	\$0	0.00%

2023-25 Biennium

Cross Reference Number: 25000-000-00-00-00000

Budget Preparation

Legislatively Adopted Budget

Position			Sal Pos		Pos					SAL/			S			
Number	Classification	Classification Name	Rng Ty	уре	Cnt	FTE	Mos	Step	Rate	OPE	GF	LF		OF	FF	AF
Total Sala	ry											-	-	6,314,837	135,079	6,449,916
Total OPE												-	-	3,296,459	67,422	3,363,881
Total Pers	onal Services				45	42.50						-	-	9,611,296	202,501	9,813,797

Cross Reference Number: 25000-001-01-00-00000 Legislatively Adopted Budget

Position			Sal	Pos	Pos					SAL/			Salary/OPE		
Number	Classification	Classification Name		Туре	Cnt	FTE	Mos	Step	Rate	OPE	GF	LF	OF	FF	AF
0002001	MEAH Z7587 HF	AGENCY HEAD 7	37X	PF	1	1.00	24	10	13862	SAL	_	-	332,688	_	332,688
										OPE	_	-	123,432	-	123,432
0002004	MMS X7085 AP	BUSINESS OPERATIONS MANAGER 1	31X	PF	1	1.00	24	10	9718	SAL	-	-	233,232	-	233,232
										OPE	-	-	100,269	-	100,269
0002005	MENN Z0830 AF	EXECUTIVE ASSISTANT	25	PF	1	1.00	24	8	6930	SAL	-	-	166,320	-	166,320
										OPE	-	-	82,892	-	82,892
0002006	UA C0324 AP	PUBLIC SERVICE REPRESENTATIVE 4	20	PF	1	1.00	24	10	5501	SAL	-	-	132,024	-	132,024
										OPE	-	-	73,986	-	73,986
0002012	UA C0103 AP	OFFICE SPECIALIST 1	13	PF	1	1.00	24	6	3331	SAL	-	-	79,944	-	79,944
										OPE	-	-	60,461	-	60,461
0002013	MMS X7435 AP	LICENSING AND PERMITTING MANAGER	31X	PF	1	1.00	24	3	6930	SAL	-	-	166,320	-	166,320
										OPE	-	-	82,892	-	82,892
0002017	UA C0324 AP	PUBLIC SERVICE REPRESENTATIVE 4	20	PF	1	1.00	24	10	5501		-	-	132,024	-	132,024
										OPE	-	-	73,986	-	73,986
0002019	MMS X7145 AP	COMPLIANCE AND REGULATORY MANA	31X	PF	0	0.30	7.2	4	7274		-	-	52,373	-	52,373
										OPE	-	-	20,00	-	26,834
0002020	UA C0107 AP	ADMINISTRATIVE SPECIALIST 1	17	PF	1	0.50	12	10	4770		-	-	01,210	-	57,240
										OPE	-	-	0 1,7 1 1	-	34,714
0002026	UA C0108 AP	ADMINISTRATIVE SPECIALIST 2	20	PF	1	1.00	24	10	5367		-	-	0,000	-	128,808
										OPE	-	-	10,100	-	73,150
0002032	UA C0324 AP	PUBLIC SERVICE REPRESENTATIVE 4	20	PF	1	1.00	24	10	5501		-	-	132,024	-	132,024
										OPE	-	-	73,986	-	73,986
0002033	UA C0324 AP	PUBLIC SERVICE REPRESENTATIVE 4	20	PF	1	1.00	24	5	4353		-	-	101,112	-	104,472
										OPE	-	-	00,000	-	66,830
0002034	UA C0322 AP	PUBLIC SERVICE REPRESENTATIVE 2	13	PF	1	1.00	24	10	3962		-	-	00,000	-	95,088
										OPE	-	-	64,393	-	64,393
0002037	UA C0865 AP	PUBLIC AFFAIRS SPECIALIST 2	29	PF	1	1.00	24	10	8443		-	-	202,632	-	202,632
	00.407.45		0=	5-	_		o .		 00	OPE	-	-	02,020	-	92,323
0002041	UA C0437 AP	PROCUREMENT & CONTRACT SPECIAL	27	PF	1	1.00	24	4	5768		-	-	100,402	-	138,432
0000050	114 00004 45	DUDU LO OEDI (IOE DEDESENTATI III III	00	DE			0.4	40	FF0.4	OPE	-	-	75,650	-	75,650
0002053	UA C0324 AP	PUBLIC SERVICE REPRESENTATIVE 4	20	PF	1	1.00	24	10	5501	SAL	-	-	132,024	-	132,024

09/14/23 7:32 AM Page 2 of 7 PIC100 - Position Budget Report PIC100

Cross Reference Number: 25000-001-01-00-00000 Legislatively Adopted Budget

Position			Sal	Pos	Pos					SAL/			Salary/OPE		
Number	Classification	Classification Name		Туре	Cnt	FTE	Mos	Step	Rate	OPE	GF	LF	OF	FF	AF
										OPE	-		- 73,986	-	73,986
0002054	UA C0322 AP	PUBLIC SERVICE REPRESENTATIVE 2	13	PF	1	1.00	24	10	3962	SAL	-		- 95,088	-	95,088
										OPE	-		- 64,393	-	64,393
0002060	UA C1244 AP	FISCAL ANALYST 2	27	PF	1	1.00	24	2	5253	SAL	-		- 126,072	-	126,072
										OPE	-		72,440	-	72,440
0002061	UA C0212 AP	ACCOUNTING TECHNICIAN	19	PF	1	1.00	24	3	3784	SAL	-		- 90,816	-	90,816
										OPE	-		- 63,283	-	63,283
0002069	UA C0862 AP	PROGRAM ANALYST 3	29	PF	1	1.00	24	10	8443	SAL	-		- 202,632	-	202,632
										OPE	-		- 92,323	-	92,323
0002074	MMS X7625 AP	Manager 1	31X	PF	1	0.90	21.6	9	9264	SAL	-		- 200,102	-	200,102
										OPE	-		- 88,356	-	88,356
0002075	UA C0862 AP	PROGRAM ANALYST 3	29	PF	1	1.00	24	6	6977	SAL	-	•	- 167,448	-	167,448
										OPE	-		- 83,186	-	83,186
0002080	UA C0212 AP	ACCOUNTING TECHNICIAN	19	PF	1	0.65	15.6	10	5253	SAL	-		01,011	-	81,947
										OPE	-		11,110	-	47,748
0002081	UA C0862 AP	PROGRAM ANALYST 3	29	PF	0	0.25	6	10	8443	SAL	-		00,000	-	50,658
										OPE	-	•	- 23,080	-	23,080
0002082	UA C1485 IP	INFORMATION SYSTEMS SPECIALIST 5	28	PF	1	1.00	24	10	8031	SAL	-	•	- 192,744	-	192,744
										OPE	-		- 89,755	-	89,755
0002083	UA C0861 AP	PROGRAM ANALYST 2	27	PF	1	1.00	24	3	5501	SAL	-		- 132,024	-	132,024
0504004	D.\/7500.45		•	-			•	•	•	OPE	-		70,000	-	73,986
2501001	B Y7500 AE	BOARD AND COMMISSION MEMBER	0	PP	0	0.00	0	0	0	SAL	-		720	-	720
0504000	D. \/7500 A.E		•	D D	•	0.00	•	•	0	OPE	-	•	00	-	55
2501002	B Y7500 AE	BOARD AND COMMISSION MEMBER	0	PP	0	0.00	0	0	0	SAL	-		720	-	720
0504000	D V7500 AF	DOADD AND COMMISSION MEMBER	0	DD	0	0.00	0	0	0	OPE	-		00	-	55
2501003	B Y7500 AE	BOARD AND COMMISSION MEMBER	0	PP	0	0.00	0	0	0	SAL OPE	-	•	720	-	720 55
0504004	D V7500 AF	BOARD AND COMMISSION MEMBER	^	DD	0	0.00	0	^	0	SAL	-		- 55 - 720	-	
250 1004	B Y7500 AE	DOWLD WIND COMMISSION MEMBER	0	PP	0	0.00	0	0	0	OPE	-			-	720 55
2504005	B Y7500 AE	BOARD AND COMMISSION MEMBER	0	PP	0	0.00	0	0	0	SAL	-		- 55 - 720	-	
2501005	D 1/300 AE	DOARD AND COMMISSION MEMBER	U	PP	U	0.00	U	U	U	OPE	-		- 720 - 55	-	720 55
										UPE	-	•	- 55	-	55

09/14/23 7:32 AM Page 3 of 7 PIC100 - Position Budget Report PIC100

PIC100 - Position Budget Report

Administration / Education

2023-25 Biennium Cross Reference Number: 25000-001-01-00-00000 Budget Preparation Legislatively Adopted Budget

Position			Sal Pos	Pos					SAL/	Salary/OPE						
Number	Classification	Classification Name	Rng Type	Cnt	FTE	Mos	Step	Rate	OPE	GF	LF		OF	FF		AF
Total Sala	ıry										-	-	3,628,776		-	3,628,776
Total OPE											-	-	1,878,609		-	1,878,609
Total Pers	sonal Services			24	23.60						-	-	5,507,385		-	5,507,385

Cross Reference Number: 25000-002-01-00-00000 Legislatively Adopted Budget

Position			Sal	Pos	Pos					SAL/	Salary/OPE					
Number	Classification	Classification Name	Rng	Туре	Cnt	FTE	Mos	Step	Rate	OPE	GF	LF	OF	FF		AF
0002019	MMS X7145 AP	COMPLIANCE AND REGULATORY MANA	31X	PF	1	0.70	16.8	4	7274	SAL	-		- 122,203		-	122,203
										OPE	-		- 59,856		-	59,856
0002020	UA C0107 AP	ADMINISTRATIVE SPECIALIST 1	17	PF	0	0.50	12	10	4770	SAL	-		- 57,240		-	57,240
										OPE	-		- 34,714		-	34,714
0002021	UA C1339 AP	TRAINING & DEVELOPMENT SPECIALIST	27	PF	1	1.00	24	10	7673	SAL	-		- 184,152		-	184,152
										OPE	-		- 87,524		-	87,524
0002046	UA C5247 AP	COMPLIANCE SPECIALIST 2	25	PF	1	1.00	24	7	6046	SAL	-		- 145,104		-	145,104
										OPE	-		- 77,382		-	77,382
0002047	UA C0861 AP	PROGRAM ANALYST 2	27	PF	1	1.00	24	3	5501	SAL	-		- 132,024		-	132,024
										OPE	-		- 73,986		-	73,986
0002055	UA C0860 AP	PROGRAM ANALYST 1	23	PF	1	1.00	24	3	4553	SAL	-		- 109,272		-	109,272
										OPE	-		- 68,077		-	68,077
0002073	UA C0107 AP	ADMINISTRATIVE SPECIALIST 1	17	PF	1	1.00	24	7	4153	SAL	-		- 99,672		-	99,672
										OPE	-		- 65,584		-	65,584
0002084	UA C0323 AP	PUBLIC SERVICE REPRESENTATIVE 3	15	SF	1	0.50	12	3	3213	SAL	-		- 38,556		-	38,556
										OPE	-		- 29,862		-	29,862
0002085	UA C0323 AP	PUBLIC SERVICE REPRESENTATIVE 3	15	SF	1	0.50	12	3	3213		-		- 38,556		-	38,556
										OPE	-		- 29,862		-	29,862
0002086	UA C0323 AP	PUBLIC SERVICE REPRESENTATIVE 3	15	SF	1	0.50	12	3	3213		-		- 38,556		-	38,556
										OPE	-		- 29,862		-	29,862
0002087	UA C0323 AP	PUBLIC SERVICE REPRESENTATIVE 3	15	SF	1	0.50	12	3	3213		-		- 38,556		-	38,556
										OPE	-		- 29,862		-	29,862
0002088	UA C0323 AP	PUBLIC SERVICE REPRESENTATIVE 3	15	SF	1	0.50	12	3	3213		-		- 38,556		-	38,556
										OPE	-		- 29,862		-	29,862
Total Sala	-										-		- 1,042,447		-	1,042,447
Total OPE											-		- 616,433		-	616,433
Total Pers	onal Services				11	8.70					-		- 1,658,880		-	1,658,880

Cross Reference Number: 25000-003-01-00-00000 Legislatively Adopted Budget

Position			Sal	Pos	Pos					SAL/		Salary/OPE				
Number	Classification	Classification Name		Type	Cnt	FTE	Mos	Step	Rate	OPE	GF	LF		OF	FF	AF
0002025	UA C0871 AP	OPERATIONS & POLICY ANALYST 2	27	PF	1	1.00	24	9	7322	SAL	-		-	149,369	26,359	175,728
										OPE	-		-	72,535	12,800	85,335
0002031	MMS X7145 AP	COMPLIANCE AND REGULATORY MANA	31X	PF	1	1.00	24	10	9718	SAL	-		-	233,232	-	233,232
										OPE	-		-	100,269	-	100,269
0002042	UA C0107 AP	ADMINISTRATIVE SPECIALIST 1	17	PF	1	1.00	24	10	4770	SAL	-		-	114,480	-	114,480
										OPE	-		-	69,430	-	69,430
0002056	UA C3252 AP	FACILITIES ENGINEER 2	29	PF	1	1.00	24	3	6046	SAL	-		-	123,338	21,766	145,104
										OPE	-		-	65,775	11,607	77,382
0002057	UA C3149 AP	PROFESSIONAL ENGINEER 2	35	PF	1	1.00	24	3	8053	SAL	-		-	164,281	28,991	193,272
										OPE	-		-	76,407	13,484	89,891
0002059	UA C3251 AP	FACILITIES ENGINEER 1	27	PF	1	1.00	24	3	5501	SAL	-		-	132,024	-	132,024
										OPE	-		-	73,986	-	73,986
0002064	UA C3253 AP	FACILITIES ENGINEER 3	33	PF	1	1.00	24	10	10237	SAL	-		-	245,688	-	245,688
										OPE	-		-	103,504	-	103,504
0002065	UA C3253 AP	FACILITIES ENGINEER 3	33	PF	1	1.00	24	3	7322	SAL	-		-	146,786	28,942	175,728
										OPE	-		-	71,280	14,055	85,335
0002068	UA C0862 AP	PROGRAM ANALYST 3	29	PF	1	1.00	24	3	6046	SAL	-		-	116,083	29,021	145,104
										OPE	-		-	61,906	15,476	77,382
Total Sala	ry										-		-	1,425,281	135,079	1,560,360
Total OPE											-		-	695,092	67,422	762,514
Total Pers	onal Services				9	9.00					-		-	2,120,373	202,501	2,322,874

Cross Reference Number: 25000-004-01-00-00000 Legislatively Adopted Budget

Position			Sal	Pos	Pos					SAL/		Salary/OPE					
Number	Classification	Classification Name	Rng	Туре	Cnt	FTE	Mos	Step	Rate	OPE	GF	LF		OF	FF		AF
0002074	MMS X7625 AP	Manager 1	31X	PF	0	0.10	2.4	9	9264	SAL	-		-	22,234		-	22,234
										OPE	-		-	10,737		-	10,737
0002080	UA C0212 AP	ACCOUNTING TECHNICIAN	19	PF	0	0.35	8.4	10	5253	SAL	-		-	44,125		-	44,125
										OPE	-		-	26,347		-	26,347
0002081	UA C0862 AP	PROGRAM ANALYST 3	29	PF	1	0.75	18	10	8443	SAL	-		-	151,974		-	151,974
										OPE	-		-	69,241		-	69,241
Total Sala	ry										-		-	218,333		-	218,333
Total OPE											-		-	106,325		-	106,325
Total Pers	onal Services				1	1.20					-		-	324,658		-	324,658