

Oregon's Naturopathic Workforce

Based on data collected during 2016 and 2017

This fact sheet provides a snapshot of the state's naturopathic medicine workforce using data collected by the Oregon Health Authority in collaboration with the Oregon Board of Naturopathic Medicine.

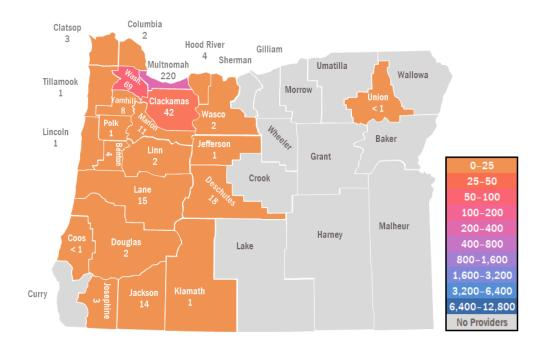
The mission of the Oregon Board of Naturopathic Medicine is to regulate, through the Oregon Revised Statutes and Administrative Rules, the practices of naturopathic medicine in order to ensure protection of the public. We promote excellence in the practice of naturopathic medicine by assuring quality education, regulating naturopathic practices, and fostering ongoing public outreach. In this manner, the Board cultivates public trust and safety by ensuring the State of Oregon is served by naturopathic professionals providing the highest standards of care.

Naturopathic medicine is a unique and distinct system of health care that emphasizes the use of prevention and natural therapeutics. The doctors who practice naturopathic medicine, called naturopathic physicians, are trained to serve as primary care general practitioners who are experts in the prevention, diagnosis, management, and treatment of both acute and chronic health conditions.

If you would like more information about the Oregon Board of Naturopathic Medicine, please visit: https://www.oregon.gov/obnm

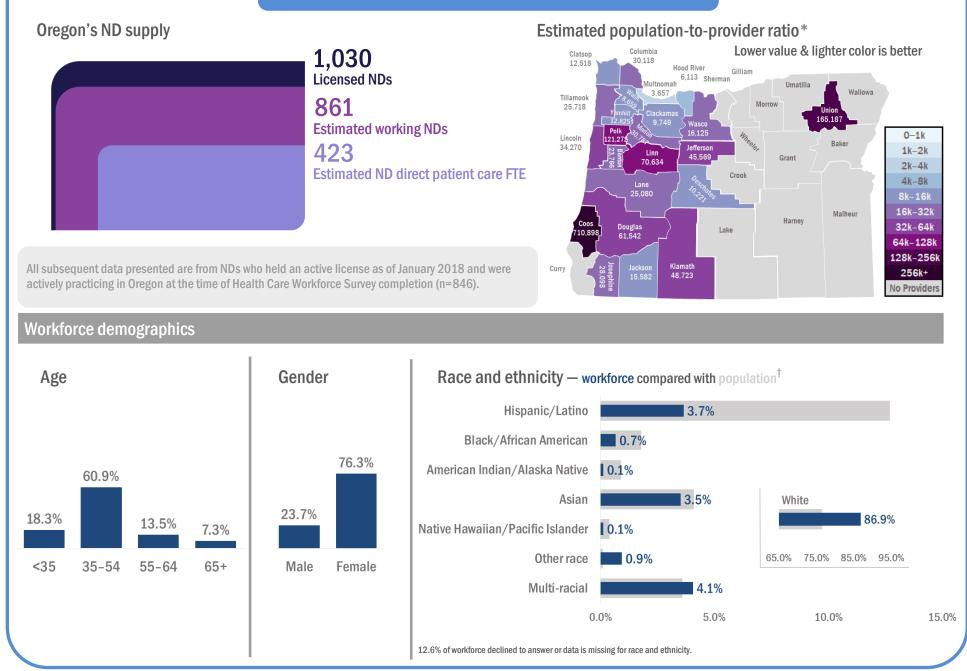
Estimated direct patient care FTE by county

(includes naturopathic physicians)



This page intentionally left blank.

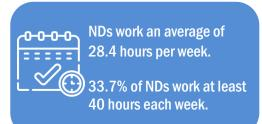
Naturopathic physicians (ND)



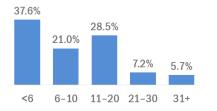
Oregon Health Authority

Naturopathic physicians (ND)

Workforce supply

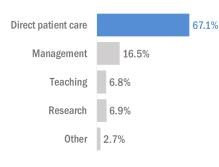


Number of years licensed in Oregon



How NDs spend their time

On average, NDs spend 67.1% of their time in direct patient care.

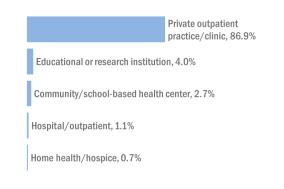


Practice plans in the next two years

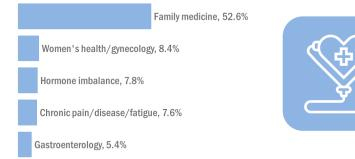


Practice settings and specialties

Top 5 practice settings



Top 5 specialties



of NDs report practicing primary care[®]

Footnotes:

* Ratio based on total estimated direct patient care FTE in county.

† Licensees who did not report race and ethnicity data are excluded from the charts. Racial categories exclude Hispanic.

‡ Leave the Oregon workforce includes those planning to retire, move to practice out of state, or leave the occupation.

¶ Primary care naturopathic physicians are defined as those who indicated that they considered themselves primary care providers.

Accessibility:

You can get this document in other languages, large print, braille, or a format you prefer. Contact the Oregon Health Authority Director's Office at 503-947-2340 or OHA.DirectorsOffice@state.or.us.

About these fact sheets:

The Health Care Workforce Reporting Program (HWRP) collects workforce-related information directly from health care professionals via a questionnaire embedded in the license renewal process. Data reported in this fact sheet were collected during a two-year period (2016-2017). Health care professionals with a completed survey during this time period and an active license in January 2018 were included in this report. Please refer to the HWRP's General Methods documentation on the website for further details.

For more information about methodology and results, visit:

https://www.oregon.gov/oha/hpa/analytics/Pages/Health-Care-Workforce-Reporting.aspx

For questions about this report, contact:

Health Care Workforce Reporting Program Research and Data Oregon Health Authority Wkfc.Admin@dhsoha.state.or.us 971-283-8792 Icons made by <u>Freepik</u> from <u>Flaticon</u> is licensed under <u>CC BY 3.0</u>.

Additional data sources:

- Population Research Center. Population estimates and reports: certified population estimates, July 1, 2017 [Internet]. Portland, OR: Portland State University; 2017 [cited 2019 August 7]. Available from: https://www.pdx.edu/prc/population-reports-estimates
- U.S. Census Bureau: American Fact Finder. American Community Survey 5-Year Estimates 2013–2017: Hispanic or Latino origin by race (table name B03002, geography of Oregon). Washington, DC: U.S. Census Bureau: American Fact Finder; 2018 [updated 2019 February 7; cited 2019 August 7]. Available from <u>https://factfinder.census.gov/</u> <u>faces/nav/jsf/pages/searchresults.xhtml?refresh=t#acsST</u>

Suggested Citation:

Oregon Health Authority. (2019). *Oregon's naturopathic workforce: Based on data collected during 2016 and 2017.* Portland, OR: Oregon Health Authority.

Appendix A: Estimated count, FTE in direct patient care, and population-to-provider FTE ratio by county

		Naturopathic physicians		
		Estimated	Est. Patient	Pop-to-Prov
County	Population	Count	Care FTE	Ratio
BAKER	16,750	0	0.0	-
BENTON	92,575	10	3.9	23,766 🥚
CLACKAMAS	413,000	90	42.4	9,749
CLATSOP	38,820	7	3.1	12,518
COLUMBIA	51,345	3	1.7	30,118 🔴
COOS	63,310	1	0.1	710,901 🔵
CROOK	22,105	0	0.0	-
CURRY	22,805	0	0.0	- 🔴
DESCHUTES	182,930	37	17.9	10,221
DOUGLAS	111,180	4	1.8	61,542 🔵
GILLIAM	1,995	0	0.0	-
GRANT	7,415	0	0.0	
HARNEY	7,360	0	0.0	-
HOOD RIVER	25,145	9	4.1	6,113
JACKSON	216,900	29	13.9	15,582 🔴
JEFFERSON	23,190	1	0.5	45,570 🦲
JOSEPHINE	85,650	7	3.0	28,098
KLAMATH	67,690	2	1.4	48,723 🦲
LAKE	8,120	0	0.0	
LANE	370,600	30	14.8	25,080
LINCOLN	47,960	3	1.4	34,270 🥚
LINN	124,010	3	1.8	70,634 🦲
MALHEUR	31,845	0	0.0	- 0
MARION	339,200	18	11.0	30,787
MORROW	11,890	0	0.0	- •
MULTNOMAH	803,000	463	219.6	3,657
POLK	81,000	1	0.7	121,272 🥚
SHERMAN	1,800	0	0.0	- •
TILLAMOOK	26,175	1	1.0	25,718 🦲
UMATILLA	80,500	0	0.0	-
UNION	26,900	2	0.2	165,187 🦲
WALLOWA	7,195	0	0.0	-
WASCO	27,100	3	1.7	16,125
WASHINGTON	595,860	121	68.8	8,659
WHEELER	1,480	0	0.0	- 🔴
YAMHILL	106,300	16	8.3	12,825
STATEWIDE	4,141,100	861	423	9,790

Note: Circles indicate whether county has no providers (red) or is above (yellow) or below (green) the statewide ratio by 50%.

Population-to-provider ratios are based on the estimated patient care FTE in the county. Values greater than the county population are due to less than 1.0 FTE in county.