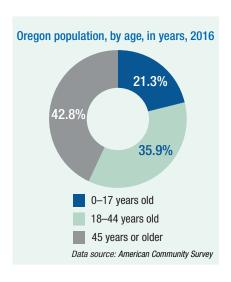

Demographics



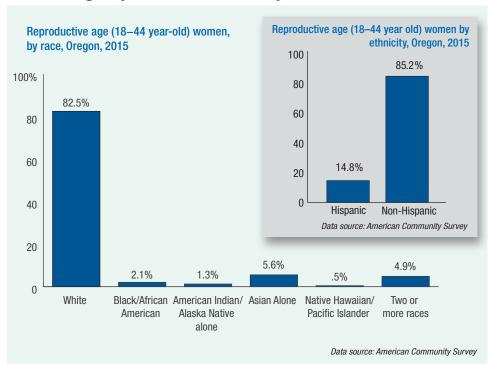
Demographics





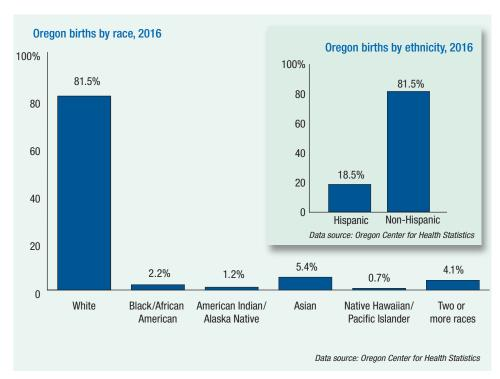
Oregon's population is primarily non-Hispanic White. However, the prevalence of other race and ethnicity groups is higher among children under the age of 18 compared to adults. This is particularly true for Hispanic children, Asian children and children with two or more races. The number of births in Oregon — approximately 45,000 per year — has stayed relatively consistent for the last 15 years.

Reproductive age by race and ethnicity

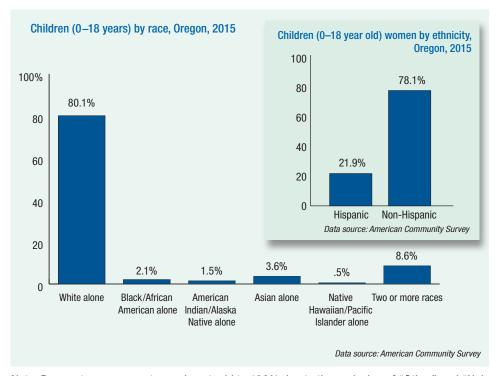


Note: Race category percentages do not add to 100% due to the exclusion of "Other" and "Unknown" race.

Oregon births and children by race and ethnicity



Note: Race category percentages do not add to 100% due to the exclusion of "Other" and "Unknown" race.



Note: Race category percentages do not add to 100% due to the exclusion of "Other" and "Unknown" race.

Oregon births by county, 2015

