Annual Report

Oregon Treasury Savings Network





OregonSaves 2020

Annual Report

of the

Oregon Treasury Savings Network

Submitted to

The Honorable Kate Brown Governor, State of Oregon

and

The Oregon Legislative Assembly

Submitted by

Michael Parker, Executive Director Oregon Treasury Savings Network

OregonSaves 2020

Oregon Retirement Savings Board

TREASURER TOBIAS READ, CHAIR Oregon State Treasury

JEFF ANDERSON

Secretary-Treasurer UFCW Local 555

EDWARD BREWINGTON

Executive Council Member & Volunteer AARP Oregon

KARA BACKUS

Attorney-Shareholder Bullard Law

CORY STREISINGER *Retired Attorney & Oregon State Public Servant*

SEN. LEE BEYER (D-Springfield) Senator Oregon Legislature Non-voting board member REP. PAM MARSH (D-Ashland) Representative

Oregon Legislature Non-voting board member

STAFF

Michael Parker, Executive Director David Bell, Deputy Director Sabra Purifoy, Operations Director Kasey Krifka, Engagement Director John Valley, Policy & Outreach Director Kaellen Hessel, Outreach/Advocacy Manager Renzo Meza, Outreach Manager James Sinks, Financial Literacy Manager Stephanie Swetland, Plan Specialist Missy Simpson, Executive Assistant

Oregon Treasury Savings Network 350 Winter Street NE, Suite 100 Salem, Oregon 97301 503-373-1903

retirementsavings@ost.state.or.us OregonTreasurySavingsNetwork.com



Tobias Read State Treasurer

Michael Kaplan Deputy State Treasurer

September 2021

То:	Governor Brown			
	Members, Oregon Legislative Assembly			
From:	Tobias Read, State Treasurer & Board Chair, Oregon Retirement Savings Board			
Re:	Oregon Treasury Savings Network – OregonSaves 2020 Annual Report			

This is the Annual Report of the Oregon Treasury Savings Network (the Network) for the state of Oregon's retirement savings plan, OregonSaves, pursuant to ORS 178.200 to 178.245.

OregonSaves continued to grow in 2020, both in terms of assets and accounts. Investors contributed more than \$48 million in fiscal year 2020 and funded more than 29,000 new accounts. At the end of December 2020, the Network had over \$84 million in Assets Under Management invested for more than 87,000 savers. The average funded account balance (\$964) also rose by 38% over the previous year, helping to grow the retirement savings of Oregonians, many of whom are first time savers.

The Oregon Retirement Savings Board is committed to building on the Network's success and is continually seeking new ways to improve the state's retirement savings option for Oregonians. The Network plays a vital role in helping Oregon families to achieve the dream of a safe and comfortable retirement. It is the Board's goal—with the continued support of the Governor and the Legislature—to ensure that as many Oregonians as possible have access to a simple and convenient retirement savings opportunity in their workplace. Together we can make a positive difference in the lives of tens of thousands of Oregonians.

Sincerely,

Tobias Read Oregon State Treasurer Chair, Oregon Retirement Savings Board

Midd le

Michael Parker Executive Director Oregon Treasury Savings Network

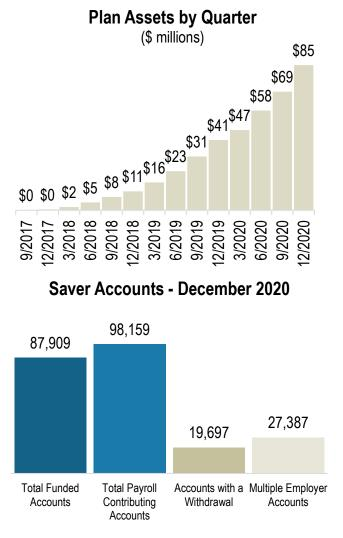


350 Winter St NE, Suite 100 Salem, OR 97301-3896 503.378.4000 oregon.treasurer@ost.state.or.us

Quarterly Dashboard

As of December 31, 2020

Program	Current	Sep 2020	Change
Total Assets	\$84,741,739	\$69,167,837	\$15,573,902
Total Contributions	\$97,279,769	\$82,909,197	\$14,370,572
Total Withdrawals	-\$20,783,720	-\$17,193,138	-\$3,590,582
Monthly Contributions (Past 30 Days)	\$5,052,385	\$4,054,036	\$998,349
Monthly Withdrawals (Past 30 Days)	-\$1,259,381	-\$906,514	-\$352,867
Saver	Current	Sep 2020	Change
Total Funded Accounts	87,909	74,333	13,576
Total Payroll Contributing Accounts	98,159	83,407	14,752
Accounts with a Withdrawal	19,697	17,724	1,973
Multiple Employer Accounts	27,387	23,903	3,484
Max Contribution Accounts	258	69	189
Average Monthly Contribution Amount	\$134	\$136	-\$2
Average Deferral Rate (Funded Accounts)	5.3%	5.3%	0.0%
Average Funded Account Balance	\$964	\$931	\$33
Effective Opt-Out Rate	34.1%	33.6%	0.5%
Employer	Current	Sep 2020	Change
Total Registered	16,292	14,235	2,057
Total Added Employee Data	13,772	11,584	2,188
Total Submitting Payroll Deductions	6,531	6,038	493
Total Exempted Employers	16,276	14,881	1,395



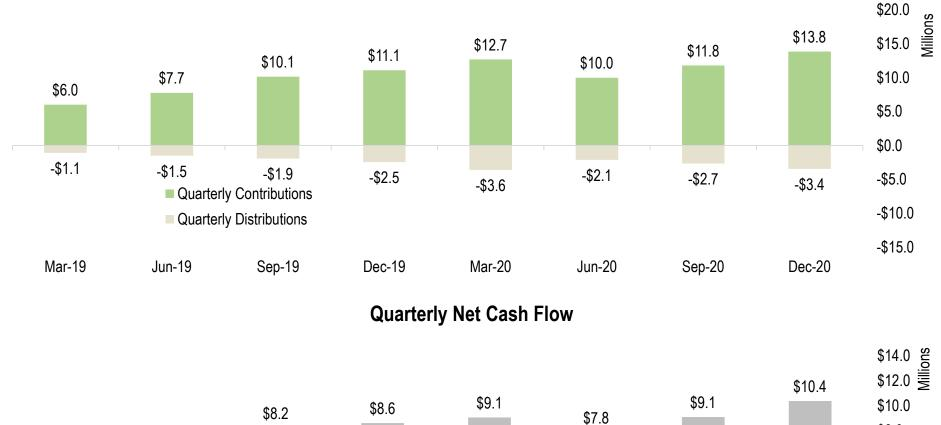
Effective Opt-Out Rate is defined as the sum of accounts that had an opt-out action in 30 days and accounts that enrolled but never contributed divided by the sum of accounts that had an opt-out action in 30 days and enrolled accounts. Average contributions are based on accounts with a contribution during the last 30 days.

Sellwood

OregonSaves Program

Quarterly Cash Flows

As of December 31, 2020



Quarterly Contributions & Distributions

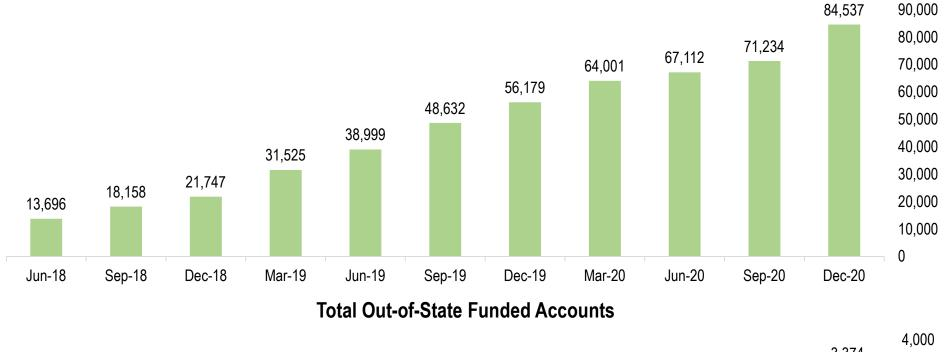


Sellwood

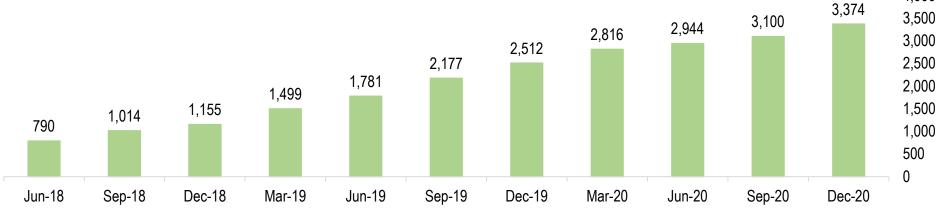
OregonSaves Program

Geographic Location

As of December 31, 2020



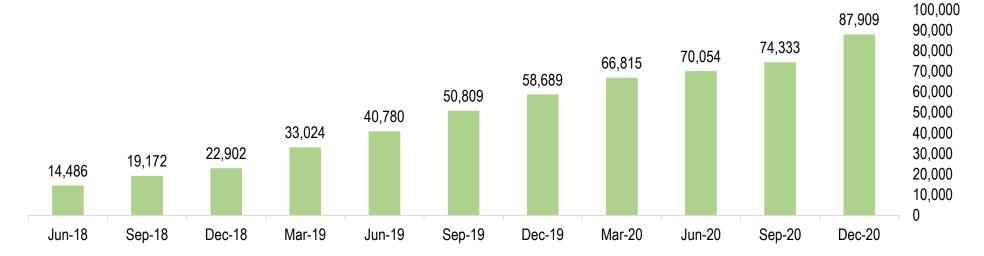
Total In-State Funded Accounts





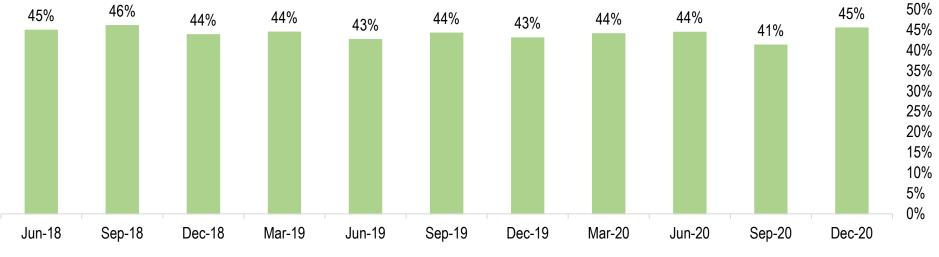
Account Statistics

As of December 31, 2020



Total Funded Accounts

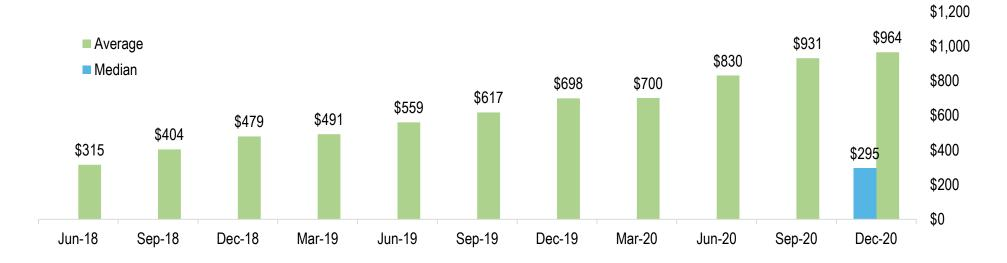
Funded Accounts as a % of Enrolled Accounts





Account Statistics

As of December 31, 2020

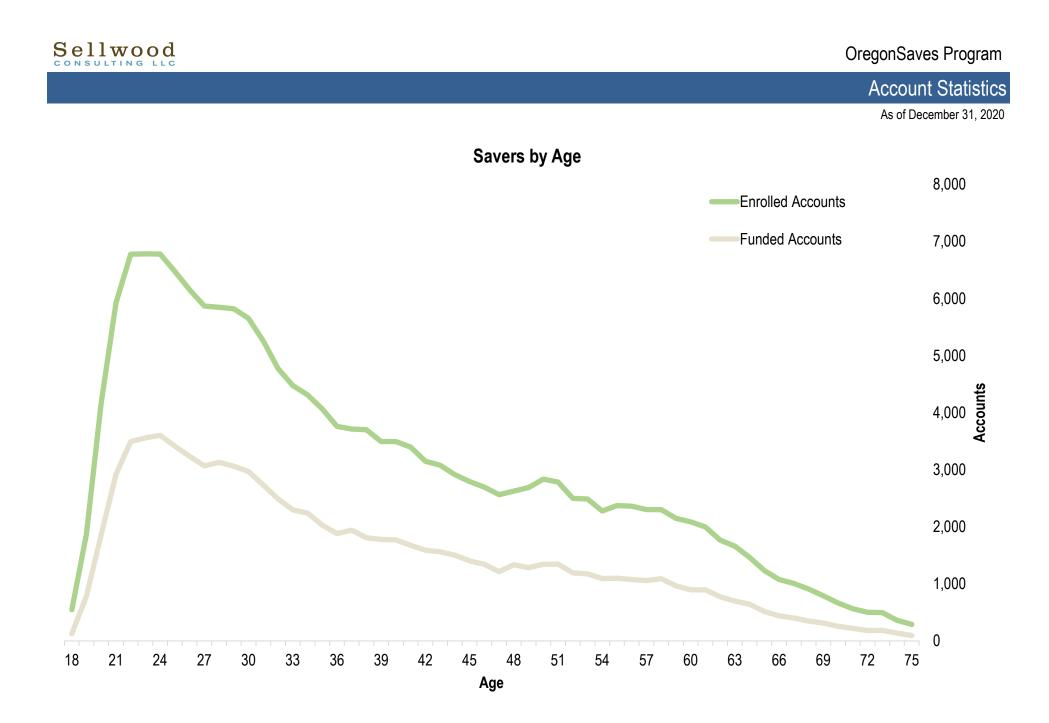


Funded Account Balance

Monthly Contribution Amounts For Funded Accounts with a Contribution in the Last 30



Source: Ascensus, Sellwood Consulting. Average contributions are based on accounts with a contribution during the last 30 days.





Funded Accounts by County

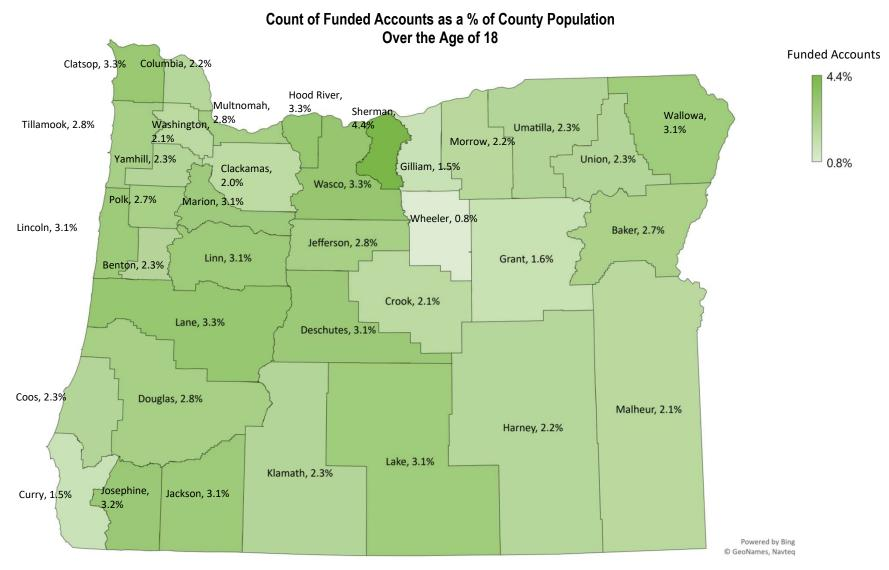
As of December 31, 2020



Count of Funded Accounts by County

Funded Account Coverage Ratio by County

As of December 31, 2020



Source: Ascensus, Sellwood Consulting. Over 18 years county population taken from the 2018 Annual Estimates of the Resident Population provided by the U.S. Census Bureau.

