



Effective Date July 1, 2018 Supersedes HON Seating List Pricer Dated January 1, 2018











CHAIR CONFIGURATOR

HON's Chair Configurator allows you to choose from thousands of fabrics to dress up your chair just the way you want it – the opportunities are endless.

hon.com/configurator

TABLE OF CONTENTS By Series Name

BY SERIES NAME

Accommodate®	32-38
Adjustable Task/Lab Stools	
Assemble [™]	40-41
Boda™	
Cambia™ 2160 Series	
Ceres [®]	
Charge™	
Circulate™	
Client [™]	
ComforTask® 5900 Series	
Convera™ Lounge	63-65
Convergence®	
Corral [™]	
Contemporary Occasional Tables	
Crio	
Define [™]	
Endorse® Collection	
Entire™	
Exposure™	
Flock [®]	
Gamut [®] 2070 Series	
Greet [™]	
Grove [®]	
GuestStacker® 4030 Series	
Ignition [®]	
0	
Instigate™	
Invitation® 2110 Series	
Invitation [®] Lounge	
Lota®	
Motivate [®] Chairs	
Network [™]	
Nucleus [®]	
High-Density Olson Stacker® 4040 Series	
Pagoda [®]	
Park Avenue Collection® 5000 Series	
Centerpiece™ Occasional Tables	
Park Avenue Collection® 5020 Series	
Perch [™]	
Perpetual® Nesting Chairs	
Pillow-Soft® 2090 Series	
Pillow-Soft® 2190 Series	
Prominent [™]	
Purpose [®]	234-239
Quotient®	240-243
Riley [™]	244-251
Scatter™	252
SmartLink [®]	253-259
Solutions Seating [®] 4000 Series	260-262
Solve [®]	

	275 204
Soothe [®]	
Tilt™	
TopFlight [™]	
Torch [™]	
Traction™	
Validate™	
ValuTask [®]	
Versant® Tandem	
Volt [®]	
Wave™	
2400 Series	
6540 Series	
6550 Series	
7800 Series	
Executive Chairs	
Guest Chairs	
Mesh Chairs	
Nesting Chairs	
Task Chairs	
Workplace Tools	

BY APPLICATION

EXECUTIVE AND CONFERENCE

Ceres®
Charge [™] 53
Client™55
Define™74
Entire™
Endorse®
Executive Chairs
Exposure [™] 88
Gamut*
Ignition [®] 150-151
Nucleus [®]
Park Avenue Collection®
Pillow-Soft®
Solutions Seating [®]
TopFlight™
Traction™
Validate™
Wave [™]
6540 Series
TASK CHAIRS

FASK CHAIRS

Boda™	43
Ceres [®]	51
ComforTask®	59
Convergence [®]	
Crio	73
Endorse [®]	

Entire [™]	
Exposure [™]	
Gamut [®]	
Ignition [®]	148-149, 155-156
Lota®	
Mesh Chairs	
Motivate [®]	
Nucleus®	
Park Avenue Collection®	217, 221
Pillow-Soft [®]	
Prominent [™]	232-233
Purpose [®]	
Quotient [®]	
Solutions Seating [®]	
Solve®	
Task Chairs	
Tilt™	
Torch [™]	
ValuTask [®]	
Volt [®]	300-301, 304-305
Wave™	
7800 Series	

GUEST CHAIRS

Accommodate [®]
Cambia™46
Ceres [®]
Charge™53
Client [™] 55
Flock®105-106
Gamut®125
Guest Chairs
Ignition®159, 161
Instigate™164
Invitation [®]
Lota®177
Nucleus [®] 204
Pagoda [®] 210-213
Park Avenue Collection®217, 221
Pillow-Soft®228, 231
Riley™247-250
Solutions Seating [®]
Soothe®
TopFlight [™] 286
Traction™288
Validate™
Versant® Tandem
2400 Series
6540 Series
6550 Series

- All illustrations and specifications in this publication are based on the latest product information available at the time of print. For the most recent version,
- Software support packages furnished to the customer, either by The HON Company or by another source, which support the sale of HON products are superseded by printed price lists.
 All dimensions shown in this publication are nominal.
- Pricing is subject to change without notice.

- All orders are subject to prices in effect at the time of order.
- Ordering information appears at the beginning of a section complete with examples on how to specify. These specifying information pages are referenced at the bottom center of product pages. • HON Full Lifetime Warranty applies unless otherwise noted.
- HON nationwide customer service: Phone: (800) 833-3964.

1

TABLE OF CONTENTS By Series Name

BY APPLICATION

STACKING AND NESTING CHAIRS

Assemble [™]	40
Ceres®	
GuestStacker [®]	142
Ignition [®]	161
Lota®	177
Mesh Nesting Chairs	
Motivate [®]	
Nucleus [®]	
High-Density Olson Stacker®	
Pagoda [®]	
Perpetual®	

COLLABORATIVE AND PUBLIC SPACES

Accommodate®	
Circulate™	
Convera™	65
Corral™	71
Endorse [®]	
Flock [®]	92-101, 104-106, 109-111
Greet™	
Grove [®]	
Ignition [®]	
Invitation [®]	
Soothe®	
Versant® Tandem	

STOOLS AND MULTI-PURPOSE

Accommodate®	
Adjustable Task/Lab	
ComforTask [®]	
Endorse [®]	
Flock [®]	
Ignition [®]	
Instigate [™]	
Lota [®]	
Motivate [®]	
Nucleus [®]	
Pagoda [®]	
Perpetual [®]	
Prominent [™]	
Purpose [®]	
Quotient [®]	
Solve [®]	
Torch™	
Volt [®]	

ACTIVE

Perch™	
Tilt™	
Workplace Tools	328-329

BIG AND TALL

Endorse [®]	82
Ignition [®]	151
Wave [™]	06

BARIATRIC

Accommodate®	
Ignition [®]	160
Riley™	
Soothe [®]	
Versant® Tandem	

COORDINATING TABLES

Contemporary Occasional Tables	72
Endorse [®]	
Flock [®]	115-120
Invitation [®]	
Centerpiece™	
Riley™	251
Soothe [®]	
Versant® Tandem	

WORKPLACE TOOLS

Workplace	Tools	.328-329

- All illustrations and specifications in this publication are based on the latest product information available at the time of print. For the most recent version, please go to hon.com/tools-ideas/resources/pricer.
- Software support packages furnished to the customer, either by The HON Company or by another source, which support the sale of HON products are superseded by printed price lists.
- All dimensions shown in this publication are nominal.
- Pricing is subject to change without notice.

2

- All orders are subject to prices in effect at the time of order.
- Ordering information appears at the beginning of a section complete with examples on how to specify. These specifying information pages are referenced at the bottom center of product pages.
- at the bottom center of product pages.
 HON Full Lifetime Warranty applies unless otherwise noted.
 HON nationwide customer service:
- Phone: (800) 833-3964.

ADDITIONS

NEW ADDITIONS: PRODUCTS

Seating	Effective Date
Assemble™	January 2018
Models HVL304, HVL314	
Ceres®	September 2017
Model HCG6DF	
Convergence®	August 2017
Crio	September 2017
Models HVL581, HVL582, HVL585	
Flock®	July 2017
Models HFL450, HFLCC1, HFLCC1DF, HFLMC1S, HFLMC1SDF, HFLRC1S, HFLRC1SDF, HFLSC1S, HFLSC1SDF, HFLW145, HFLW145DF, HFLW045, HFLW045DF	
Greet™	November 2017
Models HVL891, HVL892, HVL893, HVL894, HVL895	
Ignition®	September 2017
Models HICS7DF, HIGS6DF, HISB6DF	
Motivate®	April 2017
Models HMG3, HMG4	
Network™	February 2018
Models HVL281, HVL282, HVL283, HVL289	
Pillow-Soft®	October 2017
Model H2095	
Prominent™	February 2018
Models HVL530, HVL536, HVL537, HVL539	
SmartLink®	April 2017
Models HSS4L-06A, HSSCL-14A, HSSCL-16B, HSSCL-18B	
Solve®	
Models HSLVSMMS, HSLVSMRS, HSLVSMUS, HSLVTMMS,	July 2018
HSLVTMRS, HSLVTMUS	
Tilt™	January 2018
Model HVL951	F I
Traction™	February 2018
Model HVL102	0 -t - h - :: 2017
ValuTask®	October 2017
Model HVL206	

DISCONTINUATIONS

Seating	Effective Date
7700 Series	January 2018
Models H7701, H7703, H7705, H7708, H7795, HHW103	
<i>basyx</i> by HON [®]	December 2018
Models HVL862, HVL864	
ComfortSelect™	July 17, 2018
Models HACC1TMM, HSUR2TMM, HXCL2TMM	
Folding Chairs	January 2018
Models HFC01, HFC02, HFC32	-
Laurus™	January 2018
Models H2171, H2172	
Greet™ Modular Lounge	July 3, 2018
Models HVL891, HVL892, HVL893, HVL894, HVL895	

Fabrics and Finishes	Effective Date
aminate	January 2018
Light Gray Q	
Taupe Mesh A8	
Seating Fabric	
Arrondi	January 2018
Carob RO49	
Honey RO26	
Jet RO10	
Lagoon RO96	
Sand RO24	
Taupe RO22	
Centurion	July 31, 2018
Burgundy CU99	
Caramel CU26	
Glacier CU96	
Tangerine CU46	
Tomato CU66	h.h. 71 0010
Confetti Black AB10	July 31, 2018
Blue AB90	
Burgundy AB62	
Gray AB12	
Esplanade	January 2019
Alloy PE22	January 2018
Berry PE62	
Espresso PE49	
Flame PE42	
Khaki PE26	
Lapis PE90	
Lawn PE82	
Licorice PE10	
Oasis PE96	
Tourmaline PE78	
Gio	January 2018
Glow GO40	Sundary 2010
Icicle GO19	
Misty GO92	
Mocha GO47	
Onyx GO10	
Rye GO24	
Sage GO80	
Vermilion GO60	
Jamestown Vinyl	January 2018
Black EJ10	
Oxblood EJ65	
Slate EJ92	
Sierra Vinyl (Matching vinyl to SS Leather)	January 2018
Black EE11	
Brick EE62	
Chocolate EE49	
Tectonic	July 31, 2018
Black NT10	
Charcoal NT19	
Chive NT78	
Mariner NT90	
Periwinkle NT85	
Taupe NT26	
Wine NT69	

MADE IN THE USA



PROUDLY MADE IN THE USA

When you buy HON office furniture, you're not just buying inspired, practical solutions — you're buying quality, American-built furniture, backed by a lifetime warranty and a network of dealers.

LOOK FOR THIS ICON ON MODEL PAGES: 🜉



PROUDLY DESIGNED, ENGINEERED & ASSEMBLED IN THE USA

When you buy HON office furniture, you're not just buying inspired, practical solutions — you're buying quality, American designed, engineered and assembled furniture backed by a lifetime warranty and a network of dealers.

LOOK FOR THIS ICON ON MODEL PAGES:

5

HON

FULL LIFETIME WARRANTY YOUR HON FULL LIFETIME WARRANTY

Every time you purchase a HON product, you're making an investment in your future. We're proud to play a part in that future, and you can trust us to do our best for as long as you need us.

The HON Full Lifetime Warranty is our assurance to you that the HON desks, workstations, seating, tables, or storage you purchase will be free from defective material or workmanship for the life of the product.

In the unlikely event that any HON product or component covered by the HON Full Lifetime Warranty should fail under normal workplace use as a result of defective material or workmanship, HON promises to repair it. If we are unable to repair it, we will replace it with comparable product, or if preferred, we will refund the purchase price.

WHAT'S COVERED BY THE HON FULL LIFETIME WARRANTY?

Your HON Full Lifetime Warranty applies to product manufactured after January 1, 2011. All HON product lines, materials, and components are covered by the HON Full Lifetime Warranty except for the items described below.

The specific product lines, materials, and components listed below are covered under HON's Full 12-Year, Full 10-Year, and Full 5-Year Warranties (from date of purchase).

HON'S FULL 12-YEAR WARRANTY

- Electrical components (LED task lights, lamps and ballasts are not covered)
- ilira[®]-stretch
- Seating controls
- Pneumatic Cylinders
- Wood Seating
- Accessories
- Laminate Surfaces
- Veneer Surfaces

HON'S FULL 10-YEAR WARRANTY

- Soothe® Patient Recliner Mechanism
- Signal Seating Upholstery Fabric

HON'S FULL 5-YEAR WARRANTY

- All LED task lights
- Panel and seating textiles
- Electric Height-Adjustable Bases (Including Memory Control)
- Coordinate[™] Desktop Sit-to-Stand Risers
- Soothe® Patient Recliner Central Lock Mechanism
- Soothe® Patient Recliner Pivoting Arm

These warranties apply to HON products sold within the United States of America, U.S. Territories, and Canada, as well as U.S. Military and Federal Agency purchases (regardless of location).

IS ANYTHING NOT COVERED?

There are a few exclusions to the HON Full Lifetime Warranty and to the 12-, 10-, and 5-year warranties. These exclusions are:

- All HON products that are covered under a separate 5-year warranty.
- Color-fastness or matching of colors, woodgrains, or textures occurring in wood, leather, or other materials that naturally exhibit inherent color variations.
- Customer's own materials (COM) selected by and used at the request of the user.
- Modifications or attachments to the product that are not approved by The HON Company and product failures resulting from such modifications or attachments.
- Product normal wear and tear, which are to be expected over the course of ownership.
- Products that were not installed, used, or maintained in accordance with product instructions and warnings.
- Products used for rental purposes.
- Damage caused by cleaning chemicals.
- Dye transfer caused by external contaminants (including clothing and accessory dyes such as those used on denim jeans) may migrate to lighter colors. This phenomenon is increased by humidity and temperature and is irreversible.
- Fabric pattern match seat to back or chair to chair. If pattern match is needed, please submit a Tailored Solutions request or contact HON Customer Support/Tailored Solutions with questions.

WARRANTY REQUESTS OR QUESTIONS?

Your HON Dealer is our mutual partner in supporting your warranty requests. To obtain service under this warranty, please contact your HON dealer. If you are not sure who your dealer is, please call HON Customer Support at 800.833.3964.

THAT'S YOUR HON FULL LIFETIME WARRANTY AS AN OWNER OF HON PRODUCT, THE WARRANTY EXPLAINED HERE IS YOUR SOLE AND EXCLUSIVE REMEDY. THERE ARE SOME EXCEPTIONS IF YOU PURCHASED THE PRODUCT FOR HOME OR PERSONAL USE WHICH ARE EXPLAINED BELOW. TO THE EXTENT ALLOWED BY LAW, THE HON COMPANY MAKES NO OTHER WARRANTY, EITHER EXPRESS OR IMPLIED, INCLUDING ANY WARRANTY OF MERCHANTABILITY OR FITNESS FOR A PARTICULAR PURPOSE. THE HON COMPANY WILL NOT BE LIABLE FOR ANY CONSEQUENTIAL OR INCIDENTAL DAMAGES.

A WORD ABOUT PURCHASES FOR HOME OR PERSONAL USE

Please note, this section only applies if you purchased your HON product for your home or for your own personal or family use. HON's warranties give you specific legal rights and you may have other rights, which vary from state to state. As a consumer purchaser, the complete exclusion of implied warranties noted in the above paragraph does not apply to you, however, to the extent allowed by applicable state law, the implied warranties are limited to the applicable term of the warranty. Some states do not allow the exclusion or limitation of incidental or consequential damages, so the above exclusion or limitation may not apply to you.

HON LIMITED 5-YEAR WARRANTY INFORMATION

HON.

The HON Company promises to repair or replace HON products or components covered under this warranty that are found to be defective in material or workmanship within five (5) years from the date of original purchase so long as you, the original purchaser, still owns it. This is your sole and exclusive remedy. This warranty is subject to the provisions below. It applies to the products listed here manufactured after January 1, 2018.

LIMITATIONS:

- Upholstery on chairs is warranted for two years from date of purchase.
- Damage caused by the carrier in-transit is handled under separate terms.

EXCLUSIONS:

This warranty does not apply and no other warranty applies to:

- Normal wear and tear, which are to be expected over the course of ownership.
- Modifications or attachments to the product that are not approved by The HON Company.
- Products that were not installed, used or maintained in accordance with product instructions and warnings.
- Products used for rental purposes.

SEATING USAGE

Normal commercial use for seating is identified as the equivalent of a single shift, forty-(40) hour workweek. To the extent that a seating product is used in a manner exceeding this, the applicable warranty period will be reduced in a pro-rata manner.

A WORD ABOUT COLOR VARIATIONS, FABRICS AND FINISHES:

The HON Company does not warrant the color-fastness or matching of colors, grains or textures of covering materials.

CUSTOMER'S OWN MATERIAL (COM)

Not available on HON products covered under the HON 5-year warranty.

TO THE EXTENT ALLOWED BY LAW, THE HON COMPANY MAKES NO OTHER WARRANTY, EITHER EXPRESS OR IMPLIED, INCLUDING ANY WARRANTY OF MERCHANTABILITY OR FITNESS FOR A PARTICULAR PURPOSE. THE HON COMPANY WILL NOT BE LIABLE FOR ANY CONSEQUENTIAL OR INCIDENTAL DAMAGES.

NOTICE TO PURCHASERS FOR HOME OR PERSONAL USE:

Federal law does not permit the exclusion of certain implied warranties for consumer products. Therefore, if you are purchasing this product for home or personal use, the exclusion of implied warranties noted in the above paragraph does not apply to you. Some states do not allow the exclusion or limitation of incidental or consequential damages, so the above limitation or exclusion may not apply to you. This warranty gives you specific legal rights, and you may also have other rights which vary from state to state.

This warranty applies only to products sold within the United States of America and the Commonwealth of Canada.

TO OBTAIN SERVICE UNDER THIS WARRANTY:

Your HON® Dealer is our mutual partner in supporting your warranty requests. By following the procedures outlined below, you can be assured of the best level of service. Please note: Consent of The HON Company must be obtained before any warranty work is performed. To obtain consent, please take the following steps:

- 1. Contact the Dealer from whom the product was purchased within 30 days of discovery of the defect. Be prepared to affirm that you are the original purchaser of the product and to provide the serial number(s) from the product in question.
- 2. Your Dealer will gather all pertinent information regarding the claim, inspect the product and contact a HON Company customer service representative. (Please allow a reasonable amount of time for inspection and review.)
- 3. If The HON Company affirms that the product in question is eligible under the conditions of the warranty as stated above, the customer service representative or another representative of the Company will determine whether to provide replacement parts, authorize repairs or replace the product.

7



ORDERING

Electronic ordering is the standard order process for HON. HON supports the following primary methods for the electronic transmission of orders and order related documents:

E-Ordering

Available in the HONReady portal at honready.hon.com. There are multiple options available for utilizing the E-Ordering application:

Integration with the standard Office Furniture business systems or other pre-approved proprietary software packages.

SIF file upload using fully optioned SIF files into the E-Ordering application.

Manual entry of line items into the E-Ordering application.

EDI-System to System Integration

With standard Office Product systems or other pre-approved proprietary software systems.

Training, technical set-up and support is available through our Customer Technology Services Team at **honready@honcompany.com.**

ORDER REQUIREMENTS

- Customer must provide complete and correct information, including complete model number, finishes, colors, options, and quantity.
- If a bid quotation or other special pricing applies, such information must be clearly stated on the order with applicable bid number or contract number.
- Order Management contact name and phone number.
- Delivery Appointment contact name and phone number at the dealership or installation company. HON does not accept orders with end user appointment contacts.
- Dealer Sales Representative, primary or multiple DSRs.
- "Best Date Available" for the entire order is standard service for HON. If eligible, other Date Requests may be requested and must be submitted with the order. Other Date Requests are subject to review by HON prior to acceptance:
 - "Ship After" requests are eligible on all order sizes
 - "Deliver On" requests are eligible for orders over \$140,000 list
- Additional services outside of HON's standard services may be available through HON's 'Enhanced Services' for a corresponding fee. Requested services from 'Enhanced Services' must be provided at time of order placement.
- The Company reserves the right to require electronic orders or charge \$50 fee per Purchase Order (PO) for manual order processing.
- Failure to provide complete and accurate information results in delayed order entry and acknowledgment. Incomplete orders will not be produced and will be returned to Dealer for correction.

ACKNOWLEDGMENT SERVICE

- E-mailed acknowledgments are available by customer request.
- An acknowledgment will be emailed the morning of the next business day, unless order is placed on credit or other order hold.
- The order will not receive an acknowledged shipment date until all order holds are released.

ORDER CHANGES OR CANCELLATIONS

For Order Changes or Cancellations, please contact Customer Support at 800-833-3964 or email OrderChanges@honcompany.com.

TERMS AND CONDITIONS

See **HON's Express Overview Guide** on **honready.hon.com** for more information about HON Express delivery, services and ordering information.

See *HON NOW* on **honready.hon.com** for more information about HON NOW delivery, services and ordering information.

g

INTEGRATED DESIGN SOLUTIONS

HON INTEGRATED DESIGN SOLUTIONS

Need design assistance? We can help! Our expert design staff will create a professional design package that is sure to put you one step ahead of the competition. And the best part is – it's free*!

AUDIT

We will check your drawing and parts list for accuracy. We verify quantity, specification accuracy, product compatibility and structural support.

PLAN & SPECIFY

We will provide a professional design package including a CAD furniture plan, 3-D line drawing and complete parts list based on the rough sketch and work order forms you supply.

VALUE ENGINEERING

We will optimize workstation layouts and propose potential cost saving measures to help your customer save money and make you more competitive and profitable.

RENDERING

We will create a photo realistic rendering of your furniture plan to help your customer visualize what their desired office space will look like.

*SPACE PLANNING (BILLABLE SERVICE)

Let our team do the creative work for you. Our low rates and expert staff will create a furniture layout and design that best suits your customer.

PLANNING TYPICALS

Quick planning ideas to share with your clients. Various settings showcasing desks, tables and workstations available in multiple formats. View them today under Design Resources on the HON Ready Portal.

CONTACT INTEGRATED DESIGN SOLUTIONS

Questions? Please reach out to your region's dedicated design. Not sure how to reach your designer? Send us a note at the email below.

E-Mail: integrateddesign@honcompany.com



MyProjects

A place for all HON Project Services

MyProjects provides one platform to access the full portfolio of HON services including:

- Plan & Specify
- Audit
- Product Modification
- Special Laminates
- Value Engineering
- Rendering
- Customer's Own Material
- Dual Fabric Applications
- Space Planning
- Special Paints
- Project Bid Pricing

Submit your request on the HON Ready Portal at honready.hon.com, MyProjects.

MyProjects Lead Time: 1-3 business days depending on complexity and size of your project.

TAILORED SOLUTIONS ORDERING INFORMATION

PRODUCT MODIFICATIONS

Modifications include structural and dimensional modifications to existing product and Dual Fabric Applications, when standard model is not available.

The HON Company, at its own discretion, may modify standard products to meet specific needs. Product specials can be requested on HON brand product only; Product specials are not offered on *basyx* by HON[®] products.

List prices contained in published list pricers are for standard catalog items only. Changes or alterations to catalog items other than those listed as catalog options are subject to additional charges. Pricing will only be furnished upon approval of the special request.

Requests to have the product produced in more than one fabric (e.g., fabric on the seat is different than the fabric on the back), are considered a Dual Fabric Applications request and follow the Product Modification request process within MyProjects.

SPECIAL LAMINATES

Special laminates include requests for laminates not available as part of The HON Company's standard offering. Requests for special laminates are subject to manufacturing approval and minimum order quantities. The HON Company approved special laminates will be subject to a designated up-charge per unit.

Requests for special laminates should be submitted through the MyProjects Application on the HON Ready portal. Pricing will only be furnished upon approval of the special request.

SPECIAL PAINTS

- The HON Company's paint matching equipment can match almost any color, excluding some metallic and whites.
- Special paint requests must be submitted on the HON Ready Portal MyProjects application.
- In order to request a paint sample, the customer must have a minimum order of 10 like product units. Any requests with less than that amount will not be processed.
 - For each new paint request, there will be a \$500 net charge. A sample of the exact color desired is required for matching and approval. The exception to the sample requirement is if the customer provides a Sherwin Williams® or PANTONE® color code. The HON Company will match the color and provide a production sample for the customer to review and approve.
 - If the customer is requesting a paint that has been previously matched, a painted match sample is provided with a \$100 net charge.

- Once the signed paint sample is received at The HON Company, the request will be approved.
- Each unique color or finish combination incurs a designated up-charge per color per order. For pricing, see individual pricer pages for eligible series and up-charges for Custom paints (all standard discounts/competitive project pricing applies).

Special note: Some custom colors could fall outside of this program due to production costs or not meeting The HON Company's quality standards. This could include Sherwin Williams developed colorants. The HON Company may apply additional charges to some colors which are costly to apply, and refuse some orders on colors that cannot meet The HON Company's high quality standards. The HON Company will notify the customer upon completion of The HON Company's evaluation if a change in price is required or rejection of the order.

DISCONTINUED PRODUCT

Requests for discontinued product require engineering evaluation, safety review, and testing to current standards prior to approval. Many discontinued products are not available for order. Requests for discontinued products should be submitted through the MyProjects Application on the HON Ready portal.

LEAD TIMES FOR SPECIALS PRODUCT

Lead times on orders containing specials are subject to production capacity and material availability. When possible, the customer should order special products separately to avoid extended lead times for standard products. Extended lead times will be noted on the specials request.

CHANGES TO SPECIALS PRODUCT

A special model will be provided for each approved special item to process orders. Once an order is placed, no changes or cancellations can be made to the order without approval from Tailored Solutions.

CONTACT TAILORED SOLUTIONS

Phone: 800.833.3964 and listen for Tailored Solutions offering on the menu.

Email: HONSpecials@honcompany.com

11

CUSTOMER'S OWN MATERIAL ORDERING INFORMATION

CUSTOMER'S OWN MATERIAL (COM) PROGRAM

Customer's Own Material (COM) is a request to use fabrics not available as part of HON's standard fabric offering. Manufacture to Supply (MTS) and Dealer to Supply (DTS) are the two ordering methods. The HON Company has partnered with fabric manufacturers to provide competitive pricing and selection through the MTS program. MTS will be the standard offering unless The HON Company is unable to procure the fabric. If there is a DTS request submitted, The HON Company will advise at the time of the request if DTS is available.

CUSTOMER WARRANTY EXCLUSION

The HON Company shall have no responsibility for the condition, quality, value, performance, physical properties, or any other aspects of the COM.

The HON Company shall have no liability for any damages, injuries, or losses to the customer or to any third party that shall be caused by any COM or product modification, and the customer shall hold The HON Company harmless for all liability.

The HON Company assumes no responsibility for the overall appearance, flammability, normal durability, colorfastness, or any other quality of the COM or product modification after its application on a HON product beyond normal quality standards. The HON Company reserves the right to reject a COM fabric if the quality of the COM is not satisfactory for the product. Should this occur, the customer will be notified with an explanation of the issue.

The HON Company is not responsible for fabric that has become obsolete at the COM supplier, that is of poor quality, or that is delivered late to The HON Company from the COM supplier. The HON Company is not responsible for excess yardage created by DTS orders and reserves the right to dispose of the excess fabric.

As a standard HON does not pattern match any standard, partnership or COM fabric, therefore pattern match is not applicable under warranty. If pattern match is needed please submit a Tailored Solutions request or contact HON Customer Support/Tailored Solutions once your COM has been approved.

COM TESTING

As a result of recent legal requirements, The HON Company will need to obtain specific information from the fabric supplier about treatments and chemicals used in the fabric. To the extent the supplier is unwilling or unable to provide the necessary information, could extend the testing lead time of the request.

To check if a COM has been tested previously, utilize the COM Search Tool on the HON Ready Portal > Design Resources > Textiles & Finishes section using the following information:

- COM Supplier's Name
- Fabric Pattern Name
- Color Name
- If the COM fabric has been tested and previously approved, the COM will not need to be re-tested unless testing standards have changed, fabric is to be used on a different

series, or direction of the fabric has changed from what was previously approved. Please note that Panel product must be approved for each model and color.

• If the pattern has previously been tested and approved, but not in the specific requested color, the customer will need to request an order code for that color only. No further testing will be necessary since the pattern has already been approved.

If the fabric has not previously been tested, the customer must enter the COM request on the HON Ready Portal > Textiles & Finishes > COM Search Tool.

Your name, company name, and email will be prepopulated fields. The secondary email, project name, and bid/contract number are optional information. The supplier, pattern, and color will show a list by clicking in the box and entering the first letter of the name and these are free form text boxes. Once that information is entered click add. (Multiple series can be added to the same request if they are the same supplier, pattern, and color.) Then click submit.

An email will be sent to the requestor stating the COM Request was successfully submitted. Up to four emails could be received: submitted, testing materials requested, in testing, and final approval/denial with price grade and fabric code. The testing process takes approximately 48 hours.

COM yardage in the pricer is shown as pattern cut only.

COM TESTING — CAL 133 TESTING INFORMATION

The customer is responsible for ensuring that the COM fabric is certified to meet all flame-retardant requirements. All COM seating fabric must, at minimum, meet CAL 117 requirements. If the customer requires the chair be tested to meet the fire safety standards of CAL 133, additional testing and information is required.

All CAL 133 requests must be submitted through the MyProjects application on the HON Ready Portal. Each request must be entered separately since each request will need to be tested individually.

Once the supplier provides the required to The HON Company, testing will begin. The customer will receive approval or denial information upon completion of testing.

If the test is approved, a specific model number including "FC" at the end will be provided with an appropriate price.

MTS COM

As previously mentioned, MTS is the primary COM method.

If the COM fabric has not been tested, a COM request must be submitted on the HON Ready Portal.

For MTS orders, The HON Company will procure fabric needed for both testing and production phases. Should The HON Company not be able to obtain fabric yardage, the customer will be contacted.

CUSTOMER'S OWN MATERIAL ORDERING INFORMATION

When testing has been completed, the customer will be notified by the COM team of the test results. If the COM is approved, The HON Company will provide a COM tracking order code for MTS. That tracking code is required on the order in place of the standard fabric code.

If approved, MTS product will be assigned an appropriate fabric grade for pricing. The pricing can be found on the HON Ready Portal > Design Resources > Textiles & Finishes. (All standard discounts/competitive project pricing applies).

Written COM price quotes are valid for 90 days after the issue date.

DTS COM

DTS COM is only available if the COM fabric cannot be procured by The HON Company. If the fabric can be procured by The HON Company, the customer will be contacted to switch to MTS or cancel the request.

If your fabric is not listed as approved, and it is not a Partnership fabric you may request a "Dealer to Supply" code. Select the "Request COM Test" link on the COM Search website. Your name, company name, and email will be prepopulated fields. The secondary email, project name, and bid/contract number are optional information. The supplier, pattern, and color will show a list by clicking in the box and entering the first letter of the name and these are free form text boxes. Once that information is entered click add. (Multiple series can be added to the same request if they are the same supplier, pattern, and color.) Then click submit.

An email will be sent to the requestor stating the COM Request was successfully submitted. Up to four emails could be received: submitted, testing materials requested, in testing, and final approval/denial with price grade and fabric code. It's rare actual test yardage is required. Testing is mainly done by reviewing the attributes of the fabric. The testing process takes approximately 48 hours.

If the COM has not been tested, a COM request must be submitted on the HON Ready Portal > Design Resources > Textiles & Finishes.

When testing has been completed, the customer will be notified by the COM team of the test results. If the COM is approved, The HON Company will provide a COM tracking order code. That tracking code is required on the order in the place of the standard fabric code.

DTS product is priced at the following grades (all standard discounts/competitive project pricing applies):

- Chairs are a Grade 4
- Panel product is a Grade D

Written COM price quotes are valid for 90 days after the issue date.

COM LEAD TIME

Ship dates will be based on fabric receipt and The HON Company's standard lead time. All fabric must be properly tagged and shipped to the appropriate producing location (provided in the approval email).

- Specific to DTS orders, COM orders will not receive a ship (acknowledged) date until The HON Company has the fabric in its possession for production.
- Specific to DTS orders, the customer may send the required yardage for the order to the address listed on the approval email to arrive no sooner than 4 weeks in advance of the acknowledgment date.

HON will make every effort to locate mis-directed COM shipments on behalf of the customer. However, The HON Company will not be responsible for any COM received without a tracking number or incorrectly shipped by the fabric vendor to an incorrect producing facility.

COM ORDERING INFORMATION

The following information must appear on or accompany the product purchase order:

- Approval tracking number and the customer's purchase order number
- COM supplier, pattern, and color name/number
- Mark "Manufacture to Supply" or "Dealer to Supply"

The packing list for the COM must include the following information when The HON Company receives the shipment for production:

- Dealer or Wholesaler Name
- Purchase order number submitted to The HON Company
- Fabric name
- Yardage shipped
- Approval ordering code

If The HON Company receives fabric with incorrect labeling that cannot be linked to an order, The HON Company will hold the fabric for up to 7 days while the COM team attempts to identify the order. After 7 days, The HON Company will return the fabric to the sender.

Specific to DTS orders; the customer should send only the amount needed for the order. Excess yardage will be disposed of at The HON Company's discretion.

CHANGES TO COM PRODUCT

Once a COM product is ordered, no changes or cancellations can be made to the COM product without approval from the HON COM team.

CONTACT COM TEAM

Phone: 800.833.3964 and listen for COM TEAM offering on the menu.

COM Email: HONCOMTeam@honcompany.com

PARTNERSHIP TEXTILE INFORMATION

Partnership Textiles is the result of The HON Company's partnership with textile industry leaders Camira, Maharam, Stinson, and Ultrafabrics, LLC. The extensive collection of design-driven textiles create a superior offering at a great value. Partnership Textiles significantly updates HON's offering, expanding it with fresh and exciting options.

- Fabric Warranty: Partnership Textiles are covered by HON's Full Lifetime Warranty.
- Lead Times: Orders specified with Partnership Textiles will be acknowledged based on the supplier's availability and delivery schedule.
- Availability: The HON Company will regularly introduce new Partnership Textiles and reserves the right to change the offering at any time.
- Fabric Cards: A curated set of Partnership Textiles are carded jointly by HON and the supplier.

Camira

• Blazer

Maharam

- Lariat
- Manner, Medium, Messenger, Metric
- Value Reference 5

Stinson

- Edge
- Flow
- Habitation
- Reliance III
- Square One

Ultrafabrics, LLC

- Brisa
- Ultraleather Pro
- Fabric Memo Samples: Please contact the supplier directly: Maharam: (800) 645-3943 Stinson: (800) 841-6279 Ultrafabrics: (877) 309-6648

HON BRANDED, PARTNERSHIP AND COM PATTERN MATCH

 Seat to Back Pattern Match provides alignment of patterns or stripes on chair front surfaces. Additional yardage may be required depending on pattern repeat. If Seat to Back Pattern Match is needed, please contact HON Customer Support/ Tailored Solutions. Upcharges are limited to the following product series: Endorse[®] Lounge Seating, Flock[®] Collaborative Seating, Grove[®] Seating, Invitation[®] Lounge Seating, Soothe[®] Seating.

Single Chair
Two-seat Chair
Three-seat Chair

\$45.00 ea. list upcharge \$60.00 ea. list upcharge \$75.00 ea. list upcharge

 Chair to Chair Pattern Match provides identical pattern alignment from unit to unit and is available with an upcharge. Chair to Chair Pattern Match is reviewed on a case by case basis as several factors are reviewed to determine additional yardage required, including repeat and pattern direction. If Chair to Chair Pattern Match is needed, please contact HON Customer Support/Tailored Solutions.



ENVIRONMENTAL STATEMENT

Clearing the air.

In 2006, The HON Company became the world's first office furniture manufacturer to have products certified under the Indoor Advantage™ program. Virtually all manufactured products emit chemical compounds into the air. Indoor Advantage™ certification helps assure customers that certified products will help improve the air quality within their offices and workspaces.

Developed by SCS Global Services, Indoor Advantage™ evaluates products against indoor air quality standards, like ANSI/BIFMA Furniture Emissions Standard, X7.1. The ANSI/BIFMA X7.1 standard allows manufacturers to test individual components, as well as complete products for emissions from volatile organic compounds (VOCs). This allows us to identify problematic materials and phase them out of our products.

Indoor Advantage™ certified products meet the LEED v4 credits for low-emitting materials.

Indoor Advantage[™] offers two levels of certification:



On the level[®].

level[®], the BIFMA e3 Sustainability Standard, was developed in response to increasing demand for proof that manufacturers were living up to their environmental claims. level[®] is a multiattribute sustainability certification label for products that have met criteria in four categories of impact: Materials, Energy and Atmosphere, Human and Ecosystem Health, and Social Responsibility.

level® offers three levels of certification:






Products that meet these specifications are identified throughout this publication with the following icons:

Certified SCS Indoor Advantage™









IMPORTANT INFORMATION

HON. EXPRESS

- Simple
- Affordable
- Fast
- Easy

Your go-to for office furniture delivered fast at an affordable price. Simple to sell and easy to assemble. Add the confidence you'll receive from our industry-leading warranties all **delivered in 5 business days or less**.

HON NOW™

NOW THAT'S FAST

Getting your business up and running fast with HON NOW. Easy to plan, order and install. It's your workstation, your way. Providing small project solutions delivered in 5 days or less.

GSA CONTRACT INFORMATION

Model numbers identified with the verbiage **"Open Market"** are not offered on HON's GSA contract GS-27F-0015S. Model numbers identified with the following verbiage "Must be purchased with a configurable end product. If ordered separately, not on GSA contract" is to mean that these configurable components or options:

- Have no functionality or capability without being integrated into an end product, and
- Are not separately orderable; an eligible Schedule ordering activity may only purchase them with a configured system that is on contract.

HON CUSTOMER SUPPORT CONTACT INFORMATION

Nationwide CS Phone - (800) 833-3964 Nationwide Product Solutions Team/Phone - (800) 336-8398 Nationwide Order Entry - email: HONOE@honcompany.com HON Express - email: HONOE@honcompany.com (subject line: Express Order) Government CS Phone - (800) 466-8694 GSA Team: HONGSATEAM@honcompany.com GSA Order Entry: HONGSAOE@honcompany.com Integrated Design Solutions - (800) 433-7264 HON Online Order Support - HONReady@honcompany.com DASH (transportation and delivery assistance) - (800) 334-8057 HON Literature Fulfillment Phone - (800) 466-4808 HON Literature Fulfillment Fax - (800) 466-1865





THE FOLLOWING ICONS ARE USED THROUGHOUT THIS PUBLICATION



Meets or exceeds ANSI/BIFMA and ISTA performance standards



Certified SCS Indoor Advantage™ See page 15 for more details.



Complies to the BIFMA e3 Sustainability Standard. See page 15 for more details.



Caution



Easy to assemble



Shippable by small-package carrier



Wheel-chair compatible



Soft-tread caster option available



Readily Available. For additional lead time information see page 21.



Available within a "standard" or "extended" lead time. For additional lead time information see page 21.



May have extended lead times. For additional lead time information see page 21.



Product shipped four to a carton

Product shipped two to a carton



Fire Code



Core Product Line



ColorCorrect[®] Eligible Product



Product scheduled for discontinuation



DE-EMPHASIZED: Product or fabric/surface material is de-emphasized, effective date as noted. Not carded. View online at honready.hon.com



Proudly Made in the USA. See page 5 for more details.



Proudly Designed, Engineered & Assembled in the USA. See page 5 for more details.



Warranted for multiple shift use, 24 hours a day 7 days a week

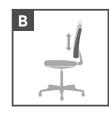
SEATING FUNCTIONS

Work/task chairs need to be adjusted to deliver optimum support. Cross-reference the letter key below to identify the chairs in this section that best meet your needs.

PROPORTIONAL ADJUSTMENTS

These controls adapt the dimensions of the chair to fit the user.





A. Pneumatic seat height adjustment — Regulates height of chair relative to floor. **B. Back height adjustment** — Positions lumbar support within a fixed range.



C. Seat depth adjustment — Positions chair back relative to seat.

С



- Seat cushion travels forward and back, then locks into position.

ARM OPTIONS

These adjustments accommodate different sized users and support keyboarding.



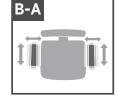
Q. Adjustable height arms — Provide improved upper-torso support. Can be adjusted periodically to relieve strain and provide variety.



S. Height and width adjustable arms — Controls both height and width of arms for optimum comfort.



T. Loop arms — Largely specified for aesthetics. Frequently used in management settings.



B-A. All-adjustable arms — Arms adjust in height, width, and depth.

SEATING FUNCTIONS

POSTURE CONTROLS

The controls modify the position and angle of the seat and back to respond to changing tasks.



E. 360° Swivel



F. Tilt — Pivot point located directly above center of chair base.



G. Mid-range knee tilt — Pivot point located slightly ahead of center of chair base. Allows user to recline at a slightly more relaxed angle than conventional tilt.



H. Knee tilt — Pivot point located near front edge of chair. Allows user to keep feet flat on floor while chair reclines.



I. Synchronized knee tilt — Back reclines at a 2-to-1 ratio to seat angle. Pivot point located near front edge of chair.



J. Synchro-tilt — Back reclines at a 2-to-1 ratio to seat angle. Allows user to recline while keeping seat cushion relatively level to floor.



K. Tilt tension — Controls rate and ease of recline.



L. Tilt lock — Locks out tilt function when chair is in upright position.



M. Posture mechanism/ lock — Back angle adjusts independently of seat, and can be locked in an infinite number of positions within a fixed range.



N. Multi-task control — Adjusts seat and back angles independently with a single lever (infinite locking within a fixed range).



O. Asynchronous control — High performance system with three levers to modify: angle of back relative to seat, tilt (free float or infinite locking) and forward tilt.



W. Integral lumbar support — Easily adjusts to enhance comfort.



X. Dual-clutch posture control — Adjusts seat and back angles independently with two levers (infinite locking within a fixed range).



A-C. Synchronized tilt — Back reclines at a 2.5 to 1 ratio to seat angle. Variable lock.



A-D. Side tilt tension — Controls rate and ease of recline. Conveniently located on the right side.



A-E. Back reclines at a 2 to 1 ratio to seat angle. Back angle adjusts independently of seat and can be locked in infinite number of positions within a fixed range.



FABRIC PATTERNS & CODES

- For additional HON to Supply COM fabric grade pricing, go to honready.hon.com and search on the HON to Supply COM link.
- All specifications in this publication are based on the latest product information available at the time of print.
- Certain dyes (including clothing and accessory dyes such as those used on denim jeans) may migrate to lighter colors. This phenomenon is increased by humidity and temperature and is irreversible. The HON Company LLC does not assume responsibility for dye transfer caused by external contaminants.
- COM Ordering Information and pricing on page 13.
- See page 14 for Partnership Textile program information.
- All standard fabrics are carded. Cards are available through HON Literature Fulfillment.
- Remember to add an FC to the base model number when fire code fabric is selected. New Models with FC Fire Code suffix meet CA Technical Bulletin 133. See pages 28-31 for available models/fabrics.
- Fabrics and foam meet requirements for CAL-TB 117-2013.
- Fire Code fabrics with FC foam meet requirements for CA Technical Bulletin 133.

LEAD TIMES

THE FOLLOWING ICONS ARE USED TO DENOTE FABRIC OPTION LEAD TIMES

FABRIC/FINISH LEAD TIME INDICATOR



Fabric is readily available. Products using these fabrics will receive the best available product lead time and are a good option for standards programs as they will be in the HON portfolio for several years. Go to **honready.hon.com** and search **"lead time"** for product lead times by series.



Fabric is available within standard lead times. Products using these fabrics will receive a "standard" or "extended" lead time. The lead time will be determined by the combination of product and fabric. Go to **honready.hon.com** and search **"lead time"** for product lead times by series.

Fabric may have extended lead times. Products using these fabrics will typically have a 4+ week lead time. Go to **honready.hon.com** and search **"lead time"** for product lead times by series.

HON EXPRESS QUICK SHIP PROGRAM

For the full list of products delivered in 5 business days or less, visit honready.hon.com.

PRODUCT LEAD TIMES

Standard lead times for products are between 2-4 weeks. For current exceptions to our standard lead time, go to the **honready.hon.com** and search **"lead time."**

In order to establish accurate expectations for your project, please review this listing prior to submitting your purchase order.

Lead time calculation begins when order is free from any holds (i.e., bad lines, material, credit, etc.).

Please note, these production lead time estimates do NOT include delivery time. All published lead times are estimates, not guarantees of delivery.

For further information concerning lead times, please contact HON Customer Support via email **HONTeamBox@honcompany** or by phone at **800-833-3964**.

continued

UR50

♦ Sunrise

GRADE 1

GRADE1

ATTIRE	AI
🔶 Blaze	AI42
🔶 Blue Lagoon	AI90
Crimson	AI62
Fatigue	AI76
🔷 Ivy	AI82
🔶 Lithium	AI19
🔷 Onyx	AI10
🔷 Sable	AI49
🔷 Taupe	AI26
Turquoise	AI96

ACCF

ACCM

ACCM10

ACCF10

BLACK FABRIC

Black	
BLACK MESH	
🔷 Black	

CENTURION	CU
Apricot	CU47
🔶 Bark	CU25
🔶 Black	CU10
Espresso	CU49
🔶 Fog	CU03
🔶 Frost	CU22
Goldenrod	CU27
🔶 Indigo	CU06
🔶 Iris	CU50
🔶 Iron Ore	CU19
🔶 Jade	CU83
🔶 Marsala	CU63
Morel	CU24
🔶 Navy	CU98
Peacock	CU97
🔶 Pear	CU84
🔶 Ruby	CU67
Sapphire	CU09
COMDASS	COMP

COMPASS	COMP
🔷 Beach	COMP16
Bittersweet	COMP46
Chocolate	COMP49
🔶 Ink	COMP10
🚯 Meadow	COMP82
🔶 Midnight	COMP90
Putty	COMP22
🔷 Ruby	COMP62
🚯 Sterling	COMP19
🔷 Taupe	COMP26
🔷 Tide	COMP96

COMPASS FOAM*	COMF
Bittersweet	COMF46
lnk	COMF10
Meadow	COMF82
Midnight	COMF90
Putty	COMF22
Sterling	COMF19
*This fabric available for	
Upholstered Back mode	els only.
CONTOURETTE	
POLYURETHANE	UR
Baltic	UR94
🚯 Beach	UR23
🔶 Black	UR10
Bordeaux	UR63
🗘 Buff	UR22
Cloud	UR18
🗘 Coffee Bean	UR49
Crater	UR51
🚯 Flame	UR62
🔶 Graphite	UR19
🔶 Iron	UR20
🔷 Luggage	UR26
🗘 Marine	UR92
🔶 Navy	UR95
Nimbus	UR93
🔶 Ocean	UR96
🗘 Pumpkin	UR42
🗘 Quarry	UR24
🕈 Red	UR64
🗘 Safari	UR27
🔷 Sage	UR82
🔶 Steel	UR21
♦ Storm	UR17
🔷 Taupe	UR28
A - I	

Trunk

GRADE 1	continued	
DAPPER	DAPR	
🔶 Ash	DAPR20	•
🔷 Azalea	DAPR95	0
🔷 Breeze	DAPR06	•
🔷 Canvas	DAPR25	•
🔷 Currant	DAPR00	0
🔶 Emerald	DAPR75	•
🔷 Fawn	DAPR35	•
🔷 Fern	DAPR85	
🔷 Jewel	DAPR08	•
🔷 Marigold	DAPR65	¢
🔶 Onyx	DAPR10	•
Orchid	DAPR90	
Peony	DAPR50	•
Pool	DAPR05	•
Rose	DAPR40	¢
Sapphire	DAPR07	¢
Scarlet	DAPR45	0
🔷 Sepia	DAPR30	¢
♦ Slate	DAPR15	4
Sorbet	DAPR55	
Spice	DAPR60	Q
Spring	DAPR80	•
Varsity	DAPR09	•
🚯 Zest	DAPR70	¢
HAMILTON	HAML	
🔶 Azure	HAML10	•
🔶 Biscotti	HAML11	•
🔶 Cabernet	HAML08	¢
🔶 Carolina	HAML21	•
🔶 Charcoal	HAML17	
Chocolate	HAML13	0
Cloud	HAML18	¢
🔶 Dane	HAML16	¢
Dusty Rose	HAML07	
🔶 Esmeralda	HAML06	
🔶 Fern	HAML04	¢
Fresh	HAML03	•
🔶 Granola	HAML19	
♦ Lilac	HAML14	¢
♦ Lime	HAML05	
Lipstick	HAML09	
Oxford	HAML20	
Passion Fruit	HAML02	
Pepper	HAML15	
Powder	HAML12	

HAML01

GRADE 1	continued
INERTIA	NR
Amethyst	NR61
♦ Bronze	NR28
Calypso	NR98
🗘 Cherry	NR66
🛇 Clover	NR74
🔶 Cobalt	NR91
Coffee	NR49
🕨 Fog	NR19
🗘 Fuchsia	NR63
🗘 Gecko	NR76
🗣 Glow	NR27
🔶 Leaf	NR75
🗘 Lime	NR82
🕨 Loft	NR22
🗘 Mandarin	NR47
🗘 Meteor	NR30
🛇 Mulberry	NR60
🗘 Mustard	NR26
Nickel	NR23
Onyx	NR10
🗘 Regatta	NR90
Shadow	NR20
Surf	NR96
🗘 Tangelo	NR46
OPTIC	OP
🗘 Aurora	OP72
🚯 Bark	OP24
🗘 Canopy	OP84
🗘 Char	OP49
🛇 Dune 🛞	OP16
🛇 Forest 🛞	OP82
🗘 Ruby	OP42
🗘 Sand	OP17
🗘 Sky	OP83
🔶 Slate	OP19
🗘 Sprout	OP74
Starry Night	OP11
Storm	OP56
🔷 Wildfire	OP66

Fabric is de-emphasized.

WP87

GRADE 2

Fossil

Iron

Linen

Relic

Heirloom

APPOINT SEATING	PNS
Blackberry	PNS012
Bronze	PNS002
Carbon	PNS002
Cherry	PNS010
Espresso	PNS003
Framboise	PNS011
🔶 Jet	PNS007
🔶 Lawn	PNS005
🔶 Mandarin	PNS009
Morel	PNS001
🔶 Platinum	PNS004
Turquoise	PNS006
CLYDE	CLYD
🔷 Antique	CLYD04
Artifact	CLYD01
Blacksmith	CLYD10
🔷 Claret	CLYD13
🔷 Craftsman	CLYD08
🔷 Crate	CLYD12

CLYD02

CLYD05

CLYD11

CLYD14

CLYD06

• • • • • • • •	
Seasoned	CLYD03
🔷 Trestle	CLYD07
🔷 Weathered	CLYD09
DOTTY	DOT
🔷 Berry	DOT62
🔷 Black	DOT10
🔷 Candy	DOT63
🔷 Crimini	DOT28
🔷 Gelato	DOT34
🔶 Indigo	DOT31
🔷 Mosaic	DOT26
🔶 Onyx	DOT35
🔶 Park	DOT83
🔷 Peat	DOT24
🔷 Peony	DOT32
🔷 Pewter	DOT19
🔷 Sepia	DOT49
🔶 Suit	DOT20
Sunflower	DOT33
🔶 Tailor	DOT21
🔶 Tide	DOT90
Toffee	DOT76
🔷 Tomatillo	DOT82
🔷 Velum	DOT29
🔷 Violet	DOT30

GRADE 2	continued
RUSH	RUSH
Anchor	RUSH07
🔷 Basil	RUSH16
Blueberry	RUSH10
🔷 Flamingo	RUSH21
🔷 Greenery	RUSH15
🔷 Greyhound	RUSH06
🔷 Marina	RUSH13
🔷 Merlot	RUSH19
🔶 Midnight	RUSH11
🔷 Mint	RUSH09
Mulberry	RUSH18
Pumice	RUSH01
V Punch	RUSH20
🚯 Sage	RUSH14
Salsa	RUSH24
Sand	RUSH05
Seal	RUSH08
Soot	RUSH02
Stout	RUSH02
Sunshine	RUSH23
 Tapestry 	RUSH04
Tiger	RUSH22
Vintage	RUSH17
Vintage Wave	RUSH12
V Wave	RUSHIZ
SEED	SED
Apple	SED11
Ash	SED15
Cardinal	SED09
Cinder	SED17
Cream	SED12
Driftwood	SED13
🚯 Harbor	SED10
🔷 Onyx	SED18
🔷 Smoke	SED16
🕈 Truffle	SED14
SPIN SEATING	SPNN
Alabaster	SPNN02
Cavern	SPNN03
Cobblestone	SPNN04
Ember	SPNN06
🚯 Flame	SPNN07
Heron	SPNN13
♦ Oat	SPNN01
Ocean	SPNN12
Plum	SPNN15
	SPININIS SPNN11
Raven	SPNN10
Raven Rhubarb	SPININIO SPNN14
	SPININI4 SPNN08
▼ TOPIC	SPININU8

♦ Willow

GRADE 2	continued
WHISPER VINYL	WP
Antelope	WP20
Black	WP40
🚯 Bone	WP17
🚯 Bordeaux	WP26
🔷 Brick Red	WP99
🔷 Camel	WP18
🔷 Cappuccino	WP21
🔷 Carotene	WP97
🔷 Cashew	WP29
🔷 Cerulean	WP36
🔷 Charcoal	WP39
🔷 Cinnamon	WP25
🔷 Cognac	WP62
🔷 Cucumber	WP88
🔶 Elephant	WP38
Espresso	WP49
🔶 Fawn	WP91
🔷 Fog	WP100
🔶 Forest	WP82
🔷 Gravel	WP19
🔷 Indigo	WP86
🔶 Luggage	WP23
🔶 Mahogany	WP93
🔶 Mallard	WP90
🔶 Merlot	WP27
🔶 Molten	WP98
🔶 Navy	WP37
🔷 Ochre	WP96
🔶 Paradise	WP85
🔶 Patina	WP34
🔶 Pewter	WP83
🔶 Putty	WP84
🚯 Salsa	WP42
🔷 Sangre	WP28
Sassafras	WP89
Storm	WP92
Truffle	WP95

V Zest

SPNN05

GRADE 3	
	1011
	ISN
♦ Black	ISN001
Blue Jay	ISN007
♦ Fire	ISN004
♦ Jungle	ISN008
🛇 Lake	ISN006
🛇 Lead	ISN002
Limestone	ISN041
🛇 Ocean	ISN005
♦ Silver	ISN003
🛇 Smoke	ISN020
🛇 Tundra	ISN011
PURL	PURL
🔷 Alpaca	PURL08
🚯 Braid	PURL10
🔷 Deep	PURL12
🔶 Graze	PURL05
🔶 Loom	PURL06
🔷 Needle	PURL07
🔷 Pasture	PURL02
🔷 Ranch	PURL04
🔷 Shuttle	PURL09
🔶 Skein	PURL01
🔷 Thistle	PURL11
Yearling	PURL03

GRADE 3	continued
SILVERTEX [™] VINYL	SX
🔷 Acid	SX34
🚯 Basil	SX20
🔷 Bazaar	SX37
Blackberry	SX17
Borscht	SX15
Bottle	SX21
🚯 Bronze	SX32
🔶 Carbon	SX23
Celery	SX19
🔷 Champagne	SX08
Chestnut	SX10
🔷 Cream	SX07
🔷 Crème de Menthe	SX33
🔷 lce	SX06
Imperial	SX38
🔶 Jet	SX05
🚯 Lagoon	SX02
Limoncello	SX42
🔷 Luggage	SX13
🔷 Mandarin	SX11
🔷 Marine Blue	SX01
🔷 Marsh	SX31
🔷 Meteor	SX24
🔷 Mocha	SX25
🔷 Neutra	SX30
🔷 Peat	SX35
🔶 Plata	SX39
Рорру	SX12
Raspberry	SX16
🔷 Sage	SX18
Sapphire	SX04
♦ Sterling	SX40
🔷 Storm	SX22
Taupe	SX09
Turquoise	SX03
🔷 Umber	SX14
V Zest	SX41

GRADE L

DENVER LEATHER	SS
🔶 Black	SS11
🚯 Brick	SS62
🔷 Chocolate	SS49

For a complete list of fabrics, including partnership fabrics, go to hon.com/fabricsandfinishes.

ORDERING INFORMATION

Steel Seating							Stand	ard F	abric	Selec	tions	by Se	eries v	vith P	rice (Code	and F	abric	Mate	rial					
	1	1	1	1	1	1	1	1	1	1	1	1	1	1	2	2	2	2	2	2	2	3	3	3	L
	A	B	٨٨	GA	WW	EA	S	COMP	COMF	Я	DAPR	HAML	Ň	ø	PNS	CLYD	рот	RUSH	SED	SPNN	WP	ISN	PURL	SX	SS
Model/Series	Attire	Black & Burgundy Vinyl	Black, Charcoal, Burgundy, & Navy Fabric	Black, Crimson, & Navy Fabric	Black Sandwich Mesh Fabric	Black Vinyl	Centurion	Compass	Compass Foam C	Contourette Polyurethane	Dapper	Hamilton	Inertia	Optic	Appoint Seating	Clyde	Dotty	Rush	Seed	Spin Seating S	Whisper Vinyl	In Season	Purl	Silvertex [™] Vinyl	Denver Leather
Accommodate*	•						•	•		•	•	•	•	•	•	•	•	•	•	•	•	•	•	•	•
Adjustable Task/Lab Stool						•																			
Boda™					•																				
Ceres [®] Series	•						•	•		•	•	•	•	•	•	•	•	•	•	•	•	•	•	•	•
ComforTask [®] 5900 Series	•						•	•		•	•	•	•	•	•	•	•	•	•	•	•	•	•	•	
Convergence*	•						•	•		•	•	•	•	•	•		•	•			•	•	•	•	
Endorse [®] Lounge	•						•	•		•	•	•	•	•	•	•	•	•	•	•	•	•	•	•	•
Endorse® Task	•						•	•		•	•	•	•	•	•	•	•	•	•	•	•	•	•	•	•
Flock**	•						•	•		•	•	•	•	•	•	•	•	•	•	•	•	•	•	•	•
Flock [®] Round Lounge HFLRC1/DF and Stool HFSS7							•	•		•	•	•	•	•	•	•		•	•	•	•	•	•	•	•
Gamut [®] 2070 Series							•	•		•	•	•	•	•	•	•	•	•	•	•	•		•	•	
Grove®							•	•		•	•	•	•	•	•	•	•	•	•	•	•	•	•	•	•
Ignition [®] Series	•						•	•		•	•	•	•	•	•	•	•	•	•	•	•	•	•	•	• (Black Only)
Invitation [®] Lounge Series	•						•	•		•	•	•	•	•	•	•	•	•	•	•	•	•	•	•	•
Lota® H2281 / H2283 / H2285			•																						
Lota® H2282 / H2284	•						•	•		•	•	•	•	•	•	•	•	•	•	•	•	•	•	•	
Motivate®	•						•	•		•	•	•	•	•	•	•	•	•	•	•	•	•	•	•	•
Nucleus [®] Series	•						•	•		•	•	•	•	•	•	•	•	•	•	•	•	•	•	•	•
Pagoda [®] 4070/4090 Series ^{**}	•						•	•		•	•	•	•	•	•	•	•	•	•	•	•	•	•	•	
Park Avenue Collection [®] 5020 Series	•						•	•		•	•	•	•	•	•	•	•	•	•	•	•		•	•	•
Perpetual [®] Nesting	•						•	•		•	•	•	•	•	•	•	•	•	•	•	•		•	•	
Pillow-Soft* 2090 Series		•					•	•		•	•	•	•	•	•	•	•	•	•	•	•		•	•	
Purpose®							•																	•	
Quotient*	•						•	•		•	•	•	•	•	•	•	•	•	•	•	•	•	•	•	
Solutions Seating [®] 4000 Series	•						•	•		•	•	•	•	•	•	•	•	•	•	•	•	•	•	•	
Solve*	•						•	•	•	•	•	•	•	•	•	•	•	•	•	•	•	•	•	•	• (Seat Only)
Soothe®	•						•	•		•	•	•	•	•	•	•	•	•	•	•	•	•	•	•	
Soothe® High Back & Recliner																						•		•	
Volt® 5700/5710 Series				•																					
Volt [®] 5720/5730 Series	•						•	•		•	•	•	•	•	•	•	•	•	•	•	•	•	•	•	
7800 Series	•						•	•		•	•	•	•	•	•	•	•	•	•	•	•		•	•	
Credenza/Pedestal Cushions	•						•	•		•	•	•	•	•	•	•	•	•	•	•	•	•	•	•	

*Flock® chair model HFLRC1 has fabric limitations, please see the Flock® seating pages 92-101 for details.

**Pagoda® wood back models available in Harvest (C), Natural Maple (D), Shaker Cherry (F), Bourbon Cherry (H) and Mahogany (N) only.

ORDERING INFORMATION

- Seating pages are now arranged in alpha, then numeric, order.
- All specifications in this publication are based on the latest product information available at the time of print.
- COM Ordering Information and pricing on page 13.
- Remember to add an FC to the base model number when fire code fabric is selected. New Models with FC Fire Code suffix meet CA Technical Bulletin 133. See pages 28-31 for available models/fabrics.
- Wood components are well-seasoned select hardwoods, chosen for their strength, their ability to machine well and their superior uniformity of stain and finish.
- Chairs with leather feature matching vinyl backs and vinyl seat bottom when applicable (Non-contact areas are vinyl).

OPTIONS

CODES

В

Models H6551, H6552: Nail Trim around the Seat Add \$25.00 upcharge.

FIRE CODE (CAL133)

Refer to CAL133 Compliant Seating matrices on pages 28-31 for a list of compliant models and fabrics. Add FC to the base model number. Examples: STANDARD: H2111.J.AB10 FIRE CODE: H2111FC.J.AB10

Wood Seating				Finis	h Codes				Standard Fabric Selections by Series with Price Code and Fabric Material																				
									1	1	1	1	1	1	1	1	1	1	2	2	2	2	2	2	2	3	3	3	L
Model/Series									AI	Vinyl EB	cu	COMP	COMF	rethane UR	DAPR	HAML	NR	OP	PNS	CLYD	рот	RUSH	SED	SPNN	WP	ISN	PURL	SX	SS
	Bourbon Cherry	Cognac	Harvest	Mahogany	Mocha	Natural Maple	Pinnacle	Shaker Cherry	Attire	Black & Burgundy Vinyl	Centurion	Compass	Compass Foam	Contourette Polyurethane	Dapper	Hamilton	Inertia	Optic	Appoint Seating	Clyde	Dotty	Rush	Seed	Spin Seating	Whisper Vinyl	In Season	Purl	Silvertex [™] Vinyl	Denver Leather
Cambia™ 2160 Series	Н	COGN	С	N	мосн	D	PINC	F	•		•	•		•	•	•	•	•	•	•	•	•	•	•	•	•	•	•	•
Convera™	Н	COGN	С	N	мосн	D	PINC	F			•	•		•	•	•	•	•	•	•		•	•	•	•		•	•	•
Invitation [®] 2110 Series	Н	COGN	С	N	мосн	D	PINC	F	•		•	•		•	•	•	•	•	•	•	•	•	•	•	•	•	•	•	
Park Avenue Collection® 5000 Series	Н	COGN	С	N	мосн	D	PINC	F			•	•		•	•	•	•	•	•	•	•	•	•	•	•		•	•	•
Pillow-Soft® 2190 Series	Н	COGN	С	N	мосн	D	PINC	F		•	•	•		•	•	•	•	•	•	•	•	•	•	•	•		•	•	
Riley [™] Series	Н	COGN	С	N	мосн	D	PINC	F	•		•	•		•	•	•	•	•	•	•	•	•	•	•	•	•	•	•	•
Versant® Tandem Wood	Н	COGN	С	N	мосн	D	PINC	F	•		•	•		•	•	•	•	•	•	•	•	•	•	•	•	•	•	•	•
2400 Series	Н	COGN	С	N	мосн		PINC	F	•		•	•		•	•	•	•	•	•	•	•	•	•	•	•		•	•	•
6540 Series	Н	COGN	С	N	MOCH		PINC	F			•			•		•			•		•	•			•			•	•
6550 Series	Н	COGN	С	Ν	мосн		PINC	F			•			•		•			•		•	•			•			•	

Note: Gathers and creases may be more visible with AI and OP fabrics due to the inherent design and construction of these fabrics.

Fabric is de-emphasized.

ORDERING INFORMATION

VENEERS FOR 2110 SERIES — INVITATION [®] TABLES AND TABLE CONNECTORS	CODES
Bourbon Cherry	Н
Cognac	COGN
Harvest	С
Mahogany	Ν
Mocha	MOCH
Natural Maple	D
Pinnacle	PINC
Shaker Cherry	F

LAMINATES FOR VERSANT® TANDEM FREESTANDING TABLES	CODES
Bourbon Cherry	Н
Cognac	COGN
Harvest	С
Mahogany	Ν
Mocha	MOCH
Natural Maple	D
Pinnacle	PINC
Shaker Cherry	F

VENEERS FOR WGN SERIES — RILEY™	
GANGING TABLES	CODES
Bourbon Cherry	Н
Cognac	COGN
Mahogany	Ν
Mocha	MOCH
Natural Maple	D
Pinnacle	PINC
Shaker Cherry	F

FIRE SAFETY WITHOUT COMPROMISE

Elevate Fire Safety to a Higher Standard

 You asked for more seating choices that meet the CAL 133 standard. Here they are. Many of The HON Company's most popular chair models are now available in an array of fabrics that include an advanced barrier of fire protection. This barrier helps HON chairs comply with CAL 133 (California Technical Bulletin 133), the industry's most stringent test for fire-retardant furniture.

Definitive Protection

 The resilient filling materials used in upholstered seating manufactured by The HON Company meet or exceed the flame retardant requirements of the State of California, Department of Consumer Affairs, Bureau of Electronic and Home Appliance Repair, Home Furnishings and Thermal Insulation Technical Bulletin 117-2013. The label attached to the seat bottom indicates compliance with these requirements.

 For public buildings with at least 10 chairs in use, CAL 133 sets the bar as the accepted standard of fire safety. The CAL-TB 117-2013 standard referenced above evaluates the fire resistance of fabric, but only CAL 133 tests the entire assembled chair. Result: Greater assurance that your seating will not accelerate an actual fire.

How to Order

• To ensure that the chairs you order comply with CAL 133, specify one of the fabrics listed here on any of the seating models from the pages that follow. Then simply add "FC" to the model number when ordering.

SPECIFYING EXAMPLE: H7808FC.NR62.T.

A standard upcharge of \$90 will be applied per seat model for all single seat chairs.

For Lounge Seating, the following upcharges will apply: (Please note, the lounge upcharges do not apply to the Ignition® or Versant® seating lines. For these models, the \$90 per seat applies.) Single Seat/Club Lounge: \$250 list 2-Seat/Love Seat Lounge: \$325 list 3-Seat/Sofa: \$400 list

MOISTURE BARRIER

- This extra layer of protection prevents moisture from penetrating the foam to improve cleanability and extend product longevity. Moisture barrier is available as an option for the seat only. The recliner gets moisture barrier on seat and footrest.
- Moisture barrier is not available for the fire code models.

How to Order

- Fire Code: To ensure that the chairs you order comply with CAL 133, specify one of the fabrics listed here on any of the seating models from the pages that follow. Then simply add "FC" to the model number when ordering.
 SPECIFYING EXAMPLE: HHCG11FC.S.AI90.P6N.
- Moisture Barrier: When specifying Moisture Barrier simply add "MB" to the model number when ordering.
 SPECIFYING EXAMPLE: HHCG11MB.S.AI90.P6N.

Upcharges for Fire Code and Moisture Barrier on Soothe® models

Model	Fire Code	Moisture Barrier
HHCG11	\$90	\$80
HHCG50	\$90	\$120
HHCG21	\$180	\$160
HHCGB21	\$180	\$160
HHCGB31	\$270	\$240
HHCP1	\$90	\$80

CAL 133 COMPLIANT FABRIC

GRADE 1		GRADE 2	2
AI	Attire	DOT	Dotty
COMP	Compass	PNS	Appoint Seating
CU	Centurion	WP	Whisper Vinyl
NR	Inertia	GRADE 3	ζ.
OP	Optic	SX	Silvertex™ Vinyl
		CDADEL	

ex™ Vinyl GRADE L

SS Leather Motivate®, Olson® and GuestStacker® shell chairs available in CAL 133 compliant color options as of June 2014. Please see matrix below.

SHELL COLOR	MOTIVATE*	OLSON [®] H4041	GUESTSTACKER® H4031
Onyx (ON)	Х	Х	Х
Lava (LA)	Х	Х	Х
Regatta (RE)	Х	Х	Х
Mulberry (MB)	Х	Х	Х
Shadow (SD)	Х	Х	
Platinum (PT)	Х	Х	
Lime (LM)	Х	Х	
Tangelo (RG)	Х	Х	
Surf (BU)	Х	Х	
Calypso (CP)	Х	Х	
Loft (LO)	Х	Х	
Cherry (CR)	Х	Х	
White (WT)	Х	Х	

Creases and gathers may be visible with CAL 133 Fire Code seating due to the construction of the fire barrier material used.

To ensure that the chairs you order comply with CAL 133, choose one of these seating fabrics with the seating models listed here. Then simply add "FC" to the model number when ordering as shown here: HIWM2FC.A.H.M.CU10.T.SB. A standard upcharge of \$90 will be applied per seat. Example, HILTL has 3 seats @ \$90 per seat, \$270 upcharge.

CAL 133 Compliant Seating

ALL MODELS INCLUDED IN THIS PROGRAM ARE LISTED BELOW.

Fabric Grade	1	1	1	1	1	2	2	2	3	L
Carico /Madal Numbers	A 44 in a	Conturion	C	Inortio	Ontio	Anneint	Datta	Whisper	Silvertex	Laathar
Series/Model Numbers	Attire	Centurion	Compass	Inertia	Optic	Appoint	Dotty	Vinyl	Vinyl	Leather
A - - -	AI	CU	COMP	NR	OP	PNS	DOT	WP	SX	SS
Accommodate®										
HSGS6FC, HSGS6DFFC, HSCS1FC	•	•	•	•	•	•	•	•	•	•
HSCS1DFFC, HSCS2FC, HSCS2DFFC	•	•	•	•	•	•	•	•	•	•
HSB50FC, HSB50DFFC	•	•	•	•	•	•	•	•	•	•
Cambia™										
H2164FC, H2165FC	•	•	•	•	•	•	•	•	•	•
Ceres*										
HCW1FC, HCG6FC	•	•	•	•	•	•	•	•	•	•
ComforTask®										
H5901FC, H5902FC, H5903FC	•	•	۰	۰	•	•	۰	•	•	
H5905FC	•	•	•	•	•	•	•	•	•	
Convera™ Lounge										
HDAC01FC, HDAA01FC, HDAL02FC		•	•	•	۰	•				•
Endorse*										
HLEUFC, HLWMFC, HLTMFC	•	•	۰	۰	۰	•	0	۰	۰	•
HLWMBTFC, HLTSMFC	•	•	•	•	•	•	•	•	•	•
HL1SLFC, HL2SLFC, HL3SLFC	•	•	•	•	•	•	•			•
HLWUFC, HLTUFC, HLTPFC		•	•	•	•	•	•	٠	•	•
HLWUBTFC, HLEUBTFC, HLTSUFC		•	0	•	•	•	•	•	•	•
HLTSPFC		•	•	•	•	•	•	•	•	•
Flock [®] Seating										
HFLSC1FC, HFLMC1FC, HFLML1FC	•	•	•	•	•	•	•			•
HFLMR1FC, HFLSO1FC	•	•	•	•	•	•	•			•
Gamut [®]										
H2071FC, H2072FC		•	•	•	•	•				
H2073FC		•		•			•			
Grove®										
HML1SFC, HML1SDFFC, HML2SFC		•	•	•	•	•				•
HML2SDFFC, HML3SFC, HML3SDFFC		•		•			•			•
HML2SDFFC, HML2STDFFC							•			•
			•	•	•	•				•
Ignition® Seating	•	•		•		•				
HIEH1FC, HIEH2FC, HIEH3FC			•				•	•	•	•
HIEH4FC, HIWM1FC, HIWM2FC	•	•	•	•	•	•	•	•	•	•
HIWM3FC, HIWM4FC, HIWM8FC	•	•	•	•	•	•	•	•	•	•
HITL1FC, HITL2FC, HITL3FC	•	•	•	•	•	•	•	•	•	•
HITL4FC, HITS5FC, HIGCLFC	•	•	•	•	•	•	•	•	•	•
HIGS6FC, HISB6FC, HICS7FC	•	•	•	•	•	•	•	•	•	•
HIL2LFC, HIB50FC, HIHCFC	•	•	•	•	•	•	•	•	•	•
HILTLFC	•	•	•	•	•	•	•	•	•	•
HITLMFC, HIWMMFC, HITSMFC	•	•	•	•	•	•	•	•	•	•
Invitation®										
H2111FC, H2112FC	•	•	•	•	•	•	•	•	•	
Invitation [®] Lounge										
HFAA01FC, HFAL02FC, HFAS03FC	•	•	•	•	•	•	•			•
Motivate®										
HMG2FC, HMG7FC, HMGT2FC	•	•	۰	٠	۰	•	۰	٠	٠	٠
HMN2FC, HMNT2FC, HMS2FC	•	•	•	•	•	•	•	•	•	•
HMT1FC, HMT5FC	•	•	•	•	•	•	•	•	•	•
HMN1FC (Fire Code Lava shell only)										
HMNT1FC (Fire Code Lava shell only)										

To ensure that the chairs you order comply with CAL 133, choose one of these seating fabrics with the seating models listed here. Then simply add "FC" to the model number when ordering as shown here: HIWM2FC.A.H.M.CU10.T.SB. A standard upcharge of \$90 will be applied per seat. Example, HILTL has 3 seats @ \$90 per seat, \$270 upcharge.

CAL 133 Compliant Seating

ALL MODELS INCLUDED IN THIS PROGRAM ARE LISTED BELOW.

Fabric Grade	1	1	1	1	1	2	2	2	3	L
Series/Model Numbers	Attire	Centurion	Compass	Inertia	Optic	Appoint	Dotty	Whisper Vinyl	Silvertex Vinyl	Leather
	AI	CU	COMP	NR	OP	PNS	DOT	WP	SX	SS
Nucleus [®] Seating										
HN1FC, HN6FC, HN7FC	۰	•	•	۰	•	•	•	•	۰	۰
Pagoda [®]										
H4071FC, H4073FC, H4075FC	۰	•	•	٠	•	•	•	۰	٠	
H4077FC, H4079FC, H4091FC	۰	•	•	٠	•	•	•	۰	٠	
H4093FC, H4095FC, H4097FC	۰	•	•	٠	•	•	•	۰	٠	
H4099FC	۰	•	•	•	•	•	•	•	•	
Park Avenue Collection®										
H5001FC, H5002FC		٠	•	۰		•				٠
H5021FC, H5022FC		۰	۰	0		•				٠
H5003FC, H5023FC		•	۰	٠	•	•		۰	٠	٠
Perpetual [®] Nesting Chairs										
HPN1FC, HPN2FC	٠	•	•	٠	•	•	۰	•	٠	
Pillow-Soft*										
H2091FC, H2092FC, H2191FC		•	•	•	•	•				
H2192FC		•	•	•	•	•				
H2093FC, H2194FC		•	•	•	•	•	•	٠	•	
Purpose®										
HR1PFC, HR1SFC, HR1WFC		•							۰	
HR5PFC, HR5SFC, HR5WFC		•							•	
Quotient [®]										
HQTMMFC, HQTSMFC	٠	•	•	•	•	•	•	•	•	•
Riley™										
HWGN1FC, HWGN2FC, HWGN3FC	٠	•	•	•	•	•	•	•	٠	•
HWGN4FC, HWGN5FC, HWGN1BFC	٠	•	•	•	•	•	•	۰	٠	٠
HWGN2BFC, HWGN3BFC	•	•	•	•	•	•	•	•	•	٠
HWGN4BFC, HWGN5BFC	•	•	•	•	•	•	•	•	•	٠
Solutions Seating®										
H4001FC, H4002FC	•	•	•	•		•				
H4003FC, H4008FC	•	•	•	•	•	•	•	•	•	
Solve®										
HSLVTMMFC, HSLVSMMFC	•	•	•	•	•	•	•	•	•	•
Soothe*										
HHCG11FC, HHCG50FC, HHCG21FC	•	•	•	•	•	•	•	•	•	•
HHCGB21FC, HHCGB31FC	•	•	•	•	•	•	•	•	•	•
HHCP1FC									•	
Versant [®]										
HHCT01FC, HHCT12FC, HHCT02FC	•	•	•	•	•		•	•	•	•
HHCB50FC, HHB02FC, HHB03FC	•	•	•	•	•		•	•	•	•
2400 Series										
H2403FC	•	•	•	•	•		•	•	•	•
7800 Series Seating										
H7803FC, H7808FC, H7823FC	•	•	•	•	•		•		•	
H7828FC	•	•	•	•	•		•	•	•	

ACCOMMODATE®



ACCOMMODATE®

The key to designing a collaborative environment is to support productivity throughout the space. From waiting areas and cafés to meeting spaces and offices, Accommodate creates opportunities for people to get work done in a comfortable, casual setting. Cluster together. Form neat rows. Stack four high. With guest and bariatric chairs, as well as café and counter-height stools, Accommodate brings greater comfort, versatility and continuity throughout your space with a seating collection that adapts to your environment, people and budget.









FEATURES

- Thin profile seat cushion conforms to your body.
- Contoured back ergonomically supports the spine.
- Chairs can stack up to four high.
- Chairs can gang together to form neat rows.
- Waterfall seat edge enhances leg circulation.
- Lightweight frame is easy to move.
- Nylon glides slide effortlessly on hard surfaces.
- Tube rolled steel frame adds durability.
- Wall-saver design protects walls and cabinets.
- Warranted for users up to 300 lbs. (Models HSB50 and HSB50DF are warranted for users up to 500 lbs.)

ACCOMMODATE® Options

MODEL OPTIONS

HSGS6 HSGS6DF - Dual Fab	ric	HSCS1 HSCS1DF - Dual Fabric		HSCS2 HSCS2DF - Dual Fabri	c	HSB50 HSB50DF - Dual Fabric	
Guest Chair		Counter-Height Stool		Café-Height Stool		Bariatric Chair	
ARM STYLE	CODE	DESCRIPTION	PRICE	FRAME	CODE	DESCRIPTION	PRICE
	Ν	Armless	+\$0		P6N	Textured Satin Chrome	+ \$0
	F	Fixed Arms	+ \$30	K	BLCK	Textured Black	+ \$0
CASTERS/				_			
GLIDES	CODE	DESCRIPTION	PRICE				
	E	Standard Nylon Glide	+\$0				
OB	н	Hard Caster	+\$0				
() M	S	Soft Caster	+ \$20				
	В	Both Hard Casters and Standard Nylon Glides	+\$20				
*Ontions U.S. P. Dava	ilabla for U	SCSE and HSCSEDE models only	· · · · · · · · · · · · · · · · · · ·				

*Options H, S & B available for HSGS6 and HSGS6DF models only

ACCOMMODATE[®] Fabric Options

HON BRANDED FABRICS

GRADE1	GRADE 2	GRADE 3	GRADE L
Attire	Appoint Seating	In Season	Denver Leather
Centurion	Clyde	Purl	
Compass	Dotty	Silvertex [™] Vinyl	
Contourette Polyurethane	Rush		
Dapper	Seed		
Hamilton	Spin Seating		
Inertia	Whisper Vinyl		
Optic			

For a complete list of fabrics, including partnership fabrics, go to hon.com/fabricsandfinishes.

Reference Fabric Color Combinations on pages 20-24 for color codes and legend on page 21 for lead times.

For Fire Code model, availability and ordering method, refer to pages 28-31. Available on select models, contact HON Customer Support for availability.

HSGS6



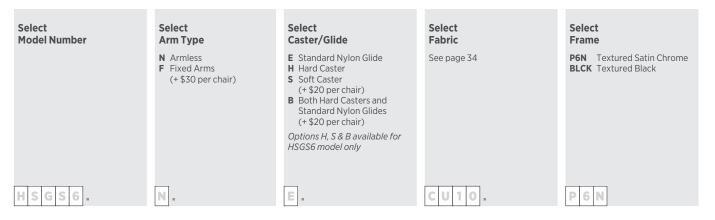
ACCOMMODATE®

	GUEST CHAIR	DIMENSIONS				FA	BRIC PRI	CE CO	DES
\bigcirc	Set of Two Guest Chairs	Depth:	221/4	Seat to Floor Height:	181/4	1	\$728	8	\$1142
		Height:	31½	Usable Seat Depth:	17	2	\$800	9	\$1196
		Seat Depth:	203/4	Ship Weight (with arms):	50	3	\$872	10	\$1250
		Seat Width:	17½	Ship Weight (armless):	48	4	\$926	11	\$1304
		Back Width:	193/4	Cube (with arms):	15.8	5	\$980	12	\$1358
		Back Height:	161/4	Cube (armless):	15.8	6	\$1034	L	-
		Width (with arms):	231/2	COM (with arms):	2.0	7	\$1088		
		Width (armless):	193⁄4	COM (armless):	2.0				
		Arm Width:	201/4	Weight Rating:	300 lbs.				
	NOTES: For Ganging Brackets	see nade 38 Accommo	date® Gi	lest Chairs stack A-high					

NOTES: For Ganging Brackets see page 38. Accommodate® Guest Chairs stack 4-high.

HSCS1	COUNTER-HEIGHT STOOL	DIMENSIONS				FA	BRIC PRI	CE CO	DES
		Depth:	23½	Seat to Floor Height:	25 ¹ /2	1	\$433	8	\$640
		Height:	38³⁄4	Usable Seat Depth:	17	2	\$469	9	\$667
		Seat Depth:	203/4	Ship Weight (with arms):	36	3	\$505	10	\$694
		Seat Width:	171/2	Ship Weight (armless):	35	4	\$532	11	\$721
		Back Width:	193/4	Cube (with arms):	15.8	5	\$559	12	\$748
		Back Height:	16¼	Cube (armless):	15.8	6	\$586	L	_
		Width (with arms):	231/2	COM (with arms):	2.0	7	\$613		
		Width (armless):	193/4	COM (armless):	2.0				
ų ,		Arm Width:	201/4	Weight Rating:	300 lbs.				

HON Recommendation: HSGS6.N.E.CU__.P6N - List Price \$728



GSA SIN 711-18

ACCOMMODATE®

Leon Legend on page 17

HSCS2	CAFÉ-HEIGHT STOOL	DIMENSIONS				FA	BRIC PRI	CE CO	DES
		Depth: Height: Seat Depth: Seat Width: Back Width: Back Height: Width (with arms): Width (armless): Arm Width:	24½ 44¾ 20¾ 17½ 19¾ 16¼ 23½ 19¾ 20¼	Seat to Floor Height: Usable Seat Depth: Ship Weight (with arms): Ship Weight (armless): Cube (with arms): Cube (armless): COM (with arms): COM (armless): Weight Rating:	31½ 17 38 37 19.1 19.1 2.0 2.0 300 lbs.	1 2 3 4 5 6 7	\$475 \$511 \$547 \$574 \$601 \$628 \$655	8 9 10 11 12 L	\$682 \$709 \$736 \$763 \$790 —
HSB50	BARIATRIC CHAIR	DIMENSIONS				FA	BRIC PRI	CE CO	DES
		Depth: Height: Seat Depth: Seat Width: Back Width: Back Height: Width (with arms): Width (armless): Arm Width:	21 ¹ / ₂ 32 ¹ / ₂ 20 ¹ / ₄ 28 29 16 ¹ / ₂ 33 ¹ / ₂ 30 30	Seat to Floor Height: Usable Seat Depth: Ship Weight (with arms): Ship Weight (armless): Cube (with arms): Cube (armless): COM (with arms): COM (armless): Weight Rating:	19 16 ³ ⁄ ₄ 50 49 27.2 27.2 2.0 2.0 500 lbs.	1 2 3 4 5 6 7	\$765 \$813 \$861 \$897 \$933 \$969 \$1005	8 9 10 11 12 L	\$1041 \$1077 \$1113 \$1149 \$1185 —

HON Recommendation: HSCS2.N.E.CU__.P6N - List Price \$475

Select Model Number	Select Arm Type	Select Caster/Glide	Select Fabric	Select Frame
	 N Armless F Fixed Arms (+ \$30 per chair) 	E Standard Nylon Glide	See page 34	P6N Textured Satin Chrome BLCK Textured Black
HSCS2.	Ν.	Ε.	CU10.	P 6 N



ACCOMMODATE®

HSGS6DF

GUEST CHAIR

Dual Fabric Set of Two Guest Chairs

DIMENSIONS

Depth:	22 ¹ /4	Seat to Floor Height:	181/4
Height:	31½	Usable Seat Depth:	17
Seat Depth:	203/4	Ship Weight (with arms):	50
Seat Width:	17½	Ship Weight (armless):	48
Back Width:	193/4	Cube (with arms):	15.8
Back Height:	16¼	Cube (armless):	15.8
Width (with arms):	231/2	COM (with arms):	2.0
Width (armless):	193/4	COM (armless):	2.0
Arm Width:	201/4	Weight Rating:	300 lbs.

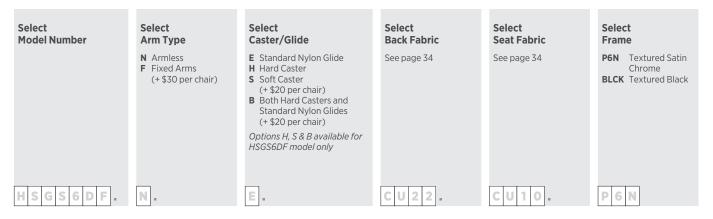
1	\$878	
Ada	l to Base Pric	e Above
	Back	Seat
2	\$36	\$36
3	\$72	\$72
4	\$99	\$99
5	\$126	\$126
6	\$153	\$153
7	\$180	\$180
8	\$207	\$207
9	\$234	\$234
10	\$261	\$261
11	\$288	\$288
12	\$315	\$315

FABRIC PRICE CODES

NOTES: For Ganging Brackets see page 38. Accommodate® Guest Chairs stack 4-high.

HSCS1DF	COUNTER-HEIGHT STOOL	DIMENSIONS				FA	BRIC PRI	CE CODES
	Dual Fabric	Depth: Height: Seat Depth: Seat Width: Back Width: Back Height: Width (with arms): Width (armless): Arm Width:	23½ 38¾ 20¾ 17½ 19¾ 16¼ 23½ 19¾ 20¼	Seat to Floor Height: Usable Seat Depth: Ship Weight (with arms): Ship Weight (armless): Cube (with arms): Cube (armless): COM (with arms): COM (armless): Weight Rating:	251/2 17 36 35 15.8 15.8 2.0 2.0 300 lbs.	1 2 3 4 5 6 7 8 9 10 11 12	\$508 d to Base P Back \$18 \$36 \$50 \$63 \$77 \$90 \$104 \$117 \$131 \$144 \$158	Price Above Seat \$18 \$36 \$50 \$63 \$77 \$90 \$104 \$117 \$131 \$144 \$158

HON Recommendation: HSGS6DF.N.E.CU__.CU__.P6N - List Price \$878



GSA SIN 711-18

ACCOMMODATE®

Dual Fabric

Icon Legend on page 17

|--|

HSCS2DF

CAFÉ-HEIGHT STOOL

DIMENSIONS

Depth:	24 ¹ / ₂
Height:	443/4
Seat Depth:	203⁄4
Seat Width:	17½
Back Width:	193/4
Back Height:	16¼
Width (with arms):	231/2
Width (armless):	193/4
Arm Width:	201⁄4

Seat to Floor Height:	311/2
Usable Seat Depth:	17
Ship Weight (with arms):	38
Ship Weight (armless):	37
Cube (with arms):	19.1
Cube (armless):	19.1
COM (with arms):	2.0
COM (armless):	2.0
Weight Rating:	300 lbs.

FABRIC PRICE CODES

\$550					
l to Base Pr	ice Above				
Back	Seat				
\$18	\$18				
\$36	\$36				
\$50	\$50				
\$63	\$63				
\$77	\$77				
\$90	\$90				
\$104	\$104				
\$117	\$117				
\$131	\$131				
\$144	\$144				
\$158	\$158				
	to Base Pr Back \$18 \$36 \$50 \$63 \$77 \$90 \$104 \$117 \$131 \$144				

HSB50DF	BARIATRIC CHAIR	DIMENSIONS				FA	BRIC PRI	CE CODES
	Dual Fabric	Depth: Height: Seat Depth: Seat Width: Back Width: Back Height: Width (with arms): Width (armless): Arm Width:	211/2 321/2 201/4 28 29 161/2 331/2 30 30	Seat to Floor Height: Usable Seat Depth: Ship Weight (with arms): Ship Weight (armless): Cube (with arms): COM (with arms): COM (armless): Weight Rating:	19 16 ³ /4 50 49 27.2 27.2 2.0 2.0 500 lbs.	1 2 3 4 5 6 7 8 9 10 11 12	\$840 d to Base P Back \$24 \$48 \$66 \$84 \$102 \$120 \$138 \$156 \$174 \$192 \$210	rice Above Seat \$24 \$48 \$66 \$84 \$102 \$120 \$138 \$156 \$174 \$192 \$210
HSGANG	GANGING BRACKET	DIMENSIONS				LIS	T PRICE	
	(hardware included)	Ship Weight:	5 G			\$32	2	
	NOTES: For use on models HS No specification required unit.) bracke	t is only available in black. T	he ganging br	acket do	es not wor	k on the bariatric

HON Recommendation: HSCS2DF.N.E.CU__.CU__.P6N - List Price \$550

Select Model Number	Select Arm Type	Select Caster/Glide	Select Back Fabric	Select Seat Fabric	Select Frame
	N ArmlessF Fixed Arms (+ \$30)	E Standard Nylon Glide	See page 34	See page 34	P6N Textured Satin Chrome BLCK Textured Black
HSCS2DF.	N .	Ε.	CU22.	CU10.	P 6 N



ADJUSTABLE TASK/LAB Stools

173/8-22

143⁄8-16

250 lbs.

29 **G**

2.7

FABRIC PRICE CODE

FABRIC PRICE CODE

1 \$392

1 \$293

HMTS01

f	\sum	\supset
6		R

TASK/LAB STOOL DIMENSIONS without Back Depth: 27¼ Seat to Floor Height: 173/8-22 Pneumatic Width: 24½ Usable Seat Depth: 16 Swivel Height: 173/8-22 Ship Weight: 22 **G** 16'' Dia. Cube: 2.5 Functions: A, E Seat: Weight Rating: 250 lbs. (Function Key on pages 18-19) NOTES: EA vinyl is a healthcare covering that meets AATCC Test Method 147-2004. I Available in polished base ONLY. Available in Grade 1, Black, EA11 fabric ONLY.

HMTS11

\bigcirc	
Ş	

TASK/LAB STOOL DIMENSIONS

Width: Height: Seat: Back Width:	27 ¹ ⁄ ₄ 24 ¹ ⁄ ₈ 31 ¹ ⁄ ₂ -38 16" Dia. 15 ¹ ⁄ ₂ 8 ³ ⁄ ₈ -16	Seat to Floor Height: Usable Seat Depth: Ship Weight: Cube: Weight Rating:
Back Height:	8³⁄8-16	

(Function Key on pages 18-19)

Functions: A, B, C, E

with Back

Pneumatic

Back Height

Seat Depth

Swivel

NOTES: EA vinyl is a healthcare covering that meets AATCC Test Method 147-2004. Available in polished base ONLY. Available in Grade 1, Black, EA11 fabric ONLY.

HOW TO SPECIFY

Select Model Number

T S O

HM

Select Fabric EA11 Black, Grade 1 (only)

1

A 1



ASSEMBLE[™] Nesting/Stacking Chairs



LIST PRICE PER CARTON

HVL304



NESTING/STACKING

DIMENSIONS

Upholstered Seat and Mesh	Depth:	24	Seat to Floor Height:	17	\$435
Back	Width:	24	Usable Seat Depth:	17	
Casters	Height:	34 ³ /4	Ship Weight:	29.7	(reference single unit @
Armless	Seat Depth:	17	Cube:	9.0	\$217.50
Ships 2 per Carton	Seat Width:	18	Weight Rating:	250 lbs.	
	Back Width:	163/4			

NOTES: Stacks 4-high. Comfortable and breathable mesh back. Armless. Black fabric seat. Specify Black (T) or Silver (X) frame. Ships two per carton. HON 5-Year Limited Warranty.

🚯 Mesh Nesting Chairs are ordered and shipped two (2) chairs per carton. Pricing shown is per carton. Each set of two chairs (one carton) must have the same fabric/frame color. Ordering 2 of any model will result in 2 cartons being shipped, giving you 4 chairs.

HON Recommendation: HVL304.VA10.T - List Price \$435

HVL314

	\mathbb{N}
A a	R

NESTING/STACKING	DIMENSION	IS			LIST PRICE PER CARTON
Upholstered Seat and Mesh Back Casters Arms Ships 2 per Carton	Depth: Width: Height: Seat Depth: Seat Width: Back Width:	24 24 34 ³ ⁄ ₄ 17 18 16 ³ ⁄ ₄	Arm Width: Seat to Floor Height: Usable Seat Depth: Ship Weight: Cube: Weight Rating:	18 17 17 29.7 9.2 250 lbs.	\$455 (reference single unit @ \$227.50

NOTES: Stacks 4-high. Comfortable and breathable mesh back. With arms. Black fabric seat. Specify Black (T) or Silver (X) frame. Ships two per carton. HON 5-Year Limited Warranty.

🚯 Mesh Nesting Chairs are ordered and shipped two (2) chairs per carton. Pricing shown is per carton. Each set of two chairs (one carton) must have the same fabric/frame color. Ordering 2 of any model will result in 2 cartons being shipped, giving you 4 chairs.

HON Recommendation: HVL314.VA10.T - List Price \$455

Select Model Number	Select Fabric	Select Frame
	VA10 Black	T Black X Silver
HVL304.	V A 1 0.	Т

ASSEMBLE[™] Multi-Purpose Tables

	DESCRIPTION	MODEL	SHIP WEIGHT	CUBE	LIST PRICI
	Flip Base Table 72''W × 24''D 60''W × 24''D 48''W × 24''D	HBMPT7224P HBMPT6024P HBMPT4824P	100 88 76	8.9 7.5 6.7	\$541 \$510 \$482
Ø Ø OPEN MARKET	NOTES: Choose from three widths and two base styles. All table tops 24"D. Table and bases ship in one box. HON 5-Year Limited Warranty. Bases available in Black paint only, no need to specify.	tops standard with tw	vo round 2½" gr	rommets. T	able top
	Fixed Base Table 72''W x 24''D 60''W x 24''D 48''W x 24''D	HBMPT7224X HBMPT6024X HBMPT4824X	95 83 71	8.9 7.5 6.7	\$460 \$429 \$401
	NOTES: Choose from three widths and two base styles. All table tops 24"D. Table and bases ship in one box. HON 5-Year Limited Warranty.	tops standard with tw	/o round 2 ¹ /2" gr	rommets. T	able top
	Bases available in Black paint only, no need to specify.				
OPEN MARKET		HBMPT72MOD HBMPT60MOD HBMPT48MOD	4 S 3 S 2 S	0.3 0.3 0.2	\$142 \$126 \$115
OPEN MARKET	 Bases available in Black paint only, no need to specify. Mesh Modesty Panels 72"W 60"W 	HBMPT60MOD HBMPT48MOD	3 O 2 O	0.3 0.2	\$126

Select Model Number	Select Laminate
	C1 Chestnut QZ Light Gray WH Wheat
H B M P T 7 2 2 4 P .	C 1

BODA^T



BODA[™]

Look cool. Stay cool. Boda task chairs rely on breathable mesh that increases airflow to prevent hot spots and maximize comfort. Each high-back task chair features a mesh back with a choice of mesh seat or upholstered seat for maximum comfort. To take the comfort to an even higher level, the 2-to-1 synchro-tilt recline control provides a stable, comfortable ride, making it perfect for executive offices and meeting spaces.





FEATURES

- Breathable mesh back delivers all-day comfort.
- Mesh seat option is breathable and offers all-day support.
- Upholstered seat option includes ample foam cushioning.
- Responsive synchro-tilt control provides a smooth, natural recline.
- Arms move up or down for shoulder and upper body support.
- Tilt tension controls the rate and ease of recline.
- Tilt lock allows the user to lock out the tilt function.
- One-touch seat height adjustment easily moves the seat up and down.
- 360-degree swivel provides freedom of movement in any direction.
- Warranted for users up to 275 lbs.





LIST PRICE \$739

HMH01

TASK CHAIR	DIMENSION	IS		
High-back Pneumatic Synchro-tilt Tilt Tension Tilt Lock Height-adjustable Arms Mesh Sandwich Fabric Seat and Mesh Back	Depth: Width: Height: Seat Depth: Seat Width: Back Width: Back Height:	35½ 27¾ 44 17% 20¾ 19¾ 24¼	Arm Width: Seat to Floor Height: Usable Seat Depth: Ship Weight: Cube: Weight Rating:	19¼ 18¼-22½ 17% 43 9 5.1 250 lbs.

Functions: A, E, J, K, L, Q

(Function Key on pages 18-19)

NOTES: Model HMH01 available with Black Mesh back and Black Sandwich Mesh fabric seat.

Titanium frame only available on both models.

O2 TASK CHAIR	DIMENSION	TASK CHAIR DIMENSIONS				
High-back Pneumatic Synchro-tilt Tilt Tension Tilt Lock Height-adjustable Arms Mesh Seat and Back Functions: A, E, J, K, L, Q (Function Key on pages 18-19)	Depth: Width: Height: Seat Depth: Seat Width: Back Width: Back Height:	35½ 27 44¼ 18¼ 20 19¾ 24¾	Arm Width: Seat to Floor Height: Usable Seat Depth: Ship Weight: Cube: Weight Rating:	17½ 18½-22¾ 18¼ 44 € 5.1 250 lbs.	\$853	

HON Recommendation: HMH01.MM10.C - List Price \$739

HOW TO SPECIFY

Select **Model Number**

H 0 1

М

Select Seat MM10 Black Sandwich Mesh — (HMH01 ONLY) MST1 Black Mesh — (HMH02 ONLY)

М 11

Select Frame **C** Titanium

7/2018 List Pricer HON. SEATING

43

CAMBIA™ 2160 SERIES



CAMBIA™ 2160 SERIES

Cambia's comfort and style is a warm invitation for any guest or coworker. With two back variations and arm options, this is a guest chair collection designed to adapt. Each back option offers a choice of a wood slat design or upholstered panel to suit any space or personal taste. Choose from eight rich hardwood finishes and hundreds of quality HON fabrics to express your style and reflect your brand.





FEATURES

- Wood slat back panel complements a variety of surroundings.
- Upholstered seat and back features cushioning for additional comfort and support.
- Personalize your space with a choice of back styles.
- Fixed arms enhance take pressure off the upper body and shoulders.
- Solid hardwood in one of eight attractive finishes.
- Available in hundreds of quality HON fabrics.
- Warranted for users up to 250 lbs.

CAMBIA™ 2160 Series Options

MODEL OPTIONS

H2164



H2165

Guest Chair Upholstered Back, Leg Base, Arch Arms

Guest Chair Wood Slat Back, Leg Base, Arch Arms

AVAILABLE FINISHES

Cambia[™] 2160 Series Seating is available in 8 wood finishes.

WOOD FINISHES
Bourbon Cherry (H)
Cognac (COGN)
Harvest (C)
Mahogany (N)
Mocha (MOCH)
Natural Maple (D)
Pinnacle (PINC)
Shaker Cherry (F)

HON BRANDED FABRICS

GRADE 1	GRADE 2	GRADE 3	GRADE L
Attire	Appoint Seating	In Season	Denver Leather
Centurion	Clyde	Purl	
Compass	Dotty	Silvertex [™] Vinyl	
Contourette Polyurethane	Rush		
Dapper	Seed		
Hamilton	Spin Seating		
Inertia	Whisper Vinyl		
Optic			

For a complete list of fabrics, including partnership fabrics, go to hon.com/fabricsandfinishes.

Reference Fabric Color Combinations on pages 20-24 for color codes and legend on page 21 for lead times. For additional HON to Supply COM fabric grade pricing, go to **honready.hon.com** and click on the HON to Supply COM link.

Ø For Fire Code model, availability and ordering method, refer to pages 28-31. Available on select models, contact HON Customer Support for availability.

CAMBIA[™] 2160 Series

GSA	SIN	711-	18



H2164	GUEST CHAIR	DIMENSION	IS			FA	BRIC PRI	CE CO	DES
	Upholstered Back	Depth:	24¼	Arm Width:	19	1	\$587	8	\$932
	Leg Base	Width:	213/4	Seat to Floor Height:	19	2	\$647	9	\$977
	Arch Arms	Height:	31 ³ /4	Usable Seat Depth:	21	3	\$707	10	\$1022
		Seat Depth:	21	Ship Weight:	30	4	\$752	11	\$1067
		Seat Width:	213/4	Cube:	22.6	5	\$797	12	\$1112
		Back Width:	213/4	COM:	1.3	6	\$842	L	\$1087
U		Back Height:	133⁄4	Weight Rating:	250 lbs.	7	\$887		
H2165	GUEST CHAIR	DIMENSION	IS			FA	BRIC PRI	CE CO	DES
H2165	GUEST CHAIR Wood Slat Back	DIMENSION Depth:	IS 24¼	Arm Width:	19	FA 1	BRIC PRI \$619	CE CO 8	DES \$826
H2165				Arm Width: Seat to Floor Height:	19 19	FA 1 2			
H2165	Wood Slat Back	Depth:	24¼			1	\$619	8	\$826
H2165	Wood Slat Back Leg Base	Depth: Width:	24 ¹ / ₄ 21 ³ / ₄	Seat to Floor Height:	19	1 2	\$619 \$655	8 9	\$826 \$853
H2165	Wood Slat Back Leg Base	Depth: Width: Height:	24 ¹ / ₄ 21 ³ / ₄ 31 ³ / ₄	Seat to Floor Height: Usable Seat Depth:	19 21	1 2 3	\$619 \$655 \$691	8 9 10	\$826 \$853 \$880
H2165	Wood Slat Back Leg Base	Depth: Width: Height: Seat Depth:	24 ¹ / ₄ 21 ³ / ₄ 31 ³ / ₄ 21	Seat to Floor Height: Usable Seat Depth: Ship Weight:	19 21 30	1 2 3 4	\$619 \$655 \$691 \$718	8 9 10 11	\$826 \$853 \$880 \$907
H2165	Wood Slat Back Leg Base	Depth: Width: Height: Seat Depth: Seat Width:	24 ¹ / ₄ 21 ³ / ₄ 31 ³ / ₄ 21 21 ³ / ₄	Seat to Floor Height: Usable Seat Depth: Ship Weight: Cube:	19 21 30 22.6	1 2 3 4 5	\$619 \$655 \$691 \$718 \$745	8 9 10 11	\$826 \$853 \$880 \$907 \$934

HON Recommendation: H2164.MOCH.CU__ - List Price \$587

Select Model Number	Select Finish	Select Fabric
	See page 45	See page 45
H 2 1 6 4 .	MOCH.	C U 1 0

CERES[®]



CERES[®]

Seating is personal. At the same time, it's also universal. Ceres is designed to bridge that gap by creating a holistic seating family that allows everyone to stay in control of their own comfort. As the result of exhaustive ergonomic research, the stunning Ceres collection of task and guest chairs feature total support for anyone and any space. The comfort contours cradle you throughout the workday, while projecting the right personality for your brand.







GUEST FEATURES

- ilira®-stretch mesh back is available in five colors.
- Model HCG6 is a four-leg multi-purpose chair with a pivoting back for added comfort.
- Model HCG6 stacks up to four high on the floor.
- Guest chairs are available with or without arms.
- Available in dual fabric.
- Warranted for users up to 300 lbs.

TASK CHAIR FEATURES

- Height- and width-adjustable arms provide a custom fit.
- Seat depth adjustment adapts to users of various heights.
- One-touch seat height adjustment easily moves the seat up and down.
- Tilt tension controls the rate and ease of recline.
- Tilt lock allows the user to lock out the tilt function.
- Warranted for users up to 300 lbs.

CERES® Task Chair Options

MODEL OPTION





Task Chair

Pneumatic, Swivel, Synchro-tilt, Seat Glide Tilt Tension, Height, Width and Depth Adjustable Arms

ARM STYLE	CODE						
	CODL	DESCRIPTION	PRICE	BACK STYLE	CODE	DESCRIPTION	PRICE
	ABLCK	Textured Black	+\$0		РВ	Upholstered in-back	+ \$0
	APLAT	Textured Platinum	+ \$0		ilira®-sti	retch M4 options:	
A Company of the second s		Metallic		e a	IM IF IC	Black Fog Charcoal	+ \$0 + \$0 + \$0
	ΑΡΑ	Polished Aluminum	+ \$50		IH	Chai	+ \$0
					IY	Navy	+ \$0
-				BASE	CODE	DESCRIPTION	PRICE
CASTERS	CODE	DESCRIPTION	PRICE		SB	Standard Base	+ \$0
~B	н	Hard Caster	+ \$0	2 1 2			
OM					PA	Polished Aluminum	+ \$110
A A	S	Soft Caster	+ \$30	or li o			
				FRAME	CODE	DESCRIPTION	PRICE
					т	Black	+ \$0

CERES[®] Multi-Purpose Chair Options

MODEL OPTION

HCG6

HCG6DF - Dual Fabric

Multi-Purpose		Multi-Purpose					
Four-leg stacking fra with pivoting back	ime	Four-leg stacking fra with pivoting back	ame				
ARM STYLE	CODE	DESCRIPTION	PRICE	BACK STYLE	CODE	DESCRIPTION	PRICE
	Ν	Armless	+\$0	R	РВ	Upholstered in-back	+ \$0
d	F	Fixed Arms	+ \$55		ilira®-st	retch M4 options:	
					IM IF IC IH	Black Fog Charcoal Chai	+ \$0 + \$0 + \$0 + \$0
CASTERS/					IY	Navy	+ \$0
GLIDE	CODE	DESCRIPTION	PRICE	EDAME			
OB)	н	Hard Caster	+ \$0	FRAME	CODE BLCK PLAT	DESCRIPTION Textured Black Textured Platinum Metallic	PRICE + \$0 + \$0
OB	S	Soft Caster	+ \$20				
4	Е	Glide	+\$0				



HON BRANDED FABRICS

GRADE 1	GRADE 2	GRADE 3	GRADE L
Attire	Appoint Seating	In Season	Denver Leather
Centurion	Clyde	Purl	
Compass	Dotty	Silvertex [™] Vinyl	
Contourette Polyurethane	Rush		
Dapper	Seed		
Hamilton	Spin Seating		
Inertia	Whisper Vinyl		
Optic			

For a complete list of fabrics, including partnership fabrics, go to hon.com/fabricsandfinishes.

Reference Fabric Color Combinations on pages 20-24 for color codes and legend on page 21 for lead times. For additional HON to Supply COM fabric grade pricing, go to **honready.hon.com** and click on the HON to Supply COM link.

Ser Fire Code model, availability and ordering method, refer to pages 28-31. Available on select models, contact HON Customer Support for availability.





HCW1

TASK CHAIR

Pneumatic

DIMENSIONS

Pneumatic	Depth:	27 ³ /4
Swivel	Width:	27 ¹ / ₂
Synchro-tilt	Height:	43½
Seat Glide Tilt Tension	Seat Depth:	19
Height, Width and Depth	Seat Width:	20
Adjustable Arms	Back Width:	161/2
Functions:	Back Height:	22 ¹ / ₂
A, D, E, A-C, A-D, B-A	Arm Width:	17½-21
(Function Key on pages 18-19)		

Seat to Floor Height:	17-21½
Usable Seat Depth:	17-19½
Ship Weight (upholstered back):	39
Ship Weight (mesh back):	39
Cube (upholstered back):	11.3
Cube (mesh back):	11.3
COM (upholstered back):	1.0
COM (mesh back):	1.0
Weight Rating:	300 lbs.

FABRIC PRICE CODES

1	\$1198	8	\$1336
2	\$1222	9	\$1354
3	\$1246	10	\$1372
4	\$1264	11	\$1390
5	\$1282	12	\$1408
6	\$1300	L	\$1398
7	\$1318		



HON Recommendation: HCW1.ABLCK.H.IM.CU__.SB.T - List Price \$1198

Select Model Number	Select Arm Option	Select Caster/Glide	Select Back Option	Select Fabric	Select Base	Select Frame
	Adjustable Arms Finishes ABLCK Textured Black APLAT Textured Platinum Metallic APA Polished Aluminum (+ \$50)	 H Hard Caster S Soft Caster (+ \$30) 	 PB Upholstered in-back Mesh Back Options IM Black IF Fog IC Charcoal IH Chai IY Navy 	See page 50	SB Standard Base PA Polished Aluminum (+ \$110)	T Black
H C W 1.	ABLCK.	н.	I M.	CU10.	SB.	Т



HCG6

MULTI-PURPOSE Four-leg stacking frame

with pivoting back

DIMENSIONS

C)epth:	25
V	Vidth:	241/2
F	leight:	35
S	eat Depth:	191/2
S	eat Width:	20
E	Back Width:	171⁄2
E	Back Height:	17
A	rm Width:	201⁄4

183/4
171/4
22
22
15.2
15.2
1.0
1.0
300 lbs.

FABRIC PRICE CODES

1	\$523	8	\$661
2	\$547	9	\$679
3	\$571	10	\$697
4	\$589	11	\$715
5	\$607	12	\$733
6	\$625	L	\$723
7	\$643		

ABI

NOTES: Multi-purpose model HCG6, with or without arms, stacks up to 4-high. HON Recommendation: HCG6.F.H.IM.CU__.BLCK - List Price \$578

HOW TO SPECIFY

Select Model Number	Select Arm Option	Select Caster/Glide	Select Back Option	Select Fabric	Select Frame
	F Fixed Arms (+\$55)N Armless	 E Glide H Hard Caster S Soft Caster (+ \$20) 	 PB Upholstered in-back Mesh Back Options IM Black IF Fog IC Charcoal IH Chai IY Navy 	See page 50	BLCK Textured Black PLAT Textured Platinum Metallic
HCG6.	F.	н.	I M.	C U 1 0.	B L C K

HCG6DF



MULTI-PURPOSE

Dual Fabric Four-leg stacking frame with pivoting back

DIMENSIONS

NOTES: Multi-purpose model HCG6DF, with or without arms, stacks up to 4-high.

Depth:	25
Width:	24½
Height:	35
Seat Depth:	191/2
Seat Width:	20
Back Width:	17½
Back Height:	17

Arm Width:	20 ¹ /
Seat to Floor Height:	183/
Usable Seat Depth:	171/4
Ship Weight (upholstered back):	22
Cube (upholstered back):	15.2
COM (back):	0.8
COM (seat):	1.0
Weight Rating:	300

FABRIC PRICE CODES

1 \$598

201/4

18³⁄4

171/4

15.2 0.8 1.0 300 lbs.

Ad	Add to Base Price Above							
	Back	Seat						
2	\$18	\$24						
3	\$36	\$48						
4	\$50	\$66						
5	\$63	\$84						
6	\$77	\$102						
7	\$90	\$120						
8	\$104	\$138						
9	\$117	\$156						
10	\$131	\$174						
11	\$144	\$192						
12	\$158	\$210						
L	\$150	\$200						

HOW TO SPECIFY

Select Model Number	Select Arm Option	Select Caster/Glide	Select Back Option	Select Back Fabric	Select Seat Fabric	Select Frame
	F Fixed Arms (+\$55) N Armless	E GlideH Hard CasterS Soft Caster (+ \$20)	PB Upholstered in-back	See page 50	See page 50	BLCK Textured Black PLAT Textured Platinum Metallic
HCG6DF.	F.	Η.	РВ.	CU22.	C U 1 0.	BLCK

HON Recommendation: HCG6DF.F.H.PB.CU__.CU__.BLCK - List Price \$695





\$322

HVL641

	K
X A)

HIGH-BACK	DIMENSIO	DIMENSIONS				
Pneumatic Swivel Tilt Tilt Tension Tilt Lock	Depth: Width: Height: Seat Depth: Seat Width:	28 ¹ / ₂ 25 ³ / ₄ 47 20 20 ¹ / ₂	Arm Width: Seat to Floor Height: Usable Seat Depth: Ship Weight: Cube:	21½ 18½-21¾ 20 43 S 5.4	Leather	
Loop Arms Functions: A, E, F, K, L, T	Back Width: Back Height:	21 28½	Weight Rating:	250 lbs.		

(Function Key on pages 18-19)

NOTES: Black SofThread™ Leather with pleated stitching detail. Black frame. Fixed loop arms. Use with coordinating Guest Chair model HVL643 shown below. **HON 5-Year Limited Warranty.**

HON Recommendation: HVL641.SB11 - List Price \$322

HVL643



GUEST CHAIR	DIMENSIONS				CHAIR DIMENSIONS PRICE CO			PRICE CODE	ODE		
Leg Base Padded Arms	Depth: Width: Height: Seat Depth: Seat Width: Back Width: Back Height:	281/4 241/2 341/2 191/2 19 211/4 18	Arm Width: Seat to Floor Height: Usable Seat Depth: Ship Weight: Cube: Weight Rating:	18½ 19½ 19½ 36.0 © 4.5 250 lbs.	Leather	\$264					
Padded Arms	Height: Seat Depth: Seat Width:	34½ 19½ 19 21¼	Usable Seat Depth: Ship Weight: Cube:	19½ 36.0 S 4.5							

NOTES: Black SofThread™ Leather with pleated stitching detail. Black frame. Use with coordinating Executive Chair model HVL641 shown above. HON 5-Year Limited Warranty.

HON Recommendation: HVL643.SB11 - List Price \$264

HOW TO SPECIFY

Select Model Number

L 6 4 1

ΗV

Select Fabric SB11 Black SofThread™ Leather

1

SB1



EZP

HVL871

CLUB CHAIR

LOVE SEAT

DIMENSIONS

PRICE CODE	
------------	--

	Depth:	283/4	Arm Width:	211/2	Leather	\$993
<u>م</u>	Width:	33	Seat to Floor Height:	181/2		
(Height:	32	Usable Seat Depth:	21		
	Seat Depth:	21	Ship Weight:	51		
	Seat Width:	211/2	Cube:	20.7		
	Back Width:	30	Weight Rating:	250 lbs.		
	Back Height:	181/2				

NOTES: Legs available in Black. Legs ship unattached. Available in SB11 SofThread[™] Leather only. **HON 5-Year Limited Warranty. HON Recommendation: HVL871.SB11 - List Price \$993**

HVL872




DIMENSION	IS			PRICE CODE	
Depth:	28¾	Arm Width:	42	Leather	\$1259
Width:	531/2	Seat to Floor Height:	181/2		
Height:	32	Usable Seat Depth:	21		
Seat Depth:	21	Ship Weight:	76		
Seat Width:	42	Cube:	33.1		
Back Width:	50	Weight Rating:	250 lbs.		
Back Height:	18½				

NOTES: Legs available in Black. Legs ship unattached. Available in SB11 SofThread[™] Leather only. **HON 5-Year Limited Warranty.** HON Recommendation: HVL872.SB11 - List Price \$1259

HVL873	SOFA	DIMENSION	IS			PRICE CODE	
		Depth: Width: Height: Seat Depth: Seat Width: Back Width: Back Height:		Arm Width: Seat to Floor Height: Usable Seat Depth: Ship Weight: Cube: Weight Rating:	61½ 18½ 21 122 45.0 250 lbs.	Leather	\$1573
	NOTES: Legs availab	le in Black. Legs ship unatta	ched. Av	ailable in SB11 SofThread™	Leather only. HON	5-Year Limited Warra	anty.

HON Recommendation: HVL873.SB11 - List Price \$1573







\$454

PRICE CODE

Leather

HVL691

B
app)

HIGH-BACK	DIMENSIO	DIMENSIONS						
Pneumatic Swivel Tilt Tilt Tension Tilt Lock	Depth: Width: Height: Seat Depth: Seat Width:	28 ³ /4 27 47 ¹ /4 20 ¹ /4 21 ¹ /2	Arm Width: Seat to Floor Height: Usable Seat Depth: Ship Weight: Cube:	21 18 ³ ⁄4-21 ³ ⁄4 17 ³ ⁄4 50 S 7.2				
Fixed Padded Arms	Back Width:	211/2	Weight Rating:	250 lbs.				
Functions: A, E, F, K, L	=	27						

(Function Key on pages 18-19)

NOTES: Black SofThread™ Leather. Sturdy textured black frame. Fixed padded loop arms. Built-in lumbar support. Use with coordinating Guest Chair model HVL693 shown below. **HON 5-Year Limited Warranty.**

HON Recommendation: HVL691.SB11 - List Price \$454

HVL693



GUEST CHAIR	DIMENSION	IS	PRICE CODE			
Sled Base Padded Arms	Depth: Width: Height: Seat Depth: Seat Width: Back Width: Back Height:	26 24 ³ ⁄ ₄ 33 ¹ ⁄ ₂ 18 ¹ ⁄ ₄ 20 ³ ⁄ ₈ 21 16 ¹ ⁄ ₄	Arm Width: Seat to Floor Height: Usable Seat Depth: Ship Weight: Cube: Weight Rating:	181⁄2 181⁄4 181⁄4 38.0 9 5.2 250 lbs.	Leather	\$294

NOTES: Black SofThread[™] Leather with tailored stitching detail. Sturdy textured black frame. Built-in lumbar support. Use with coordinating Executive Chair model HVL691 shown above. **HON 5-Year Limited Warranty.**

HON Recommendation: HVL693.SB11 - List Price \$294

HOW TO SPECIFY

Select Model Number

HVL691.

Select Fabric SB11 Black SofThread™ Leather

S B 1 1

COMFORTASK® 5900 SERIES



COMFORTASK® 5900 SERIES

What's in a name? If it's ComforTask, is the support you need to get the job done. ComforTask seating is a proven office performer, with cushioning in all the right places, a waterfall seat edge and the customizable comfort that allows everyone to create a personal fit. Advanced controls such as back height and seat depth adjustments take the personalization to an even higher level, earning fans throughout the office.







FEATURES

- Back height adjustment moves the back up or down to provide a custom fit.
- Seat depth adjustment on Model H5901 adapts to users of various heights.
- Contoured seat and back provide targeted support.
- Waterfall seat edge encourages leg circulation.
- One-touch seat height adjustment easily moves the seat up and down.
- 360-degree swivel provides freedom of movement in any direction.
- Molded polymer outer back.
- Model H5905 is available with optional bell glides.
- Available in hundreds of quality HON fabrics.
- Warranted for users up to 300 lbs.

COMFORTASK[®] 5900 Series Options

MODEL OPTIONS

H5901





Task Chair

Pneumatic, Back Height, Swivel,

PRICE

+\$0

+\$30

+ \$25

Tilt, Tilt Tension, Tilt Lock

H5902

Task Chair Pneumatic, Back Height, Seat Depth, Swivel

CASTERS/ GLIDE







H5903



Task Chair Pneumatic, Back Height, Swivel, Multi-task



Task Stool Pneumatic, Back Height, Swivel, Adjustable Height Footring

FRAME	CODE	DESCRIPTION	PRICE
	т	Black	+ \$0

COMFORTASK[®] 5900 Series Fabric Options

HON BRANDED FABRICS

GRADE 1	GRADE 2	GRADE 3
Attire	Appoint Seating	In Season
Centurion	Clyde	Purl
Compass	Dotty	Silvertex [™] Vinyl
Contourette Polyurethane	Rush	
Dapper	Seed	
Hamilton	Spin Seating	
Inertia	Whisper Vinyl	
Optic		

For a complete list of fabrics, including partnership fabrics, go to hon.com/fabricsandfinishes.

Reference Fabric Color Combinations on pages 20-24 for color codes and legend on page 21 for lead times. COM yardage shown is for Pattern Cut only. Contact Customer Service for Railroaded yardage requirements. For additional HON to Supply COM fabric grade pricing, go to **honready.hon.com** and click on the HON to Supply COM link.

For Fire Code model, availability and ordering method, refer to pages 28-31. Available on select models, contact HON Customer Support for availability.



COMFORTASK[®] 5900 Series

H5901	TASK	DIMENSION	NS			FA	BRIC PRIC	CE CO	DES
	Pneumatic Back Height Seat Depth Swivel Functions: A, B, C, E <i>(Function Key on pages 18-19)</i> NOTES: Seat depth adjustment.	Depth: Width: Height: Seat Depth: Seat Width: Back Width: Back Height:	28 ³ /4 23 38 ¹ /4 18 20 16 ¹ /4 17 ³ /4	Seat to Floor Height: Usable Seat Depth: Ship Weight: Cube: COM: Weight Rating:	14 ⁷ / ₈ -19 ³ / ₄ 16 ⁵ / ₈ -18 ¹ / ₈ 30 © 7.8 1.0 300 lbs.	1 2 3 4 5 6 7	\$273 \$297 \$321 \$339 \$357 \$375 \$393	8 9 10 11 12 L	\$411 \$429 \$447 \$465 \$483 —
H5902	TASK	DIMENSION	NS			FA	BRIC PRI	CE CO	DES
	Pneumatic Back Height Swivel Tilt Tilt Tension Tilt Lock Functions: A, B, E, F, K, L <i>(Function Key on pages 18-19)</i>	Depth: Width: Height: Seat Depth: Seat Width: Back Width: Back Height:	27 ³ /4 23 39 ³ /4 18 20 16 ¹ /4 21	Seat to Floor Height: Usable Seat Depth: Ship Weight: Cube: COM: Weight Rating:	17-22 16¾ 30 9 7.8 1.0 300 lbs.	1 2 3 4 5 6 7	\$291 \$315 \$339 \$357 \$375 \$393 \$411	8 9 10 11 12 L	\$429 \$447 \$465 \$483 \$501 —
H5903	TASK	DIMENSION	NS			FA	BRIC PRIC	CE CO	DES
	Pneumatic Back Height Swivel Multi-task Functions: A, B, E, N <i>(Function Key on pages 18-19)</i>	Depth: Width: Height: Seat Depth: Seat Width: Back Width: Back Height:	34¼ 24 40½ 18 20 16¼ 20¼	Seat to Floor Height: Usable Seat Depth: Ship Weight: Cube: COM: Weight Rating:	16¼-20 ⁷ /₃ 13 ³ ⁄₄-17 32 € 7.8 1.0 300 lbs.	1 2 3 4 5 6 7	\$411 \$435 \$459 \$477 \$495 \$513 \$531	8 9 10 11 12 L	\$549 \$567 \$585 \$603 \$621 —

HON Recommendation: H5901.H.CU__.T with optional H5995 - List Price \$378

Select Model Number	Select Caster/Glide	Select Fabric	Select Frame
	H Hard Caster S Soft Caster (+ \$30)	See page 58	T Black
H 5 9 0 1.	н.	CU10.	Т

COMFORTASK[®] 5900 Series



H5905	
\bigcirc	
EZ	

TASK STOOL

DIMENSIONS

FABRIC PRICE CODES

Pneumatic	Depth:	30	Seat to Floor Height:	213/4-317/8	1	\$398	8	\$536
Back Height	Width:	263/4	Footring Width:	20	2	\$422	9	\$554
Swivel	Height:	49 ³ /4	Footring Height:	12-14 ¹ / ₂	3	\$446	10	\$572
Adjustable Height Footring	Seat Depth:	18	Usable Seat Depth:	17	4	\$464	11	\$590
Functions: A, B, E	Seat Width:	20	Ship Weight:	34 G	5	\$482	12	\$608
(Function Key on pages 18-19)	Back Width:	161/4	Cube:	10.4	6	\$500	L	-
. , , , , , ,	Back Height:	173/4	COM:	1.0	7	\$518		
			Weight Rating:	300 lbs.				

NOTES: Available with optional Bell Glides.

H5991	T-ARMS	DIMENSIONS		LIST PRICE
	Fixed Position	Arm Width: Height from Seat: Ship Weight: Cube:	18¾ 8½ 6 9 1.0	\$74
H5995	ADJUSTABLE HEIGHT	DIMENSIONS		LIST PRICE
P	ARMS Functions: Q (Function Key on pages 18-19)	Arm Width: Height from Seat: Ship Weight: Cube:	18 ³ ⁄₄ 6 ³ ⁄₂-8 ³ ∕₄ 8 € 0.6	\$105

Select Model Number	Select Caster/Glide	Select Fabric	Select Frame
	 H Hard Caster S Soft Caster (+ \$30) Specify for model H5905 only G Bell Glide (+ \$25) 	See page 58	T Black
Н 5 9 0 5.	Η.	CU10.	Τ

NOTES



CONVERA[™] LOUNGE



CONVERA™ LOUNGE

Make a strong impression in any reception area, lounge, or private office with Convera lounge seating. Enjoy a tailored fit. Graceful lines. Inspired design. The fully-upholstered seat and back features accent piping and solid hardwood legs to make a stylish statement. Choose from a wide selection of fabrics to create a look that reflects your unique tastes. Convera is the lounge chair family that guests at ease, while putting you in total control of the look of your work environment.



FEATURES

- Contoured seat, back and arms create a softer feel.
- Solid hardwood legs in one of eight attractive finishes.
- Nylon glides slide effortlessly on all surfaces.
- Available in hundreds of quality HON fabrics.
- Warranted for users up to 250 lbs.



CONVERA[™] Lounge Options

MODEL OPTIONS

HDAC01



Club Chair Fully-Upholstered



Lounge Chair Fully-Upholstered



Love Seat Fully-Upholstered

AVAILABLE FINISHES

Convera™ Lounge Seating is available in 8 wood finishes.

WOOD FINISHES

Bourbon Cherry (H)	
Cognac (COGN)	
Harvest (C)	
Mahogany (N)	
Mocha (MOCH)	
Natural Maple (D)	
Pinnacle (PINC)	
Shaker Cherry (F)	

HON BRANDED FABRICS

GRADE 1	GRADE 2	GRADE 3	GRADE L
Centurion	Appoint Seating	Purl	Denver Leather
Compass	Clyde	Silvertex [™] Vinyl	
Contourette Polyurethane	Rush		
Dapper	Seed		
Hamilton	Spin Seating		
Inertia	Whisper Vinyl		
Optic			

For a complete list of fabrics, including partnership fabrics, go to hon.com/fabricsandfinishes.

Reference Fabric Color Combinations on pages 20-24 for color codes and legend on page 21 for lead times. For additional HON to Supply COM fabric grade pricing, go to **honready.hon.com** and click on the HON to Supply COM link.

For Fire Code model, availability and ordering method, refer to pages 28-31. Available on select models, contact HON Customer Support for availability.

GSA SIN 711-16





HDAC01	CLUB CHAIR	DIMENSION	IS			FA	BRIC PRI	CE CO	DES
	Fully-Uphoistered	Depth: Width: Height: Seat Depth: Seat Width: Back Width: Back Height:	27 ¹ / ₈ 24 32 ³ / ₄ 17 ³ / ₄ 17 ³ / ₄ 17 ³ / ₄ 15 ¹ / ₂	Arm Width: Seat to Floor Height: Usable Seat Depth: Ship Weight: Cube: COM: Weight Rating:	18 ³ / ₄ 18 ³ / ₄ 17 ⁵ / ₄ 43 15.1 3.5 250 lbs.	1 2 3 4 5 6 7	\$1684 \$1768 \$1852 \$1915 \$1978 \$2041 \$2104	8 9 10 11 12 L	\$2167 \$2230 \$2293 \$2356 \$2419 \$2384
HDAA01	LOUNGE CHAIR	DIMENSION	IS			FA	BRIC PRIC	CE CO	DES
	Fully-Upholstered	Depth: Width: Height: Seat Depth: Seat Width: Back Width: Back Height:	30 ¹ / ₄ 29 30 ³ / ₄ 19 ³ / ₄ 21 ¹ / ₂ 21 ¹ / ₄ 17 ¹ / ₂	Arm Width: Seat to Floor Height: Usable Seat Depth: Ship Weight: Cube: COM: Weight Rating:	22 ¹ / ₂ 17 19 ³ / ₄ 56 20.7 4.5 250 lbs.	1 2 3 4 5 6 7	\$1828 \$1936 \$2044 \$2125 \$2206 \$2287 \$2368	8 9 10 11 12 L	\$2449 \$2530 \$2611 \$2692 \$2773 \$2728
HDAL02	LOVE SEAT	DIMENSION	IS			FA	BRIC PRIC	CE CO	DES
	Fully-Upholstered	Depth: Width: Height: Seat Depth: Seat Width: Back Width: Back Height:	30 ¹ / ₄ 53 ¹ / ₄ 30 ¹ / ₂ 19 ³ / ₄ 45 ³ / ₄ 45 ¹ / ₂ 17 ¹ / ₂	Arm Width: Seat to Floor Height: Usable Seat Depth: Ship Weight: Cube: COM: Weight Rating:	46 ³ ⁄ ₄ 17 19 ³ ⁄ ₄ 85 58.4 6.0 250 lbs.	1 2 3 4 5 6 7	\$2469 \$2613 \$2757 \$2865 \$2973 \$3081 \$3189	8 9 10 11 12 L	\$3297 \$3405 \$3513 \$3621 \$3729 \$3669

HON Recommendation: HDAC01.MOCH.PNS__ - List Price \$1768

HOW TO SPECIFY

Select Model Number Select Leg Finish See page 64



м	0	0	ы	
	U	6	п.	

Select Fabric
See page 64
P N S 0 0 7

CONVERGENCE®



CONVERGENCE®

What happens when support and affordability come together? Convergence. This is the task chair that is as attainable as is it comfortable with customizable features. Lumbar support that adds a little extra lower back comfort. Thick seat cushions to take the stress off the lower body throughout the day. Arm choices that let you decide how much upper body support you want. A breathable mesh back that flexes and responds to your movements. Convergence puts all the features you're looking for into one low-priced task chair.







FEATURES

- Choice of swivel tilt or synchro-tilt control with seat slide.
- Black mesh back is breathable for all-day comfort and support.
- Comfort options include adjustable lumbar support, adjustable arms, seat glide and synchro-tilt.
- Three arm options.
- Two control options.
- Integrated handle on the back makes it easy to move and reposition the chair.
- Hard casters move effortlessly on any surface.
- Black frame sits atop a durable five-star base.
- Warranted for users up to 275 lbs.
- 3" thick seat cushion.

CONVERGENCE[®] Options

BACK OPTIONS

HCT1MM



Mid-back

Mesh Task Chair with Adjustable Lumbar Support

MECHANISM	CODE	FUNCTIONS	PRICE	BACK STYLE	CODE	DESCRIPTION	PRICE
	Z1	Swivel-Tilt Control A, E, F, K, L, W	+\$0		М	Mesh	+\$0
	Y1	Limited Synchro-Tilt A, D, E, J, K, L, W	+ \$35				
(See pages 18-19 for S	Seating Fur	nctions.)		BASE	CODE	DESCRIPTION	PRICE
					SB	Standard Base	+ \$0
ARM STYLE	CODE	DESCRIPTION	PRICE				
	Ν	Armless	+\$0	LUMBAR	CODE	DESCRIPTION	PRICE
	Η	Height Adjustable Arms	+\$45		AL	Adjustable Lumbar	+ \$0
\sim	Α	Height and Width	+ \$50				
500		Adjustable Arms		FRAME	CODE	DESCRIPTION	PRICE
				_	Т	Black	+ \$0
CASTERS	CODE	DESCRIPTION	PRICE				
OB)	Η	Hard Casters	+\$0				

CONVERGENCE[®] Fabric Options

HON BRANDED FABRICS

GRADE 1	GRADE 2	GRADE 3
Attire	Appoint Seating	In Season
Centurion	Dotty	Purl
Compass	Rush	Silvertex [™] Vinyl
Contourette Polyurethane	Whisper Vinyl	
Dapper		
Hamilton		
Inertia		
Optic		

For a complete list of fabrics, including partnership fabrics, go to hon.com/fabricsandfinishes.

Reference Fabric Color Combinations on pages 20-24 for color codes and legend on page 21 for lead times. For additional HON to Supply COM fabric grade pricing, go to **honready.hon.com** and click on the HON to Supply COM link.



CONVERGENCE[®] Task Chairs

HCT1MM

MID-BACK TASK

Mesh Back Pneumatic Swivel Tilt Tension Tilt Lock

DIMENSIONS

FABRIC PRICE CODES

Depth:	27 ¹ / ₂	Adjustable Arms Width:	20	1	\$288	7	\$348
Width:	273/4	Seat to Floor Height:	15¾-20	2	\$300	8	\$357
Height:	42	Usable Seat Depth:	17-19	3	\$312	9	\$366
Seat Depth:	19	Ship Weight:	44	4	\$321	10	\$375
Seat Width:	20	Cube:	5.8	5	\$330	11	\$384
Back Width:	18	COM:	1.0	6	\$339	12	\$393
Back Height:	22	Weight Rating:	275 lbs.				

Functions: **A, E, K, L, W** (Function Key on pages 18-19)

Adjustable Lumbar Support

NOTES: Arm width adjustment range is 3" (from 17"-20"). Lumbar adjustment is 3". Seat depth range is only for Y1 control. Seat depth on Z1 control is 19".



HON Recommendation: HCT1MM.Y1.A.H.M.CU10.AL.SB.T - List Price \$373

HOW TO SPECIFY

Select Model Numb	Select er Control Type	Select Arm Type	Select Caster	Select Back Type	Select Upholstery	Select Lumbar	Select Base	Select Frame
	Z1 Swivel-tilt Control Y1 Simple Synchro-tilt w/ Seat Slide Control (+ \$35)	 N Armless H Height Adjustable Arms (+ \$45) A Height & Width Adjustable Arms (+ \$50) 	H Hard Casters	M Mesh	See page 68	AL Adjustable Lumbar	SB Standard Base	T Black
HCT1M	M. Y1.	Α.	Η.	Μ.	CU10.	AL.	SB.	Т

69

CONVERGENCE[®] Task Chairs

level () AB) EZ () Lcon Legend on page 17

HCAT1MM	MID-BACK TASK VALUE	LIST PRICE				
	MODEL Mesh Back Pneumatic Swivel Tilt Tension Tilt Lock Adjustable Lumbar Support Functions: A, E, K, L, W (Function Key on pages 18-19) NOTES: Lumbar adjustment is 3	Depth: Width: Height: Seat Depth: Seat Width: Back Width: Back Height: ". Seat depth rar		Adjustable Arms Width: Seat to Floor Height: Usable Seat Depth: Ship Weight: Cube: Weight Rating: y for Y1 control. Seat depth of	17-20 15 ³ / ₄ -20 17-19 44 5.8 275 lbs.	\$304 ‴.

HON Recommendation: HCAT1MM.Z1.A.H.M.ACCF10.AL.SB.T - List Price \$304

Select Model Number	Select Control Type	Select Arm Type	Select Caster	Select Back Type	Select Upholstery	Select Lumbar	Select Base	Select Frame
	Z1 Swivel-tilt Control Y1 Simple Synchro-tilt w/ Seat Slide Control (+ \$35)	A Height & Width Adjustable Arms	H Hard Casters	M Mesh	ACCF10 Black	AL Adjustable Lumbar	SB Standard Base	T Black
HCATIMM.	Y 1.	Α.	Η.	Μ.	ACCF10.	AL.	SB.	Т



CORRAL™ Contemporary Lounge



DIMENSION	IS	
Depth:	28	Arm Width:
Width:	31 ¹ / ₂	Seat to Floor Height:
Height:	30½	Usable Seat Depth:
Seat Depth:	193/4	Ship Weight:
Seat Width:	221/4	Cube:
Back Width:	221/4	Weight Rating:
Back Height:	171/2	
Seat Depth: Seat Width: Back Width:	30½ 19¾ 22¼ 22¼	Usable Seat Depth Ship Weight: Cube:

22¼ Height: 17% Depth: 19¾ 51**©** 8.9 g: 250 lbs. PRICE CODE

\$772

NOTES: Legs available in Platinum. Legs and back ship unattached. Pair with contemporary occasional tables on page 72. HON 5-Year Limited Warranty.

Available in SB11 SofThread[™] Leather only.

CLUB CHAIR

HON Recommendation: HVL887.SB11 - List Price \$772

HVL888	SOFA	DIMENSION	NS			PRICE CODE	
		Depth: Width: Height: Seat Depth: Seat Width: Back Width: Back Height:	28 67 30½ 19¾ 55 55 17½	Arm Width: Seat to Floor Height: Usable Seat Depth: Ship Weight: Cube: Weight Rating:	55 17% 19¾ 78 18.3 250 lbs.	Leather	\$987
U	NOTES: Legs available in Platinur	n. Legs and bad	ck ship una	attached. Pair with contem	porary occasional ta	bles on page 72. HON 5	-Year

Limited Warranty.

Available in SB11 SofThread[™] Leather only.

HON Recommendation: HVL888.SB11 - List Price \$987

HOW TO SPECIFY

8 8

Select Model Number

V

Ь.

Select Fabric SB11 Black SofThread™ Leather


1

1

EZ

CONTEMPORARY OCCASIONAL TABLES

HML8851	LAMINATE CORNER TABLE	DIMENSI	ONS			LIST PRICE	
		Depth: Width:	24 24	Ship Weight: Cube:	24 S 1.7	\$155	
	NOTES: Metal leg occasional table Limited Warranty.				ose from Corner or C	offee Table options. HON 5-Year	
Ų	HON Recommendation: H	IML8851.F	P - List P	rice \$155			
HML8852	LAMINATE COFFEE TABLE	DIMENSI	ONS			LIST PRICE	
\frown		Depth:	24	Ship Weight:	38 9	\$196	
	NOTES: Metal leg occasional table Limited Warranty.	Width: es available in	48 n Chestnut	Cube: or Black laminate. Choo	3.1 ose from Corner or C	offee Table options. HON 5-Year	







\$288 \$313

HVL581

HIGH-BACK	DIMENSIO	NS			PRICE CODE
Pneumatic Swivel Tilt Tilt Tension Tilt Lock Height and Width Adjustable Arms Adjustable Lumbar	Depth: Width: Height: Seat Depth: Seat Width: Back Width:	25 ¹ / ₂ 28 ³ / ₄ 42 ¹ / ₈ 17 ¹ / ₄ 20 ¹ / ₄ 18 ¹ / ₂	Arm Width: Seat to Floor Height: Usable Seat Depth: Ship Weight: Cube: Weight Rating:	19% 16½-20¼ 17¼ 39.8 © 4.8 250 lbs.	Fabric Leather

Functions: A, E, F, K, L, S, W (Function Key on pages 18-19)

NOTES: Comfortable and breatbable much back Black fabric o

NOTES: Comfortable and breathable mesh back. Black fabric or Black SofThread™ Leather. Black frame. Height and width adjustable arms. Adjustable lumbar. **HON 5-Year Limited Warranty.**

HON Recommendation: HVL581.ES10.T - List Price \$288

HVL582



HVL5

HIGH-BACK	DIMENSIO	NS			PRICE CODE	
Pneumatic Swivel Tilt Tilt Tension Tilt Lock Asynchronous Control Seat Glide Mechanism Adjustable Lumbar Height and Width Adjustable Arms	Depth: Width: Height: Seat Depth: Seat Width: Back Width:	27½ 28¾ 43¾ 17¼ 19⅔ 18½	Arm Width: Seat to Floor Height: Usable Seat Depth: Ship Weight: Cube: Weight Rating:	19% 20½-22% 17¼ 50.4 € 6.8 250 lbs.	Fabric Leather	\$354 \$379
Functions: A, E, F, L, O, S, W (Function Key on pages 18-19)						

NOTES: Comfortable and breathable mesh back. Black fabric or Black SofThread[™] Leather. Black frame. Height and width adjustable arms. Seat glide mechanism. Asynchronous control with independent seat and back angle adjustment. Adjustable lumbar. **HON 5-Year Limited Warranty.**

HON Recommendation: HVL582.ES10.T - List Price \$354

585	EXECUTIVE BIG AND TALL	DIMENSIO	NS			PRICE CODE	
A	Pneumatic Swivel Tilt Tilt Tension Tilt Lock Height and Width Adjustable Arms	Depth: Width: Height: Seat Depth: Seat Width: Back Width:	291/8 283/8 455/8 195/8 22 207/8	Arm Width: Seat to Floor Height: Usable Seat Depth: Ship Weight: Cube: Weight Rating:	20½ 17%-21¾ 195% 55.4 ☉ 7.2 450 lbs.	Fabric Leather	\$500 \$525
\leq	Adjustable Lumbar						

Adjustable Lumbar

Functions: **A, E, F, K, L, S, W** (*Function Key on pages 18-19*)

NOTES: Large scale model HVL585 will support 450 lbs with normal use. Black fabric or Black SofThread™ Leather. Black frame. Height and width adjustable arms. Adjustable lumbar. HON 5-Year Limited Warranty.

HON Recommendation: HVL585.ES10.T - List Price \$500

HOW TO SPECIFY

 Select Model Number
 Select Fabric
 Select Frame
 Select Frame

 ES10 Black SB11 Black SofThread™Leather
 T Black

 H V L 5 8 1
 E S 1 0
 T

DEFINE[™] Executive Chairs

HVL108

HIGH-BACK


DIMENSIONS

PRICE CODE

Pneumatic Swivel Synchro-tilt Height-adjustable Arms Functions: A, E, J, K, Q (Function Koy on pages 18-10)	Depth: Width: Height: Seat Depth: Seat Width: Back Width:	29 ³ / ₄ 29 ³ / ₄ 46 ⁷ / ₈ 17 ¹ / ₂ 21 20	Arm Width: Seat to Floor Height: Usable Seat Depth: Ship Weight: Cube: Weight Bating:	19 ¹ / ₂ 17 ¹ / ₈ -21 ³ / ₈ 17 ¹ / ₂ 47.3 9 7.2 250 lbs	Leather	\$445
(Function Key on pages 18-19)	Back Width:	20	Weight Rating:	250 lbs.		
	Back Height:	26 ¹ /2				

NOTES: Available in Black and Brown SofThread[™] Leather. Polished chrome base. Polished arm accents. Height-adjustable arms. **HON** 5-Year Limited Warranty.

HON Recommendation: HVL108.SB11 - List Price \$445



ENDORSE® COLLECTION



ENDORSE® COLLECTION

You need inviting, comfy seats up front, and task chairs that support productivity in workstations. Achieve harmony throughout your space with a multifunctional collection of Endorse task and lounge seating. Endorse supports the diversity of applications throughout your workplace with sophisticated design. Varied options. Diverse materials. Simply pick the model that suits your space and people. Add the options or coordinating occasional tables that fit your needs. Then get ready to Endorse a higher level of productivity.





TASK CHAIR FEATURES

- Available in high-, mid- and low-back options.
- Available in three different back materials upholstered, mesh and plastic outer back.
- Comfort options include adjustable lumbar support, adjustable arms, seat glide, multi-position tilt and synchro-tilt.
- Optional seat slide adjustment adapts to users of various heights.
- Control options include limited synchro-tilt, advanced synchro-tilt, advanced synchro-tilt with independent back angle and weight-activated control.
- Arm options include fixed, armless, height- and widthadjustable and all-adjustable.
- Caster options include hard, soft and roll-control.
- Available in hundreds of quality HON fabrics.
- Warranted for users up to 300 lbs. (450 lbs. for Big and Tall chairs)

LOUNGE SEATING

- Choose from Single Seat, Two-Seat or Three-Seat options.
- Durable steel frame construction.
- Available in hundreds of quality HON fabrics.
- Warranted for users up to 300 lbs.



OCCASIONAL TABLES

- Available in Square or Rectangular tops.
- Available in eight top laminate finishes.
- Available in ten edgeband laminate finishes.
- Optional integrated power grommets.

ENDORSE[®] Options

BACK OPTIONS

HLEU HLEUBT - Big & Tall





HLWUBT - Big & Tall

HLWU

High-back Upholstered with Adjustable Lumbar Support

Mid-back Upholstered with Adjustable Lumbar Support



HLWMBT - Big & Tall

HLTU HLTSU - Stool



Low-back Upholstered with Adjustable Lumbar Support HLTM HLTSM - Stool

Low-back

Mesh with Adjustable

Lumbar Support





Low-back

Upholstered with Plastic Outer Back and Adjustable Lumbar Support

MESH BACK COLOR CODES (no upcharge): Black - IM Fog - IF Charcoal - IC Chai - IH Navy - IY

Lumbar Support

Mesh with Adjustable

Mid-back

MECHANISM	CODE	FUNCTIONS	PRICE	BASE	CODE	DESCRIPTION	PRICE
	S1	Limited Synchro-Tilt A, E, J, K, L, W	+\$0		SB	Standard Base	+ \$0
	Y2	Advanced Synchro-Tilt A, D, E, J, L, W, A-D	+\$65		ΡΑ	Polished Aluminum	+ \$110
	Y3	Advanced Synchro-Tilt with Independent Back Angle	+ \$105	CASTERS	CODE	DESCRIPTION	PRICE
	Y4	A, D, E, J, L, W, A-E Synchro-Tilt A, D, E, J, L, W, A-D	+ \$0	OB)	A	All-Surface Caster (High-back and Big and Tall models only)	+ \$0
	W5	(Big and Tall models only) Weight-Activated	+ \$150	S)	н	Hard Caster	+ \$0
	113	A, D, E, L, W, A-D	. 4130	A A	S	Soft Caster	+ \$30
(See pages 18-19 for S	Seating Fur	nctions.)			R	Roll Control Caster	+ \$50
ARM STYLE	CODE	DESCRIPTION	PRICE	- OB	ĸ	Non control custor	. 430
	Ν	Armless	+\$0				
>2	F	Fixed - Black	+ \$65				
	A	Height and Width Adjustable Arms	+ \$75				
	v	All-Adjustable Arms - includes pivot	+ \$115				
	Ρ	Fixed - Polished Alum.	+ \$150				

SEATING

76

ENDORSE[®] Dimensions

TASK DIMENSIONS

MODEL		HLEU	HLWU	HLWM	HLTU	HLTM	HLTP
Overall Width Armless		281/2	28 ¹ / ₂	28 ¹ / ₂	28 ¹ / ₂	281/2	28 ¹ /2
Overall Width with Arms	A/V	281/2	281/2	281/2	281/2	281/2	281/2
	F/P	28 ¹ / ₂					
Overall Depth		28 ¹ / ₂	281/2				
Overall Height	S1	473/4	441/2	441/2	411/4	401/4	411/4
	Y2/Y3	49 ¹ / ₂	46	46	421/2	421/2	421/2
	W5	49	483/8	483/8	43	43	43
Seat Width		20	20	20	19	19	19
Seat Depth	S1	153/4	153/4	153/4	181/8	181/8	181/8
	Y2/Y3	151/4-181/4	151/4-181/4	151/4-181/4	151/4-181/4	151/4-181/4	151/4-181/4
	W5	15 ¹ /2-17 ³ /4					
Jsable Seat Depth	S1	15 ³ /4	153/4	153/4	15½	151/8	15 ¹ /8
	Y2/Y3	151/4-181/4	151/4-181/4	151/4-181/4	151/4-181/4	151/4-181/4	151/4-181/4
	W5	15 ¹ /2-17 ³ /4					
Seat Height (mechanism)	S1	165/8-22	165/8-22	165/8-22	165/8-22	165/8-22	165/8-22
	Y2/Y3	17 ¹ /2-22	171/2-22	171/2-22	171/2-22	171/2-22	17 ¹ /2-22
	W5	171/4-213/4	171/4-213/4	171/4-213/4	171/4-213/4	171/4-213/4	171/4-213/4
Back Width		215/8	211/4	191⁄4	193/4	18	193/4
Back Height		293/4	25	25	22 ³ /4	213/4	223/4
Ship Weight Armless	S1	40 🚯	51 🚱	48 😏	51 🚱	32 😏	40 😏
	Y2	57 S	48 😏	45 🚯	54 😏	46 😏	56 S
	Y3	60 S	52 S	48 😏	58 😏	50 😏	59 😒
	W5	56 S	47 😏	44 🚯	54 😏	45 🚯	55 🚯
Weight with Arms	S1	-	-	-	-	-	-
	Y2	65 S	56 😏	53 😏	62 😏	54 😏	64 🕄
	Y3	68 <mark>(</mark>	60 S	56 🚱	66 🚯	58 😏	67 S
	W5	64 🕄	55 😏	52 3	62 🕄	53 😏	63 😉
Between Arms	A/V	17½-20	171/2-20	171/2-20	163/4-191/4	163/4-191/4	163/4-191/4
	F/P	201/2	201/2	201/2	201/2	201/2	201/2
COM		2.0	2.0	1.0	2.0	1.0	2.0
Weight Capacity		300 lbs					

BIG & TALL & STOOL DIMENSIONS

MODEL		HLWUBT	HLWMBT	HLEUBT	HLTSU	HLTSM	HLTSP
Overall Width Armless		281/2	28 ¹ / ₂	28 ¹ / ₂	28 ¹ / ₂	281/2	281/2
Overall Width with Arms	A/V	281/2	28 ¹ / ₂	28 ¹ / ₂	28 ¹ / ₂	28 ¹ / ₂	281/2
	F/P	281/2	281/2	281/2	281/2	281/2	281/2
Overall Depth		281/2	28 ¹ / ₂	28 ¹ / ₂	28 ¹ / ₂	28 ¹ / ₂	28 ¹ / ₂
Overall Height	S1	-	-	-	421/2	421/2	421/2
	Y4	491/2	491/2	491/2	-	-	-
Seat Width		23	23	23	19	19	19
Seat Depth	S1	-	-	-	151/4-181/4	151/4-181/4	151/4-181/4
	Y4	21	21	21	151/4-181/4	151/4-181/4	15 ¹ /4-18 ¹ /4
Usable Seat Depth	S1	-	-	-	151/4-181/4	151/4-181/4	151/4-181/4
	Y4	173/4-191/4	171/4-183/4	17 ³ /4-19 ¹ /4	-	-	-
Seat Height (mechanism)	S1	-	-	-	171/2-22	171/2-22	171/2-22
	Y4	171/2-22	171/2-22	171/2-22	-	-	-
Back Width		231/2	22 ¹ / ₂	231/4	193⁄4	193⁄4	193⁄4
Back Height		25	253/4	281/4	223/4	223/4	22 ³ /4
Ship Weight Armless	S1	-	-	-	54 🕄	54 🚱	54 🕄
	Y4	57	57	57	-	-	-
Weight with Arms	S1	-	-	-	62 🕄	62 🕄	62 S
	Y4	65	65	65	-	-	-
Between Arms	A/V	201/2-23	201/2-23	201/2-23	16 ³ /4-19 ¹ /4	16 ³ /4-19 ¹ /4	16 ³ /4-19 ¹ /4
	F/P	231/2	231/2	231/2	201/2	201/2	201/2
СОМ		2.0	1.5	2.0	2.0	2.0	2.0
Weight Capacity		450 lbs	450 lbs	450 lbs	300 lbs	300 lbs	300 lbs

ENDORSE[®] Fabric Options

HON BRANDED FABRICS (For Seating)

	1	1	1
GRADE 1	GRADE 2	GRADE 3	GRADE L
Attire	Appoint Seating	In Season	Denver Leather
Centurion	Clyde	Purl	
Compass	Dotty	Silvertex [™] Vinyl	
Contourette Polyurethane	Rush		
Dapper	Seed		
Hamilton	Spin Seating		
Inertia	Whisper Vinyl		
Optic			
	1		

For a complete list of fabrics, including partnership fabrics, go to hon.com/fabricsandfinishes.

Reference Fabric Color Combinations on pages 20-24 for color codes and legend on page 21 for lead times. For additional HON to Supply COM fabric grade pricing, go to **honready.hon.com** and click on the HON to Supply COM link.

*The following Endorse models are not available in Beeline SMOMBEE: HLEU, HLWU, HLTU, HLTP, HLWUBT, HLEUBT, HLTSU, HLTSP.

For Fire Code model, availability and ordering method, refer to pages 28-31. Available on select models, contact HON Customer Support for availability.

ENDORSE[®] Finish Options

AVAILABLE FINISHES (For Occasional Tables)

Endorse® Occasional Tables are available in 16 laminate colors. Each laminate has a specific selection of edges available.

L1 LAMINATE TOP COLORS	EDGEBAND COLORS
Mahogany (N)	Mahogany (N), Loft (LOFT), Shadow (SHDW)
Shaker Cherry (F)	Shaker Cherry (F), Muslin (T), White (WHIT), Loft (LOFT), Shadow (SHDW)
Bourbon Cherry (H)	Bourbon Cherry (H), Muslin (T), White (WHIT)
Natural Maple (D)	Natural Maple (D), Muslin (T), White (WHIT), Loft (LOFT)
Brilliant White (WHIT)	Brilliant White (WHIT)
Charcoal (S)	Charcoal (S)
Silver Mesh (B9)	Loft (LOFT)
Cognac (COGN)	Cognac (COGN), Muslin (T), White (WHIT)
Mocha (MOCH)	Mocha (MOCH), Muslin (T), White (WHIT), Loft (LOFT), Shadow (SHDW)
Pinnacle (PINC)	Pinnacle (PINC), Muslin (T), White (WHIT), Loft (LOFT), Shadow (SHDW)
Harvest (C)	Harvest (C), Muslin (T), White (WHIT), Loft (LOFT)
L2 LAMINATE TOP COLORS	EDGEBAND COLORS
Lowell Ash (LLA1)	Lowell Ash (DL), Muslin (T), White (WHIT), Loft (LOFT), Shadow (SHDW)
Natural Recon (LNR1)	Natural Recon (NR), Muslin (T), White (WHIT), Loft (LOFT), Shadow (SHDW)
Phantom Ecru (LPE1)	Phantom Ecru (PE), Muslin (T), White (WHIT), Loft (LOFT), Shadow (SHDW), Charcoal (
Portico Teak (LPT1)	Portico Teak (DP), Muslin (T), White (WHIT), Loft (LOFT), Shadow (SHDW), Charcoal (S
Skyline Walnut (LSW1)	Skyline Walnut (SW), Muslin (T), White (WHIT), Loft (LOFT), Shadow (SHDW), Charcoa

Icon Legend on page 17



HLEU

EXECUTIVE HIGH-BACK

DIMENSIONS

FABRIC PRICE CODES

Upholstered Back	Depth:	311/2	Arm Width:	17 ¹ /2-20 ¹ /2	1	\$720	8	\$996
Pneumatic	Width:	31½	Seat to Floor Height:	165/8-22	2	\$768	9	\$1032
Swivel	Height:	47 ³ /4	Usable Seat Depth:	153/4	3	\$816	10	\$1068
Synchro-tilt	Seat Depth:	15 ³ /4	Ship Weight:	40	4	\$852	11	\$1104
Tilt Tension	Seat Width:	193/4	Cube:	16.0	5	\$888	12	\$1140
Tilt Lock	Back Width:	215/8	COM:	2.0	6	\$924	L	_
Integral Lumbar Support	Back Height:	293/4	Weight Rating:	300 lbs.	7	\$960		
Functions: A, E, J, K, L, W								

(Function Key on pages 18-19)

Dimensions, weights and cubes shown above are for models using the S1 Endorse* control only. See page 77 for all other control specifications.

HON Recommendation: HLEU.Y2.A.A.CU__.SB - List Price \$860

Select Model Number	Select Control Type	Select Arm Type	Select Caster/Glide	Select Fabric	Select Base
	 S1 Limited Synchro- Tilt Y2 Synchro-Tilt (+ \$65) Y3 Synchro-Tilt with Independent Back Angle (+ \$105) W5 Weight-Activated (+ \$150) 	 N Armless F Fixed Arms - Black (+ \$65) A Height and Width Adjustable Arms (+ \$75) V All-Adjustable Arms (includes pivot) (+ \$115) P Fixed Arms - Polished (+ \$150) 	A All-Surface Caster	See page 78	SB Standard Base PA Polished Aluminum (+ \$110)
HLEU.	Y 2.	Α.	Α.	C U 1 0.	SB

GSA SIN 711-18



on Legend on page 1/

HLWU



TASK MID-BACK				FA	BRIC PRI	CE CO	DES	
Upholstered Back	Depth:	28½	Adjustable Arms Width:	171/2-201/2	1	\$692	8	\$968
Pneumatic	Width:	28 ¹ /2	Fixed Arms Width:	201/2	2	\$740	9	\$1004
Swivel	Height:	44 ¹ / ₂	Seat to Floor Height:	165/8-22	3	\$788	10	\$1040
Synchro-tilt	Seat Depth:	15 ³ /4	Usable Seat Depth:	153/4	4	\$824	11	\$1076
Tilt Tension	Seat Width:	193⁄4	Ship Weight:	51	5	\$860	12	\$1112
Tilt Lock	Back Width:	211/4	Cube:	11.1	6	\$896	L	_
Integral Lumbar Support	Back Height:	25	COM:	2.0	7	\$932		
Functions: A, E, J, K, L, W			Weight Rating:	300 lbs.				

(Function Key on pages 18-19)

Do not need to specify back option for Upholstered Back models. Dimensions, weights and cubes shown above are for models using the S1 Endorse[®] control only. See page 77 for all other control specifications.

HLWM



TASK MID-BACK	DIMENSIO	NS .			FA	BRIC PRI	CE CO	DES
ilira®-stretch Back	Depth:	28½	Adjustable Arms Width:	171/2-201/2	1	\$692	8	\$830
Pneumatic	Width:	281/2	Fixed Arms Width:	201/2	2	\$716	9	\$848
Swivel	Height:	44 ¹ / ₂	Seat to Floor Height:	165/8-22	3	\$740	10	\$866
Synchro-tilt	Seat Depth:	153/4	Usable Seat Depth:	153/4	4	\$758	11	\$884
Tilt Tension	Seat Width:	19 ³ /4	Ship Weight:	48	5	\$776	12	\$902
Tilt Lock	Back Width:	19	Cube:	11.1	6	\$794	L	\$892
Integral Lumbar Support	Back Height:	25	COM:	1.0	7	\$812		
Functions: A, E, J, K, L, W (Function Key on pages 18-19)	-		Weight Rating:	300 lbs.				

NOTES: For Mesh Back models, specify the ilira®-stretch back option below. Headrest available on Mid-back ilira®-stretch models only – Black only.

Dimensions, weights and cubes shown above are for models using the S1 Endorse[®] control only. See page 77 for all other control specifications.

HON Recommendation: HLWM.Y2.A.H.IM.CU__.SB.N - List Price \$832

Select Model Number	Select Control Type	Select Arm Type	Select Caster/Glide	Select Mesh Back	Select Fabric	Select Base	Select Head Rest
	 S1 Limited Synchro-Tilt Y2 Synchro-Tilt (+ \$65) Y3 Synchro-Tilt with Independent Back Angle (+ \$105) W5 Weight- Activated (+ \$150) 	 N Armless F Fixed Arms - Black (+ \$65) A Height and Width Adjustable Arms (+ \$75) V All-Adjustable Arms (includes pivot) (+ \$115) P Fixed Arms - Polished (+ \$150) 	 H Hard Caster S Soft Caster (+ \$30) R Roll Control Caster (+ \$50) 	ilira®-stretch options IM Black IF Fog IC Charcoal IH Chai IY Navy Specify the back for Mesh Back models only	See page 78	SB Standard Base PA Polished Aluminum (+ \$110)	N No Headrest HR Headrest (+ \$80) Black only. Specify for model HLWM only
HLWM.	Y 2 .	Α.	н.	I M .	CU10.	SB.	N

ENDORSE®

HLTU



TASK LOW-BACK	DIMENSION	NS			FA	BRIC PRI	CE CO	DES
Upholstered Back	Depth:	28 ¹ / ₂	Adjustable Arms Width:	16 ³ /4-19 ¹ /4	1	\$644	8	\$920
Pneumatic	Width:	28 ¹ /2	Fixed Arms Width:	19 ¹ /2	2	\$692	9	\$956
Swivel	Height:	41 ¹ / ₄	Seat to Floor Height:	165/8-22	3	\$740	10	\$992
Synchro-tilt	Seat Depth:	15½	Usable Seat Depth:	151/8	4	\$776	11	\$1028
Tilt Tension	Seat Width:	181/8	Ship Weight:	51	5	\$812	12	\$1064
Tilt Lock	Back Width:	193⁄4	Cube:	11.1	6	\$848	L	_
Integral Lumbar Support	Back Height:	223/4	COM:	2.0	7	\$884		
Functions: A, E, J, K, L, W			Weight Rating:	300 lbs.				

(Function Key on pages 18-19)

Do not need to specify back option for Upholstered Back models. Dimensions, weights and cubes shown above are for models using the S1 Endorse® control only. See page 77 for all other control specifications.

HLTM

HLTP



TASK LOW-BACK	DIMENSION	IS			FA	BRIC PRI	CE CO	DES
ilira*-stretch Back Pneumatic Swivel Synchro-tilt Tilt Tension Tilt Lock Integral Lumbar Support Functions: A, E, J, K, L, W	Depth: Width: Height: Seat Depth: Seat Width: Back Width: Back Height:	28½ 28½ 40¼ 15⅛ 18⅔ 17¾ 21¾	Adjustable Arms Width: Fixed Arms Width: Seat to Floor Height: Usable Seat Depth: Ship Weight: Cube: COM: Weight Rating:	16 ³ / ₄ -19 ¹ / ₄ 19 ¹ / ₂ 16 ⁵ / ₆ -22 15 ¹ / ₆ 32 11.1 1.0 300 lbs.	1 2 3 4 5 6 7	\$644 \$668 \$692 \$710 \$728 \$746 \$764	8 9 10 11 12 L	\$782 \$800 \$818 \$836 \$854 \$844
(Function Key on pages 18-19)								

NOTES: For Mesh Back models, specify the ilira®-stretch back option below.

Dimensions, weights and cubes shown above are for models using the S1 Endorse[®] control only. See page 77 for all other control specifications.

TASK LOW-BACK	DIMENSION	IS			FA	BRIC PRI	CE CO	DES
Plastic Outer Back	Depth:	28 ¹ / ₂	Adjustable Arms Width:	16 ³ /4-19 ¹ /4	1	\$697	8	\$973
Pneumatic	Width:	28 ¹ /2	Fixed Arms Width:	19 ¹ / ₂	2	\$745	9	\$1009
Swivel	Height:	411/4	Seat to Floor Height:	165/8-22	3	\$793	10	\$1045
Synchro-tilt	Seat Depth:	15½	Usable Seat Depth:	151/8	4	\$829	11	\$1081
Tilt Tension	Seat Width:	181/8	Ship Weight:	40	5	\$865	12	\$1117
Tilt Lock	Back Width:	193⁄4	Cube:	11.1	6	\$901	L	_
Integral Lumbar Support	Back Height:	223/4	COM:	2.0	7	\$937		
Functions: A, E, J, K, L, W (Function Key on pages 18-19)			Weight Rating:	300 lbs.				

Do not need to specify back option for Plastic Outer Back models. Dimensions, weights and cubes shown above are for models using the S1 Endorse* control only. See page 77 for all other control specifications.

HON Recommendation: HLTM.Y2.A.H.IM.CU__.SB - List Price \$784

Select Model Number	Select Control Type	Select Arm Type	Select Caster/Glide	Select Mesh Back	Select Fabric	Select Base
	 S1 Limited Synchro- Tilt Y2 Synchro-Tilt (+ \$65) Y3 Synchro-Tilt with Independent Back Angle (+ \$105) W5 Weight-Activated (+ \$150) 	 N Armless F Fixed Arms - Black (+ \$65) A Height and Width Adjustable Arms (+ \$75) V All-Adjustable Arms (includes pivot) (+ \$115) P Fixed Arms - Polished (+ \$150) 	 H Hard Caster S Soft Caster (+ \$30) R Roll Control Caster (+ \$50) 	ilira [®] -stretch options IM Black IF Fog IC Charcoal IH Chai IY Navy Specify the back for Mesh Back models only	See page 78	SB Standard Base PA Polished Aluminum (+ \$110)
HLTM.	Y 2 .	Α.	н.	I M .	C U 1 0.	SB

8 \$1427

\$1463

\$1535 11

12 \$1571

9

10 \$1499

L _



💭 ABI 🔘 🔥 💞 24/7

HLWUBT

FABRIC PRICE CODES **TASK MID-BACK** DIMENSIONS **Big and Tall** Depth: **31**¹/₂ Adjustable Arms Width: 211/2-233/4 1 \$1151 Upholstered Back Width: **31**¹/₂ Fixed Arms Width: 24 2 \$1199 Pneumatic Height: 441/8 Seat to Floor Height: 18-22¹/₄ 3 \$1247 17³/4-19¹/4 Seat-glide Seat Depth: 21 Usable Seat Depth: 4 \$1283 Swivel Seat Width: 23 Ship Weight: 65 5 \$1319 Synchro-tilt Back Width: 231/2 Cube: 15.3 6 \$1355 Tilt Lock Back Height: 25 COM: 2.0 7 \$1391 Side Tilt Tension Weight Rating: 450 lbs. Integral Lumbar Support

Functions: A, D, E, A-D, J, L, W

(Function Key on pages 18-19)

Do not need to specify back option for Upholstered Back models.

HLWMBT	TASK MID-BACK	DIMENSION	NS			FA	BRIC PRIC	CE CO	DES
	Big and Tall ilira*-stretch Back Pneumatic Seat-glide Swivel Synchro-tilt Tilt Lock Side Tilt Tension Integral Lumbar Support	Depth: Width: Height: Seat Depth: Seat Width: Back Width: Back Height:	311/2 311/2 445/8 21 23 221/2 253/4	Adjustable Arms Width: Fixed Arms Width: Seat to Floor Height: Usable Seat Depth: Ship Weight: Cube: COM: Weight Rating:	211/2-233/4 24 18-221/4 171/4-183/4 75 15.3 1.5 450 lbs.	1 2 3 4 5 6 7	\$1151 \$1187 \$1223 \$1250 \$1277 \$1304 \$1331	8 9 10 11 12 L	\$1358 \$1385 \$1412 \$1439 \$1466 \$1451

Functions: A, D, E, A-D, J, L, W

(Function Key on pages 18-19)

NOTES: For Mesh Back models, specify the ilira*-stretch back option below. Headrest available on Mid-back ilira*-stretch models only -Black only.

HLEUBT	EXECUTIVE HIGH-BACK	DIMENSION	IS			FA	BRIC PRIC	CE CO	DES
	Big and Tall Upholstered Back Pneumatic Seat-glide Swivel Synchro-tilt Tilt Lock Side Tilt Tension Integral Lumbar Support Functions: A, D, E, A-D, J, L, W (Function Key on pages 18-19)	Depth: Width: Height: Seat Depth: Seat Width: Back Width: Back Height: Tall models are	311/2 311/2 46 ³ /8 21 23 231/4 281/4 281/4	Adjustable Arms Width: Fixed Arms Width: Seat to Floor Height: Usable Seat Depth: Ship Weight: Cube: COM: Weight Rating:	211/2-23 ³ /4 24 18-221/4 17 ³ /4-191/4 74 16.0 2.0 450 lbs.	1 2 3 4 5 6 7	\$1178 \$1226 \$1274 \$1310 \$1346 \$1382 \$1418	8 9 10 11 12 L	\$1454 \$1490 \$1526 \$1562 \$1598 —

HON Recommendation: HLWMBT.Y4.A.A.IM.CU__.SB.N - List Price \$1226

Select Model Number	Select Control Type	Select Arm Type	Select Caster/Glide	Select Mesh Back	Select Fabric	Select Base	Select Head Rest
	Y4 Synchro-Tilt Y4 is the only control option for the Big and Tall models	 N Armless F Fixed Arms - Black (+\$65) A Height and Width Adjustable Arms (+\$75) V All-Adjustable Arms (includes pivot) (+\$115) P Fixed Arms - Polished (+\$150) 	A All-surface Caster All-surface caster available on Big and Tall models only	ilira®-stretch option Black only IM Black Specify the back for Mesh Back models only	See page 78	SB Standard Base	N No Head Rest HR Head Rest (+\$80) Black only. Specify for model HLWMBT only
HLWMBT.	Y 4 .	Α.	Α.	ΙΜ.	C U 1 0.	SB.	N

Level (AB) (AB) (24/7)

ENDORSE®

HLTSU

HLTSM



STOOL	DIMENSION	IS			FA	BRIC PRIC	CE CO	DES
Upholstered Back	Depth:	28½	Adjustable Arms Width:	163/4-191/4	1	\$768	8	\$1044
Pneumatic	Width	28½	Fixed Arms Width:	19 ¹ / ₂	2	\$816	9	\$1080
Swivel	Height:	53½	Seat to Floor Height:	231/4-331/4	3	\$864	10	\$1116
Synchro-tilt	Seat Depth:	15½	Usable Seat Depth:	151/8	4	\$900	11	\$1152
Tilt Tension	Seat Width:	181/8	Ship Weight:	60	5	\$936	12	\$1188
Tilt Lock	Back Width:	193⁄4	Cube:	11.1	6	\$972	L	_
Integral Lumbar Support	Back Height:	22 ³ /4	COM:	2.0	7	\$1008		
Functions: A, E, J, K, L, W (Function Key on pages 18-19)			Weight Rating:	300 lbs.				

Do not need to specify back option for Upholstered Back models.

STOOL DIMENSIONS **FABRIC PRICE CODES** ilira*-stretch Back **28**½ \$906 Depth: Adjustable Arms Width: 163/4-191/4 1 \$768 8 Pneumatic Width: 28½ Fixed Arms Width: 19½ 2 \$792 9 \$924 Swivel 231/4-331/4 \$942 Height: 52½ Seat to Floor Height: 3 \$816 10 Synchro-tilt Seat Depth: 15½ Usable Seat Depth: 15½ 4 \$834 11 \$960 Tilt Tension \$978 Seat Width: 187/8 Ship Weight: 54 5 \$852 12 Tilt Lock Back Width: 173/4 Cube: 11.1 6 \$870 L \$968 Integral Lumbar Support Back Height: 21³/₄ COM: 10 \$888 7 Functions: A, E, J, K, L, W Weight Rating: 300 lbs. (Function Key on pages 18-19)

NOTES: For Mesh Back models, specify the ilira®-stretch back option below.

HLTSP

STOOL	DIMENSIONS					FABRIC PRICE CODES			
Plastic Outer Back	Depth:	28½	Adjustable Arms Width:	16 ³ /4-19 ¹ /4	1	\$822	8	\$109	
Pneumatic	Width:	28 ¹ /2	Fixed Arms Width:	19 ¹ /2	2	\$870	9	\$1134	
Swivel	Height:	52 ¹ /2	Seat to Floor Height:	231/4-331/4	3	\$918	10	\$1170	
Synchro-tilt	Seat Depth:	15½	Usable Seat Depth:	151/8	4	\$954	11	\$120	
Tilt Tension	Seat Width:	181/8	Ship Weight:	65	5	\$990	12	\$1242	
Tilt Lock	Back Width:	193⁄4	Cube:	11.1	6	\$1026	L	_	
Integral Lumbar Support	Back Height:	22 ³ /4	COM:	2.0	7	\$1062			
Functions: A, E, J, K, L, W (Function Key on pages 18-19)	Ū		Weight Rating:	300 lbs.					

Do not need to specify back option for Outer Back models.

HON Recommendation: HLTSM.S1.A.H.IM.CU__.SB - List Price \$843

Select Model Number	Select Control Type	Select Arm Type	Select Caster/Glide	Select Mesh Back	Select Fabric	Select Base
	S1 Limited Synchro-Tilt <i>S1 is the only control</i> <i>option for the Stool</i> <i>models</i>	 N Armless F Fixed Arms - Black (+ \$65) A Height and Width Adjustable Arms (+ \$75) V All-Adjustable Arms (includes pivot) (+ \$115) P Fixed Arms - Polished (+ \$150) 	 H Hard Caster S Soft Caster (+\$30) R Roll Control Caster (+\$50) 	ilira®-stretch options IM Black IF Fog IC Charcoal IH Chai IY Navy Specify the back for Mesh Back models only	See page 78	SB Standard Base PA Polished Aluminum (+ \$110)
HLTSM.	S 1.	Α.	н.	I M .	CU10.	SB

GSA SIN 711-18

ENDORSE[®] Accessories

level	Z	2	A	BI
on Legend	on	pa	ge	17

HL2DARM	ADJUSTABLE T-ARMS Height and Width Functions: S (Function Key on pages 18-19) Available in Black only. No ne	DIMENSIONS Adjustable Arms Width: Height from Seat: Ship Weight: Cube: eed to specify.	16∛4-19¼ 7¼-11 8 © 1.0	LIST PRICE \$117
HL4DARM	ALL-ADJUSTABLE ARMS Height, Width, Depth and Pivot Available in Black only. No ne	DIMENSIONS Adjustable Arms Width: Height from Seat: Ship Weight: Cube: eed to specify.	16¾-19¼ 7¼-11 8 © 1.0	LIST PRICE \$158
	FIXED HEIGHT ARMS	DIMENSIONS Arm Width: Height from Seat: Ship Weight: Cube:	20 9½ 7 S 1.0	LIST PRICE \$107
	POLISHED ALUMINUM ARMS Fixed Height	DIMENSIONS Arm Width: Height from Seat: Ship Weight: Cube:	20 9½ 10 S 1.0	LIST PRICE \$180
HLMSHHR	MESH HEADREST	DIMENSIONS Mesh Width: 12 Mesh Height: 6 Ship Weight: 3 Cube: 1.0	GA DIMENSIONS (Attachment Mechanism) Width: 12 Depth: 6 Height: 12 -back models only.	LIST PRICE \$122



HL1SL	LOUNGE	DIMENSIONS	5			FA	BRIC PRIC	:E CO	DES			
	Single Seat	Width:3Height:2Seat Depth:2Seat Width:2Back Width:2	33½ 30½ 26¼ 22 23½ 23½ 19½	Arm Width: Seat to Floor Height: Usable Seat Depth: Ship Weight: Cube: COM: Weight Rating:	24 18¼ 20½ 75 19.0 4.5 300 lbs.	1 2 3 4 5 6 7	\$1567 \$1675 \$1783 \$1864 \$1945 \$2026 \$2107	8 9 10 11 12 L	\$2188 \$2269 \$2350 \$2431 \$2512 \$2467			
HL2SL	LOUNGE	DIMENSIONS					FABRIC PRICE CODES					
	Two-Seat	Width:5Height:2Seat Depth:2Seat Width:4Back Width:4	33½ 54½ 26¼ 22 47½ 47½	Arm Width: Seat to Floor Height: Usable Seat Depth: Ship Weight: Cube: COM: Weight Rating:	48 18¼ 20½ 100 33.4 6.0 300 lbs.	1 2 3 4 5 6 7	\$2115 \$2259 \$2403 \$2511 \$2619 \$2727 \$2835	8 9 10 11 12 L	\$2943 \$3051 \$3159 \$3267 \$3375 \$3315			
HL3SL	LOUNGE	DIMENSIONS	6			FA	BRIC PRIC	E CO:	DES			
	Three-Seat	Width:7Height:2Seat Depth:2Seat Width:7Back Width:7	33½ 78½ 26¼ 22 71½ 71½ 19½	Arm Width: Seat to Floor Height: Usable Seat Depth: Ship Weight: Cube: COM: Weight Rating:	72 18¼ 20½ 115 45.7 7.5 300 lbs.	1 2 3 4 5 6 7	\$2819 \$2999 \$3179 \$3314 \$3449 \$3584 \$3719	8 9 10 11 12 L	\$3854 \$3989 \$4124 \$4259 \$4394 \$4319			

HON Recommendation: HL1SL.RL.PNS__.P6N - List Price \$1675

HOW TO SPECIFY

Select Model Number	Select Leg Type	Select Fabric	Select Frame
	RL Rounded Leg	See page 78	BLCK Textured Black P6N Textured Satin Chrome
HL1SL.	RL.	P N S 0 0 7.	P 6 N

85

ENDORSE[®] Tables





LIST PRICE

Laminate 1

Laminate 2

LIST PRICE

\$360

\$962

\$982

HLOCC1

	SQUARE	DIMENSI	ONS			LIST PRICE	
	Open All Sides	Depth:	24	Ship Weight:	45	Laminate 1	\$830
\geq		Width:	24	Cube:	2.6	Laminate 2	\$845
1		Height:	19				

Model shown without grommet option

HLOCC2

EZ

NOTES: Ships in two boxes. For additional grommet options, see page 12	22.
--	-----

SQUARE	DIMENSI	ONS		LIST PRICE		
Open Front and Back	Depth:	24	Ship Weight:	55	Laminate 1	\$896
	Width:	24	Cube:	2.6	Laminate 2	\$911
	Height:	19				

Ship Weight:

Cube:

65

3.1

Model shown with Round grommet option EZ

NOTES: Enclosed on sides. Ships in three boxes. For additional grommet options, see page 122.

24

40

19

0.3

DIMENSIONS

Depth:

Width:

Height:

HLOCC3



Model shown with Flip-top Port grommet option

EZ

NOTES: Ships in two boxes. For additiona	I grommet options, see page 122.
--	----------------------------------

Cube:

HTPWRGROM1



DIMENSIONS • Fits into 4" x 8" cutout. Ship Weight: 5

- Specify G1 cutout in table top.
- Pop-up Port provides three power ports and one blank
- data receptacle.
- · Sits flush with worksurface

RECTANGULAR

Open All Sides

when closed.

POP-UP PORT

- Finish is anodized aluminum.
- · Includes 6' cord with threeprong plug.

HON Recommendation: HLOCC3.N.PINCPINC.P6N - List Price \$962

Select Model Number	Select Grommet Option	Select Laminate and Edge	Select Frame
	 N No Grommet G Round Grommet (+ \$15) G1 Pop-up Port Grommet Cut-out only (+ \$40) 	See page 78	BLCK Textured Black P6N Textured Satin Chrome
H L O C C 3.	Ν.	PINCPINC.	P 6 N
86 HON. 7/2018 List Pricer	SEATING		





\$319

HVL541

HIGH-BACK DIMENSIONS **PRICE CODE** Pneumatic Depth: 283/8 Arm Width: 193⁄4 Fabric Swivel 17³/4-22¹/2 28³/8 Width: Seat to Floor Height: Tilt Height: 431/8 Usable Seat Depth: 191⁄4 Tilt Tension Ship Weight: 44 **G** Seat Depth: 19¹/₄ Tilt Lock Seat Width: 195/8 4.0 Cube: Adjustable Lumbar Back Width: 163/4 Weight Rating: 250 lbs. Height-adjustable Arms Back Height: 22³/₄ Functions: A, E, F, K, L, Q, W (Function Key on pages 18-19)

NOTES: Comfortable and breathable mesh back. Black fabric seat. Black frame. Height-adjustable arms. HON 5-Year Limited Warranty. HON Recommendation: HVL541.LH10 - List Price \$319

HOW TO SPECIFY

Select Model Number

L 5 4

1

ΗV

Select Fabric LH10 Black Fabric

10

н


SEATING 7/2018 List Pricer HON. 87

HVL721	HIGH-BACK	DIMENSION	NS			PRICE CODE	
	Pneumatic Swivel Synchronized Tilt Tilt Tension Tilt Lock Seat Glide Mechanism Adjustable Lumbar Height and Width Adjustable Arms	Depth: Width: Height: Seat Depth: Seat Width: Back Width: Back Height:	26 ³ /4 26 ¹ /2 42 ¹ /2 17 ¹ /2-19 ¹ /2 19 ¹ /2 18 ¹ /2 24 ¹ /4	Arm Width: Seat to Floor Height: Usable Seat Depth: Ship Weight: Cube: Weight Rating:	16½-18 ³ /4 17½-22 17½-19½ 40 € 5.5 250 lbs.	Fabric Leather	\$455 \$502
	Functions: A, D, E, J, K, L, S, W (Function Key on pages 18-19)						
	NOTES: Available in Black SofTh breathable mesh back. Adjustab						


Limited Warranty.

LH10 Fabric only available with Black Frame/Base. SB11 Fabric only available with Chrome Frame/Base.

HON Recommendation: HVL721.SB11 - List Price \$502



FLOCK[®]



FLOCK[®]

Break away. Come together. Wherever people migrate within a space, Flock is designed to support their needs. With a full collection of mobile, flexible and comfortable seating elements and coordinating collaborative tables that work seamlessly together, you can make the most of every square inch of your space. Modular lounge chairs and ottomans stand alone or combine to create large arrangements. Multi-purpose stools and chairs add comfort to open spaces. Collaborative tables that bring the whole group together. Flock helps people interact with each other, challenge one another, and receive the support they need.











CHAIR FEATURES

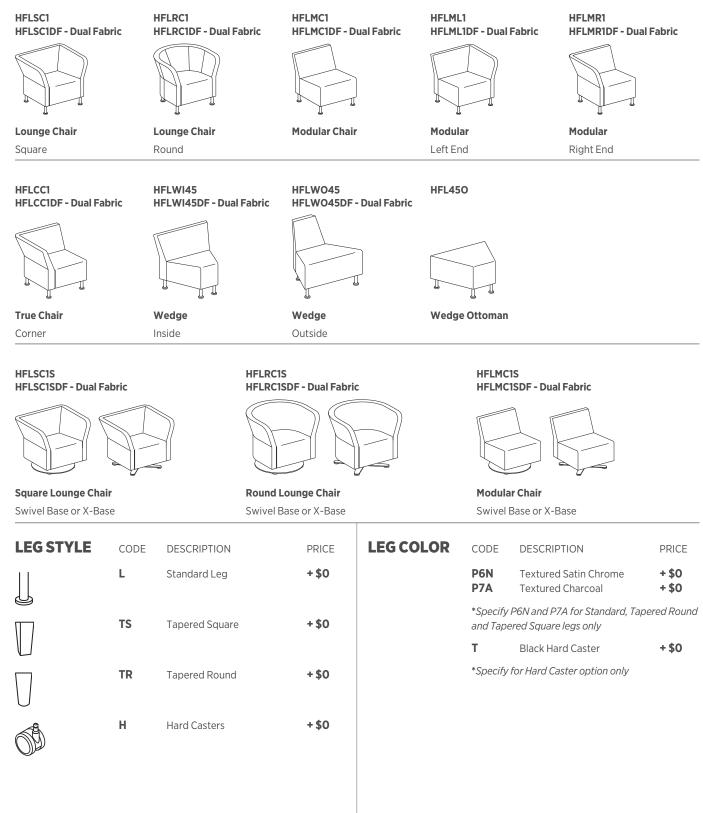
- Round and square lounge chairs are fully-upholstered.
- The contemporary aesthetic easily matches a variety of surroundings.
- Support everything from one-on-one conversations to large meetings.
- Choose from four leg options standard, tapered round, tapered square or hard casters.
- Standard legs can be adjusted $\frac{1}{2}$ " for leveling.
- Available in hundreds of quality HON fabrics.
- Warranted for users up to 300 lbs.

COLLABORATIVE TABLES

- Choose from round, square, rectangle or racetrack shaped table tops.
- Optional grommets neatly route cords.
- Bases available in disc, T-leg and X-leg styles.
- Choose bases with or without footrings.
- Each base includes leveling glides that adjust in 1" increments.
- Tops are available in eight laminate finishes.
- Bases are available in either Textured Satin Chrome or Textured Charcoal finish.

FLOCK[®] Options

MODEL OPTIONS



FLOCK[®] Fabric Options

HON BRANDED FABRICS

GRADE 1	GRADE 2	GRADE 3	GRADE L
Attire	Appoint Seating	In Season	Denver Leather
Centurion	Clyde	Purl	
Compass	Dotty	Silvertex [™] Vinyl	
Contourette Polyurethane	Rush		
Dapper	Seed		
Hamilton	Spin Seating		
Inertia	Whisper Vinyl		
Optic			

For a complete list of fabrics, including partnership fabrics, go to hon.com/fabricsandfinishes.

Flock^{*} chair model HFLRC1 has fabric limitations, please see the Flock^{*} seating pages 92-101 for details.

Reference Fabric Color Combinations on pages 20-24 for color codes and legend on page 21 for lead times.

Ø For Fire Code model, availability and ordering method, refer to pages 28-31. Available on select models, contact HON Customer Support for availability.

FLOCK® ROUND LOUNGE HFLRC1/DF HON BRANDED FABRICS

GRADE 1	GRADE 2	GRADE 3	GRADE L
Centurion	Appoint Seating	In Season	Denver Leather
Compass	Clyde	Purl	
Contourette Polyurethane	Rush	Silvertex™ Vinyl	
Dapper	Seed*		
Hamilton	Spin Seating		
Inertia	Whisper Vinyl		
Optic			

For a complete list of fabrics, including partnership fabrics, go to hon.com/fabricsandfinishes.

Reference Fabric Color Combinations on pages 20-24 for color codes and legend on page 21 for lead times.

*Available on seat only.

For Fire Code model, availability and ordering method, refer to pages 28-31. Available on select models, contact HON Customer Support for availability.

GSA SIN 711-10

FLOCK[®] Collaborative

Icon Legend on page 17

HFLSC1

LOUNGE CHAIR

DIMENSIONS

Square	Depth:	28½	Arm Width:	27½	1	\$1708	8	\$2329
	Width:	34¼	Seat to Floor Height:	17	2	\$1816	9	\$2410
	Height:	28	Usable Seat Depth:	20½	3	\$1924	10	\$2491
	Seat Depth:	20½	Ship Weight:	79	4	\$2005	11	\$2572
	Seat Width:	21½	Cube:	21.9	5	\$2086	12	\$2653
	Back Width:	21½	COM:	5.0	6	\$2167	L	\$2608
	Back Width: Back Height:	211/2 181/2	COM: Weight Rating:	5.0 300 lbs.	6 7	\$2167 \$2248	L	\$2608

NOTES: Standard legs (L) can be adjusted ½" for leveling. Tapered Round and Square legs do not adjust. Tapered support leg molded from high-impact nylon. Both Round and Square Lounge chairs are fully-upholstered.

Leg options - Standard Leg (L), Tapered Square (TS) and Tapered Round (TR) are available in Textured Satin Chrome (P6N) and Textured Charcoal (P7A) only. Hard Casters (H) are available on Black (T) only.

HFLRC1	LOUNGE CHAIR	DIMENSION	IS			FA	BRIC PRIC	CE CO	DES
	Round	Depth:	29	Arm Width:	271/2	1	\$1785	8	\$2337
		Width:	331/2	Seat to Floor Height:	17	2	\$1881	9	\$2409
		Height:	28	Usable Seat Depth:	201/2	3	\$1977	10	\$2481
		Seat Depth:	201/2	Ship Weight:	57	4	\$2049	11	\$2553
		Seat Width:	201/2	Cube:	21.9	5	\$2121	12	\$2625
× .		Back Width:	201/2	Weight Rating:	300 lbs.	6	\$2193	L	\$2585
فله		Back Height:	181/2			7	\$2265		
		1 11 1 11/11 6	1. 12	T ID I IC					

NOTES: Standard legs (L) can be adjusted ½" for leveling. Tapered Round and Square legs do not adjust. Tapered support leg molded from high-impact nylon. Both Round and Square Lounge chairs are fully-upholstered.

Round Lounge models HFLRC1 / HFLRC1DF are offered in select fabrics; for availability, please see the Fabric Matrix on

page 91. Also approved in limited Partnership Fabrics. Leg options – Standard Leg (L), Tapered Square (TS) and Tapered Round (TR) are available in Textured Satin Chrome (P6N) and Textured Charcoal (P7A) only. Hard Casters (H) are available on Black (T) only.
Customer's Own Material (COM) is not available on Flock* model HFLRC1.

HON Recommendation: HFLSC1.TS.PNS__.P7A - List Price \$1816

HOW TO SPECIFY

Due to the inherent design of the Round Lounge chair, material gathers will be present

in the back.







HFLMC1



OD	ULAR	CHAIR
~ ~ ~		

Μ

DIMENSIONS

FABRIC PRICE CODES

Depth:	28½	Seat to Floor Height:	17	1	\$1251	8	\$1665
Width:	25	Usable Seat Depth:	20½	2	\$1323	9	\$1719
Height:	28	Ship Weight:	54	3	\$1395	10	\$1773
Seat Depth:	20½	Cube:	21.9	4	\$1449	11	\$1827
Seat Width:	25	COM:	3.0	5	\$1503	12	\$1881
Back Width:	25	Weight Rating:	300 lbs.	6	\$1557	L	\$1851
Back Height:	181/2			7	\$1611		

NOTES: Standard legs (L) can be adjusted 1/2" for leveling. Tapered Round and Square legs do not adjust. Tapered support leg molded from high-impact nylon.

Leg options - Standard Leg (L), Tapered Square (TS) and Tapered Round (TR) are available in Textured Satin Chrome (P6N) and Textured Charcoal (P7A) only. Hard Casters (H) are available on Black (T) only.

HFLML1	MODULAR	DIMENSION	NS			FA	BRIC PRIC	CE CO	DES
	Left End	Depth: Width: Height: Seat Depth:	28½ 28½ 28 20½	Seat to Floor Height: Usable Seat Depth: Ship Weight: Cube:	17 20½ 72 21.9	1 2 3 4	\$1477 \$1573 \$1669 \$1741	8 9 10 11	\$2029 \$2101 \$2173 \$2245
		Seat Width: Back Width: Back Height:	22 ¹ / ₄ 22 ¹ / ₄	COM: Weight Rating:	4.0 300 lbs.	5 6 7	\$1813 \$1885 \$1957	12 L	\$2317 \$2277

NOTES: Standard legs (L) can be adjusted 1/2" for leveling. Tapered Round and Square legs do not adjust. Tapered support leg molded from high-impact nylon.

🕕 Leg options – Standard Leg (L), Tapered Square (TS) and Tapered Round (TR) are available in Textured Satin Chrome (P6N) and Textured Charcoal (P7A) only. Hard Casters (H) are available on Black (T) only.

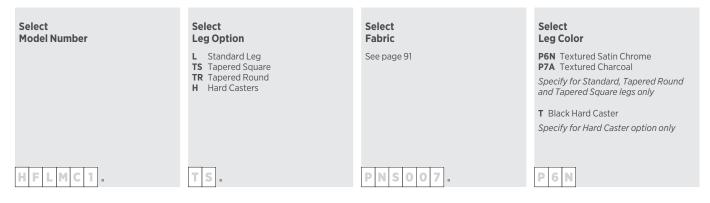
HFLMR1	MODULAR	DIMENSION	IS			FA	BRIC PRI	CE CO	DES
	Right End	Depth:	28 ¹ / ₂	Seat to Floor Height:	17	1	\$1477	8	\$2029
		Width:	281/2	Usable Seat Depth:	201/2	2	\$1573	9	\$2101
		Height:	28	Ship Weight:	72	3	\$1669	10	\$2173
		Seat Depth:	201/2	Cube:	21.9	4	\$1741	11	\$2245
		Seat Width:	221/4	COM:	4.0	5	\$1813	12	\$2317
		Back Width:	221/4	Weight Rating:	300 lbs.	6	\$1885	L	\$2277
8		Back Height:	18½			7	\$1957		
	NOTES: Standard legs (L) can be adjusted ½" fo	r leveling	I. Tapered Round and Squa	re legs do not adj	ust. Taper	ed support	leg mo	lded from

high-impact nylon.

🕒 Leg options – Standard Leg (L), Tapered Square (TS) and Tapered Round (TR) are available in Textured Satin Chrome (P6N) and Textured Charcoal (P7A) only. Hard Casters (H) are available on Black (T) only.

HON Recommendation: HFLMC1.TS.PNS__.P6N - List Price \$1323

HOW TO SPECIFY



93



HFLCC1

TRUE CORNER CHAIR

DI	MEI	NSIC	DNS

DIMENSION	IS			FABRIC PRICE COD				
Depth:	28½	Seat to Floor Height:	17	1	\$1469	8	\$2253	
Width:	28½	Usable Seat Depth:	20 ¹ / ₂	2	\$1565	9	\$2377	
Height:	28	Ship Weight:	60	3	\$1661	10	\$2501	
Seat Depth:	20½	Cube:	21.9	4	\$1757	11	\$2625	
Seat Width:	201/2	COM:	4.0	5	\$1881	12	\$2749	
Back Width:	221/4	Weight Rating:	300 lbs.	6	\$2005	L	\$2269	
Back Height:	181/2			7	\$2129			

NOTES: Standard legs (L) can be adjusted 1/2" for leveling. Tapered Round and Square legs do not adjust. Tapered support leg molded from high-impact nylon.

D Leg options – Standard Leg (L), Tapered Square (TS) and Tapered Round (TR) are available in Textured Satin Chrome (P6N) and Textured Charcoal (P7A) only.

HFLWI45	INSIDE WEDGE	DIMENSION	IS			FA	BRIC PRIC	:E CO	DES
		Depth: Width: Height:	26¼ 31½ 28	Seat to Floor Height: Usable Seat Depth: Ship Weight:	17 19 45	1 2 3	\$1469 \$1565 \$1661	8 9 10	\$2253 \$2377 \$2501
		Seat Depth: Seat Width: Back Width: Back Height:	19½ 25¾ 31½ 18½	Cube: COM: Weight Rating:	21.9 3.0 300 lbs.	4 5 6 7	\$1757 \$1881 \$2005 \$2129	11 12 L	\$2625 \$2749 \$2269
	NOTES: Standard legs (L) ca high-impact nylon.		_					-	

lin Chrome (Poin) a Textured Charcoal (P7A) only.

HFLWO45	OUTSIDE WEDGE	DIMENSION	NS			FA	BRIC PRIC	CE CO	DES
		Depth:	26½	Seat to Floor Height:	17	1	\$1469	8	\$2253
		Width:	32	Usable Seat Depth:	19	2	\$1565	9	\$2377
		Height:	28	Ship Weight:	35	3	\$1661	10	\$2501
		Seat Depth:	19½	Cube:	21.9	4	\$1757	11	\$2625
		Seat Width:	32	COM:	3.0	5	\$1881	12	\$2749
		Back Width:	16¼	Weight Rating:	300 lbs.	6	\$2005	L	\$2269
¥ •		Back Height:	181/2			7	\$2129		
4									

NOTES: Standard legs (L) can be adjusted ½" for leveling. Tapered Round and Square legs do not adjust. Tapered support leg molded from high-impact nylon.

🕒 Leg options – Standard Leg (L), Tapered Square (TS) and Tapered Round (TR) are available in Textured Satin Chrome (P6N) and Textured Charcoal (P7A) only.

HON Recommendation: HFLCC1.TS.PNS__.P6N - List Price \$1469







HFL450



WEDGE OTTOMAN

DIMENSIONS Depth:

FABRIC PRICE CODES

Depth:	231/8	Usable Seat Depth:	231/8	1	\$719	8	\$1111
Width:	32	Ship Weight:	33	2	\$767	9	\$1173
Height:	17	Cube:	12.6	3	\$815	10	\$1235
Seat Depth:	23 ¹ /8	COM:	2.0	4	\$863	11	\$1297
Seat Width:	32	Weight Rating:	300 lbs.	5	\$925	12	\$1359
Seat to Floor Height:	17			6	\$987	L	\$1119
				7	\$1049		

NOTES: Standard legs (L) can be adjusted 1/2" for leveling. Tapered Round and Square legs do not adjust. Tapered support leg molded from high-impact nylon.

D Leg options – Standard Leg (L), Tapered Square (TS) and Tapered Round (TR) are available in Textured Satin Chrome (P6N) and Textured Charcoal (P7A) only.

HFLSO1	OTTOMAN	DIMENSION	IS			FA	BRIC PRICE	: coi	DES
	Square	Depth: Width: Height: Seat Depth: Seat Width:	25 25 17 25 25	Ship Weight: Cube: COM: Weight Rating:	30.0 7.5 2.0 300 lbs.	1 2 3 4 5 6 7	\$723 \$771 \$819 \$855 \$891 \$927 \$963	8 9 10 11 12 L	\$999 \$1035 \$1071 \$1107 \$1143 \$1123

NOTES: Standard legs (L) can be adjusted 1/2" for leveling. Tapered Round and Square legs do not adjust. Tapered support leg molded from high-impact nylon.

🜗 Leg options – Standard Leg (L), Tapered Square (TS) and Tapered Round (TR) are available in Textured Satin Chrome (P6N) and Textured Charcoal (P7A) only. Hard Casters (H) are available on Black (T) only.

HFLGANG	GANGING BRACKET	DIMENSIONS	LIST PRICE
	 For Flock* Modular Seating Models Can be used for in-line ganging ONLY Use one bracket to connect two models. Do not connect more than four models (models HFLMCI, HFLML1, HFLMR1, or HFLSOI). No specification required for bracket 	Ship Weight: 0.5 Cube: 0.1	\$32

HON Recommendation: HFLSO1.TS.PNS__.P6N - List Price \$771

HOW TO SPECIFY



95

FLOCK[®] Collaborative

SQUARE LOUNGE CHAIR

W/SWIVEL BASE

MODULAR CHAIR W/

SWIVEL BASE

DIMENSIONS

28⁹/16

345/32

2017/32

28

211/2

21¹/₂

18½

Arm Width:

Cube:

COM:

Seat to Floor Height:

Ship Weight (X-base):

Ship Weight (Round base):

Usable Seat Depth:

Weight Rating:

Depth:

Width:

Height:

Seat Depth:

Seat Width:

Back Width:

Back Height:

FABRIC PRICE CODES

8

9

10

11

12

L

\$2687

\$2768

\$2849

\$2930

\$3011

\$2966



\$2066

\$2174

\$2282

\$2363

\$2444

\$2525

\$2606

FABRIC PRICE CODES

8

9

10

11

12

L

\$2026

\$2080

\$2134

\$2188

\$2242

\$2212

\$1612

\$1684

\$1756

\$1810

\$1864

\$1918

\$1972

1

2

3

4

5

6

7

1

2

3

4

5

6

7

HFLSC1S





Disc Base

HFLRC1S





Disc Base

NOTES: Standard legs (L) can be adjusted 1/2" for leveling. Tapered Round and Square legs do not adjust. Tapered support leg molded from high-impact nylon.

Seat to Floor Height:

Ship Weight (X-base):

Ship Weight (Round base):

Usable Seat Depth:

Weight Rating:

Leg options – X Base (X) and Disc Base (D) are available in Textured Satin Chrome (P6N) and Textured Charcoal (P7A) only.

Cube:

COM:

HFLMC1S





NOTES: Standard legs (L) can be adjusted 1/2" for leveling. Tapered Round and Square legs do not adjust. Tapered support leg molded from high-impact nylon.

Leg options – X Base (X) and Disc Base (D) are available in Textured Satin Chrome (P6N) and Textured Charcoal (P7A) only.

HON Recommendation: HFLMC1S.X.PNS__.P6N - List Price \$1612 **HOW TO SPECIFY**



NOTES: Standard legs (L) can be adjusted ½" for leveling. Tapered Round and Square legs do not adjust. Tapered support leg molded from high-impact nylon. 1 Leg options – X Base (X) and Disc Base (D) are available in Textured Satin Chrome (P6N) and Textured Charcoal (P7A) only.										
ROUND LOUNGE CHAIR	DIMENSI	ONS			FA	BRIC PRIC	CE CO	DES		
W/SWIVEL BASE	Depth: Width:	29 ¹ /16 33 ⁵ /32	Arm Width: Seat to Floor Height:	27½ 17	1 2	\$2143 \$2239	8 9	\$2695 \$2767		

27¹/2

20¹/₂

116

148

21.9

5.0

300 lbs.

17

Depth:	29 ¹ /16	Arm Width:	27 ¹ /2	1	\$2143	8	\$2695
Width:	335/32	Seat to Floor Height:	17	2	\$2239	9	\$2767
Height:	28	Usable Seat Depth:	20 ¹ / ₂	3	\$2335	10	\$2839
Seat Depth:	20½	Ship Weight (X-base):	94	4	\$2407	11	\$2911
Seat Width:	201/2	Ship Weight (Round base):	126	5	\$2479	12	\$2983
Back Width:	201/2	Cube:	21.9	6	\$2551	L	\$2943
Back Height:	181/2	Weight Rating:	300 lbs.	7	\$2623		

17

91

123

21.9

3.0

300 lbs.

201/2

28½

25

28

25

25

18½

201/2

DIMENSIONS

Depth:

Width:

Height:

Seat Depth:

Seat Width:

Back Width:

Back Height:



FLOCK[®] Dual Fabric Collaborative

HFLSC1DF

LOUNGE CHAIR

Dual Fabric

Square

DIMENSIONS

FABRIC PRICE CODES

\$225

\$246

\$234

)

Depth:	28½	Arm Width:	271/2	1	\$1783	
Width: Height:	34¼ 28	Seat to Floor Height: Usable Seat Depth:	17 20½	Ad	d to Base P	rice Above
Seat Depth: Seat Width: Back Width: Back Height:	201⁄2 211⁄2 211⁄2 181⁄2	Ship Weight: Cube: COM: Weight Rating:	48 27.0 See page 108 300 lbs.	2 3 4 5 7 8 9	Back \$80 \$160 \$220 \$280 \$340 \$400 \$460 \$519	Seat \$28 \$56 \$77 \$98 \$119 \$140 \$161 \$183

\$119 \$400 \$460 \$519 \$579 \$204 10 11 \$639 \$699 12 \$666

L

For dual fabric models, start with the base price, then add the additional amount for the back and seat from the corresponding matrix to determine the final list price. Choose any combination of fabric grades for the back and seat.

Example: HFLSC1DF base price (\$1783) + Grade 2 back fabric (add \$80) + Grade 4 seat fabric (add \$77) = Total \$1940 List HFLSC1DF base price (\$1783) + Grade 5 back fabric (add \$280) + Grade 3 seat fabric (add \$56) = Total \$2119 List

HFLRC1DF	LOUNGE CHAIR	DIMENSION	IS			FA	BRIC PRI	CE CODES
	Dual Fabric Round	Depth: Width: Height: Seat Depth: Seat Width: Back Width: Back Height:	29 33½ 28 20½ 20½ 20½ 18½	Arm Width: Seat to Floor Height: Usable Seat Depth: Ship Weight: Cube: Weight Rating:	27½ 17 20½ 39 27.0 300 lbs.	1 Add 2 3 4 5 6	\$1860 d to Base P Back \$71 \$142 \$195 \$249 \$302	rice Above Seat \$25 \$50 \$69 \$87 \$106
	NOTES: Due to the inheren Round Lounge models see the Fabric Matrix o For dual fabric models, sta from the corresponding ma for the back and seat.	HFLRC1 / HFLRC1DF and page 91. Also approvert rt with the base price,	are offere ved in lim then ado	ed in select fabrics; for avai iited Partnership Fabrics. I the additional amount for	ability, please the back and seat	7 8 9 10 11 12 L	\$355 \$408 \$462 \$515 \$568 \$622 \$592	\$100 \$125 \$144 \$162 \$181 \$200 \$218 \$208

Example: HFLRC1DF base price (\$1860) + Grade 2 back fabric (add \$71) + Grade 4 seat fabric (add \$69) = Total \$2000 List HFLRC1DF base price (\$1860) + Grade 5 back fabric (add \$249) + Grade 3 seat fabric (add \$50) = Total \$2159 List

HON Recommendation: HFLSC1DF.TS.PNS__.PNS__.P6N - List Price \$1891





FLOCK[®] Dual Fabric Collaborative

ABI

1 \$1326

HFLMC1DF

MODULAR CHAIR Dual Fabric

DIMENSIONS

Depth:	281/2
Width:	25
Height:	28
Seat Depth:	201/2
Seat Width:	25
Back Width:	25
Back Height:	181/2

Seat to Floor Heig
Usable Seat Depth
Ship Weight:
Cube:
COM:
Weight Rating:

ht:	17
n:	201/2
	52
	24.0
	See page 108
	300 lbs.

FABRIC PRICE CODES

Add to Base Price Above						
	Back	Seat				
2	\$36	\$36				
3	\$72	\$72				
4	\$99	\$99				
5	\$126	\$126				
6	\$153	\$153				
7	\$180	\$180				
8	\$207	\$207				
9	\$234	\$234				
10	\$261	\$261				
11	\$288	\$288				
12	\$315	\$315				
L	\$300	\$300				

HFLML1DF

M	ODUL	.AR	LEFT	END

DIMENSIONS

Dual Fabric

ght:	17
:h:	201/2
	72
	24.0
	See page 108
	300 lbs.

FABRIC PRICE CODES

1 \$1552

	Back	Seat
2	\$71	\$25
3	\$142	\$50
4	\$195	\$69
5	\$249	\$87
6	\$302	\$106
7	\$355	\$125
8	\$408	\$144
9	\$462	\$162
10	\$515	\$181
11	\$568	\$200
12	\$622	\$218
L	\$592	\$208

HON Recommendation: HFLMC1DF.TS.PNS__.P6N - List Price \$1398





FLOCK[®] Dual Fabric Collaborative

HFLMR1DF	MODULAR RIGHT END	DIMENSIONS				FABRIC PRICE CODES				
M	Dual Fabric	Depth: Width: Height:	28½ 28½ 28	Seat to Floor Height: Usable Seat Depth: Ship Weight:	17 20½ 72.0	1 \$1552 Add to Base Price Above				
		Seat Depth: Seat Width: Back Width: Back Height:	$\begin{array}{c} : & 20^{1}/_{2} \\ : & 22^{1}/_{4} \\ n: & 22^{1}/_{4} \end{array}$	Cube: COM: Weight Rating:	24.0 See page 108 300 lbs.	2 3 4 5 6 7 8 9 10 11 12 L	Back \$71 \$142 \$195 \$249 \$302 \$355 \$408 \$462 \$515 \$568 \$622 \$592	Seat \$25 \$50 \$69 \$87 \$106 \$125 \$144 \$162 \$181 \$200 \$218 \$208		
HFLGANG	GANGING BRACKET	DIMENSION	NS			LIS	T PRICE			
	 For Flock* Modular Seating Models Can be used for in-line ganging ONLY Use one bracket to connect two models. Do not connect more than four models (models HFLMCIDF, HFL(MLIDF or HFLMRIDF). No specification required for bracket 	Ship Weight: Cube:	0.5 0.1			\$32	2			

HON Recommendation: HFLMR1DF.TS.PNS__.POS__.P6N - List Price \$1648





FABRIC PRICE CODES

FLOCK® Dual Fabric Collaborative

(ABI)

HFLCC1DF

TRUE CORNER CHAIR

DIMENSIONS

HFLCCIDF	I ROE CORNER CHAIR	DIMENSIO	13			ГА		CE CODES
	Dual Fabric NOTES: Standard legs (L) can b Tapered support leg molded fr Leg options – Standard Leg Textured Satin Chrome (P6 Black (T) only.	om high-impact r g (L), Tapered Squ	r leveling nylon. uare (TS)	and Tapered Round (TR)	are available in	1 Add 3 4 5 6 7 8 9 10 11 12 L	\$1544 Back \$48 \$96 \$144 \$206 \$268 \$330 \$392 \$454 \$516 \$578 \$640 \$400	rice Above Seat \$48 \$96 \$144 \$206 \$268 \$330 \$392 \$454 \$516 \$578 \$640 \$400
HFLWI45DF	INSIDE WEDGE	DIMENSIO	NS			FA		CE CODES
	Dual Fabric NOTES: Standard legs (L) can the Tapered support leg molded fr Leg options – Standard Leg Textured Satin Chrome (Per Black (T) only.	om high-impact r g (L), Tapered Squ	r leveling nylon. uare (TS)	and Tapered Round (TR)	are available in	1 2 3 4 5 6 7 8 9 10 11 12 L	\$1544 back \$48 \$96 \$144 \$206 \$268 \$330 \$392 \$454 \$516 \$578 \$640 \$400	rice Above Seat \$48 \$96 \$144 \$206 \$268 \$330 \$392 \$454 \$516 \$578 \$640 \$400
HFLWO45DF	OUTSIDE WEDGE	DIMENSIO	NS			FA	BRIC PRI	CE CODES
	Dual Fabric NOTES: Standard legs (L) can b Tapered support leg molded fr ↓ Leg options – Standard Leg Textured Satin Chrome (P6 Black (T) only.	om high-impact r g (L), Tapered Squ	r leveling nylon. uare (TS)	and Tapered Round (TR)	are available in	1 Add 3 4 5 6 7 8 9 10 11 12 L	\$1544 b to Base Pi Back \$48 \$96 \$144 \$206 \$268 \$330 \$392 \$454 \$516 \$578 \$640 \$400	rice Above Seat \$48 \$96 \$144 \$206 \$268 \$330 \$392 \$454 \$516 \$578 \$640 \$400
HOW TO SPECIFY		: HFLCC1DF.1	rs.pns	PNSP6N - Lis	t Price \$1640	_		<i></i>
Select Model Number	Select Leg Option L Standard Leg TS Tapered Square TR Tapered Round H Hard Casters	Select Back Fabi See page 9		Select Seat Fabr See page 9		P6N P7A Spec	Color Textured S Textured of Starting for Starting and and Tape	Satin Chrome Charcoal adard, Tapered ered Square

P 6 N

S

P

4

0

P

S 0 7

D F

1

> F L. С С

н



FLOCK® Dual Fabric Collaborative

HFLSC1SDF	SQUARE LOUNGE CHAIR W/SWIVEL BASE	DIMENSIO	NS			FA	BRIC PRIC	CE CODES
X-Base	W/ SWIVEL BASE Dual Fabric	Depth: Width: Height: Seat Depth: Seat Width: Back Width: Back Height:	28 ⁹ / ₁₆ 34 ⁵ / ₃₂ 28 20 ¹⁷ / ₃₂ 21 ¹ / ₂ 21 ¹ / ₂ 18 ¹ / ₂	Arm Width: Seat to Floor Height: Usable Seat Depth: Ship Weight (X-base): Ship Weight (Round base): Cube: COM: Weight Rating:	271/2 17 201/2 116 148 21.9 5.0 300 lbs.	2 3 4 5 6	\$2141 d to Base Pr Back \$80 \$160 \$220 \$280 \$340	Seat \$28 \$56 \$77 \$98 \$119
Disc Base	NOTES: Standard legs (L) can be Tapered support leg molded fro Leg options – X Base (X) and Textured Charcoal (P7A) onl	m high-impact r I Disc Base (D) a Iy.	nylon. are availab			7 8 9 10 11 12 L	\$400 \$460 \$519 \$579 \$639 \$699 \$666	\$140 \$161 \$183 \$204 \$225 \$246 \$234
HFLRC1SDF	ROUND LOUNGE CHAIR W/SWIVEL BASE	DIMENSIO	NS			FA	BRIC PRIC	CE CODES
X-Base Disc Base	Dual Fabric NOTES: Standard legs (L) can be Tapered support leg molded fro	m high-impact r	r leveling 1ylon.			2 3 4 5 6 7 8 9 10 11	\$2218 d to Base Pr Back \$71 \$142 \$195 \$249 \$302 \$355 \$408 \$462 \$515 \$568	Seat \$25 \$50 \$69 \$87 \$106 \$125 \$144 \$162 \$181 \$200
	Leg options – X Base (X) and Textured Charcoal (P7A) onl		ire avallar	Sie in Textured Satin Chrome (F	261N) and	12 L	\$622 \$592	\$218 \$208
HFLMC1SDF	MODULAR CHAIR W/ SWIVEL BASE	DIMENSIO	NS			FA	BRIC PRIC	CE CODES
	Dual Fabric	Depth: Width: Height:	28½ 25 28½	Seat to Floor Height: Usable Seat Depth: Ship Weight (X-base):	17 20½ 91	1 Add	\$1687 d to Base Pr	rice Above
X-Base Disc Base	NOTES: Standard legs (L) can be Tapered support leg molded fro	Seat Depth: Seat Width: Back Width: Back Height:	r leveling	Ship Weight (Round base): Cube: COM: Weight Rating:	123 21.9 3.0 300 lbs.	2 3 4 5 6 7 8 9 10 11	Back \$36 \$72 \$99 \$126 \$153 \$180 \$207 \$234 \$261 \$288	Seat \$36 \$72 \$99 \$126 \$153 \$180 \$207 \$234 \$261 \$288
	Leg options – X Base (X) and Textured Charcoal (P7A) oni HON Recommendation:	ly.		· · · · · · · · · · · · · · · · · · ·		12 L	\$315 \$300	\$315 \$300

HON Recommendation: HFLMC1SDF.X.PNS__.PNS__.P6N - List Price \$1759



FLOCK[®] Options

MODEL OPTIONS

HFSS7



Stool

HFCL1 HFCG6 HFSS74L HFCL1DF - Dual Fabric HFSS74LDF - Dual Fabric **HFCG6DF - Dual Fabric Guest Chair** Lounge Chair Stool 4-Leg Casual Casual SHELL FRAME CODE DESCRIPTION PRICE COLOR CODE DESCRIPTION PRICE P6N + \$0 Textured Satin Chrome P7A +\$0 +\$0 Textured Charcoal LA Lava ON +\$0 Onyx *P7A available for model HFSS7 only PT + \$0 Platinum +\$0 SD Shadow *Available for model HFSS7 only

FLOCK® Fabric Options

HON BRANDED FABRICS

GRADE1	GRADE 2	GRADE 3	GRADE L
Attire	Appoint Seating	In Season	Denver Leather
Centurion	Clyde	Purl	
Compass	Dotty	Silvertex [™] Vinyl	
Contourette Polyurethane	Rush		
Dapper	Seed		
Hamilton	Spin Seating		
Inertia	Whisper Vinyl		
Optic			

For a complete list of fabrics, including partnership fabrics, go to hon.com/fabricsandfinishes.

Flock chair models HFLRC1 and HFLRC1DF have fabric limitations, please see the Flock seating pages 92-101 and 104 for details.

Reference Fabric Color Combinations on pages 20-24 for color codes and legend on page 21 for lead times.

Ø For Fire Code model, availability and ordering method, refer to pages 28-31. Available on select models, contact HON Customer Support for availability.

FLOCK® ROUND LOUNGE HFLRC1/DF HON BRANDED FABRICS

GRADE 1	GRADE 2	GRADE 3	GRADE L
Centurion	Appoint Seating	In Season	Denver Leather
Compass	Clyde	Purl	
Contourette Polyurethane	Rush	Silvertex™ Vinyl	
Dapper	Seed*		
Hamilton	Spin Seating		
Inertia	Whisper Vinyl		
Optic			

For a complete list of fabrics, including partnership fabrics, go to hon.com/fabricsandfinishes.

Flock^{*} chair model HFLRC1 has fabric limitations, please see the Flock^{*} seating pages 92-101 for details.

*Available on seat only.

Reference Fabric Color Combinations on pages 20-24 for color codes and legend on page 21 for lead times.

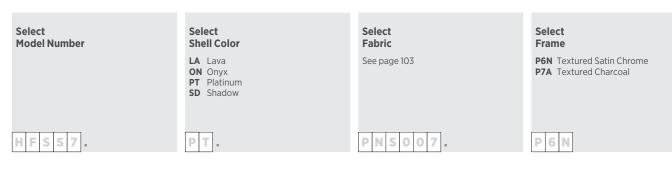
Ø For Fire Code model, availability and ordering method, refer to pages 28-31. Available on select models, contact HON Customer Support for availability.

FLOCK[®] Collaborative



HFSS7	STOOL	DIMENSIONS					FABRIC PRICE CODES					
		Depth:	18	Seat to Floor Height:	31	1	\$756	8	\$963			
41		Width:	18	Usable Seat Depth:	153/4	2	\$792	9	\$990			
$\langle \rangle$		Height:	39½	Ship Weight:	57	3	\$828	10	\$1017			
		Seat Depth:	153/4	Cube:	11.0	4	\$855	11	\$1044			
		Seat Width:	153/4	COM:	1.5	5	\$882	12	\$1071			
		Back Width:	153/4	Weight Rating:	300 lbs.	6	\$909	L	\$1056			
J		Back Height:	8			7	\$936					

HON Recommendation: HFSS7.PT.PNS__.P6N - List Price \$792







HFCG6	GUEST CHAIR	DIMENSIONS			FA	BRIC PRI	CE CO	DES
SIN 711-17	Casual	Depth:235/4Width:19Height:32½Seat Depth:167/6Seat Width:19Back Width:19Back Height:14¼	Usable Seat Depth: Ship Weight: Cube: COM: Weight Rating:	18½ 16% 24 10.4 1.8 300 lbs.	1 2 3 4 5 6 7	\$566 \$614 \$662 \$698 \$734 \$770 \$806	8 9 10 11 12 L	\$842 \$878 \$914 \$950 \$986 \$966
HFCL1	LOUNGE CHAIR	DIMENSIONS			FA	BRIC PRI	CE CO	DES
5IN 711-17	Casual	Depth:25Width:22Height:32%Seat Depth:17½Seat Width:22Back Width:22Back Height:14½	Cube: COM: Weight Rating:	18¼ 17½ 28 12.6 2.0 300 lbs.	1 2 3 4 5 6 7	\$652 \$700 \$748 \$784 \$820 \$856 \$892	8 9 10 11 12 L	\$928 \$964 \$1000 \$1036 \$1072 \$1052
HFSS74L	STOOL	DIMENSIONS			FA	BRIC PRI	CE CO	DES
SIN 711-18	4-Leg	Depth:21%Width:18Height:40%Seat Depth:15%Seat Width:18Back Width:18Back Height:10%	Usable Seat Depth: Ship Weight: Cube: COM: Weight Rating:	30 15 ⁷ ⁄s 35 21.8 1.9 300 lbs.	1 2 3 4 5 6 7	\$706 \$754 \$802 \$838 \$874 \$910 \$946	8 9 10 11 12 L	\$982 \$1018 \$1054 \$1090 \$1126 \$1106

HON Recommendation: HFSS74L.PNS__.P6N - List Price \$754

HOW TO SPECIFY

Select Model Number Select Fabric See page 103 Select Frame P6N Textured Satin Chrome (only)

6 N



P N S 0 0 7

-

ABI

FLOCK[®] Collaborative

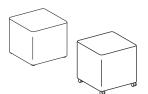
HFCG6DF	CASUAL GUEST CHAIR	DIMENSION	NS			FA	BRIC PRI	CE CODES
	Dual Fabric	Depth: Width: Height: Seat Depth: Seat Width: Back Width: Back Height:	235½ 19 32½ 16% 19 19 14¼	Seat to Floor Height: Usable Seat Depth: Ship Weight: Cube: COM: Weight Rating:	18¼ 16% 24 10.4 See page 108 300 lbs.	1 Add 2 3 4 5 6 7 8 9 10 11 12 L	\$641 Back \$24 \$48 \$66 \$84 \$102 \$120 \$138 \$156 \$174 \$192 \$210 \$200	rice Above \$eat \$24 \$48 \$66 \$84 \$102 \$120 \$138 \$156 \$174 \$192 \$210 \$200
HFCL1DF	CASUAL LOUNGE CHAIR	DIMENSION	IS			FA	BRIC PRI	CE CODES
	Dual Fabric	Depth: Width: Height:	25 22 32 ⁷ ⁄16	Seat to Floor Height: Usable Seat Depth: Ship Weight:	18¼ 17½ 28	1 Add	\$727 d to Base Pi	rice Above
		Height: Seat Depth: Seat Width: Back Width: Back Height:	17½ 22 : 22	COM: Weight Rating:	12.6 See page 108 300 lbs.	2 3 4 5 6 7 8 9 10 11 12 L	Back \$24 \$48 \$66 \$84 \$102 \$138 \$156 \$174 \$192 \$210 \$200	Seat \$24 \$48 \$66 \$84 \$102 \$120 \$138 \$156 \$174 \$192 \$210 \$200
HFSS74LDF	4-LEG STOOL	DIMENSION	NS			FA	BRIC PRI	CE CODES
	Dual Fabric	Depth: Width: Height: Seat Depth: Seat Width: Back Width: Back Height:	21 ⁷ ⁄s 18 40 ⁷ ⁄s 15 ⁷ ⁄s 18 18 10 ⁷ ⁄s	Seat to Floor Height: Usable Seat Depth: Ship Weight: Cube: COM: Weight Rating:	30 15% 35 21.8 See page 108 300 lbs.	1 2 3 4 5 6 7 8 9 10 11 12 L	\$781 d to Base Pi Back \$24 \$48 \$66 \$84 \$102 \$120 \$138 \$156 \$174 \$192 \$210 \$200	rice Above Seat \$24 \$48 \$66 \$84 \$102 \$120 \$138 \$156 \$174 \$192 \$210 \$200
	HON Recommendation:	HFSS74LDF	.PNS	.PNSP6N - List	Price \$829			

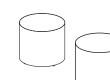




MODEL OPTIONS

HFLCO1 HFLCO1DF - Dual Fabric

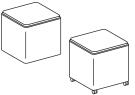




HFLYO1DF - Dual Fabric

HFLY01

HFLCO1T HFLCO1TDF - Dual Fabric



Square Mini with Laminate Topper

HFLYO1T HFLYO1TDF - Dual Fabric



Round Mini with Laminate Topper

Mini Cube

Mini Cylinder

FLOCK[®] Options

CASTER/ GLIDES

CODE	DESCRIPTION	PRICE
H HG	Hard Caster Hidden Glide	+ \$0 + \$0
LP6N	Textured Satin Chrome Disc Glide	+ \$45
LP7A	Textured Charcoal Disc Glide	+ \$45

DUAL FABRIC COM YARDAGE

Due to fabric pattern nesting and potential reduction of fabric yield, some dual fabric models may require more total yardage than standard models.

	BACK	SEAT	
HFLSC1DF	3.5 yd	1.5 yd	
HFLMC1DF	1.5 yd	1.5 yd	
HFLML1DF	2.5 yd	1.5 yd	
HFLMR1DF	2.5 yd	1.5 yd	
HFCG6DF	1.75 yd	2.0 yd	
HFCL1DF	1.75 yd	2.0 yd	
HFSS74LDF	1.75 yd	2.0 yd	
HLFWI45DF	1.5 yd	1.5 yd	
HFLWO45DF	1.5 yd	1.5 yd	
HFLCC1DF	2.5 yd	1.5 yd	
	ТОР	SIDE	
HFLCO1DF	.75 yd	1.25 yd	
HFLY01DF	.75 yd	1.25 yd	

HON BRANDED FABRICS

GRADE1	GRADE 2	GRADE 3	GRADE L
Attire	Appoint Seating	In Season	Denver Leather
Centurion	Clyde	Purl	
Compass	Dotty	Silvertex [™] Vinyl	
Contourette Polyurethane	Rush		
Dapper	Seed*		
Hamilton	Spin Seating		
Inertia	Whisper Vinyl		
Optic			

For a complete list of fabrics, including partnership fabrics, go to hon.com/fabricsandfinishes.

Flock^{*} chair model HFLRC1 has fabric limitations, please see the Flock^{*} seating pages 92-101 for details. *Available on seat only.

Reference Fabric Color Combinations on pages 20-24 for color codes and legend on page 21 for lead times.

S For Fire Code model, availability and ordering method, refer to pages 28-31. Available on select models, contact HON Customer Support for availability.



FLOCK[®] Mini Cube and Cylinders

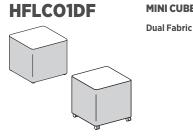
HFLCO1	MINI CUBE	DIMENSIO	NS			FA	BRIC PRI	CE CO	DES
		Depth: Width: Height: Seat Depth: Seat Width:	18½ 18½ 17 18½ 18½	Seat to Floor Height: Usable Seat Depth: Ship Weight: Cube: COM: Weight Rating:	17 18½ 15 © 5.0 1.8 300 lbs.	1 2 3 4 5 6 7	\$437 \$473 \$509 \$536 \$563 \$590 \$617	8 9 10 11 12 L	\$644 \$671 \$698 \$725 \$752 \$737
HFLYO1	MINI CYLINDER	DIMENSIO	NS			FA	BRIC PRI	CE CO	DES
		Depth: Width: Height: Seat Depth: Seat Width:	18½ 18½ 17 18½ 18½	Seat to Floor Height: Usable Seat Depth: Ship Weight: Cube: COM: Weight Rating:	17 18½ 13 © 5.0 1.2 300 lbs.	1 2 3 4 5 6 7	\$437 \$473 \$509 \$536 \$563 \$590 \$617	8 9 10 11 12 L	\$644 \$671 \$698 \$725 \$752 \$737
HFLCO1T	SQUARE MINI WITH	DIMENSIO	NS			FA	BRIC PRI	CE CO	DES
	LAMINATE TOPPER	Depth: Width: Height: Seat Depth: Seat Width:	18½ 18½ 17¾ 18½ 18½	Seat to Floor Height: Usable Seat Depth: Ship Weight: Cube: COM: Weight Rating:	17³⁄₄ 18¹⁄₂ 24 5.4 1.8 300 lbs.	1 2 3 4 5 6 7	\$554 \$590 \$626 \$653 \$680 \$707 \$734	8 9 10 11 12 L	\$761 \$788 \$815 \$842 \$869 \$854
HFLYO1T	ROUND MINI WITH	DIMENSIO	NS			FA	BRIC PRI	CE CO	DES
	LAMINATE TOPPER	Depth: Width: Height: Seat Depth: Seat Width:	18½ 18½ 17¾ 18½ 18½	Seat to Floor Height: Usable Seat Depth: Ship Weight: Cube: COM: Weight Rating:	173⁄4 181⁄2 24 5.4 1.8 300 lbs.	1 2 3 4 5 6 7	\$554 \$590 \$626 \$653 \$680 \$707 \$734	8 9 10 11 12 L	\$761 \$788 \$815 \$842 \$869 \$854
	HON Recommendatio	n: HFLYO1.HG	.PNS	- List Price \$473					

HON Recommendation: HFLYO1.HG.PNS__ - List Price \$473



FLOCK[®] Dual Fabric Mini Cube and Cylinder

ABI



MINI CUBE

Depth:	18½
Width:	18½
Height:	17
Seat Depth:	18½
Seat Width:	18½

DIMENSIONS

Seat to Floor Height:
Usable Seat Depth:
Ship Weight:
Cube:
COM:
Weight Rating:

17

18½

15 **G** 5.0 See page 108 300 lbs.

FABRIC PRICE CODES

1	\$512						
Add	Add to Base Price Above						
	Тор	Sides					
2	\$11	\$25					
3	\$22	\$50					
4	\$30	\$69					
5	\$38	\$88					
6	\$46	\$107					
7	\$54	\$126					
8	\$62	\$145					
9	\$70	\$164					
10	\$78	\$183					
11	\$86	\$202					
12	\$95	\$221					
L	\$90	\$210					

HFLYO1DF MINI CYLINDER DIMENSIONS **FABRIC PRICE CODES Dual Fabric** 17 1 \$512 Depth: 18½ Seat to Floor Height: Width: 181/2 Usable Seat Depth: 181/2 Add to Base Price Above Height: 17 Ship Weight: 13 **G** Seat Depth: 18½ Cube: 5.0 Тор Sides Seat Width: 18½ COM: See page 108 \$25 2 \$11 Weight Rating: 300 lbs. 3 \$22 \$50 \$30 \$69 4 5 \$38 \$88 6 \$46 \$107 7 \$54 \$126 8 \$62 \$145 9 \$70 \$164 10 \$78 \$183 11 \$86 \$202 12 \$95 \$221 \$90 \$210 L

HON Recommendation: HFLCO1DF.HG.PNS__.PNS__ - List Price \$548

Select Model Number	Select Glide	Select Top Fabric	Select Side Fabric
	 H Caster HG Hidden Glide LP6N Textured Satin Chrome Disc Glide (+ \$45) LP7A Textured Charcoal Disc Glide (+ \$45) 	See page 108	See page 108
HFLCO1DF.	HG.	P N S O O 7.	P N S 0 0 4

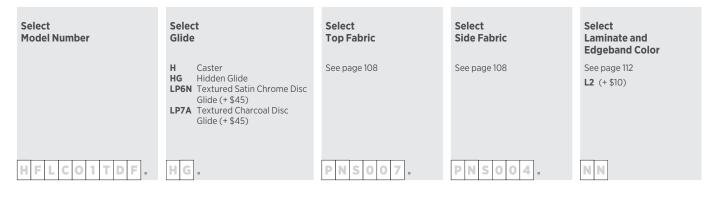


FLOCK[®] Dual Fabric Mini Cube and Cylinder

HFLCO1TDF	SQUARE MINI WITH	DIMENSIO	NS			FA	BRIC PRIC	CE CODES
	LAMINATE TOPPER Dual Fabric	Depth: Width: Height:	18½ 18½ 17¾	Seat to Floor Height: Usable Seat Depth: Ship Weight:	17³⁄4 18½ 24	1 Add	\$629 d to Base Pr	rice Above
		Seat Depth: Seat Width:	18½ 18½	Cube: COM: Weight Rating:	5.4 See page 108 300 lbs.	2 3 4 5 6 7 8 9 10 11 12 L	Top \$11 \$22 \$30 \$38 \$46 \$54 \$54 \$62 \$70 \$78 \$86 \$95 \$90	Sides \$25 \$50 \$69 \$88 \$107 \$126 \$145 \$164 \$183 \$202 \$221 \$210
HFLY01TDF	ROUND MINI WITH LAMINATE TOPPER	DIMENSIO						CE CODES
	LAMINATE TOPPER	Depth: Width: Height: Seat Depth: Seat Width:	18½ 18½ 17¾ 18½ 18½	Seat to Floor Height: Usable Seat Depth: Ship Weight: Cube: COM: Weight Rating:	17¾ 18½ 24 5.4 See page 108 300 lbs.	1 2 3 4 5 6 7 8 9	\$629 d to Base Pr \$11 \$22 \$30 \$38 \$46 \$54 \$54 \$62 \$70 \$78	rice Above Sides \$25 \$50 \$69 \$88 \$107 \$126 \$145 \$164 \$183

HON Recommendation: HFLCO1TDF.HG.PNS__.PNS__ - List Price \$665

HOW TO SPECIFY



111

COLLABORATIVE TABLES ORDERING INFORMATION

			Table Tops	Table Bases	Tablets	adme / and
TOPS	L1 LAMINATES	CODES	μ.	E .	F.	-
TUPS	Bourbon Cherry	H	•		•	
	Cognac	COGN	•		•	
_	Harvest	C	•		•	
Irain	Mahogany	N	•		•	
Woodgrain	Mocha	MOCH	•		•	
Ň	Natural Maple	D	•		•	
	Pinnacle	PINC	•		•	
	Shaker Cherry	F	•		•	
	🚯 Black	Р	•		•	
_	Brilliant White	WHIT	•		•	
Solid	♦ Charcoal	S	•		•	
0	♦ Loft	LOFT	•		•	
	♦ Whitestone	K4	•		•	
	Sheer Mesh	A5	•		•	
p	Silver Mesh	B9	•		•	
Patterned	Steel Mesh	A9	•		•	
Patt	Canyon Zephyr	К9	•		•	
_	Oesert Zephyr	K8	•		•	
	Shadow Zephyr	K1	•		•	
TOPS	L2 LAMINATES	CODES				
E	Lowell Ash	LLA1	•		•	
Woodgrain	Natural Recon	LNR1	•		•	
poo	 Phantom Ecru Portico Teak 	LPE1	•		•	
>	Skyline Walnut	LPT1 LSW1	•		•	
	EDGEBAND*	CODES			-	
	Black	P	•		•	
	Bourbon Cherry	. н	•		•	
	Brilliant White	WHIT	•		•	
	Charcoal	S	•		•	
	Cognac	COGN	•		•	
	♦ Greige	R	•		•	
	♦ Harvest	С	•		•	
	♦ Loft	LOFT	•		•	
	🔶 Lowell Ash	DL	•		•	
	🔶 Mahogany	N	•		•	
	🔶 Mocha	MOCH	•		•	
	Nuslin	Т	•		•	
	Natural Maple	D	•		•	
	Natural Recon	NR	•		•	
	Phantom Ecru	PE	•		•	
	Pinnacle	PINC	•		•	
	Platinum	K	•		•	
	Portico Teak	DP	•		•	
	Shadow	SHDW	•		•	
	Shaker Cherry	F	•		•	
	Skyline Walnut	SW	•		•	
Ð	PAINTS**	CODES				
Textured	Textured Satin Chrome	P6N		•		•
ex	Textured Charcoal	P7A		•		•

* Edge detail color can be different from top color on laminate tops and tablets. ** Applies to all models — includes bases, legs, and lamps.

 \diamond \diamond \diamond For lead time information see page 21.

• • Desert Zephyr

Charcoal	S	Charcoal	S
Whitestone	К4	Muslin	Т
Sheer Mesh	A5	Muslin	Т
Silver Mesh	B9	Loft	LOFT
Steel Mesh	A9	Charcoal	S
Canyon Zephyr	К9	Greige	R
Desert Zephyr	K8	Greige	R
Shadow Zephyr	K1	Loft	LOFT
Lowell Ash	LLA1	Lowell Ash	DL
Natural Recon	LNR1	Natural Recon	NR
Phantom Ecru	LPE1	Phantom Ecru	PE
Portico Teak	LPT1	Portico Teak	DP
Skyline Walnut	LSW1	Skyline Walnut	SW

LOFT Loft

Recommended Edgeband Color Selection:

EDGEBAND

н

С

Ν

D

F P

COGN

мосн

PINC

WHIT

LOFT

H Bourbon Cherry

COGN Cognac

MOCH Mocha

PINC Pinnacle

P Black

C Harvest

N Mahogany

D Natural Maple

F Shaker Cherry

WHIT Brilliant White

LAMINATE

Bourbon Cherry Cognac

Harvest

Mocha

Pinnacle

Black Brilliant White

Loft

Mahogany

Natural Maple

Shaker Cherry

FLOCK[®] Table Options

TOP SHAPES

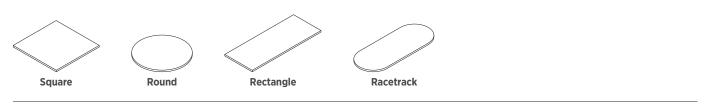
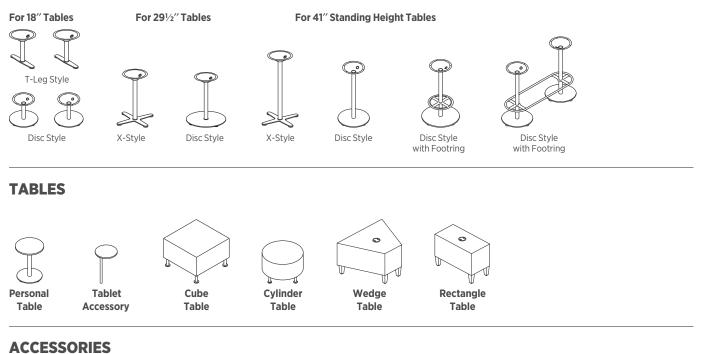
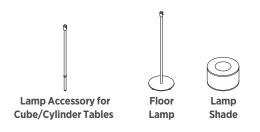


TABLE BASES



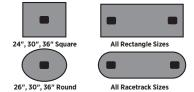


FLOCK® Table Features

GROMMET MATRIX – ALL TABLES/TOPS

TOP WIDTH	NO GROMMET	1-3" ROUND GROMMET CENTERED	2-3" ROUND GROMMET LEFT & RIGHT
SIF OPTION CODE	N	G	G
24" Cube	YES	YES	N/A
26" Cylinder	YES	YES	N/A
18'' Personal	N/A	N/A	N/A
30'' Square/Round	YES	YES	N/A
36" Square/Round	YES	YES	N/A
60'' Rectangle/Racetrack	YES	N/A	YES
72'' Rectangle/Racetrack	YES	N/A	YES
84" Rectangle/Racetrack	YES	N/A	YES
96'' Rectangle/Racetrack	YES	N/A	YES

3" ROUND GROMMET LOCATIONS



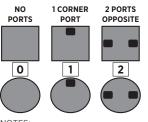
NOTES: 3" round grommet color will need to be specified for tops. Grommet will coordinate with paint color specified for cube/cylinder tables. Charcoal grommets will be used with Textured Charcoal paint and Platinum Metallic grommets will be used with Textured Satin Chrome paint.

Grommet options can be used in conjunction with accessory ports on cube/cylinder tables.

Grommet models HGRMTAC, HGRMTDATA and HGRMTUSB2 on page 122 can also be used with Flock® tables.

ACCESSORY PORT LOCATIONS

Only applies to models HFTLS24 and HFTLD26.



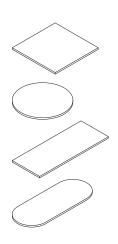
NOTES:

Port location 1 allows for either one tablet or one lamp accessory - see models on pages 120-121.

Port location 2 allows for either one tablet and one lamp accessory or two tablet accessories (two lamps cannot be used) - see models on pages 120-121.



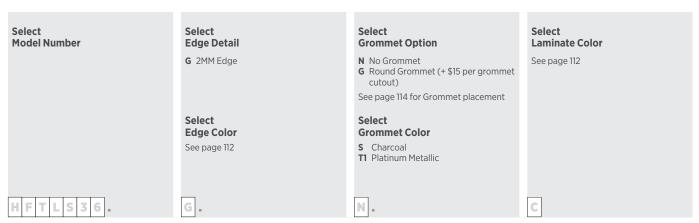
FLOCK[®] Collaborative Laminate Table Tops



	SHIP			LIST PRICE BY L	AMINATE GRADE
DESCRIPTION	MODEL	WEIGHT	CUBE	L1	L2
Laminate Table Tops					
36'' Square Top	HFTLS36	45	1.2	\$404	\$424
30'' Square Top	HFTLS30	32	1.0	\$359	\$379
36" Round Top	HFTLD36	35	1.2	\$404	\$424
30" Round Top	HFTLD30	25	1.0	\$359	\$379
96''W x 33''D Rectangle Top	HFTLC3396	105	2.9	\$716	\$751
84''W x 33''D Rectangle Top	HFTLC3384	90	2.5	\$612	\$642
72''W x 33''D Rectangle Top	HFTLC3372	78	2.2	\$512	\$537
60''W x 24''D Rectangle Top	HFTLC2460	47	1.3	\$374	\$389
96''W x 33''D Racetrack Top	HFTLA3396	101	2.9	\$716	\$751
84''W x 33''D Racetrack Top	HFTLA3384	83	2.5	\$612	\$642
72''W x 33''D Racetrack Top	HFTLA3372	70	2.2	\$512	\$537
60''W x 24''D Racetrack Top	HFTLA2460	43	1.3	\$374	\$389

NOTES: Choose from Square, Round, Rectangle or Racetrack shaped table tops. Grommet models HGRMTAC, HGRMTDATA and HGRMTUSB2 on page 122 can also be used with Flock* tables. Specify table tops with or without grommets. See page 114. Specify bases separately, see pages 116-117. Rectangle and Racetrack tops come with 2 grommet cutouts if specified with Round grommet. For a complete line of compatible Flock* collaborative seating solutions, please see pages 92-111 of the seating section.

HON Recommendation: HFTLS36.G.N.C - List Price \$404



GSA SIN 711-1

FLOCK[®] Collaborative Table Bases

lcon Legend on page 17

	DESCRIPTION	MODEL	SHIP WEIGHT	CUBE	LIST PRICE
	Base T-Leg Style — For 18"H Tables For 60"W x 24"D Rectangle or Racetrack Table Tops • Two bases shipped in separate cartons.	HFTB17N	40	6.0	\$900
Ê Ê	 Base Disc Style — For 18" H Tables Use with 60" W x 24" D Racetrack or Rectangle table tops only. Two bases shipped in separate cartons. 	HFDB17N	74	6.0	\$988
	Base Disc Style — For 18"H Tables For 30" and 36" Round or Square Table Tops	HFDB17B	37	3.0	\$484
	Base X-Style — For 29 ¹ /2"H Tables For 30" Round or Square Table Tops For 36" Round or Square Table Tops Use with 33"D x 72"W x 84"W and 96"W Rectangle or Racetrack Table Tops • Two bases shipped in separate cartons	HFXB29A HFXB29B HFXB29AN	40 53 80	16.1 16.1 32.2	\$563 \$596 \$1126
Q.X.	Base X-Style — For 18"H Tables For 30" and 36" Round or Square Table Tops	HFXB17B	37	3.0	\$484
	Base Disc Style — For 29½"H Tables For 30" Round or Square Table Tops For 36" Round or Square Table Tops Use with 33"D x 72"W x 84"W and 96"W Rectangle or Racetrack Table Tops • Two bases shipped in separate cartons	HFDB29A HFDB29B HFDB29AN	40 56 80	16.1 16.1 32.2	\$563 \$596 \$1126

NOTES: Flock® Bases available in Disc, T-Leg and X styles. Specify bases for collaborative tables at 18"H, 29½"H or 41"H standing height. Choose from bases with or without footrings. Each base includes adjustable leveling glides. Leveling glides adjust approximately 1".

HON Recommendation: HFXB29AN.P7A - List Price \$1126





FLOCK[®] Collaborative Table Bases

	DESCRIPTION	MODEL	SHIP WEIGHT	CUBE	LIST PRICE
	 Base X-Style — For 41"H Standing Height Tables Use with 33"D x 72"W, 84"W and 96"W Rectangle or Racetrack Table Tops Two bases shipped in separate cartons 	HFXB42AN	84	36.4	\$1182
	Base X-Style — For 41''H Standing Height Tables				
AC AC	For 30'' Round or Square Table Tops For 36'' Round or Square Table Tops	HFXB42A HFXB42B	42 55	18.2 16.1	\$591 \$624
	 Base Disc Style — For 41"H Standing Height Tables Use with 33"D x 72"W, 84"W and 96"W Rectangle or Racetrack table tops, when a Footring is not desired. Two bases shipped in separate cartons. 	HFDB42AN	92	19.0	\$1146
	Base Disc Style — For 41"H Standing Height Tables				
	For 30" Round or Square Table Tops	HFDB42A	46	9.5	\$573
	For 36" Round or Square Table Tops	HFDB42B	62	13.5	\$608
	Base Disc Style with Footring — For 41"H Standing Height Tables				
	For 30" Round or Square Table Tops	HFDB42AF	56	9.5	\$743
	For 36" Round or Square Table Tops Use with 33"D x 72"W x 84"W and 96"W Rectangle or Racetrack Table Tops • Two bases shipped in separate cartons	HFDB42BF HFDB42AFN	68 112	13.5 32.2	\$779 \$1486
	Base Disc Style with Footring — For 41"H Standing Height Tables				
	For 33''D x 96''W Rectangle or Racetrack Table Tops	HFDB42AF96	121	19.7	\$1717
	For 33"D x 84"W Rectangle or Racetrack Table Tops	HFDB42AF84	123	19.8	\$1661
	For 33"D x 72"W Rectangle or Racetrack Table Tops	HFDB42AF72	125	19.9	\$1632
	NOTES: Includes two bases and a single oval footring that spans both tables. Two	bases and footring sh	ipped in three s	eparate ca	rtons.
	NOTES: Flock® Bases available in Disc, T-Leg and X styles. Specify bases for collab	orative tables at 18"H	, 29½″H or 41″⊢	l standing l	neight.

Choose from bases with or without footrings. Each base includes adjustable leveling glides. Leveling glides adjust approximately 1".

HON Recommendation: HFXB42B.P7A - List Price \$624

HOW TO SPECIFY

Select Model Number

H F X B 4 2

В

Select Paint Color P6N Textured Satin Chrome P7A Textured Charcoal

7 A

P

SEATING 7/2018 List Pricer HON. 117

FLOCK[®] Collaborative Tables

GSA SIN /11-11



DESCRIPTION	MODEL	SHIP WEIGHT	CUBE	L1 LIST	L2 UPCHARGE
Laminate Personal Table 18'' Dia. x 25''H	HFTPTL18	36	4.5	\$585	\$12
NOTES: Accessory Port options on the Collaborative (as tablet arms or lamps. Use the Tablet Accessory with tables through ports, which can be located in differen	h the Collaborative Cube and Cyl	inder tables for a	dditional w	vorkspace	. Attaches to

as tablet arms or lamps. Use the Tablet Accessory with the Collaborative Cube and Cylinder tables for additional workspace. Attaches to tables through ports, which can be located in different location options. See page 114 for port location information. For grommet and port information, see page 114. HGRMTAC, HGRMTDATA and HGRMTUSB2 on page 122 can also be used with Flock* tables. Legs can be adjusted for leveling. Standard Leg (L) can be adjusted for leveling. For a complete line of compatible Flock* collaborative seating solutions, please see pages 92-111 of the seating section.

HON Recommendation: HFTPTL18.C.C.P7A - List Price \$585

Select Model Number	Select Edge Detail/Color	Select Laminate Top Color	Select Base Paint Color
		See page 112	P6N Textured Satin Chrome P7A Textured Charcoal
HFTPTL18.	с.	с.	P 7 A



FLOCK[®] Collaborative Tables

	DESCRIPTION	MODEL	SHIP WEIGHT	CUBE	L1 LIST	L2 UPCHARGE
	Laminate Collaborative Cube and Cylinder Tables 24" Laminate Cube Table – 24"W x 24"D x 17%"H 26" Laminate Cylinder Table – 26" Dia. x 17%"H NOTES: Accessory port quantity and configuration on tables port information, see page 114.	HFTLS24 HFTLD26 should correspond to the	44 39 e accessories plan	5.0 5.0 ned for the	\$702 \$644 e table. Fo	\$30 \$30 r grommet and
Shown with Round Grommet	Laminate Wedge Table 22.17"W x 29.43"D x 17"H	HFTLW45	34	7.7	\$671	\$30
Shown with Round Grommet	Laminate Rectangle Table 24"W x 12"D x 17"H	HFTLR12	29	3.9	\$467	\$20

HON Recommendation: HFTLS24.N.O.N.TS.P7A - List Price \$702

Select Model Number	Select Grommet Option	Select Accessory Port Option	Select Laminate Top Color	Select Leg Option	Select Paint Color
	See page 114 for Grommet placement	See page 114 for Port placement	See page 112	L Standard Leg Leg Options	P6N Textured Satin Chrome
	 N No Grommet G Round Grommet – centered (+ \$15) 	 0 No Port 1 One Corner Port 2 Two Ports - Opposite (+ \$10 per port) 		TR Tapered Round Leg TS Tapered Square Leg	P7A Textured Charcoal
HFTLS24.	Ν.	0.	N .	TS.	P 7 A

FLOCK[®] Collaborative Tables

GSA SIN 711-11

level () ABI ()

DESCRIPTION	MODEL	SHIP WEIGHT	CUBE	L1 LIST	L2 UPCHARGE
Laminate Tablet Accessory 14" Dia. x 10"H from table top	HFTTAL14	6	2.5	\$348	\$15
Use with Collaborative Cube and Cylinder tables for are available. Tablet pivots/swivels toward the user		tables through p	orts. Multi	ole port la	ocation options

HON Recommendation: HFTTAL14.C.C.P7A - List Price \$348

Select Model Number	Select Edge Detail/Color	Select Laminate Top Color	Select Paint Color
		See page 112	P6N Textured Satin Chrome P7A Textured Charcoal
HFTTAL14.	с.	с.	P 7 A




FLOCK[®] Collaborative Accessories

DESCRIPTION	MODEL	SHIP WEIGHT	CUBE	LIST PRICE
Flock Floor Lamp	HFAFL1	35	0.04	\$521
Flock Lamp Accessory for Cube/Cylinder Table	HFALA1	11	0.8	\$285
NOTES: Flock [®] Floor Lamp Accessory fits into the Cube or Cylinder			5 1	

quantity and configuration on tables should correspond to the accessories planned for the table. For grommet and port information, see page 114. Both models use the Lamp Shade model HFASH1 below or accept shades that use the Nord style connector. Flock* Floor Lamp model HFAFL1 paired with Lamp Shade model HFASH1 to complete the Flock* collaborative space. Use the Lamp Accessory model HFALA1 with lamp shade model HFASH1 to add a coordinated lamp to any Cube or Cylinder table. Electrical components are ETL listed. For a complete line of compatible Flock* collaborative seating solutions, please see pages 92-111 of the seating section.

HOW TO SPECIFY



	DESCRIPTION	MODEL	SHIP WEIGHT	CUBE	LIST PRICE
\bigcirc	 Flock Lamp Shade Drum-style (straight sides) Fine linen fabric, with matching trim Diffusers on top and bottom to provide even lighting 	HFASH1	4	3.3	\$317

HON Recommendation: HFAFL1.P7A - List Price \$521 + HFASH1.WL - List Price \$317 = Total Price \$838

HOW TO SPECIFY

Select Model Number

HFASH

Select Color WL White Linen



FLOCK[®] Collaborative Accessories

АВІ

Icon Legend on page

HGRMTAC	POWER HUB	DIMENSION	IS	LIST PRICE
	3" Grommet Mount	Ship Weight: Cube:	1.3 0.2	\$106
SIN 71-302	NOTES: Fits in 3" round gromme three-prong plug. Available in black only <i>(no co</i>			. Two grounded AC power outlets. Includes 6' cord with
HGRMTAC2	3" ROUND POWER GROMMET	DIMENSION	IS	LIST PRICE
	2 Outlets, 10' Cord	Ship Weight: Cube:	1.5 0.2	\$133
€ € SIN 71-302	preset worksurface heights for co 10' cord with three-prong plug. F	onsistency. Ship its in 3″ round o d Systems Worl	is separately. Dynamic load ca grommet holes on the following ssurfaces. Two grounded AC p	500 Series [™] and Voi® desks. Optional Memory Control allows bacity when worksurface is moving is 300 lbs. Includes g product lines: Coordinate™, Huddle, Motivate®, all laminate bwer outlets. Field installed with Plug-and-play ease.
HGRMTUSB2	POWER/USB HUB	DIMENSION	IS	LIST PRICE
	3" Grommet Mount	Ship Weight: Cube:	1.3 G 0.2	\$209
SIN 71-302	NOTES: One grounded AC powe Available in black only <i>(no co</i>			
HGRMTDATA	DATA GROMMET	DIMENSION	IS	LIST PRICE
		Ship Weight: Cube:	0.2 0.2	\$17
SIN 711-11	NOTES: Blank grommet kit that in housing. Available in black only <i>(no co</i>			s jacks and couplers. Fits in existing 3" round grommet
HPWRMOD3UWM	POWER MODULE	DIMENSION	IS	LIST PRICE
<u>68 68 69</u>	3 Receptacles with Under- Worksurface Mounting Bracket	Ship Weight: Cube:	2.3 9 0.2	\$287
<u>پر ایک</u> SIN 711-2	square clearance. Worksurface c	lamp models w HON's Charcoa	ork on any top with a 4" overha	unting bracket models work with any top that has a 5″ x 5″ ang. UL Listed. al or WHIT for White when ordering.
HPWRMOD2UWM	POWER MODULE	DIMENSION	IS	LIST PRICE
B 68 68	2 Receptacles 2 USB with Under-Worksurface Mounting Bracket	Ship Weight: Cube:	2.3 9 0.2	\$460
مپر SIN 711-2	square clearance. Worksurface c	lamp models w HON's Charcoa	ork on any top with a 4" overha	unting bracket models work with any top that has a 5" x 5" ang. UL Listed. <i>al or WHIT for White when ordering.</i>

HON Recommendation: HGRMTUSB2.X - List Price \$209

HOW TO SPECIFY

Select Model Number

GAMUT® 2070 SERIES



GAMUT[®] 2070 SERIES

When you can fill every space with a consistent seating solution that unifies your organization, you've covered the Gamut. This collection of executive and conference seating features generous proportions, straightforward style and intuitive design elements. High-back and mid-back task chairs feature tilt tension, tilt lock and pneumatic seat height adjustment for a personal fit. Matching guest chairs create aesthetic consistency throughout your space, and provide outstanding comfort to your guests.





FEATURES

- Fixed arms increase upper body support.
- Fully-upholstered outer back.
- One-touch seat height adjustment easily moves the seat up and down.
- Tilt tension controls the rate and ease of recline.
- Tilt lock allows the user to lock out the tilt function.
- 360-degree swivel provides freedom of movement in any direction.
- Matching guest chair creates a coordinated workspace.
- Warranted for users up to 275 lbs.



GAMUT[®] 2070 Series Options

MODEL OPTIONS





Executive High-Back Pneumatic, Swivel, Tilt, Tilt Tension, Tilt Lock, Loop Arms **Managerial Mid-Back** Pneumatic, Swivel, Tilt, Tilt Tension, Tilt Lock, Loop Arms H2073



Guest Chair Sled Base with Fixed Arms

CASTERS	CODE	DESCRIPTION	PRICE	FRAME	CODE	DESCRIPTION	PRICE
(1)	н	Hard Caster	+\$0		т	Black	+\$0
() D	S	Soft Caster	+ \$30				
*Only available on n	1 and H2072						

HON BRANDED FABRICS

GRADE 1	GRADE 2	GRADE 3
Centurion	Appoint Seating	Purl
Compass	Clyde	Silvertex™ Vinyl
Contourette Polyurethane	Dotty	
Dapper	Rush	
Hamilton	Seed	
Inertia	Spin Seating	
Optic	Whisper Vinyl	

For a complete list of fabrics, including partnership fabrics, go to hon.com/fabricsandfinishes.

Reference Fabric Color Combinations on pages 20-24 for color codes and legend on page 21 for lead times. COM yardage shown is for Pattern Cut only. Contact Customer Service for Railroaded yardage requirements. For additional HON to Supply COM fabric grade pricing, go to honready.hon.com and click on the HON to Supply COM link.

For Fire Code model, availability and ordering method, refer to pages 28-31. Available on select models, contact HON Customer Support for availability.





8 \$903 9 \$948

10 11 \$1038

\$993

\$876

\$921

\$966

\$1011

\$1056

_

12 \$1083

H2071

$ \longrightarrow $
DE

EXECUTIVE HIGH-BACK	DIMENSION	FA	FABRIC PRICE CODES					
Pneumatic	Depth:	36¼	Arm Width:	203⁄4	1	\$558	8	\$903
Swivel	Width:	27 ¹ / ₂	Seat to Floor Height:	18 ¹ /2-23 ¹ /2	2	\$618	9	\$948
Tilt	Height:	46 ¹ / ₈	Usable Seat Depth:	165/8	3	\$678	10	\$993
Tilt Tension	Seat Depth:	165/8	Ship Weight:	44 G	4	\$723	11	\$103
Tilt Lock	Seat Width:	201/4	Cube:	11.3	5	\$768	12	\$108
Loop Arms	Back Width:	203/4	COM:	2.5	6	\$813	L	_
Functions: A, E, F, K, L () (Function Key on pages 18-19)	Back Height:	28	Weight Rating:	250 lbs.	7	\$858		

H2072



H2073



MANAGERIAL MID-BACK **FABRIC PRICE CODES** DIMENSIONS Pneumatic Depth: 36¼ Arm Width: 203⁄4 1 \$531 8 Swivel 27½ Width: Seat to Floor Height: 18½-23½ \$591 9 2 Tilt Height: 435/8 Usable Seat Depth: 165/8 3 \$651 10 Tilt Tension Seat Depth: Ship Weight: 165/8 43 **G** \$696 4 11 Tilt Lock Seat Width: 201⁄4 Cube: 10.3 5 \$741 12 Loop Arms Back Width: 20³⁄₄ COM: 2.5 \$786 6 L Functions: A, E, F, K, L Weight Rating: 250 lbs. Back Height: 25¹/₄ 7 \$831 (Function Key on pages 18-19)

GUEST CHAIR	DIMENSIONS					FABRIC PRICE CODES				
Sled Base with Fixed Arms	Depth: Width: Height: Seat Depth: Seat Width: Back Width:	28 ¹ /4 27 35 ⁵ /8 19 20 ¹ / ₂ 20 ¹ / ₄	Arm Width: Seat to Floor Height: Usable Seat Depth: Ship Weight: Cube: COM:	201½ 19½ 18 41 19.8 2.0	1 2 3 4 5 6	\$421 \$469 \$517 \$553 \$589 \$625	8 9 10 11 12 L	\$697 \$733 \$769 \$805 \$841 —		
	Back Height:	173⁄4	Weight Rating:	250 lbs.	7	\$661				

HON Recommendation: H2071.H.CU__.T - List Price \$558

Select Model Number	Select Caster	Select Fabric	Select Frame
	H Hard CasterS Soft Caster (+ \$30)Does not apply to model H2073	See page 124	T Black
H 2 0 7 1.	н.	CU10.	т

GREET[™] Modular Lounge

on Legend on page 1

HVL892

CORNER CHAIR

CLUB CHAIR

Two Arms

DIMENSIONS

LIST PRICE



Non-handed	Depth:	25	Back Height:	121/2	\$505
Single Arm	Width:	25	Seat to Floor Height:	171/2	
	Height:	29	Usable Seat Depth:	20	
	Seat Depth:	20	Ship Weight:	46.3 G	
	Seat Width:	20	Cube:	10.2	
	Back Width:	20	Weight Rating:	250 lbs.	

NOTES: Thick cushioning and individually pocketed coil springs provide long-lasting comfort. Lightweight frame. Easier assembly — no tools required. Charcoal upholstery or Black SofThread™ Leather. HON 5-Year Limited Warranty.

HVL893

HVL895

DIMENSION	DIMENSIONS							
Depth:	25	Arm Width:	251/2	\$531				
Width:	321/4	Seat to Floor Height:	171/2					
Height:	29	Usable Seat Depth:	20					
Seat Depth:	20	Ship Weight:	57.3					
Seat Width:	221/2	Cube:	13.0					
Back Width:	22 ¹ / ₂	Weight Rating:	250 lbs.					
Back Height:	121/2							

NOTES: Thick cushioning and individually pocketed coil springs provide long-lasting comfort. Lightweight frame. Easier assembly — no tools required. Charcoal upholstery or Black SofThread™ Leather. **HON 5-Year Limited Warranty.**

HVL894	ARMLESS LOUNGE	DIMENSIO	NS	LIST PRICE		
	Without Power	Depth: Width: Height:	25 25 29	Back Height: Seat to Floor Height: Usable Seat Depth:	12½ 17½ 20	\$430
		Seat Depth: Seat Width: Back Width:	20 25 25	Ship Weight: Cube: Weight Rating:	30.9 9 10.2 250 lbs.	

NOTES: Thick cushioning and individually pocketed coil springs provide long-lasting comfort. Lightweight frame. Easier assembly — no tools required. Charcoal upholstery or Black SofThread™ Leather. **HON 5-Year Limited Warranty.**

)	ARMLESS LOUNGE	DIMENSIO	NS			LIST PRICE	
	With Power 1 AC Power Outlet 2 USB Power Outlets	Depth: Width: Height: Seat Depth: Seat Width: Back Width:	25 25 29 20 25 25	Back Height: Seat to Floor Height: Usable Seat Depth: Ship Weight: Cube: Weight Rating:	12½ 17½ 20 30.9 © 10.2 250 lbs.	\$455	

NOTES: Thick cushioning and individually pocketed coil springs provide long-lasting comfort. Lightweight frame. Easier assembly – no tools required. Charcoal upholstery or Black SofThreadTM Leather. Power port. **HON 5-Year Limited Warranty.**





GREET™ Modular Lounge

HVL891



STORAGE OTTOMAN	DIMENSI	ONS			LIST PRICE
Fabric/Laminate Reversible Top Storage Compartment	Depth: Width: Height:	25 25 17½	Seat to Floor Height: Ship Weight: Cube: Weight Rating:	17½ 43 ⑤ 5.7 250 lbs.	\$329

NOTES: Thick cushioning. Lightweight frame. Easier assembly — no tools required. Storage space. Fabric/laminate reversible top. Charcoal upholstery or Black SofThread™ Leather. Black laminate. HON 5-Year Limited Warranty.

HOW TO SPECIFY

8 9

Select Model Number

V

Ь.



E S 1 9



P

GROVE[®]



GROVE[®]

Find a comfy place to put your feet up, huddle up and power up. Grove is the versatile lounge seating designed to help you greet, meet, focus, relax and accomplish more. This change-of-pace collection delivers the comfort people crave, while encouraging focus and interaction throughout the workplace. Grove's attractive design is rivaled only by its flexibility. Models include a single seat, two-seat, three-seat, and two-seat with table — all with three arm style and two leg style options, as well as accessories that support connectivity and collaboration. Grove has the look you're going for, and the comfort and versatility people have been waiting for.









FEATURES

- Each model can be combined to create arrangements suitable for any space.
- Optional integrated worksurfaces create more personal space and provide a convenient worksurface.
- Design complements Flock ottomans and tables.
- Integrated power grommets keep laptops and phone powered up anywhere.
- The dual fabric option coordinates two high-quality HON fabrics for a contemporary look.
- Choose from Single Seat, Two-Seat, Three-Seat Lounge, or Two-Seat with Table options.
- Choose from 3 arm options Armless (N), Straight Arms (A), or Tapered Arm (B).
- Table available with two grommets and an accessory port option.
- Offers a table between the seats that provides separation and a usable worksurface.
- Warranted for users up to 300 lbs.



MODEL OPTIONS



HML2ST HML2STDF - Dual Fabric



Lounge Two-Seat with Table

GROVE[®] Options

ARM STYLE	CODE	DESCRIPTION	PRICE	LEG STYLE	CODE	DESCRIPTION	PRICE
	Ν	Armless	+ \$0		TS	Tapered Square	+ \$0
					TR	Tapered Round	+ \$0
	Α	Straight Arms	+ \$300				
				LEG COLOR	CODE	DESCRIPTION	PRICE
					P6N P7A	Textured Satin Chrome Textured Charcoal	+ \$0 + \$0
	В	Tapered Arms	+ \$350		Н	Bourbon Cherry	+ \$100
					F	Shaker Cherry	+ \$100
					Ν	Mahogany	+ \$100
					С	Harvest	+ \$100
					D	Natural Maple	+ \$100
					MOCH	Mocha	+ \$100
					PINC COGN	Pinnacle Cognac	+ \$100 + \$100
L1 LAMINATE			COLOR CODE		LLA1	Lowell Ash	+ \$100
Black			Р		LNR1	Natural Recon	+ \$100
Bourbon Cherry			н		LPE1	Phantom Ecru	+ \$100
					LPT1	Portico Teak	+ \$100
Brilliant White			WHIT		LSW1	Skyline Walnut	+ \$100
Charcoal			S				
Cognac			COGN				
Harvest			С	CUT OUT	CODE	DESCRIPTION	PRICE
Loft			LOFT		Ν	No Cutout	+ \$0
Mahogany			Ν		G	Round Grommet Cutout	+ \$30
Mocha			MOCH		G1	Pop-Up Port Cutout	+ \$40
Natural Maple			D		*0 //		
Pinnacle			PINC	_	*Specify	for models HML2ST and HML2S	STDF only
Shaker Cherry			F				
L2 LAMINATE			COLOR CODE	ACCESSORY PORT			
Lowell Ash			LLA1	LOCATION	CODE		DDICE
Natural Recon			LNR1	LOCATION	CODE	DESCRIPTION	PRICE
Phantom Ecru			LPE1		0	No Port	+ \$0
Portico Teak			LPT1		2	Two Tablet Ports Opposite	+ \$20
			LSW1			for models HML2ST and HML2	

130 HON. 7/2018 List Pricer SEATING

GROVE[®] Fabric Options

HON BRANDED FABRICS

GRADE 1	GRADE 2	GRADE 3
Centurion	Appoint Seating	In Season
Compass	Clyde	Purl
Contourette Polyurethane	Dotty	Silvertex [™] Vinyl
Dapper	Rush	
Hamilton	Seed	
Inertia	Spin Seating	
Optic	Whisper Vinyl	

For a complete list of fabrics, including partnership fabrics, go to hon.com/fabricsandfinishes.

Reference Fabric Color Combinations on pages 20-24 for color codes and legend on page 21 for lead times. For additional HON to Supply COM fabric grade pricing, go to **honready.hon.com** and click on the HON to Supply COM link.

Ø For Fire Code model, availability and ordering method, refer to pages 28-31. Available on select models, contact HON Customer Support for availability.

GRADE L Denver Leather

DUAL FABRIC COM YARDAGE

Due to fabric pattern nesting and potential reduction of fabric yield, some dual fabric models may require more total yardage than standard models.

	FRAME/ARMS	BACK/SEAT CUSHION
HML1SDF.N	1.5 yd	2.0 yd
HML1SDF.A	4.0 yd	2.0 yd
HML1SDF.B	4.0 yd	2.0 yd
HML2SDF.N	2.2 yd	3.5 yd
HML2SDF.A	4.0 yd	3.5 yd
HML2SDF.B	4.0 yd	3.5 yd
HML3SDF.N	2.8 yd	5.2 yd
HML3SDF.A	5.4 yd	5.2 yd
HML3SDF.B	5.4 yd	5.2 yd
HML2STDF.N	2.8 yd	3.5 yd
HML2STDF.A	5.4 yd	3.5 yd
HML2STDF.B	5.4 yd	3.5 yd

FABRIC PRICE CODES

8

9

10

11

12

L

\$1600

\$1654

\$1708

\$1762

\$1816

\$1786

\$2481 \$2571 \$2661

> \$2751 \$2841 \$2791



LOUNGE

Single Seat

ABI

\$1186

\$1258

\$1330

\$1384

\$1438

\$1492

\$1546

1

2

3

4

5

6

7

61

19.8

19.8

19.8

3.0

5.1

5.1

300 lbs.

(perseat)

(perseat)

HML1S







Tapered Arms



LOUNGE	DIMENSIONS				FA	BRIC PRI	CE CO	DES
Two-Seat	Depth:	31 ½	Ship Weight (armless):	100	1	\$1791	8	\$248
	Height:	29¼	Ship Weight (with straight arms):	116	2	\$1911	9	\$257
	Seat Width:	48	Ship Weight (with tapered arms):	124	3	\$2031	10	\$266
	Back Width:	48	Cube (armless):	35.6	4	\$2121	11	\$275
	Back Height:	19	Cube (with straight arms):	35.6	5	\$2211	12	\$284
	Width (armless):	48	Cube (with tapered arms):	35.6	6	\$2301	L	\$279
	Width (with straight arms):	54¼	COM (armless):	5.0	7	\$2391		
	Width (with tapered arms):	591/2	COM (with straight arms):	7.6				
	Arm Width:	48	COM (with tapered arms):	7.6				
	Seat to Floor Height:	16	Weight Rating:	300 lbs.				

18¾

31¹/₂ Ship Weight (armless):

23¹/₂ Cube (armless):

16 Weight Rating:

19

Width (with tapered arms): 35 COM (with straight arms):

183/4

Width (with straight arms): 29³/₄ COM (armless):

29¹/₄ Ship Weight (with straight arms): 77

 $23\frac{1}{2}$ Ship Weight (with tapered arms): 85

Cube (with straight arms):

23¹/₂ Cube (with tapered arms):

 $23\frac{1}{2}$ COM (with tapered arms):

HON Recommendation: HML1S.A.PNS__.TS.P7A - List Price \$1558

Usable Seat Depth:

DIMENSIONS

Depth:

Height:

Seat Width:

Back Width:

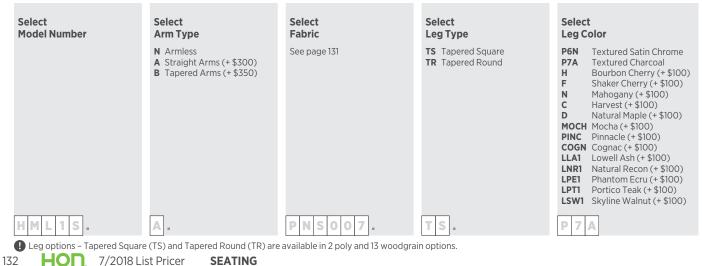
Back Height:

Arm Width:

Width (armless):

Seat to Floor Height:

Usable Seat Depth:





LOUNGE

Three-Seat



FABRIC PRICE CODES

8 \$3458 \$3593

11 \$3863

12 \$3998

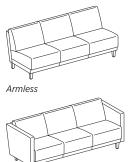
\$3728

\$3923

9

10

L





Straight Arms

HML3S



Tapered Arms

DIMENSIONS

Depth:	31 ½	Ship Weight (armless):	141	1	\$2423
Height:	291/4	Ship Weight (with straight arms):	157	2	\$2603
Seat Width:	71 ¹ /3	Ship Weight (with tapered arms):	165	3	\$2783
Back Width:	71 ¹ /3	Cube (armless):	48.9	4	\$2918
Back Height:	19	Cube (with straight arms):	48.9	5	\$3053
Width (armless):	711/3	Cube (with tapered arms):	48.9	6	\$3188
Width (with straight arms):	773/5	COM (armless):	7.2	7	\$3323
Width (with tapered arms):	824/5	COM (with straight arms):	8.9		
Arm Width:	711/3	COM (with tapered arms):	9.4		
Seat to Floor Height:	16	Weight Rating:	300 lbs.		
Usable Seat Depth:	18¾		(perseat)		

HON Recommendation: HML3S.A.PNS__.TS.P7A - List Price \$2903

HOW TO SPECIFY

Select Model Number	Select Arm Type	Select Fabric	Select Leg Type	Select Leg Color
	 N Armless A Straight Arms (+ \$300) B Tapered Arms (+ \$350) 	See page 131	TS Tapered Square TR Tapered Round	P6NTextured Satin ChromeP7ATextured CharcoalHBourbon Cherry (+ \$100)FShaker Cherry (+ \$100)OMahogany (+ \$100)CHarvest (+ \$100)DNatural Maple (+ \$100)MOCHMocha (+ \$100)PINCPinnacle (+ \$100)COGNCognac (+ \$100)LLA1Lowell Ash (+ \$100)LNR1Natural Recon (+ \$100)LPE1Phantom Ecru (+ \$100)LPT1Portico Teak (+ \$100)LSW1Skyline Walnut (+ \$100)
HML35.	Α.	P N S 0 0 7.	TS.	P 7 A

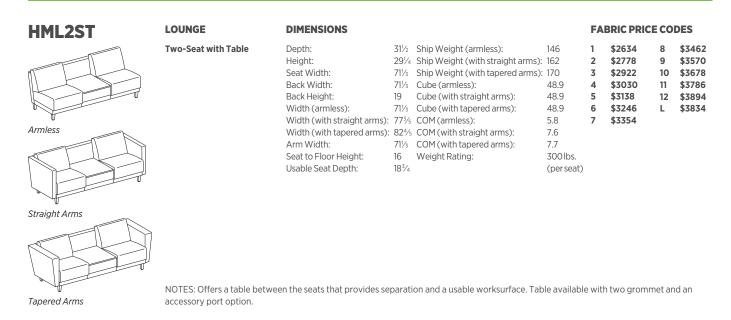
Leg options - Tapered Square (TS) and Tapered Round (TR) are available in 2 poly and 13 woodgrain options.

7/2018 List Pricer HON. SEATING 133

GSA SIN 711-17



	ABI	\bigcirc	Ļ	
lco	on Leo	and o	n page 1	7



HON Recommendation: HML2ST.A.PNS__.TS.P7A.N.G1.0 - List Price \$3118

HOW TO SPECIFY

Select Model Number	Select Arm Type	Select Fabric	Select Leg Type	Select Leg Color	Select Laminate	Select Cut Out	Accessory Port Location
	N Armless A Straight Arms (+ \$300) B Tapered Arms (+ \$350)	See page 131	TS Tapered Square TR Tapered Round	P6NTextured Satin ChromeP7ATextured CharcoalHBourbon Cherry (+ \$100)FShaker Cherry (+ \$100)NMahogany (+ \$100)CHarvest (+ \$100)DNatural Maple (+ \$100)MOCHMocha (+ \$100)PINCPinnacle (+ \$100)COGNCognac (+ \$100)LLA1Lowell Ash (+ \$100)LR1Natural Recon (+ \$100)LPE1Phantom Ecru (+ \$100)LPT1Portico Teak (+ \$100)LSW1Skyline Walnut (+ \$100)	See Chart on page 130 L2 (+ \$125)	 N No Cutout G Round Grommet Cutout (+\$30) G1 Pop-Up Port Cutout (+\$40) 	0 No Port 2 Two Tablet Ports Opposite (+ \$20)
HML2ST.	Α.	PNS007.	TS.	P7A.	Ν.	G 1 .	0

Leg options - Tapered Square (TS) and Tapered Round (TR) are available in 2 poly and 8 woodgrain options.





HGRMTAC	POWER HUB	DIMENSIONS				LIST PRICE
	3" Grommet Mount	Ship Weight: 1.3 Cube: 0.2			\$106	
SIN 71-302	NOTES: Fits in 3" round grom three-prong plug. Available in black only (no		_	and-play ease. Two	grounded AC p	ower outlets. Includes 6' cord with
HGRMTAC2	3" ROUND POWER GROMMET	DIMENSIONS				LIST PRICE
	2 Outlets, 10' Cord	Ship Weight: 1.5 Cube: 0.2				\$133
9 Sin 71-302	preset worksurface heights fo 10' cord with three-prong plug	r consistency. Ships separa g. Fits in 3'' round gromme and Systems Worksurface	ately. Dyr t holes or s. Two gr	amic load capacity the following prod	/ when worksurf duct lines: Coorc	desks. Optional Memory Control allows ace is moving is 300 lbs. Includes linate™, Huddle, Motivate®, all laminate talled with Plug-and-play ease.
HGRMTUSB2	POWER/USB HUB	DIMENSIONS				LIST PRICE
	3" Grommet Mount	Ship Weight: 1.3 ③ Cube: 0.2				\$209
SIN 71-302	NOTES: One grounded AC po Available in black only (<i>nc</i>			ed.		
HFTTAL14	TABLET ACCESSORY	DIMENSIONS				LIST PRICE
\mathbf{P}	Laminate	Diameter: Height from Table Top	14 : 10	Ship Weight: Cube:	6.0 2.5	\$348
SIN 711-11	NOTES: Use with Collaborativ options are available. Tablet p	,		ional workspace. A	Attaches to table	es through ports. Multiple port location
HTPWRGROM1	POP-UP PORT	DIMENSIONS				LIST PRICE
		Ship Weight:5.0Cube:0.3				\$360
SIN 711-11	NOTES: Fits into 4" x 8" cutou flush with worksurface when a					rts and one blank data receptacle. Sits plug.

HON Recommendation: HTPWRGROM1 - List Price \$360

HOW TO SPECIFY

Select Model Number

Back/Seat Cushions \$48



🗠 🖉 AB 🕜 🗮
Icon Legend on page 17

HML1SDF	SINGLE SEAT LOUNGE	DIMENSIONS				FA	BRIC PRIC	E CODES
	Dual Fabric	Depth:	31½	Ship Weight (armless):	61	1	\$1261	
		Height: Seat Width:		Ship Weight (with straight arms): Ship Weight (with tapered arms):		Add	d to Base Pri	ce Above
		Back Width: Back Height: Width (armloss):	19	Cube (armless): Cube (with straight arms):	19.8 19.8		Frame/ Arms	Back/Sea Cushions
Armless		Width (armless): Width (with straight arms): Width (with tapered arms):	293/4	Cube (with tapered arms): COM (armless): COM (with straight arms):	19.8 3.0 5.1	2 3	\$36 \$72	\$48 \$96
		Arm Width: Seat to Floor Height:		COM (with tapered arms): Weight Rating:	5.1 300 lbs.	4 5 6	\$99 \$126 \$153	\$132 \$168 \$204
		Usable Seat Depth:	183⁄4		(per seat)	0 7 8	\$155 \$180 \$207	\$204 \$240 \$276
Straight Arms						9 10	\$234 \$261	\$312 \$348
						11 12	\$288 \$315	\$384 \$420
						L	\$300	\$400
	determine the final list price.	Choose any combination of	fabric	dditional amount for the back and grades for the back and seat.				0

Tapered Arms

Example: HML1SDF base price (\$1261) + Grade 2 frame/arms fabric (add \$36) + Grade 4 back/seat fabric (add \$132) = Total \$1429 List HML1SDF base price (\$1261) + Grade 5 frame/arms fabric (add \$126) + Grade 3 back/seat fabric (add \$96) = Total \$1483 List

HON Recommendation: HML1SDF.A.PNS__.PNS__.TS.P7A - List Price \$1645

HOW TO SPECIFY

Select Model Number	Select Arm Type	Select Frame/Arms Fabric	Select Back/Seat Cushions Fabric	Select Leg Type	Select Leg Color
	 N Armless A Straight Arms (+\$300) B Tapered Arms (+\$350) 	See page 131	See page 131	TS Tapered Square TR Tapered Round	P6N Textured Satin Chrome P7A Textured Charcoal H Bourbon Cherry (+ \$100) F Shaker Cherry (+ \$100) N Mahogany (+ \$100) C Harvest (+ \$100) D Natural Maple (+ \$100) DOCH Mocha (+ \$100) PINC Pinnacle (+ \$100) COGN Cognac (+ \$100) LLA1 Lowell Ash (+ \$100) LPE1 Phantom Ecru (+ \$100) LPT1 Portico Teak (+ \$100) LSW1 Skyline Walnut (+ \$100)
HML1SDF.	Α.	P N S 0 0 4.	P N S 0 0 7.	TS.	P 7 A

Leg options - Tapered Square (TS) and Tapered Round (TR) are available in 2 poly and 8 woodgrain options.





HML2SDF	TWO-SEAT LOUNGE	DIMENSIONS				FA	BRIC PRIC	E CODES
Armless	Dual Fabric	Depth: Height: Seat Width: Back Width: Back Height: Width (armless): Width (with straight arms): Width (with tapered arms): Arm Width: Seat to Floor Height: Usable Seat Depth:		Ship Weight (with tapered arms): Cube (armless): Cube (with straight arms): Cube (with tapered arms): COM (armless): COM (with straight arms): COM (with tapered arms): Weight Rating:		2 3 4 5 6 7 8 9	\$1866 d to Base Prive Frame/ Arms \$60 \$120 \$165 \$210 \$255 \$300 \$345 \$390	Back/Seat Cushions \$84 \$168 \$231 \$294 \$357 \$420 \$483 \$546
Straight Arms	determine the final list price. Example: HML2SDF base price	Choose any combination of f ce (\$1866) + Grade 2 frame/a	fabric arms fa	dditional amount for the back and grades for the back and seat. abric (add \$60) + Grade 4 back/s abric (add \$210) + Grade 3 back/s	eat fabric (add \$	6231) = Total	\$2157 List

HON Recommendation: HML2SDF.A.PNS__.PNS__.TS.P7A - List Price \$2310

HOW TO SPECIFY

Select Model Number	Select Arm Type	Select Frame/Arms Fabric	Select Back/Seat Cushions Fabric	Select Leg Type	Select Leg Color
	 N Armless A Straight Arms (+ \$300) B Tapered Arms (+ \$350) 	See page 131	See page 131	TS Tapered Square TR Tapered Round	P6N Textured Satin Chrome P7A Textured Charcoal H Bourbon Cherry (+ \$100) F Shaker Cherry (+ \$100) N Mahogany (+ \$100) C Harvest (+ \$100) D Natural Maple (+ \$100) PINC Pinnacle (+ \$100) PINC Pinnacle (+ \$100) LLA1 Lowell Ash (+ \$100) LNR1 Natural Recon (+ \$100) LPE1 Phantom Ecru (+ \$100) LF1 Portico Teak (+ \$100) LSW1 Skyline Walnut (+ \$100)
HML2SDF.	Α.	PNS004.	P N S O O 7.	TS.	P 7 A

Leg options – Tapered Square (TS) and Tapered Round (TR) are available in 2 poly and 8 woodgrain options.

GROVE[®] Dual Fabric

Icon Legend on page 1

HML3SDF	THREE-SEAT LOUNGE	DIMENSIONS			FA	BRIC PRIC	E CODES
Armless	Dual Fabric	Depth: Height: Seat Width: Back Height: Width (armless): Width (with straight arms): Width (with tapered arms): Arm Width: Seat to Floor Height: Usable Seat Depth:		Ship Weight (with straight arms): Ship Weight (with tapered arms): Cube (armless): Cube (with straight arms): Cube (with tapered arms): COM (armless): COM (with straight arms): COM (with tapered arms): Weight Rating:	1 Add 2 3 4 5 6 7 8	\$2498 d to Base Prio Frame/ Arms \$72 \$144 \$198 \$252 \$306 \$360 \$414	ce Above Back/Seat Cushions \$132 \$264 \$363 \$462 \$561 \$660 \$759
Straight Arms	determine the final list price.	Choose any combination of	fabric	dditional amount for the back and grades for the back and seat.			
Tapered Arms				fabric (add \$72) + Grade 4 back/s fabric (add \$252) + Grade 3 back/		. ,	

HON Recommendation: HML3SDF.A.PNS__.PNS__.TS.P7A - List Price \$3002

HOW TO SPECIFY

Select Model Number	Select Arm Type	Select Frame/Arms Fabric	Select Back/Seat Cushions Fabric	Select Leg Type	Select Leg Color
	 N Armless A Straight Arms (+ \$300) B Tapered Arms (+ \$350) 	See page 131	See page 131	TS Tapered Square TR Tapered Round	P6N Textured Satin Chrome P7A Textured Charcoal H Bourbon Cherry (+ \$100) F Shaker Cherry (+ \$100) N Mahogany (+ \$100) C Harvest (+ \$100) D Natural Maple (+ \$100) MOCH Mocha (+ \$100) PINC Pinnacle (+ \$100) COGN Cognac (+ \$100) LLA1 Lowell Ash (+ \$100) LNR1 Natural Recon (+ \$100) LPE1 Phantom Ecru (+ \$100) LPT1 Portico Teak (+ \$100) LSW1 Skyline Walnut (+ \$100)
HML3SDF	. A.	PNS004.	P N S 0 0 7 .	TS.	P 7 A

Leg options – Tapered Square (TS) and Tapered Round (TR) are available in 2 poly and 8 woodgrain options.





HML2STDF	TWO-SEAT WITH	DIMENSIONS				FA	BRIC PRIC	E CODES
	TABLE Dual Fabric	Depth: Height: Seat Width:	31½ 29¼ 71⅓	Ship Weight (armless): Ship Weight (with straight arms) Ship Weight (with tapered arms)		1 Add	\$2709 I to Base Prie	ce Above
Armless Straight Arms		Back Width: Back Height: Width (armless): Width (with straight arms): Width (with tapered arms): Arm Width: Seat to Floor Height: Usable Seat Depth:		COM (with straight arms): COM (with tapered arms): Weight Rating:	48.9 48.9 5.8 7.6 7.7 300 lbs. (per seat)	2 3 4 5 6 7 8 9 10	Frame/ Arms \$72 \$144 \$198 \$252 \$306 \$360 \$414 \$468 \$522	Back/Seat Cushions \$84 \$168 \$231 \$294 \$357 \$420 \$483 \$546 \$609
	NOTES: Offers a table betw	een the seats that provides se	parat	ion and a usable worksurface. Tal	ble availabl	11 12 L	\$576 \$630 \$600	\$672 \$735 \$700

Tapered Arms

NOTES: Offers a table between the seats that provides separation and a usable worksurface. Table available with two grommet and an accessory port option.

HON Recommendation: HML2STDF.A.PNS__.PNS__.TS.P7A.N.G1.0 - List Price \$3205

HOW TO SPECIFY

Select Model Number	Select Arm Type	Select Frame/Arms Fabric	Select Back/Seat Cushions Fabric	Select Leg Type	Select Leg Color	Select Laminate	Select Cut Out	Accessory Port Location
	N Armless A Straight Arms (+\$300) B Tapered Arms (+\$350)	See page 131	See page 131	TS Tapered Square TR Tapered Round	P6N Textured Satin Chrome P7A Textured Charcoal H Bourbon Cherry (+ \$100) F Shaker Cherry (+ \$100) N Mahogany (+ \$100) C Harvest (+ \$100) D Natural Maple (+ \$100) D Natural Maple (+ \$100) PINC Mocha (+ \$100) PINC Pinnacle (+ \$100) PINC Cogna (+ \$100) COGN Cognac (+ \$100) LLA1 Lowell Ash (+ \$100) LLA1 Natural Recon (+ \$100) LLA1 Natural Recon (+ \$100) LP11 Portico Teak (+ \$100) LP11 Portico Teak (+ \$100) LP11 Skyline Walnut (+ \$100)	See Chart on page 130 L2 (+ \$125)	 N No Cutout G Round Grommet Cutout (+ \$30) Pop-Up Port Cutout (+ \$40) 	0 No Port 2 Two Tablet Ports Opposite (+ \$20)
HML2STDF.	Α.	PNSOO4.	P N S 0 0 7 .	TS.	P 7 A .	Ν.	G 1 .	0

Leg options – Tapered Square (TS) and Tapered Round (TR) are available in 2 poly and 8 woodgrain options.



HGRMTAC	POWER HUB	DIMENSIONS		LIST PRICE
	3" Grommet Mount	Ship Weight: 1.3 Cube: 0.2		\$106
N71-302	NOTES: Fits in 3" round grom three-prong plug. Available in black only (<i>no</i>		g-and-play ease. Two grounded A	C power outlets. Includes 6' cord with
IGRMTAC2	3" ROUND POWER GROMMET	DIMENSIONS		LIST PRICE
	2 Outlets, 10' Cord	Ship Weight: 1.5 Cube: 0.2		\$133
7) Sin 71-302	preset worksurface heights fo 10' cord with three-prong plu	or consistency. Ships separately. E g. Fits in 3" round grommet holes , and Systems Worksurfaces. Two	ynamic load capacity when works	i® desks. Optional Memory Control allow urface is moving is 300 lbs. Includes ordinate™, Huddle, Motivate®, all Iaminat installed with Plug-and-play ease.
IGRMTUSB2	POWER/USB HUB	DIMENSIONS		LIST PRICE
	3" Grommet Mount	Ship Weight: 1.3 S Cube: 0.2		\$209
IN 71-302	NOTES: One grounded AC po Notes: Available in black only (<i>no</i>	ower outlet with 2 USB ports. UL L to color designation so use .X)	sted.	
HFTTAL14	TABLET ACCESSORY	DIMENSIONS		LIST PRICE
\mathbf{P}	Laminate	Diameter: 14 Height from Table Top: 10		\$348
SIN 711-11		ve Cube and Cylinder tables for ad pivots/swivels toward the user.	ditional workspace. Attaches to tal	bles through ports. Multiple port location
HTPWRGROM1	POP-UP PORT	DIMENSIONS		LIST PRICE
		Ship Weight: 5.0 Cube: 0.3		\$360
			Pop-up Port provides three power Im. Includes 6' cord with three-pro	ports and one blank data receptacle. Sits ng plug. HON Recommendation:

NOTES: Fits into 4" x 8" cutout. Specify GI cutout in table top. Pop-up Port provides three power ports and one blank data receptacle. Sits flush with worksurface when closed. Finish is anodized aluminum. Includes 6' cord with three-prong plug. HON Recommendation: HTPWRGROM1 - List Price \$360

HON Recommendation: HTPWRGROM1 - List Price \$360

HOW TO SPECIFY

SIN 711-11

Select **Model Number** R M G Т Α

GUESTSTACKER® 4030 Series



GUESTSTACKER® 4030 SERIES

Support your people with a comfortable chair whenever needed, then quickly clear the room. GuestStacker helps you make the most of valuable floor space by stacking six high on the floor or 28 high on a cart. Each set of four chairs provides ergonomic support to users with a contoured seat and back that are molded to fit the natural curves of your body. When you need to put guests at ease for any length of time, you need GuestStacker chairs.





FEATURES

- Ships four chairs per carton.
- Chairs stack six high on the floor.
- Copolymer resin seat and back shell.
- Integrated lumbar support delivers long-lasting comfort.
- Wall-saver design protects walls and cabinets.
- Tubular steel frame adds durability.
- Optional ganging glides create straight rows.
- Stacks up to 28 high on HON Model 4033 Cart.
- Ships fully assembled.
- Warranted for users up to 300 lbs.

GUESTSTACKER® 4030 Series



Icon Legend on page

H4031	STACKING CHAIRS	DIMENSIO	NS			LIST PRICE PER CARTON				
R	Textured Copolymer Seat & Back Painted Legs — Black (T) ONLY	Depth: Width: Height: Seat Depth: Seat Width: Back Width: Back Height:	211/2 21 31 19 18 20 11	Seat to Floor Height: Usable Seat Depth: Ship Weight: Cube: Weight Rating:	17½ 17½ 51 12.9 300 lbs.	\$579 (reference single unit @ \$144.75				
	same shell/frame color comb	ination. Orderi	ng 2 of M	odel H4031 will result in 2 c	artons being ship	et of four (one carton), must have the ped, giving you 8 chairs. letin 133 compliant (no upcharge).				
H4033	CART FOR STACKING CHAIRS	DIMENSIO	NS			LIST PRICE				
	СПАКЭ	Depth: Width: Height:	35½ 21¾ 37⅔	Ship Weight: Cube:	40 9 8.9	\$485				
P		NOTES: Holds 28 stack chairs (6'-8''), some assembly required. (Chairs stack 6 high without cart.) Specify Black paint (T) ONLY.								
H4039	GANGING CHAIR GLIDES	DIMENSIO	NS			LIST PRICE				
	Box of 48	Ship Weight: Cube:	1 9 0.04			\$94				

HON Recommendation: H4031.LA.T - List Price \$579

Select Model Number	Select Shell Color	Select Frame
	LA Lava MB Mulberry ON Onyx RE Regatta	T Black
H 4 0 3 1.	LA.	Т

IGNITION[®]



IGNITION®

People come in all shapes and sizes, which is why Ignition does as well. From guest and lounge chairs to executive seating, Ignition allows you to mix and match adjustment features, back height, lumbar, and other options to fit your chair to your needs. It's the easy, affordable way to furnish an entire workplace in style and comfort. Ignition fits who you are, where you work and how you work.





FEATURES

- **IGNITION**[®]
- Ignition Series seating addresses the needs of the total office with Executive, Task, Stool, Guest and Lounge Seating Solutions.
- Three different back sizes, three different controls and multiple arm options to fit you and how you work.
- Back height adjustment moves the back up or down to fit various body sizes.
- Contoured back on multi-purpose seating offers greater comfort than typical stack chairs or stools.
- Lounge seating available in two- and three-seat options.
- Warranted for users up to 300 lbs. (450 lbs. for Big and Tall and 600 lbs. for Three-Seat Lounge)
- Multi-purpose chair stacks four high.



IGNITION® 2.0

- Optional adjustable lumbar allows users to tailor their support.
- Passive movement back adjusts with you.
- Multiple arm options to accommodate different requirements.
- Available in 5 colors of ilira[®]-stretch mesh.
- Molded foam seat for better support and added comfort.
- Available in Black and Titanium frame.
- Warranted for users up to 300 lbs.

IGNITION[®] Options

MODEL OPTIONS

HITL1



Task Low-Back

Pneumatic, Back Height Adjustment, Swivel, Tilt, Tilt Tension, Tilt Lock

HIWM1



Mid-Back

Pneumatic, Back Height Adjustment, Swivel, Tilt, Tilt Tension, Tilt Lock

HIEH1



Executive High-Back

Pneumatic, Back Height Adjustment, Swivel, Tilt, Tilt Tension, Tilt Lock

HITLM



Task Low-Back

ilira®-stretch Mesh Back, Pneumatic, Swivel, Synchro-tilt, Tilt Tension, Tilt Lock, Optional Lumbar Support



HITL2

Task Low-Back Pneumatic, Back Height Adjustment, Synchro-tilt, Tilt

Tension, Tilt Lock, Seat Glide

HIWM2



Mid-Back Pneumatic, Back Height Adjustment, Synchro-tilt, Tilt

Tension, Tilt Lock, Seat Glide





Executive High-Back

Pneumatic, Back Height Adjustment, Synchro-tilt, Tilt Tension, Seat Glide



Task Mid-Back

ilira®-stretch Mesh Back, Pneumatic, Swivel, Synchro-tilt, Tilt Tension, Tilt Lock, Optional Lumbar Support





Task Low-Back

Pneumatic, Back Height Adjustment, Synchro-tilt, Back Angle Adjustment, Tilt Tension, Tilt Lock, Seat Glide

HIWM3



Mid-Back

Pneumatic, Back Height Adjustment, Synchro-tilt, Back Angle Adjustment, Tilt Tension, Tilt Lock, Seat Glide





Executive High-Back

Pneumatic, Back Height Adjustment, Synchro-tilt, Back Angle Adjustment, Tilt Tension, Seat Glide



Task Low-Back Stool

ilira®-stretch Mesh Back, Pneumatic, Swivel, Synchro-tilt, Tilt Tension, Tilt Lock, Optional Lumbar Support





Task Stool

Pneumatic, Swivel Back Height Adjustment, Adjustable Footrest



Task Mid-Back

Big and Tall, Pneumatic, Swivel-tilt, Tilt Tension

IGNITION® Options

MODEL OPTIONS

HIGCL



Guest Chair Fixed Arms, Glides

Two-Seat Lounge

HIL2L



Three-Seat Lounge Fixed Arms, Glides

HIB50

Bariatric Lounge Fixed Arms, Glides

HIHC



Hip Chair Fixed Arms, Glides

HIGS6

Fixed Arms, Glides HISB6



Multi-Purpose Four Legs

HIGS6DF - Dual Fabric



Multi-Purpose Four Legs



Multi-Purpose Sled Base

HISB6DF - Dual Fabric



Multi-Purpose Sled Base



Café-Height Stool Four Legs

HICS7DF - Dual Fabric



Café-Height Stool Four Legs

IGNITION[®] Task Chair Options

ARM STYLE	CODE	DESCRIPTION	PRICE	BACK STYLE	CODE	DESCRIPTION	PRI
	Ν	Armless	+\$0		U	Upholstered	+\$
	F	Fixed Arms	+ \$65		М	Mesh	+\$
	A	Height and Width Adjustable Arms	+ \$75	BASE	CODE	DESCRIPTION	PRI
	v	All-Adjustable Arms (includes Pivot)	+ \$115		SB	Standard Base	+ \$(
	Ρ	Fixed Polished Aluminum Arms	+ \$150		ΡΑ	Polished Aluminum	+ \$1
ASTERS	CODE	DESCRIPTION	PRICE	-			
~B.	А	All Surface Caster	+ \$0				
B	*Must sp	ecify for model HIWM8 only					
JD	н	Hard Caster	+\$0				
T)	S	Soft Caster	+ \$30				

IGNITION[®] Fabric Options

HON BRANDED FABRICS

GRADE 1	GRADE 2	GRADE 3	GRADE L
Attire	Appoint Seating	In Season	Denver Leather
Centurion	Clyde	Purl	(Black Only)
Compass	Dotty	Silvertex™ Vinyl	
Contourette Polyurethane	Rush		
Dapper	Seed		
Hamilton	Spin Seating		
Inertia	Whisper Vinyl		
Optic			
	1		

For a complete list of fabrics, including partnership fabrics, go to hon.com/fabricsandfinishes.

Reference Fabric Color Combinations on pages 20-24 for color codes and legend on page 21 for lead times. For additional HON to Supply COM fabric grade pricing, go to **honready.hon.com** and click on the HON to Supply COM link.

*Denver Leather is only available in Black.

Ø For Fire Code model, availability and ordering method, refer to pages 28-31. Available on select models, contact HON Customer Support for availability.

GSA SIN 711-18

IGNITION®

(level)	ABI	Ø		EZ		
		lc	on Leo	aend c	on page	

HITL1



TASK LOW-BACK

Back Height Adjustment

Functions: A, B, E, J, K, L

(Function Key on pages

Pneumatic

Tilt Tension

Tilt Lock

18-19)

Swivel

Tilt

DIMENSIONS

Uphoistered Back	
Width:	17½
Upholstered Back	
Height:	183/4-213/4
Mesh Back Width:	171/2
Mesh Back Height:	203/4-231/4
Depth:	36
Width:	271/2
Height:	41
Seat Depth:	17
Seat Width:	19

	Adjustable Arms Width:
	Fixed Arms Width:
	Seat to Floor Height:
	Usable Seat Depth:
	Ship Weight (upholstered back):
4	Ship Weight (mesh back):
	Cube (upholstered back):
	Cube (mesh back):
	COM (upholstered back):
	COM (mesh back):
	Weight Rating:

FABRIC PRICE CODES

17-19 ¹ /2	1	\$551	8	\$827
20	2	\$599	9	\$863
17-21 ¹ /2	3	\$647	10	\$899
153/4	4	\$683	11	\$935
50 G	5	\$719	12	\$971
45 G	6	\$755	L	\$851
11.1	7	\$791		
11.1				
2.0				
1.0				

FABRIC PRICE CODES

NOTES: See page 152 for arm packs.

HITL2



TASK LOW-BACK Pneumatic Back Height Adjustment Synchro-tilt Tilt Tension Tilt Lock Seat Glide Functions: A, B, D, E, J, A-D, L (Function Key on pages 18-19)

DIMENSIONS

Upholstered Back	
Width:	171/2
Upholstered Back	
Height:	191/2-221/2
Mesh Back Width:	171/2
Mesh Back Height:	203/4-231/4
Depth:	381/2
Width:	27 ¹ / ₂
Height:	43
Seat Depth:	16-18
Seat Width:	19

17 101/2	1	\$620	0	¢006
17-1972			0	\$896
20	2	\$668	9	\$932
17-211/2	3	\$716	10	\$968
15½-17½	4	\$752	11	\$1004
54 G	5	\$788	12	\$1040
49 G	6	\$824	L	\$920
11.1	7	\$860		
11.1				
2.0				
1.0				
300 lbs.				
	17-211/2 151/2-171/2 54 S 49 S 11.1 11.1 2.0 1.0	20 2 17-21½ 3 15½-17½ 4 54 € 5 49 € 6 11.1 7 11.1 2.0 1.0	20 2 \$668 17-21½ 3 \$716 15½-17½ 4 \$752 54 5 \$788 49 6 \$824 11.1 7 \$860 11.1 2.0 1.0	20 2 \$668 9 17-21½ 3 \$716 10 15½-17½ 4 \$752 11 54 S 5 \$788 12 49 S 6 \$824 L 11.1 7 \$860 11.1 2.0 1.0

300 lbs.

NOTES: See page 152 for arm packs.

HITL3



TASK LOW-BACK	DIMENSIONS				FA	BRIC PRI	CE CO	DES
Pneumatic	Upholstered Back		Adjustable Arms Width:	17-191/2	1	\$662	8	\$938
Back Height Adjustment	Width:	171/2	Fixed Arms Width:	20	2	\$710	9	\$974
Synchro-tilt	Upholstered Back		Seat to Floor Height:	17-21½	3	\$758	10	\$1010
Back Angle Adjustment	Height:	203/8-233/8	Usable Seat Depth:	141/2-161/2	4	\$794	11	\$1046
Tilt Tension	Mesh Back Width:	17 ¹ /2	Ship Weight (upholstered back):	58 G	5	\$830	12	\$1082
Tilt Lock	Mesh Back Height:	203/4-231/4	Ship Weight (mesh back):	53 G	6	\$866	L	\$962
Seat Glide	Depth:	39	Cube (upholstered back):	11.1	7	\$902		
Functions:	Width:	27	Cube (mesh back):	11.1				
A, B, D, E, A-D, A-E, L	Height:	44	COM (upholstered back):	2.0				
(Function Key on pages	Seat Depth:	16-18	COM (mesh back):	1.0				
18-19)	Seat Width:	19	Weight Rating:	300 lbs.				

NOTES: See page 152 for arm packs.

HON Recommendation: HITL1.A.H.M.CU__.T.SB - List Price \$626

Select Model Number	Select Arm Type	Select Caster/Glide	Select Back Type	Select Fabric	Select Frame	Select Base
	 N Armless F Fixed Arms - Black (+ \$65) A Height and Width Adjustable Arms (+ \$75) V All-Adjustable Arms (includes Pivot) (+ \$115) P Fixed Arms - Polished (+ \$150) 	H Hard Caster S Soft Caster (+ \$30)	U Upholstered M Mesh	See page 147	T Black	SB Standard Base PA Polished Aluminum (+ \$110)
HITL1.	Α.	н.	Μ.	CU10.	Τ.	SB



FABRIC PRICE CODES

8 \$879

10 \$951

12 \$1023

L

\$915 9

\$987 11

\$903

HIWM1

MID-BACK

DIMENSIONS

Pneumatic Back Height Adjustment Swivel Tilt Tilt Tension Tilt Lock	Upholstered Back Width: Upholstered Back Height: Mesh Back Width: Mesh Back Height: Depth: Width:	21-24 19 21½-24 35½ 27	Seat to Floor Height: Usable Seat Depth: Ship Weight (upholstered back): Ship Weight (mesh back): Cube (upholstered back): Cube (mesh back):	48 ⑤ 11.3 11.3	1 2 3 4 5 6	\$603 \$651 \$699 \$735 \$771 \$807
Functions: A, B, E, J, K, L (<i>Function Key on pages</i> 18-19)	Height: Seat Depth: Seat Width: Adjustable Arms Width: Fixed Arms Width:	44 18 20 17-19½ 20	COM (upholstered back): COM (mesh back): Weight Rating:	2.0 1.0 300 lbs.	7	\$843

Seat to Floor Height:

Ship Weight (upholstered back): 63 (S)

Usable Seat Depth:

21¹/₂-24 Ship Weight (mesh back):

Cube (mesh back):

COM (mesh back):

Weight Rating:

Cube (upholstered back):

COM (upholstered back):

NOTES: See page 152 for arm packs.

HIWM2



MID-BACK Pneumatic Back Height Adjustment Synchro-tilt Tilt Tension Tilt Lock Seat Glide Functions:

A, B, D, E, J, A-D, L (Function Key on pages 18-19)

DIMENSIONS

DIMENSIONS

Mesh Back Width:

Mesh Back Height:

Depth:

Width:

Height:

Seat Depth:

Seat Width:

Upholstered Back Width: 181/2

Upholstered Back Height: 21-24

19

39

27

44

17-19

17-19½

20

20

Upholstered Back Width:	181/2	Seat to Flo
Upholstered Back Height:	21-24	Usable Se
Mesh Back Width:	19	Ship Weig
Mesh Back Height:	211/2-24	Ship Weig
Depth:	38	Cube (upł
Width:	27	Cube (me
Height:	461/2	COM (uph
Seat Depth:	17-19	COM (mes
Seat Width:	20	Weight Ra
Adjustable Arms Width:	17-19½	
Fixed Arms Width:	20	

FABRIC PRICE CODES

FABRIC PRICE CODES

8

9

10

11

12

L

\$990

\$1026

\$1062

\$1098

\$1134

\$1014

\$714

\$762

\$810

\$846

\$882

\$954

loor Height: eat Depth: ght (upholstered back): ght (mesh back): sholstered back): esh back): holstered back): esh back): Rating:	17¼-21¾ 16¼-18¼ 58 € 52 € 11.3 11.3 2.0 1.0 300 lbs.	1 2 3 4 5 6 7	\$670 \$718 \$766 \$802 \$838 \$874 \$910	8 9 10 11 12 L	\$946 \$982 \$1018 \$1054 \$1090 \$970
Rating:	300 lbs.				

171/4-213/4 1

15¼-17¼ **2**

58 **G**

11.3

11.3

2.0

1.0

300 lbs.

3

4

5

6 \$918

7

NOTES: See page 152 for arm packs.

HIWM3

MID-BACK Pneumatic Back Height Adjustment Synchro-tilt Back Angle Adjustment Tilt Tension Tilt Lock Seat Glide Functions: A, B, D, E, A-D, A-E, L

(Function Key on pages

Adjustable Arms Width: 18-19) Fixed Arms Width:

NOTES: See page 152 for arm packs.

HON Recommendation: HIWM2.A.H.M.CU__.T.SB - List Price \$745

Select Model Number	Select Arm Type	Select Caster/Glide	Select Back Type	Select Fabric	Select Frame	Select Base
	 N Armless F Fixed Arms - Black (+ \$65) A Height and Width Adjustable Arms (+ \$75) V All-Adjustable Arms (includes Pivot) (+ \$115) P Fixed Arms - Polished (+ \$150) 	H Hard Caster S Soft Caster (+ \$30)	U Upholstered M Mesh	See page 147	T Black	SB Standard Base PA Polished Aluminum (+ \$110)
HIWM1.	Α.	н.	Μ.	C U 1 0.	Τ.	SB

Icon Legend on page 1

HIEH1

EXECUTIVE HIGH-BACK

DIMENSIONS

FABRIC PRICE CODES

FABRIC PRICE CODES

Pneumatic	Depth:	38 ¹ /2	Arm Width:	20	1	\$626	8	\$902
Back Height Adjustment	Width:	27	Seat to Floor Height:	16 ³ /4-21 ¹ /4	2	\$674	9	\$938
Swivel	Height:	47 ¹ / ₂	Usable Seat Depth:	171/8	3	\$722	10	\$974
Tilt	Seat Depth:	18	Ship Weight:	56	4	\$758	11	\$1010
Tilt Tension	Seat Width:	20	Cube:	16.0	5	\$794	12	\$1046
Tilt Lock	Back Width:	20	COM:	2.5	6	\$830	L	\$926
Functions: A, B, E, F, K, L (Function Key on pages 18-19)	Back Height:	243/4-273/4	Weight Rating:	300 lbs.	7	\$866		
NOTES: See page 152 for arm pa	cks.							

HIEH2



EXECUTIVE HIGH-BACK	DIMENSION	IS			FA	BRIC PRI	CE CO	DES
Pneumatic Back Height Adjustment Synchro-tilt Tilt Tension Seat Glide Functions: A, B, D, E, J, A-D, L (Function Key on pages 18-19) NOTES: See page 152 for arm pa	Depth: Width: Height: Seat Depth: Seat Width: Back Width: Back Height: cks.	41 27 49 17-19 20 19½ 24¾-27¾	Arm Width: Seat to Floor Height: Usable Seat Depth: Ship Weight: Cube: COM: Weight Rating:	20 17-21½ 16½-18 61 16.0 2.5 300 lbs.	1 2 3 4 5 6 7	\$695 \$743 \$791 \$827 \$863 \$899 \$935	8 9 10 11 12 L	\$971 \$1007 \$1043 \$1079 \$1115 \$995
NOTES: See page 152 for arm pa	cks.							

HIEH3



EXECUTIVE HIGH-BACK DIMENSIONS

Pneumatic Back Height Adjustment Synchro-tilt Back Angle Adjustment Tilt Tension Seat Glide Functions: A, B, D, E, A-D, A-E, L (Function Key on pages 18-19)	Depth: Width: Height: Seat Depth: Seat Width: Back Width: Back Height:	45½ 27 49 17-19 20 19½ 24¾-27¾	Arm Width: Seat to Floor Height: Usable Seat Depth: Ship Weight: Cube: COM: Weight Rating:	20 17-21½ 15¼-17¼ 65 16.0 2.5 300 lbs.	1 2 3 4 5 6 7	\$737 \$785 \$833 \$869 \$905 \$941 \$977	8 9 10 11 12 L	\$1013 \$1049 \$1085 \$1121 \$1157 \$1037	
---	--	--	--	--	---------------------------------	---	-------------------------------	--	--

NOTES: See page 152 for arm packs.

HON Recommendation: HIEH1.F.H.U.CU__.T.SB - List Price \$691

Select Model Number	Select Arm Type	Select Caster/Glide	Select Back Type	Select Fabric	Select Frame	Select Base
	 N Armless F Fixed Arms - Black (+ \$65) A Height and Width Adjustable Arms (+ \$75) V All-Adjustable Arms (includes Pivot) (+ \$115) P Fixed Arms - Polished (+ \$150) 	H Hard Caster S Soft Caster (+ \$30)	U Upholstered	See page 147	T Black	SB Standard Base PA Polished Aluminum (+ \$110)
HIEH1.	F.	н.	U.	C U 1 0.	Τ.	SB



FABRIC PRICE CODES

8 \$926

\$998

\$950

9 \$962

10

11 \$1034 12 \$1070

L

HITS5

TASK STOOL

DIMENSIONS

Pneumatic Swivel Back Height Adjustment Adjustable Footrest	Upholstere Width: Upholstere Height:
Functions: A, B, E (Function Key on pages 18-19)	Mesh Back Mesh Back Depth: Width: Height: Seat Depth Seat Width

holstered Back		/
idth:	171/2	F
holstered Back		0
eight:	183/4-213/4	l
esh Back Width:	171/2	0
esh Back Height:	203/4-233/4	0
epth:	271/2	(
idth:	27	(
eight:	44	(
at Depth:	17	(
at Width:	19	١

	Adjustable Arms Width:	17-19 ¹ /2	1	\$650
	Fixed Arms Width:	20	2	\$698
	Seat to Floor Height:	235/8-335/8	3	\$746
13/4	Usable Seat Depth:	153/4	4	\$782
	Ship Weight (upholstered back):	56 G	5	\$818
233/4	Ship Weight (mesh back):	51 G	6	\$854
	Cube (upholstered back):	11.3	7	\$890
	Cube (mesh back):	11.3		
	COM (upholstered back):	2.0		
	COM (mesh back):	1.0		
	Weight Rating:	300 lbs.		

NOTES: See page 152 for arm packs.

HIWM8



TASK MID-BACK DIMENSIONS FABRIC PRICE CODES **Big and Tall** 28 \$1198 Depth: Arm Width: 23-251/2 1 8 \$1612 Pneumatic Width: 321/4 Seat to Floor Height: 171/8-203/8 2 \$1270 9 \$1666 Swivel-tilt 431/8 Usable Seat Depth: 191/2 10 \$1720 Height: 3 \$1342 Tilt Tension Seat Depth: 19½ Ship Weight: 60 4 \$1396 11 \$1774 Seat Width: 231/2 Cube: 16.0 5 \$1450 \$1828 Functions: A, E, F, K, L 12 Back Width: 231/2 COM: 3.0 6 \$1504 \$1798 L (Function Key on pages 18-19) Back Height: 23 Weight Rating: 450 lbs. 7 \$1558 NOTES: See page 152 for arm packs.

HON Recommendation: HITS5.A.H.M.CU__.T.SB - List Price \$725

HOW TO SPECIFY

Select Model Number	Select Arm Type	Select Caster/Glide	Select Back Type	Select Fabric	Select Frame	Select Base
	 N Armless F Fixed Arms - Black (+ \$65) A Height and Width Adjustable Arms (+ \$75) V All-Adjustable Arms (includes Pivot) (+ \$115) P Fixed Arms - Polished (+ \$150) 	 H Hard Caster S Soft Caster (+ \$30) A All Surface Caster (available on model HIWM8 only) H and S caster options not available on model HIWM8 	U Upholstered M Mesh	See page 147	T Black	SB Standard Base
HITS5.	Α.	Η.	Μ.	CU10.	Τ.	SB

151





evel () AB)

HIATA	ADJUSTABLE ARMS Height and Width	DIMENSIONS Adjustable Arms Width:	17-191⁄2	LIST PRICE \$117
	Functions: S (Function Key on pages 18-19)	Height from Seat: Ship Weight: Cube:	8-11 8 G 1.0	
ΗΙΑΑΑ	ALL-ADJUSTABLE ARMS	DIMENSIONS		LIST PRICE
	Height, Width, Depth and Pivot	Adjustable Arms Width: Height from Seat: Ship Weight: Cube:	17-20 7-11 8 © 1.0	\$158
HIFHA	FIXED HEIGHT ARMS	DIMENSIONS		LIST PRICE
~		Arm Width:	20	\$107
Del D		Height from Seat: Ship Weight: Cube:	9½ 7 S 1.0	
HIPAA	POLISHED ALUMINUM ARMS	Ship Weight:	7 9	LIST PRICE



IGNITION® 2.0 Options

ARM STYLE	CODE	DESCRIPTION	PRICE	MECHANISM	CODE	DESCRIPTION	PRICE
	Ν	Armless	+\$0		YO	Synchro-Tilt A, E, J, K, L	+ \$0
D D	F	Fixed Arms	+ \$65		Y1	Synchro-Tilt w/Seat Slider A, D, E, J, K, L	+ \$20
	A	Height and Width Adjustable Arms	+ \$75		Y2	Advanced Synchro-Tilt A, D, E, J, L, A-D	+ \$65
	v	All-Adjustable Arms (includes Pivot)	+ \$115		Y3	Synchro-Tilt with Independent Back Angle A, D, E, J, L, A-E	+ \$105
					S 1	Limited Synchro-Tilt A, E, J, K, L	+ \$0
	Ρ	Fixed Polished Aluminum Arms	+ \$150		*Only av	ailable on HITSM	
				LUMBAR	CODE	DESCRIPTION	PRICE
CASTERS	CODE	DESCRIPTION	PRICE		NL AL	No Lumbar Adjustable Lumbar	+ \$0 + \$30
OB)	Η	Hard Caster	+\$0		*Adjusta models	ble Lumbar not available on CA.	L 133 (FC)
OB	S	Soft Caster	+ \$30	BACK STYLE	CODE	DESCRIPTION	PRICE
Å	R	Roll Control Caster	+ \$50		ilira®-sti	retch mesh back options:	
OB)					IM IF IC IH IY	Black Fog Charcoal Chai Navy	+ \$0 + \$0 + \$0 + \$0 + \$0 + \$0
				BASE	CODE	DESCRIPTION	PRICE
					SB	Standard Base	+ \$0
					ΡΑ	Polished Aluminum	+ \$110
				FRAME	CODE	DESCRIPTION	PRICE

Black Frame

Titanium Frame

+ \$0

+ \$35

Т

ТΙ

IGNITION® 2.0 Dimensions

TASK DIMENSIONS

MODEL		HIWMM	HITLM	HITSM	HITLMKD	HIWMMKD
Overall Width Armless		21	20	20	20	21
Overall Width with Arms	А	27	26	26	26	27
Overall Depth		24	22	22	22	24
Overall Height	S1	-	-	52 ¹ / ₂	-	-
	Y0/Y1	433/4	401/2	-	401/2	433/4
	Y2	441/2	411/4	-	-	-
	Y3	441/2	411/4	-	-	-
	W5	451/4	411/2	-	-	-
Seat Width		20	18 ¹ /2	18 ¹ /2	181/2	20
Seat Depth (cushion)		21/2	21/2	21/2	21/2	21/2
Jsable Seat Depth	S1	-	-	16	-	-
	YO	173/4	16	-	16	173/4
	Y1	171/2-191/2	151/2-171/2	-	151/2-171/2	171/2-191/2
	Y2	161/4-191/4	15 ³ /4-18 ¹ /2	-	-	-
	Y3	161/2-191/2	161/4-183/4	-	_	-
	W5	171/2-20	16 ⁵ /8-18 ³ /4	-	_	_
Seat Height	S1	-	-	22 ⁷ /8-31 ³ /4	-	-
Seattheight	Y0/Y1	163/8-211/4	163/4-211/4	-	163/4-211/4	16 ³ /8-21 ¹ /4
	Y2	17 ¹ /8-21 ¹ /2	171/8-211/2	_	-	-
	Y3	171/2-211/2	173/4-213/4	_	_	_
	W5	16 ³ /4-21 ¹ /8	16 ³ /4-21 ¹ /2	-	_	_
Back Width	**5	19	171/2	171/2	17 ¹ /2	19
Back Height		29	251/2	251/2	251/2	29
Ship Weight Armless	S1	-	-	44	-	-
mp weight Anniess	YO	38	38	-	38	38
	Y1	38	38		38	38
	Y2	42	42	_	-	-
	Y3	42	42	_	_	_
	W5	45	43	_	_	
Ship Weight with Arms	S1	-	-	51	-	-
	YO	45	45	-	45	45
	Y1	45	45	_	45	45
	Y2	45	49		45	45
	Y3	53	52	-	-	_
		52				-
Vidth Between Arms	W5 F	52 20 ¹ ⁄ ₄	51	- 19	- 19	- 201/4
Muth Detween Arms	P	20% 201/4	19	19	19	20 ¹ / ₄
	A	24 ³ /8-27 ¹ /4	181/2-201/2	181/2-203/5	181/2-201/2	24 ³ / ₈ -27 ¹ / ₄
	V	121/2-271/2	11½-26½	111/2-263/5	11½-26½	121/2-271/2
Cube		11.1	11.1	11.1	5.6	6.3
COM		1.0	1.0	1.0	-	-
Weight Capacity		300 lbs	300 lbs	300 lbs	300 lbs	300 lbs



IGNITION® 2.0

HITLM



DIMENSIONS					FABRIC PRICE CODES				
Depth:	22	Seat to Floor Height:	16 ³ /4-21 ¹ /4	1	\$465	8	\$603		
Height:	401/2	Usable Seat Depth:	16	2	\$489	9	\$621		
Seat Depth:	16	Ship Weight (with arms):	45 S	3	\$513	10	\$639		
Seat Width:	18½	Ship Weight (armless):	38 S	4	\$531	11	\$657		
Back Width:	171/2	Cube:	11.1	5	\$549	12	\$675		
Back Height:	251/2	COM:	1.0	6	\$567	L	\$665		
Width (with arms):	26	Weight Rating:	300 lbs.	7	\$585				
Width (armless):	20								
Arm Width:	111/2-261/2								
	Height: Seat Depth: Seat Width: Back Width: Back Height: Width (with arms): Width (armless):	Depth:22Height:40½Seat Depth:16Seat Width:18½Back Width:17½Back Height:25½Width (with arms):26Width (armless):20	Depth:22Seat to Floor Height:Height:40½Usable Seat Depth:Seat Depth:16Ship Weight (with arms):Seat Width:18½Ship Weight (armless):Back Width:17½Cube:Back Height:25½COM:Width (with arms):26Weight Rating:Width (armless):2020	Depth:22Seat to Floor Height: $16\frac{3}{4}-21\frac{1}{4}$ Height: $40\frac{1}{2}$ Usable Seat Depth:16Seat Depth:16Ship Weight (with arms):45 9 Seat Width: $18\frac{1}{2}$ Ship Weight (armless):38 9 Back Width: $17\frac{1}{2}$ Cube:11.1Back Height: $25\frac{1}{2}$ COM:1.0Width (with arms):26Weight Rating:300 lbs.Width (armless):2020	Depth:22Seat to Floor Height: $16\frac{3}{4}-21\frac{1}{4}$ 1Height: $40\frac{1}{2}$ Usable Seat Depth: 16 2Seat Depth: 16 Ship Weight (with arms): 45 3Seat Width: $18\frac{1}{2}$ Ship Weight (armless): 38 4Back Width: $17\frac{1}{2}$ Cube: 11.1 5Back Height: $25\frac{1}{2}$ COM: 1.0 6Width (with arms): 26 Weight Rating: 300 lbs.7Width (armless): 20 20 300 100	Depth: 22 Seat to Floor Height: 16 ³ / ₄ -21 ¹ / ₄ 1 \$465 Height: 40 ¹ / ₂ Usable Seat Depth: 16 2 \$489 Seat Depth: 16 Ship Weight (with arms): 45 • 3 \$513 Seat Width: 18 ¹ / ₂ Ship Weight (armless): 38 • 4 \$531 Back Width: 17 ¹ / ₂ Cube: 11.1 5 \$549 Back Height: 25 ¹ / ₂ COM: 1.0 6 \$567 Width (with arms): 26 Weight Rating: 300 lbs. 7 \$585 Width (armless): 20 20 \$500 \$500 \$500	Depth: 22 Seat to Floor Height: $16\frac{3}{4}-21\frac{1}{4}$ 1 \$465 8 Height: 40½ Usable Seat Depth: 16 2 \$489 9 Seat Depth: 16 Ship Weight (with arms): 45 • 3 \$513 10 Seat Width: 18½ Ship Weight (armless): 38 • 4 \$531 11 Back Width: 17½ Cube: 11.1 5 \$549 12 Back Height: 25½ COM: 1.0 6 \$567 L Width (with arms): 26 Weight Rating: 300 lbs. 7 \$585 Width (armless): 20 300 lbs. 7 \$585		

Dimensions, weights and cubes shown above are for models using the Ignition® YO control only. See page 154 for all other control specifications.

HIWMM



TASK MID-BACK DIMENSIONS **FABRIC PRICE CODES** ilira*-stretch Mesh Back Seat to Floor Height: 16³/8-21¹/4 \$508 Depth: 24 1 8 \$646 Pneumatic Height: 433/4 Usable Seat Depth: 173⁄4 2 \$532 9 \$664 Swivel Seat Depth: 173/4 Ship Weight (with arms): 45 **G** 3 \$556 10 \$682 Synchro-tilt Seat Width: 20 Ship Weight (armless): 38 **G** 4 \$574 11 \$700 Tilt Tension Back Width: 19 11.1 5 \$592 \$718 Cube: 12 Tilt Lock Back Height: COM: \$708 29 1.0 6 \$610 L Optional Lumbar Support Width (with arms): 27 Weight Rating: 300 lbs. 7 \$628 Width (armless): 21 Arm Width: 12¹/₂-27¹/₂

Dimensions, weights and cubes shown above are for models using the Ignition® YO control only. See page 154 for all other control specifications.

HITSM



TASK LOW-BACK STOOL	DIMENSIONS					FABRIC PRICE CODES				
ilira*-stretch Mesh Back Pneumatic Swivel Synchro-tilt Tilt Tension Tilt Lock Optional Lumbar Support	Depth: Height: Seat Depth: Seat Width: Back Width: Back Height: Width (with arms): Width (armless):	22 52½ 16 18½ 17½ 25½ 26 20	Seat to Floor Height: Usable Seat Depth: Ship Weight (with arms): Ship Weight (armless): Cube: COM: Weight Rating:	227%-31¾ 16 51 € 44 € 11.1 1.0 300 lbs.	1 2 3 4 5 6 7	\$556 \$580 \$604 \$622 \$640 \$658 \$676	8 9 10 11 12 L	\$694 \$712 \$730 \$748 \$766 \$756		
	Arm Width:	20 11½-26 ³ /5								

Dimensions, weights and cubes shown above are for models using the Ignition[®] S1 control only. See page 154 for all other control specifications.

Not available in Polished Aluminum Base.

HON Recommendation: HIWMM.Y2.A.H.IM.CU__.AL.SB.T - List Price \$678

HOW TO SPECIFY

Select Model Number	Select Control Type	Select Arm Type	Select Caster	Select Mesh	Select Fabric	Select Lumbar	Select Base	Select Frame
	 Y0 Synchro-Tilt Y1 Synchro-Tilt w/ Seat Slider (+ \$20) Y2 Advanced Synchro-Tilt (+ \$65) Y3 Synchro-Tilt with Independent Back Angle (+ \$105) S1 Limited Synchro- Tilt (for HITSM only) Specify S1 for HITSM model ONLY 	 N Armless A Height and Width Adjustable Arms (+ \$75) V All-Adjustable Arms (includes pivot) (+ \$115) F Fixed Arms (+ \$65) P Fixed Arms - Polished (+ \$150) 	 H Hard Caster S Soft Caster (+ \$30) R Roll Control Caster (+ \$50) 	IM Black IF Fog IC Charcoal IH Chai IY Navy	See page 147	NL No Lumbar AL Adjustable Lumbar (+ \$30)	SB Standard Base PA Polished Aluminum (+ \$110)	T Black TI Titanium (+ \$35)
HITLM.	Y 2.	Α.	н.	I M .	CU10.	AL.	SB.	Т

155

7/2018 List Pricer HON

IGNITION® 2.0

	\bigcirc	\bigcirc	EZ		
	lcc	on Leg	gend o	n page 1	7

HITLMKD



TASK LOW-BACK

DIMENSIONS

ilira*-stretch Mesh Back	Depth:	22	Seat to Floor He
Pneumatic	Height:	401/2	Usable Seat Dep
Swivel	Seat Depth:	16	Ship Weight (wi
Synchro-tilt	Seat Width:	18½	Ship Weight (arı
Tilt Tension	Back Width:	171/2	Cube:
Tilt Lock	Back Height:	251/2	Weight Rating:
Optional Lumbar Support	Width (with arms):	26	
	Width (armless):	20	
	Arm Width:	11½-26½	
•			

eight: 16³/4-21¹/4 epth: 16 /ith arms): 45 🕑 rmless): 38 **G** 6.3 300 lbs.

- FABRIC PRICE CODES 1 \$425 2 \$449 3

 - \$473

Dimensions, weights and cubes shown above are for models using the Ignition® Y0 control only. See page 154 for all other control specifications.

HIWMMKD



TASK MID-BACK	DIMENSIONS				FA	BRIC PRICE CODES
ilira*-stretch Mesh Back Pneumatic Swivel Synchro-tilt Tilt Tension Tilt Lock Optional Lumbar Support	Depth: Height: Seat Depth: Seat Width: Back Width: Back Height: Width (with arms): Width (armless): Arm Width:	24 43 ³ ⁄ ₄ 17 ³ ⁄ ₄ 20 19 29 27 21 12 ¹ ⁄ ₂ -27 ¹ ⁄ ₂	Seat to Floor Height: Usable Seat Depth: Ship Weight (with arms): Ship Weight (armless): Cube: Weight Rating:	16 ³ ⁄ ₄ -21 ¹ ⁄ ₄ 17 ³ ∕ ₄ 45 € 38 € 5.6 300 lbs.	1 2 3	\$468 \$492 \$516

ol Iy specifications.


HON Recommendation: HIWMMKD.Y2.A.H.IM.CU__.AL.SB.T - List Price \$638

	elect odel Number	Select Control Type	Select Arm Type	Select Caster	Select Mesh	Select Fabric	Select Lumbar	Select Base	Select Frame
		 Y1 Synchro-Tilt w/ Seat Slider (+ \$20) Y2 Advanced Synchro-Tilt (+ \$65) 	A Height and Width Adjustable Arms (+ \$75)	H Hard Caster	IM Black IF Fog IC Charcoal	See page 147	NL No Lumbar AL Adjustable Lumbar (+ \$30)	SB Standard Base	T Black TI Titanium (+ \$35)
Η	IWMMKD.	Y 2 .	Α.	Η.	1 M .	C U 1 0.	AL.	SB.	Т





HI2ATA	ADJUSTABLE ARMS Height and Width Functions: S (Function Key on pages 18-19)	DIMENSIONS Adjustable Arms Width: Height from Seat: Ship Weight: Cube:	17-19½ 8-11 8 © 1.0	LIST PRICE \$117
HI2AAA	ALL-ADJUSTABLE ARMS Height, Width, Depth and Pivot	DIMENSIONS Adjustable Arms Width: Height from Seat: Ship Weight: Cube:	17-20 7-11 8 S 1.0	LIST PRICE \$158
HI2FHA	FIXED HEIGHT ARMS	DIMENSIONS Arm Width: Height from Seat: Ship Weight: Cube:	20 9½ 7 S 1.0	LIST PRICE \$107
HILMBR	LUMBAR SUPPORT	DIMENSIONS Ship Weight: Cube:	8 ම 1.0	LIST PRICE \$30



IGNITION® Guest Chair Options

ARM STYLE	CODE	DESCRIPTION	PRICE	BACK STYLE	CODE	DESCRIPTION	PRICE
	Ν	Armless	+\$0		U IM	Upholstered Black	+ \$0 + \$0
NN	F	Fixed Arms	+ \$30		if ic ih iy	Fog Charcoal Chai Navy	+ \$0 + \$0 + \$0 + \$0
CASTERS/ GLIDE	CODE	DESCRIPTION	PRICE	FRAME	CODE	DESCRIPTION	PRICE
OB	н	Hard Caster	+\$0		T BLCK PLAT PR8T	Black Textured Black Textured Platinum Metallic Textured Titanium	+ \$0 + \$0 + \$0 + \$35
OB	S	Soft Caster	+ \$20			cting PR8T, unit will be produ n colored arm caps, back frai	uced with
	Е	Glide	+ \$0		-		
	Casters	only available on HIGS6					



HIGCL	GUEST CHAIR	DIMENSIONS				FA	BRIC PRI	CE CO	DES
	Fixed Arms Glides	Depth: Width: Height: Seat Depth: Seat Width: Back Width: Back Height:	24 23 35½ 18 19½ 19½ 20	Arm Width: Seat to Floor Height: Usable Seat Depth: Ship Weight: Cube: COM: Weight Rating:	19¼ 18½ 16¾ 42 15.2 2.0 300 lbs.	1 2 3 4 5 6 7	\$439 \$487 \$535 \$571 \$607 \$643 \$679	8 9 10 11 12 L	\$715 \$751 \$787 \$823 \$859 \$739
HIL2L	TWO-SEAT LOUNGE	DIMENSIONS				FA	BRIC PRIC	CE CO	DES
	Fixed Arms Glides	Depth: Width: Height: Each Seat Depth: Each Seat Width: Each Back Width: Each Back Height:	$\begin{array}{c} 24\frac{1}{2} \\ 42\frac{3}{4} \\ 34\frac{1}{2} \\ 16\frac{3}{4} \\ 19\frac{1}{2} \\ 19\frac{1}{2} \\ 19\frac{1}{2} \\ 19\end{array}$	Arm Width: Seat to Floor Height: Usable Seat Depth: Ship Weight: Cube: COM: Weight Rating:	40 18½ 16¾ 96 37.1 3.5 300 lbs. (per seat)	1 2 3 4 5 6 7	\$1343 \$1427 \$1511 \$1574 \$1637 \$1700 \$1763	8 9 10 11 12 L	\$1826 \$1889 \$1952 \$2015 \$2078 \$2043
HILTL	THREE-SEAT LOUNGE	DIMENSIONS				FA	BRIC PRIC	CE CO	DES
	Fixed Arms Glides	Depth: Width: Height: Each Seat Depth: Each Seat Width: Each Back Width: Each Back Height:	24½ 64 34½ 18 19½ 19½ 19½	Arm Width: Seat to Floor Height: Usable Seat Depth: Ship Weight: Cube: COM: Weight Rating:	60¼ 18½ 16¾ 128 37.1 5.0 300 lbs. (per seat)	1 2 3 4 5 6 7	\$1689 \$1809 \$1929 \$2019 \$2109 \$2199 \$2289	8 9 10 11 12 L	\$2379 \$2469 \$2559 \$2649 \$2739 \$2689

HON Recommendation: HIGCL.E.U.CU__.T - List Price \$439

Select Model Number	Select Glide	Select Back Type	Select Fabric	Select Frame
	E Glide	U Upholstered	See page 147	T Black BLCK Textured Black PLAT Textured Platinum Metallic
HIGCL.	Ε.	U.	C U 1 0.	Т

GSA SIN 711-18

IGNITION®

ee 🖉 🗚 🚷 🗮
Icon Legend on page 17

HIB50	BARIATRIC LOUNGE	DIMENSION	NS			FA	BRIC PRI	CE CO	DES
	Fixed Arms Glides	Depth: Width: Height: Seat Depth: Seat Width: Back Width: Back Height:	25 ¹ / ₂ 33 ³ / ₈ 35 ³ / ₄ 18 ³ / ₄ 29 ³ / ₄ 29 19 ¹ / ₄	Arm Width: Seat to Floor Height: Usable Seat Depth: Ship Weight: Cube: COM: Weight Rating:	30 20 18 ³ / ₄ 70 27.5 2.5 500 lbs.	1 2 3 4 5 6 7	\$1280 \$1340 \$1400 \$1445 \$1490 \$1535 \$1580	8 9 10 11 12 L	\$1625 \$1670 \$1715 \$1760 \$1805 \$1780
НІНС	HIP CHAIR	DIMENSION	NS			FA	BRIC PRI	CE CO	DES
	Fixed Arms Glides	Depth: Width: Height: Seat Depth: Seat Width: Back Width:	23 24 ³ / ₄ 41 ⁵ / ₈ 16 ¹ / ₂ 18 ³ / ₄ 18 ¹ / ₄	Arm Width: Seat to Floor Height: Usable Seat Depth: Ship Weight: Cube: COM:	21½ 24⅔ 16½ 37 19.1 1.5	1 2 3 4 5 6	\$616 \$652 \$688 \$715 \$742 \$769	8 9 10 11 12 L	\$823 \$850 \$877 \$904 \$931 \$916

Select Model Number	Select Arm Type	Select Glide	Select Back Type	Select Fabric	Select Frame
	F Fixed Arms	E Glide	U Upholstered	See page 147	T Black BLCK Textured Black PLAT Textured Platinum Metallic
H I B 5 0.	F.	Ε.	U.	CU10.	т



FABRIC PRICE CODES

HIGS6

MULTI-PURPOSE

Four Legs

DIMENSIONS

Depth: Width: Height: Seat Depth: Seat Width: Back Width: Back Height:	21 ³ / ₄ 25 33 ¹ / ₂ 17 ³ / ₈ 18 ³ / ₄ 18 ¹ / ₄ 18 ¹ / ₈	Seat to Floor Height: Usable Seat Depth: Ship Weight (upholstered back): Ship Weight (mesh back): Cube (upholstered back): Cube (mesh back): COM (upholstered back):	18 ³ / ₈ 17 ³ / ₈ 28 15.1 15.1 1.5	1 2 3 4 5 6 7	\$416 \$452 \$488 \$515 \$542 \$569 \$596	8 9 10 11 12 L	\$623 \$650 \$677 \$704 \$731 \$716
Back Height: Arm Width:	181/8 211/2	COM (upholstered back): COM (mesh back): Weight Rating:	1.5 1.0 300 lbs.	7	\$596		

NOTES: Stacks 4-high.

Ganging brackets work with armless Guest/Multi-purpose models only.

HISB6	MULTI-PURPOSE	DIMENSION	IS			FA	BRIC PRIC	CE CO	DES
	Sled Base	Depth:	233/4	Seat to Floor Height:	183/8	1	\$416	8	\$623
		Width:	25	Usable Seat Depth:	173/8	2	\$452	9	\$650
		Height:	331/2	Ship Weight (upholstered back):	30	3	\$488	10	\$677
		Seat Depth:	173⁄8	Ship Weight (mesh back):	30	4	\$515	11	\$704
		Seat Width:	183/4	Cube (upholstered back):	15.1	5	\$542	12	\$731
		Back Width:	18¼	Cube (mesh back):	15.1	6	\$569	L	\$716
		Back Height:	181/8	COM (upholstered back):	1.5	7	\$596		
		Arm Width:	211/2	COM (mesh back):	1.0				
*				Weight Rating:	300 lbs.				

Ganging brackets work with armless Guest/Multi-purpose models only.

CAFÉ-HEIGHT STOOL DIMENSIONS FABRIC PRICE CODES HICS7 Four Legs Seat to Floor Height: 31 \$526 Depth: 23 1 \$733 8 Width: 25 Usable Seat Depth: 173/8 2 \$562 9 \$760 \$787 Height: 461/2 Ship Weight (upholstered back): 37 3 \$598 10 Seat Depth: Ship Weight (mesh back): 173/8 37 4 \$625 11 \$814 Seat Width: 183⁄4 Cube (upholstered back): 21.8 5 \$652 12 \$841 Back Width: 181/4 Cube (mesh back): 21.8 \$826 6 \$679 L Back Height: 18¹/₈ COM (upholstered back): 1.5 7 \$706 **21**¹/₂ Arm Width: COM (mesh back): 1.0 Weight Rating: 300 lbs. Ganging brackets work with armless Guest/Multi-purpose models only. HIGB1 **GANGING BRACKET** DIMENSIONS LIST PRICE

GDI			
	For Armless Guest Chairs24 per package	Ship Weight: 1 S Cube: 0.1	\$77

HON Recommendation: HIGS6.F.H.IM.CU__.T - List Price \$446

HOW TO SPECIFY

Select Model Number	Select Arm Type	Select Glide	Select Back Type	Select Fabric	Select Frame
	F Fixed Arms (+ \$30) N Armless	 E Glide H Hard Caster S Soft Caster (+ \$20) Casters available on HIGS6 only 	U Upholstered IM Black IF Fog IC Charcoal IH Chai IY Navy	See page 147	T Black BLCK Textured Black PLAT Textured Platinum Metallic PR8T Textured Titanium (+ \$35)
H I G S 6.	F.	н.	I M .	C U 1 0.	т

161

level			
	lcon Le	eaend o	n page 17

HIGSODF	

INCOOPE

ULTI-PURPOSE	U	Ľ	TI	-P	U	R	P	0	S	Е	
--------------	---	---	----	----	---	---	---	---	---	---	--

MULTI-PURPOSE

M

DIMENSIONS

DIMENSIONS

FABRIC	PRICE	CODES

FABRIC PRICE CODES

Add to Base Price Above

Seat

\$18

\$36

\$50

\$63

\$77

\$90

\$104

\$117

\$131

\$144

\$158

\$150

1 \$491

2 \$18

3 \$36

4

5 \$63

6 \$77

7 \$90

8 \$104

9 \$117

10 \$131

11 12 \$158

L

Back

\$50

\$144

\$150

Dual Fabric	Depth: Width:	21 ³ /4	Arm Width: Seat to Floor Height:	21 ¹ /2 18 ³ /2	1	\$491	
Four Legs	Width: Height: Seat Depth: Seat Width: Back Width: Back Height:	25 33½ 17¾ 18¾ 18¾ 18¼ 18⅛	Seat to Floor Height: Usable Seat Depth: Ship Weight (upholstered back): Cube (upholstered back): COM (back): COM (back): COM (seat): Weight Rating:	18¾ 17¾ 28 15.1 0.75 0.75 300 lbs.	2 3 4 5 6 7 8 9 10	d to Base Pri Back \$18 \$36 \$50 \$63 \$77 \$90 \$104 \$117 \$131	Seat \$18 \$36 \$50 \$63 \$77 \$90 \$104 \$117 \$131
NOTES: Stacks 4-high. Ganging brackets work with a	armless Guest/N	Multi-pur	pose models only.		11 12 L	\$144 \$158 \$150	\$144 \$158 \$150

21½

183/8

173/8

30

15.1

0.75

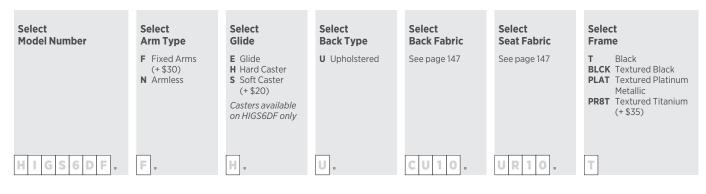
0.75

300 lbs.

HISB6DF **Dual Fabric** Depth: 233/4 Arm Width: Sled Base Width: 25 Seat to Floor Height: Height: 331/2 Usable Seat Depth: Seat Depth: 173/8 Ship Weight (upholstered back): Seat Width: 18³/4 Cube (upholstered back): Back Width: 18¼ COM (back): Back Height: 18¹/₈ COM (seat): Weight Rating:

Ganging brackets work with armless Guest/Multi-purpose models only.

HON Recommendation: HIGS6DF.F.H.U.CU__.UR__.T - List Price \$557





HICS7DF	CAFÉ-HEIGHT STOOL	DIMENSION	S			FA	BRIC PRIC	E CODES
	Dual Fabric Four Legs	Depth: Width: Height: Seat Depth: Seat Width: Back Width: Back Height:	23 25 46½ 17¾ 18¾ 18¾ 18¼ 18⅛	Arm Width: Seat to Floor Height: Usable Seat Depth: Ship Weight (upholstered back): Cube (upholstered back): COM (back): COM (seat): Weight Rating:	21½ 31 17¾ 37 21.8 0.75 0.75 300 lbs.	1 Add 2 3 4 5 6 7	\$601 d to Base Pri Back \$18 \$36 \$50 \$63 \$77 \$90	ice Above Seat \$18 \$36 \$50 \$63 \$77 \$90
U	Ganging brackets work with a	rmless Guest/M	1ulti-pur	pose models only.		9 10 11 12 L	\$104 \$117 \$131 \$144 \$158 \$150	\$104 \$117 \$131 \$144 \$158 \$150
HIGB1	GANGING BRACKET	DIMENSION	IS			LIS	T PRICE	
	For Armless Guest Chairs24 per package	Ship Weight: Cube:	1 G 0.1			\$77		

HON Recommendation: HICS7DF.F.H.U.CU__.UR__.T - List Price \$667

Select Model Number	Select Arm Type	Select Glide	Select Back Type	Select Back Fabric	Select Seat Fabric	Select Frame
	F Fixed Arms (+ \$30) N Armless	E Glide H Hard Caster S Soft Caster (+ \$20) Casters available on HIGS6DF only	U Upholstered	See page 147	See page 147	T Black BLCK Textured Black PLAT Textured Platinum Metallic PR8T Textured Titanium (+ \$35)
HICS7DF.	F.	н.	U.	C U 1 0.	U R 1 0.	Т

INSTIGATE[™] Mesh Guest Chairs

EZ

HVL518

GUEST	CHAIR	

DIMENSIONS

PRICE CODE

Leg Base Arms Stacks up to Four High	Depth: Width: Height: Seat Depth: Seat Width: Back Width: Back Height:	22 ¹ / ₄ 24 35 ³ / ₄ 17 ¹ / ₂ 18 ¹ / ₂ 17 ¹ / ₂ 19	Arm Width: Seat to Floor Height: Usable Seat Depth: Ship Weight: Cube: Weight Rating:	201⁄4 173⁄4 17½ 22.2 © 3.2 250 lbs.	Fabric	\$192
--	--	--	--	---	--------	-------

NOTES: Mesh back. Fixed arms. Double cross bar frame increases strength and durability. Stackable up to 4-high. Black fabric seat. HON 5-Year Limited Warranty.

HON Recommendation: HVL518.ES10 - List Price \$192

HVL508



GUEST CHAIR	DIMENSIO	NS			PRICE CODE	
Leg Base	Depth:	221/4	Back Height:	19	Fabric	\$172
Armless	Width:	24	Seat to Floor Height:	183/4		
Stacks up to Four High	Height:	35 ³ /4	Usable Seat Depth:	17½		
	Seat Depth:	17½	Ship Weight:	18.8 🕲		
	Seat Width:	18½	Cube:	3.1		
	Back Width:	17½	Weight Rating:	250 lbs.		

NOTES: Mesh back. Black fabric seat. Double cross bar frame increases strength and durability. Stackable up to 4-high. HON 5-Year Limited Warranty.

HON Recommendation: HVL508.ES10 - List Price \$172

HVL538



CAFÉ STOOL	DIMENSION	IS			PRICE CODE	
Leg Base	Depth:	233/4	Arm Width:	201/4	Fabric	
Arms	Width:	20½	Seat to Floor Height:	33 ¹ /8	Per Carton	\$516
	Height:	49 ³ /4	Usable Seat Depth:	17 ¹ / ₂	Single Unit	\$258.00
	Seat Depth:	171/2	Ship Weight:	44.5 S		
	Seat Width:	18½	Cube:	7.8		
	Back Width:	171/2	Weight Rating:	250 lbs.		
	Back Height:	19				

HON Recommendation: HVL538.ES10 - List Price \$516

HVL528



CAFÉ STOOL	DIMENSIO	NS			PRICE CODE	
Leg Base	Depth:	23 ³ /4	Back Height:	19	Fabric	
Armless	Width:	201/2	Seat to Floor Height:	331/8	Per Carton	\$475
	Height:	493/4	Usable Seat Depth:	171/2	Single Unit	\$237.50
	Seat Depth:	171/2	Ship Weight (armless):	40.0 S		
	Seat Width:	181/2	Cube (armless):	7.0		
	Back Width:	171⁄2	Weight Rating:	250 lbs.		
NOTES: Mesh back, Black fabri	c seat. Ships two	per carto	n. HON 5-Year Limited War	rantv.		

per carton. HON 5-Year Limited warranty

🚯 Instigate[™] HVL538 and HVL528 are ordered and shipped two (2) stools per carton. Pricing shown is per carton. Each set of two (one carton), must have the same fabric/frame color. Ordering 2 of any model will result in 2 cartons being shipped, giving you 4 stools. HON Recommendation: HVL528.ES10 - List Price \$475



INVITATION® 2110 SERIES



INVITATION® 2110 SERIES

Invitation brings the comforts of home into the workplace. Enjoy the simple pleasure of welcoming guests in arm chairs with integrated tables. Invitation guest chairs coordinate with Invitation lounge seating to make any space more comfortable and cohesive. Arrange in rows, groups or any configuration to suit your space or needs. The practical design and long-lasting comfort adds up to a stylish Invitation.





FEATURES

- Contoured back rest on guest chairs delivers ergonomic comfort.
- Floating back design enables easy cleaning.
- Guest chairs can be ganged together to create straight rows.
- Molded polymer seat shell increases comfort and durability.
- Solid hardwood in one of eight attractive finishes.
- Warranted for users up to 250 lbs.



INVITATION® 2110 Series Options

MODEL OPTIONS







Guest Chair Leg Base, Arms

Guest Chair Leg Base, Double Rail Arms

AVAILABLE FINISHES

Invitation® 2110 Series Seating is available in 8 wood finishes.

WOOD FINISHES
Bourbon Cherry (H)
Cognac (COGN)
Harvest (C)
Mahogany (N)
Mocha (MOCH)
Natural Maple (D)
Pinnacle (PINC)
Shaker Cherry (F)

HON BRANDED FABRICS

GRADE 1	GRADE 2	GRADE 3
Attire	Appoint Seating	In Season
Centurion	Clyde	Purl
Compass	Dotty	Silvertex™ Vinyl
Contourette Polyurethane	Rush	
Dapper	Seed	
Hamilton	Spin Seating	
Inertia	Whisper Vinyl	
Optic		

For a complete list of fabrics, including partnership fabrics, go to hon.com/fabricsandfinishes.

Reference Fabric Color Combinations on pages 20-24 for color codes and legend on page 21 for lead times. COM yardage shown is for Pattern Cut only. Contact Customer Service for Railroaded yardage requirements. For additional HON to Supply COM fabric grade pricing, go to **honready.hon.com** and click on the HON to Supply COM link.

For Fire Code model, availability and ordering method, refer to pages 28-31. Available on select models, contact HON Customer Support for availability.

GSA SIN 711-18



INVITATION® 2110 Series

H2111	GUEST CHAIR	DIMENSIO	NS			FA	BRIC PRI	CE CO	DES
\bigcirc	Leg Base	Depth:	22	Arm Width:	181/8	1	\$574	8	\$781
	Arms	Width:	23½	Seat to Floor Height:	18 ¹ /2	2	\$610	9	\$808
		Height:	33½	Usable Seat Depth:	17	3	\$646	10	\$835
		Seat Depth:	17	Ship Weight:	24	4	\$673	11	\$862
		Seat Width:	20	Cube:	15.0	5	\$700	12	\$889
		Back Width:	21	COM:	1.5	6	\$727	L	-
U		Back Height:	16	Weight Rating:	250 lbs.	7	\$754		
H2112	GUEST CHAIR	DIMENSIO	NS			FA	BRIC PRI	CE CO	DES
H2112	GUEST CHAIR	DIMENSIOI Depth:	NS 22	Arm Width:	187/8	FA 1	BRIC PRI \$630	CE CO 8	DES \$837
H2112				Arm Width: Seat to Floor Height:	18 ⁷ ⁄8 18½	FA 1 2			
	Leg Base	Depth:	22			1	\$630	8	\$837
H2112	Leg Base	Depth: Width:	22 23½	Seat to Floor Height:	181/2	1 2	\$630 \$666	8 9	\$837 \$864
	Leg Base	Depth: Width: Height:	22 23 ¹ / ₂ 33 ¹ / ₈	Seat to Floor Height: Usable Seat Depth:	18½ 17	1 2 3	\$630 \$666 \$702	8 9 10	\$837 \$864 \$891
	Leg Base	Depth: Width: Height: Seat Depth:	22 23½ 33⅛ 17	Seat to Floor Height: Usable Seat Depth: Ship Weight:	18½ 17 28	1 2 3 4	\$630 \$666 \$702 \$729	8 9 10 11	\$837 \$864 \$891 \$918
	Leg Base	Depth: Width: Height: Seat Depth: Seat Width:	22 23½ 33⅛ 17 20	Seat to Floor Height: Usable Seat Depth: Ship Weight: Cube:	18½ 17 28 15.0	1 2 3 4 5	\$630 \$666 \$702 \$729 \$756	8 9 10 11	\$837 \$864 \$891 \$918 \$945

HON Recommendation: H2111.MOCH.CU__ - List Price \$574

HOW TO SPECIFY

Select Model Number

H 2 1 1 1.

Select Finish See page 166

М

OCH.

Select Fabric See page 166



SEATING 7/2018 List Pricer HOD. 167

INVITATION® 2110 Series Connectors

H2141	CONNECTORS	DIMENSI	ONS			LIST PRICE
	for Model H2111 One connector per two chairs	Depth: Width: Height:	13 ¹⁵ ⁄16 4 ⁵ ⁄8 1	Ship Weight: Cube: Weight Rating:	2.0 9 0.3 300 lbs.	\$54
2142	CORNER TABLE CONNECTOR	DIMENSI	ONS			LIST PRICE
	for Model H2111	Depth: Width: Height:	28 28 17¼	Ship Weight: Cube: Weight Rating:	25.5 S 2.6 300 lbs.	\$482
)	Customer or dealer must att	ach leg to tab	le.			
2143	STRAIGHT TABLE CONNECTOR	DIMENSI	ONS			LIST PRICE
	for Model H2111	Depth: Width: Height:	17½ 21 17¼	Ship Weight: Cube: Weight Rating:	16.5 S 1.5 300 lbs.	\$348
2144	CONNECTORS	DIMENSI	ONS			LIST PRICE
	for Model H2112 One connector per two chairs	Depth: Width: Height:	13 ¹⁵ /16 4 ¹ /4 1 ⁵ /16	Ship Weight: Cube: Weight Rating:	2.0 S 0.3 300 lbs.	\$54
2145	CORNER TABLE CONNECTOR	DIMENSI	ONS			LIST PRICE
	for Model H2112	Depth: Width: Height:	28 28 17¼	Ship Weight: Cube: Weight Rating:	25.5 S 2.6 300 lbs.	\$482
39	Customer or dealer must att	ach leg to tab	le.			
12146	STRAIGHT TABLE CONNECTOR	DIMENSI	ONS			LIST PRICE
	for Model H2112	Depth: Width: Height:	17½ 21 17¼	Ship Weight: Cube: Weight Rating:	16.5 ⑤ 1.5 300 lbs.	\$348

HOW TO SPECIFY

168

Select Model Number	Select Finish			
	See page 166			
H 2 1 4 1.	н			
168 HON 7	7/2018 List Pricer	SEATING		

INVITATION® LOUNGE



INVITATION® LOUNGE

Welcome your guests in professional style. Enjoy the simple pleasure of relaxing on a sofa with a laptop or welcoming guests in plush arm chairs. The Invitation lounge collection combines gracefully sloping arms, tapered wood legs and the deepfoam comfort of separate seat cushions. Invitation lounge seating coordinates with Invitation 2110 Series guest seating and connecting tables to make any space more comfortable and cohesive.





FEATURES

- Transitional design blends contemporary lines and traditional details.
- Clean lines and refined scale easily adapt to any private office or lobby.
- Contemporary tapered legs are offered in Platinum metallic or Black finish.
- Impressive design and fine craftsmanship in an affordably priced lounge chair.
- Removable seat cushion is deeply padded for added comfort.
- Warranted for users up to 250 lbs.



INVITATION® Lounge Options

MODEL OPTIONS



HON BRANDED FABRICS

GRADE 1	GRADE 2	GRADE 3	GRADE L
Attire	Appoint Seating	In Season	Denver Leather
Centurion	Clyde	Purl	
Compass	Dotty	Silvertex [™] Vinyl	
Contourette Polyurethane	Rush		
Dapper	Seed		
Hamilton	Spin Seating		
Inertia	Whisper Vinyl		
Optic			

For a complete list of fabrics, including partnership fabrics, go to hon.com/fabricsandfinishes.

Reference Fabric Color Combinations on pages 20-24 for color codes and legend on page 21 for lead times. For additional HON to Supply COM fabric grade pricing, go to **honready.hon.com** and click on the HON to Supply COM link.

For Fire Code model, availability and ordering method, refer to pages 28-31. Available on select models, contact HON Customer Support for availability.





HFAA01	ARM CHAIR	DIMENSIO	NS			FA	BRIC PRIC	CO 3C	DES
		Depth: Width: Height: Seat Depth: Seat Width: Back Width: Back Height:	31½ 30 34 20 20 20 16	Arm Width: Seat to Floor Height: Usable Seat Depth: Ship Weight: Cube: COM: Weight Rating:	20 18 20 73 27.0 5.0 250 lbs.	1 2 3 4 5 6 7	\$1670 \$1790 \$1910 \$2000 \$2090 \$2180 \$2270	8 9 10 11 12 L	\$2360 \$2450 \$2540 \$2630 \$2720 \$2670
HFAL02	LOVE SEAT	DIMENSIO	NS			FA	BRIC PRIC	CE CO	DES
		Depth: Width: Height: Seat Depth: Seat Width: Back Width: Back Height:	31 ³ /4 50 ¹ /4 34 ¹ /4 20 40 ¹ /4 40 ¹ /4 16	Arm Width: Seat to Floor Height: Usable Seat Depth: Ship Weight: Cube: COM: Weight Rating:	40¼ 18 20 112 55.7 6.5 250 lbs.	1 2 3 4 5 6 7	\$2295 \$2451 \$2607 \$2724 \$2841 \$2958 \$3075	8 9 10 11 12 L	\$3192 \$3309 \$3426 \$3543 \$3660 \$3595
HFAS03	SOFA	DIMENSIO	NS			FA	BRIC PRIC	CE CO	DES
		Depth: Width: Height: Seat Depth: Seat Width: Back Width: Back Height:	32 70 ¹ / ₂ 34 ¹ / ₂ 20 60 ¹ / ₂ 60 ¹ / ₂ 16	Arm Width: Seat to Floor Height: Usable Seat Depth: Ship Weight: Cube: COM: Weight Rating:	60½ 18 20 140 72.0 8.5 250 lbs.	1 2 3 4 5 6 7	\$2920 \$3124 \$3328 \$3481 \$3634 \$3787 \$3940	8 9 10 11 12 L	\$4093 \$4246 \$4399 \$4552 \$4705 \$4620

HON Recommendation: HFAA01.PNS__.T.BC - List Price \$1790

Select Model Number	Select Fabric	Select Leg Color	Select Carton Option
	See page 170	T Black T1 Platinum Metallic	BC Carton
HFAA01.	PN5007.	Τ.	ВС

LOTA®



LOTA[®]

If you're looking for all-day comfort without breaking the bank, look no further than Lota. This mesh back family of task and guest chairs offer advanced features for customizable comfort that make it an upscale choice at an affordable price. Lota's control mechanism uses your own weight to provide perfect balance while reclining, and the pivoting arms put upper body support right where it's needed. If you sit for hours on end, put yourself in more control over your comfort.







FEATURES

- Weight-activated control responds naturally to your body's movements without any adjustments.
- 3-way arms adjust to various heights, depths and pivot positions.
- Multi-purpose chairs feature black arms and base.
- One-touch seat height adjustment easily moves the seat up and down.
- Tilt tension controls the rate and ease of recline.
- Tilt lock allows the user to lock out the tilt function.
- 360-degree swivel provides freedom of movement in any direction.
- Polished Aluminum arms and base available on Models H2283 and H2284.
- Models H2281 and H2283 available in black, charcoal and navy fabrics.
- Models H2282 and H2284 available in hundreds of HON fabric options.
- H2285 available in black fabric only.
- Multi-purpose chairs stack four high on the floor.
- Warranted for users up to 275 lbs.



MODEL OPTIONS

H2281



Mid-Back Work (Mesh Back)

Pneumatic, Tilt Lock, Weight Activated Control, Height, Depth, Pivot Adjustable Arms, Black Arms and Base



Mid-Back Work (Mesh Back)

Pneumatic, Tilt Lock, Weight Activated Control, Height, Depth, Pivot Adjustable Arms, Polished Aluminum Arms, Base, and Back Upright

H2285



FRAME

Multi-Purpose (Mesh Back)

4-Leg Stacking Frame, Fixed Arms

H2282





Mid-Back Work (Mesh Back)

Pneumatic, Tilt Lock, Weight Activated Control, Height, Depth, Pivot Adjustable Arms, Black Arms and Base

Mid-Back Work (Mesh Back)

Pneumatic, Tilt Lock, Weight Activated Control, Height, Depth, Pivot Adjustable Arms, Polished Aluminum Arms, Base, and Back Upright

CASTERS	CODE	DESCRIPTION	PRICE
OB)	н	Hard Caster	+\$0
	S	Soft Caster	+ \$30
	* • •		

*Casters available on H2282 and H2284 only

CODE	DESCRIPTION	PRICE
т	Black	+ \$0
*Availabl	e on H2281 and H2282 only	
ΡΑ	Polished Aluminum	+ \$0
*Availabl	e on H2283 and H2284 only	

SEATING 7/2018 List Pricer **HON**. 173

LOTA[®] Fabric Options

LOTA® MID-BACK WORK H2281/H2283

GRADE 1
Black Fabric
Charcoal Fabric
Navy Fabric

GRADE 2 GRADE 3

For a complete list of fabrics, including partnership fabrics, go to hon.com/fabricsandfinishes.

Reference Fabric Color Combinations on pages 20-24 for color codes and legend on page 21 for lead times.

Ø For Fire Code model, availability and ordering method, refer to pages 28-31. Available on select models, contact HON Customer Support for availability.

LOTA® MID-BACK WORK H2282/H2284 HON BRANDED FABRICS

GRADE 1	GRADE 2	GRADE 3
Attire	Appoint Seating	In Season
Centurion	Clyde	Purl
Compass	Dotty	Silvertex™ Vinyl
Contourette Polyurethane	Rush	
Dapper	Seed	
Hamilton	Spin Seating	
Inertia	Whisper Vinyl	
Optic		

For a complete list of fabrics, including partnership fabrics, go to hon.com/fabricsandfinishes.

Reference Fabric Color Combinations on pages 20-24 for color codes and legend on page 21 for lead times. For additional HON to Supply COM fabric grade pricing, go to **honready.hon.com** and click on the HON to Supply COM link.

For Fire Code model, availability and ordering method, refer to pages 28-31. Available on select models, contact HON Customer Support for availability.

MULTI-PURPOSE H2285 HON BRANDED FABRICS

GRADE 1 Black Fabric GRADE 3

GRADE 2

For a complete list of fabrics, including partnership fabrics, go to hon.com/fabricsandfinishes.

Reference Fabric Color Combinations on pages 20-24 for color codes and legend on page 21 for lead times.

For Fire Code model, availability and ordering method, refer to pages 28-31. Available on select models, contact HON Customer Support for availability.

OPEN MARKE





H2281	MID-BACK WORK CHAIR	DIMENSIO	NS			LIST PRICE
	Mesh Back Pneumatic Tilt Lock Weight Activated Control Height, Depth, Pivot Adjustable Arms Black Arms and Base	Depth: Width: Height: Seat Depth: Seat Width: Back Width: Back Height:	27 ³ / ₄ 26 ³ / ₄ 43 ¹ / ₂ 17 ¹ / ₄ 19 ¹ / ₂ 17 ³ / ₄ 23 ¹ / ₂	Arm Width: Seat to Floor Height: Usable Seat Depth: Ship Weight: Cube: Weight Rating:	201⁄8 17%-211⁄8 17¼ 50 € 6.5 250 lbs.	\$575
ବି ∐ ବି ଭ	Functions: A, E, F, L, Q (Function Key on pages 18-19)					
	Black Mesh back only.					
H2283	MID-BACK WORK CHAIR	DIMENSIO	NS			LIST PRICE
	Mesh Back Pneumatic Tilt Lock Weight Activated Control Height, Depth, Pivot Adjustable Arms Polished Aluminum Arms, Base, and Back Upright	Depth: Width: Height: Seat Depth: Seat Width: Back Width: Back Height:	27 ³ /4 26 ³ /4 43 ³ /8 17 ¹ /4 19 ¹ /2 17 ³ /4 23 ¹ /2	Arm Width: Seat to Floor Height: Usable Seat Depth: Ship Weight: Cube: Weight Rating:	20¼ 17-21 17¼ 53 € 6.5 250 lbs.	\$706
CP	Functions: A, E, F, L, Q (Function Key on pages 18-19)					

Black Mesh back only.

HON Recommendation: H2281.VA10.T - List Price \$575

Select Model Number	Select Fabric	Select Frame
	VA10 Black FabricVA19 Charcoal FabricVA90 Navy Fabric	 T Black (available on model H2281 only) PA Polished Aluminum (available on model H2283 only)
H 2 2 8 1.	V A 1 0.	Т
H 2 2 8 3 .	VA10.	ΡΑ

OPEN MARKET

LOTA®

	ABI	EZ
on Legend	on pa	ge 17

H2282	MID-BACK WORK CHAIR	DIMENSION	IS			FA	BRIC PRI	CE CO	DES
	Mesh Back Pneumatic Tilt Lock Weight Activated Control Height, Depth, Pivot Adjustable Arms Black Arms and Base	Depth: Width: Height: Seat Depth: Seat Width: Back Width: Back Height:	27 ³ / ₄ 26 ³ / ₄ 43 ¹ / ₂ 17 ¹ / ₄ 19 ¹ / ₂ 17 ³ / ₄ 23 ¹ / ₂	Arm Width: Seat to Floor Height: Usable Seat Depth: Ship Weight: Cube: Weight Rating:	20⅓ 17⅓-21⅓ 17¼ 50 € 6.5 250 lbs.	1 2 3 4 5 6 7	\$632 \$656 \$680 \$698 \$716 \$734 \$752	8 9 10 11 12 L	\$770 \$788 \$806 \$824 \$842 —
ଦ୍ୟା ଦ୍ୟ	Functions: A, E, F, L, Q (Function Key on pages 18-19)								
	Black Mesh back only.								
H2284	MID-BACK WORK CHAIR	DIMENSION	NS			FA	BRIC PRI	CE CO	DES
	Mesh Back Pneumatic Tilt Lock Weight Activated Control Height, Depth, Pivot Adjustable Arms Polished Aluminum Arms, Base, and Back Upright Functions: A, E, F, L, Q (Function Key on pages 18-19) Black Mesh back only.	Depth: Width: Height: Seat Depth: Seat Width: Back Width: Back Height:	27 ³ / ₄ 26 ³ / ₄ 43 ³ / ₈ 17 ¹ / ₄ 19 ¹ / ₂ 17 ³ / ₄ 23 ¹ / ₂	Arm Width: Seat to Floor Height: Usable Seat Depth: Ship Weight: Cube: Weight Rating:	20 ¹ ⁄ ₄ 17-21 17 ¹ ⁄ ₄ 53 © 6.5 250 lbs.	1 2 3 4 5 6 7	\$761 \$785 \$809 \$827 \$845 \$863 \$881	8 9 10 11 12 L	\$899 \$917 \$935 \$953 \$971 —

HON Recommendation: H2282.H.CU__.T - List Price \$632

Select Model Number	Select Caster	Select Fabric	Select Frame
	H Hard CasterS Soft Caster (+ \$30)	See page 174	 T Black (available on model H2282 only) PA Polished Aluminum (available on model H2284 only)
H 2 2 8 2.	н.	C U 1 0.	Т
H 2 2 8 4	н.	C U 1 0.	PA



LOTA®

H2285

MULTI-PURPOSE CHAIR

4-Leg Stacking Frame Fixed Arms

Mesh Back

DIMENSIONS

Seat Depth: 17³/₄

Seat Width: 187/8

Back Width: 171/8

Back Height: 17³⁄₄

Depth:

Width:

Height:

\$313

191/8

191/8

173⁄4

20 **G**

250 lbs.

2.8





NOTES: Casters and glides ship packaged together for customer's assembly choice. Stacks 4-high on floor. Available in VA10 Black fabric seat and Black frame only. Black Mesh back only.

243/4

23

341/2

Arm Width:

Ship Weight:

Weight Rating:

Cube:

Seat to Floor Height:

Usable Seat Depth:

HOW TO SPECIFY

Select Model Number

285

2



11

Select Frame
T Black

T.

MOTIVATE® CHAIRS



MOTIVATE® CHAIRS

A presentation in the morning. A training session in the afternoon. Today's multipurpose spaces are in constant flux, and need an adaptable seating solution that delivers instant comfort for all, while easily moving around to support various activities. Motivate task chairs, stacking/nesting chairs and guest chairs create a streamlined collection of seating that intuitively responds to your body's natural movements and curves. Whether sitting for five minutes or five hours, when you Motivate your team you put everyone at ease.











FEATURES

- Choose plastic, upholstered or ilira®-stretch mesh back.
- Easily move chairs around the space for quick rearrangement.
- HMN1 nesting/stacking chairs stack four high on the floor.
- HMS1 sled base chairs stack 12 high on the floor or 40 high on a cart.
- HMS2 sled base chairs stack six high on the floor.
- Dynamic flex-zone motion in seat and back provides balance and lumbar support.
- Model HMT5 task stool features an adjustable footring.
- Plastic shell is available in 13 colors.
- Available in hundreds of quality HON fabrics.
- Warranted for users up to 300 lbs.

TASK CHAIR FEATURES

- One-touch seat height adjustment easily moves the seat up and down.
- 360-degree swivel provides freedom of movement in any direction.
- Warranted for users up to 300 lbs.

MOTIVATE[®] Task Chair Options

MODEL OPTIONS

HMT1



Flex-back Upholstered Seat. Pneumatic, Swivel

Flex-back

Upholstered Seat. Pneumatic, Swivel Adjustable Ecotring

PS

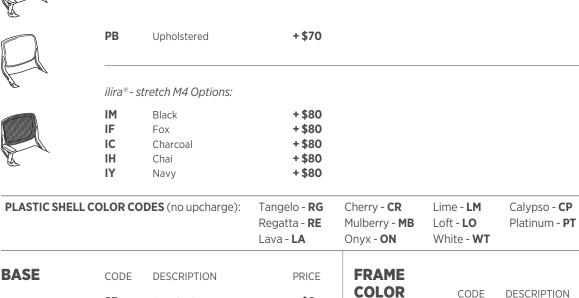
SB

Plastic Shell

Standard Base

	/	Adjustable Footning		1			
ARM STYLE	CODE	DESCRIPTION	PRICE	CASTERS	CODE	DESCRIPTION	PRICE
	N	Armless	+\$0	OB	н	Hard Caster	+ \$0
	A	Adjustable Arms	+ \$70	- CB	S	Soft Caster	+ \$30
BACK STYLE	CODE	DESCRIPTION	PRICE				
	Plastic/	Upholstered Options:					





+\$0

+\$0



7/2018 List Pricer HON SEATING

Т

Black

Surf - BU

Shadow - SD

PRICE

+ \$0

MOTIVATE[®] Task Chair Fabric Options

HON BRANDED FABRICS

GRADE1	GRADE 2	GRADE 3	GRADE L
Attire	Appoint Seating	In Season	Denver Leather
Centurion	Clyde	Purl	
Compass	Dotty	Silvertex [™] Vinyl	
Contourette Polyurethane	Rush		
Dapper	Seed		
Hamilton	Spin Seating		
Inertia	Whisper Vinyl		
Optic			

For a complete list of fabrics, including partnership fabrics, go to hon.com/fabricsandfinishes.

Reference Fabric Color Combinations on pages 20-24 for color codes and legend on page 21 for lead times.

For Fire Code model, availability and ordering method, refer to pages 28-31. Available on select models, contact HON Customer Support for availability.



MOTIVATE[®] Task Chairs

HMT1

TASK C

B

TASK CHAIR	DIMENSIO	NS			FA	BRIC PRI	CE CO	DES
Flex-back	Depth:	27 ¹ / ₂	Seat to Floor Height:	17-22 ¹ /8	1	\$422	8	\$629
Upholstered Seat	Width:	27 ¹ /2	Usable Seat Depth:	18	2	\$458	9	\$656
Pneumatic	Height:	371/2	Ship Weight (upholstered back):	39 G	3	\$494	10	\$683
Swivel	Seat Depth:	18	Ship Weight (plastic/mesh back):	38 S	4	\$521	11	\$710
	Seat Width:	171/2	Cube (upholstered back):	10.0	5	\$548	12	\$737
	Back Width:	191/2	Cube (plastic/mesh back):	10.0	6	\$575	L	\$722
	Back Height:	173/4	COM (upholstered back):	1.5	7	\$602		
	Arm Width:	181⁄2-20	COM (plastic/mesh back):	1.0				
			Weight Rating:	300 lbs.				

() When a Plastic Shell (PS) or Upholstered Back (PB) option is chosen, you must select a shell color. If the mesh back option is chosen, the shell color is not specified. CA Technical Bulletin 133 compliant shells available in LA-Lava ONLY, ordering instructions below.



TASK STOOL	DIMENSIO	NS			FA	BRIC PRI	CE CO	DES
Flex-back Upholstered Seat Pneumatic Swivel Adjustable Footring	Depth: Width: Height: Seat Depth: Seat Width: Back Width: Back Height: Arm Width:	281/4 281/4 501/2 18 171/2 191/2 173/4 181/2-20	Seat to Floor Height: Usable Seat Depth: Ship Weight (upholstered back): Ship Weight (plastic/mesh back): Cube (upholstered back): Cube (plastic/mesh back): COM (upholstered back): COM (plastic/mesh back): Weight Rating:	22 ⁷ /s-32 ⁵ /s 18 44 S 10.0 10.0 10.0 1.5 1.0 300 lbs.	1 2 3 4 5 6 7	\$480 \$516 \$552 \$579 \$606 \$633 \$660	8 9 10 11 12 L	\$687 \$714 \$741 \$768 \$795 \$780

NOTES: Stool model has adjustable footring.

(1) When a Plastic Shell (PS) or Upholstered Back (PB) option is chosen, you must select a shell color. If the mesh back option is chosen, the shell color is not specified. CA Technical Bulletin 133 compliant shells available in LA-Lava ONLY, ordering instructions below.

HON Recommendation: HMT1.A.H.IM.CU__.SB.T - List Price \$572

Select Model Number	Select Arm Type	Select Caster	Select Back Type/Color	Select Fabric	Select Base	Select Frame
	A Adjustable Arms (+\$70) N Armless	H Hard Caster S Soft Caster (+ \$30)	PS Plastic Shell PB Upholstered (+\$70) If PS or PB options are chosen, select shell color: Plastic Shell Colors RG Tangelo LO Loft CR Cherry PT Platinum LM Lime SD Shadow CP Calypso LA Lava BU Surf ON Onyx RE Regatta WT White MB Mulberry ilira®-stretch M4 options (+\$80) IM Black IH Chai IF Fog IY Navy IC Charcoal	See page 180	SB Standard Base	T Black
H M T 1.	Α.	Η.	1 M .	C U 1 0.	SB.	т
H M T 1.	Α.	н.	PSLA.	C U 1 0.	SB.	Т

MOTIVATE[®] High-Density Sled Base Chair Options

MODEL OPTIONS





High-Density Stacker Sled Leg Base High-Density Stacker Upholstered Seat, Sled Leg Base

ARM STYLE	CODE	DESCRIPTION	PRICE	FRAME	CODE	DESCRIPTION		PRICE
×	F	Fixed Arms	+\$30		Y BLCK PLAT	Chrome Textured Black Textured Platinun	n Metallic	+ \$0 + \$0 + \$0
R	N	Armless	+\$0					
PLASTIC SHELL C	OLOR CO	DES (no upcharge):	Tangelo - RG Regatta - RE Lava - LA	Cherry - CR Mulberry - MB Onyx - ON	Lime - LM Loft - LO White - WT	Calypso - CP Platinum - PT	Surf - Bl Shadow	
CA Technical Bull	etin 133 cor	npliant shells available in	all 13 shell colors (n	o upcharge).				

HON BRANDED FABRICS

GRADE 1	GRADE 2	GRADE 3	GRADE L
Attire	Appoint Seating	In Season	Denver Leather
Centurion	Clyde	Purl	
Compass	Dotty	Silvertex [™] Vinyl	
Contourette Polyurethane	Rush		
Dapper	Seed		
Hamilton	Spin Seating		
Inertia	Whisper Vinyl		
Optic			

For a complete list of fabrics, including partnership fabrics, go to hon.com/fabricsandfinishes.

Reference Fabric Color Combinations on pages 20-24 for color codes and legend on page 21 for lead times.

For Fire Code model, availability and ordering method, refer to pages 28-31. Available on select models, contact HON Customer Support for availability.



MOTIVATE[®] High-Density Sled Base Chairs

HMS1

HIGH-DENSITY STACKER	DIMENSION	IS			LIST PRICE PER CARTON
Sled Leg Base	Depth: Width: Height: Seat Depth: Seat Width: Back Width: Back Height:	23 21 32 ¹ ⁄ ₄ 18 ¹ ⁄ ₄ 17 ³ ⁄ ₄ 17 ¹ ⁄ ₄ 18	Arm Width: Seat to Floor Height: Usable Seat Depth: Ship Weight: Cube: Weight Rating:	18½ 17¾ 18¼ 72 15.2 300 lbs.	\$781 (reference single unit @ \$195.25

NOTES: HMS1 shells are CA Technical Bulletin 133 compliant (no upcharge). HMS1 Sled Base chairs stack 12-high on the floor, or 40-high on the chair cart model HMSCART. Field installed glides snap-on using existing locations on the sled base frames.

I HMS1 is not available in FC. Ganging Chair Glides are designed for use on armless models of the Motivate® High-Density Sled Base Chairs only. Not for use on models specified with arms.

HMS2



HMSCART

HIGH-DENSITY STACKER	DIMENSION	IS			FA	BRIC PRI	CE CO	DES
Upholstered Seat Sled Leg Base	Depth: Width: Height: Seat Depth: Seat Width: Back Width: Back Height:	23 21 32½ 18¼ 17¾ 17¼ 17½	Arm Width: Seat to Floor Height: Usable Seat Depth: Ship Weight: Cube: COM (per 4 pack): Weight Rating:	18½ 18¼ 18¼ 80 15.2 1.6 300 lbs.	1 2 3 4 5 6 7	\$1033 \$1057 \$1081 \$1099 \$1117 \$1135 \$1153	8 9 10 11 12 L	\$1171 \$1189 \$1207 \$1225 \$1243 \$1233

NOTES: HMS2 Sled Base chairs stack 6-high on the floor. Field installed glides snap-on using existing locations on the sled base frames. Ganging Chair Glides are designed for use on armless models of the Motivate® High-Density Sled Base Chairs only. Not for use on models specified with arms. Upholstered seat model HMS2 is not designed to be stacked on the HMSCART.

🚯 Motivate® Sled Base Chairs are ordered and shipped four (4) chairs per carton. Pricing shown is per carton. Each set of four chairs (one carton), must have the same shell/frame color combination. Ordering 2 of Model HMS1, HMS2 will result in 2 cartons being shipped, giving you 8 chairs.

CART FOR HMS1 STACKING CHAIRS	DIMENSION	IS			LIST PRICE
CHAIRS	Depth: Width: Height:	34¼ 21¾ 36⅔	Ship Weight: Cube:	40 7.8	\$448

NOTES: Holds up to 40 Stacking Chairs.

HON Recommendation: HMS1.N.ON.Y - List Price \$781

Select Model Number	Select Arm Type	Select Shell Color	Select Fabric	Select Frame
	F Fixed Arms (+ \$30 per chair) N Armless	RGTangeloLOLoftCRCherryPTPlatinumLMLimeSDShadowCPCalypsoLALavaBUSurfONOnyxRERegattaWTWhite	See page 182 Not specified for HMS1 models	Y Chrome BLCK Textured Black PLAT Textured Platinum Metallic
H M S 1.	Ν.	0 N .		BLCK
H M S 2.	N .	0 N .	C U 1 0.	BLCK

MOTIV High-D		Base Chairs	OPEN MARKET
HMSGLD	 GLIDES FOR MOTIVATE* HIGH-DENSITY STACKER Kit includes 48 glides for 12 chairs Field installed Snap-on using existing locations on frames 	DIMENSIONS Ship Weight: 1 Cube: 0.2	LIST PRICE \$61
HMSFLTGLD	FELT GLIDES FOR MOTIVATE* HIGH-DENSITY STACKER • Kit includes 48 glides for 12 chairs • Field installed • Snap-on using existing locations on frames	DIMENSIONS Ship Weight: 1 O Cube: 0.2	LIST PRICE \$159
HMSSTLGLD	STEEL GLIDES FOR MOTIVATE" HIGH-DENSITY STACKER • Kit includes 48 glides for 12 chairs • Field installed • Snap-on using existing locations on frames	DIMENSIONS Ship Weight: 1 Cube: 0.2	LIST PRICE \$159
HMSGANG	GANGING CONNECTORS FOR MOTIVATE* HIGH- DENSITY STACKER • 48 ganging connectors • Requires 4 connectors per ganging connection • For use on HMS1.N and HMS2.N only (armless models) • Field installed • Snap-on using existing	DIMENSIONS Ship Weight: 1 Cube: 0.2	LIST PRICE \$116

• Snap-on using existing locations on frames

HOW TO SPECIFY

Select Model Number

MOTIVATE[®] 4-Leg Chair Options

MODEL OPTIONS

HMG1	I	HMG2	HM	G5		HMG7)			
	c					K				
Stack Chair		Stack Chair		é-Height S	Stool		leight Stoo			
Four Legs, Set of 2		Four Legs, Upholstered Seat, Set of 2	Fou	ır Legs		Four L Seat	egs, Uphols	stered		
ARM STYLE	CODE	DESCRIPTION		PRICE	CASTER	S/				
I	F	Fixed Arms		+ \$30	GLIDES		CODE	DESCRIPTION		PRICE
R					()		Н	Hard Caster		+ \$0
1	N	Armless		+ \$0			S	Soft Caster		+ \$20
					OM		*Casters	only available on HM	IG1 and HMG	2
FRAME	CODE	DESCRIPTION		PRICE			E F R	Standard Nylon G Felt Glide Rubber Glide	lide	+ \$0 + \$30 + \$30
	BLCK PLAT	Textured Black Textured Platinum Me		+ \$0 + \$0			т	Steel Glide		+ \$30
		DES (no upcharge):	Tangel Regatt Lava - I all 13 shell	a - RE L A	Cherry - CR Mulberry - MB Onyx - ON upcharge).	Lo	ne - LM ft - LO hite - WT	Calypso - CP Platinum - PT	Surf - BU Shadow -	

HON BRANDED FABRICS

Appoint Seating Clyde Dotty Rush	In Season Purl Silvertex™ Vinyl	Denver Leather
Dotty		
	Silvertex [™] Vinyl	
Duch		
Rusii		
Seed		
Spin Seating		
Whisper Vinyl		
	Spin Seating	Spin Seating

For a complete list of fabrics, including partnership fabrics, go to hon.com/fabricsandfinishes.

Reference Fabric Color Combinations on pages 20-24 for color codes and legend on page 21 for lead times.

For Fire Code model, availability and ordering method, refer to pages 28-31. Available on select models, contact HON Customer Support for availability.



MOTIVATE[®] 4-Leg Chairs

HMG1

STACK CHAIR Four Legs

Set of 2

DIMENSIONS

Depth:	23
Width:	21
Height:	32½
Seat Depth:	18¼
Seat Width:	17³⁄4
Back Width:	171⁄4
Back Height:	18

18 17³/₄ 18¹/₄ 38 13.0 300 lbs.

LIST PRICE PER CARTON

\$528

(reference single unit @ \$264.00

NOTES: HMG1 shells are CA Technical Bulletin 133 compliant (no upcharge). 4-Leg chairs stack 6-high on the floor.

HMG2	STACK CHAIR	FABRIC PRICE CODES							
\bigcirc	Four Legs	Depth:	23	Arm Width:	18	1	\$650	8	\$788
	Upholstered Seat	Width:	21	Seat to Floor Height:	181/4	2	\$674	9	\$806
	Set of 2	Height:	32 ¹ /4	Usable Seat Depth:	18 ¹ /4	3	\$698	10	\$824
		Seat Depth:	181/4	Ship Weight:	44	4	\$716	11	\$842
		Seat Width:	173/4	Cube:	13.0	5	\$734	12	\$860
		Back Width:	171/4	COM:	1.0	6	\$752	L	\$850
		Back Height:	171⁄2	Weight Rating:	300 lbs.	7	\$770		
AN .	NOTES: 4-Leg chairs stack 6 Motivate® 4-leg Chairs a carton), must have the s giving you 4 chairs. 4-Le	re ordered and shipp ame shell/frame col	or combi	nation. Ordering 2 of Mode					

HON Recommendation: HMG1.N.H.ON.PLAT - List Price \$528

Select Model Number	Select Arm Type	Select Caster/Glide	Select Shell Color	Select Fabric	Select Frame
	F Fixed Arms (+ \$30 per chair)N Armless	 H Hard Caster S Soft Caster (+ \$20 per chair) Casters only available on HMG1 and HMG2 E Standard Nylon Glide F Felt Glide (+ \$30 per chair) R Rubber Glide (+ \$30 per chair) T Steel Glide (+ \$30 per chair) 	RGTangeloLOLoftCRCherryPTPlatinumLMLimeSDShadowCPCalypsoLALavaBUSurfONOnyxRERegattaWTWhiteMBMulberryValue	See page 186 Not specified for models HMG1 and HMG5	BLCK Textured Black PLAT Textured Platinum Metallic
HMG1.	N .	н.	0 N .		PLAT
H M G 2.	Ν.	н.	0 N .	C U 1 0.	PLAT





HMG3	COUNTER-HEIGHT STOOL	DIMENSIO	NS			LIS	T PRICE		
	Four Legs	Depth: Width: Height: Seat Depth: Seat Width: Back Width: Back Height:	23 21 40 ¹ / ₂ 18 ¹ / ₂ 17 ³ / ₄ 17 ¹ / ₄ 18	Arm Width: Seat to Floor Height: Usable Seat Depth: Ship Weight: Cube: Weight Rating:	18 24½ 18½ 26 13.8 300 lbs.	\$33	32		
HMG4	NOTES: HMG3 shells are CA Tech COUNTER-HEIGHT STOOL	DIMENSION		ant (no upcharge).		FA	BRIC PRI	CECO	DES
	Four Legs Upholstered Seat	Depth: Width: Height: Seat Depth: Seat Width: Back Width: Back Height:		Arm Width: Seat to Floor Height: Usable Seat Depth: Ship Weight: Cube: COM: Weight Rating:	18 25 18¼ 26 13.8 1.0 300 lbs.	1 2 3 4 5 6 7	\$396 \$420 \$444 \$462 \$480 \$498 \$516	8 9 10 11 12 L	\$534 \$552 \$570 \$588 \$606 \$596
U	NOTES: Add "FC" suffix to Mode	Number for C/	A Lecunic	al Bulletin 133 compliance.	Add upcharge of 3	\$40.			
шмсе			JC			119			
HMG5	CAFÉ-HEIGHT STOOL Four Legs	DIMENSION Depth: Width: Height: Seat Depth: Seat Width: Back Width: Back Height:	23 21 44 ¹ / ₂ 18 ¹ / ₂ 17 ³ / ₄ 17 ¹ / ₄ 18	Arm Width: Seat to Floor Height: Usable Seat Depth: Ship Weight: Cube: Weight Rating:	18 30 18½ 30 19,3 300 lbs.	LIS \$35	5 T PRICE		
HMG5	Four Legs NOTES: HMG5 shells are CA Tech	Depth: Width: Height: Seat Depth: Seat Width: Back Width: Back Height:	23 21 44½ 18½ 17¾ 17¾ 17¼ 18	Arm Width: Seat to Floor Height: Usable Seat Depth: Ship Weight: Cube: Weight Rating:	30 18½ 30 19.3				
HMG5	Four Legs	Depth: Width: Height: Seat Depth: Seat Width: Back Width: Back Height:	23 21 44½ 18½ 17¾ 17¼ 18 33 complia	Arm Width: Seat to Floor Height: Usable Seat Depth: Ship Weight: Cube: Weight Rating:	30 18½ 30 19.3	\$35		CE CO 8	DES \$553

NOTES: Add "FC" suffix to Model Number for CA Technical Bulletin 133 compliance. Add upcharge of \$40.

HON Recommendation: HMG5.N.E.ON.PLAT - List Price \$351

Select Model Number	Select Arm Type	Select Glide	Select Shell Color	Select Fabric	Select Frame
	F Fixed Arms (+ \$30 per chair)N Armless	 E Standard Nylon Glide F Felt Glide (+ \$30 per chair) R Rubber Glide (+ \$30 per chair) T Steel Glide (+ \$30 per chair) 	RGTangeloLOLoftCRCherryPTPlatinumLMLimeSDShadowCPCalypsoLALavaBUSurfONOnyxRERegattaWTWhite	See page 186 Not specified for models HMG1 and HMG5	BLCK Textured Black PLAT Textured Platinum Metallic
HMG5.	Ν.	Ε.	<u>on</u> .		PLAT
H M G 7.	Ν.	Ε.	0 N .	C U 1 0.	PLAT

MOTIVATE[®] Nesting/Stacking Flex-Back Chair Options

MODEL OPTIONS

HMN1



Flex-back Nesting/Stacking, Four Legs

Flex-back

Nesting/Stacking, Four Legs, Upholstered Seat



ARM STYLE	CODE F	DESCRIPTION Fixed Arms	PRICE + \$50		CODE H	DESCRIPTION Hard Caster	PRICE + \$0
A F	N	Armless	+\$0	OB	S	Soft Caster	+ \$20
					E	Standard Nylon G	lide + \$0
BACK STYLE	CODE	DESCRIPTION	PRICE	·			
	Plastic/	Upholstered Options:					
	PS	Plastic Shell	+\$0				
	PB	Upholstered	+ \$70				
H	*PB only	available on HMN2					
	ilira®-s	tretch M4 Options:					
	IM IF IC IH IY	Black Fox Charcoal Chai Navy	+ \$80 + \$80 + \$80 + \$80 + \$80				
PLASTIC SHELL CO	OLOR CO	DES (no upcharge):	Tangelo - RG Regatta - RE Lava - LA	Cherry - CR Mulberry - MB Onyx - ON	Lime - LM Loft - LO White - WT	Calypso - CP Platinum - PT	Surf - BU Shadow - SD

MOTIVATE® Nesting/Stacking Flex-Back Chair Fabric Options

HON BRANDED FABRICS

GRADE 1	GRADE 2	GRADE 3	GRADE L
Attire	Appoint Seating	In Season	Denver Leather
Centurion	Clyde	Purl	
Compass	Dotty	Silvertex [™] Vinyl	
Contourette Polyurethane	Rush		
Dapper	Seed		
Hamilton	Spin Seating		
Inertia	Whisper Vinyl		
Optic			

For a complete list of fabrics, including partnership fabrics, go to hon.com/fabricsandfinishes.

Reference Fabric Color Combinations on pages 20-24 for color codes and legend on page 21 for lead times.

For Fire Code model, availability and ordering method, refer to pages 28-31. Available on select models, contact HON Customer Support for availability.



CHAIR

Flex-back

Four Legs

MOTIVATE[®] Nesting/Stacking Flex-Back Chairs

LIST PRICE

\$429

HMN1

HMN2



DIMENSIONS Depth: 23¹/8 Arm Width: 24 Nesting/Stacking Width: 263/4 Seat to Floor Height: 18¼ Height: 34 Usable Seat Depth: 16³/4 Ship Weight: Seat Depth: 16³/4 27 Seat Width: 17 Cube: 15.1 Back Width: 191/2 Weight Rating: 300 lbs. Back Height: 19

NOTES: Stack 4-high on floor.

🚺 When selecting the mesh back option, frame around mesh is always black. CA Technical Bulletin 133 compliant shells available in LA-Lava ONLY, ordering instructions below.

CHAIR	DIMENSION	NS			CE CO	DES		
Flex-back	Depth:	231/8	Seat to Floor Height:	191⁄4	1	\$493	8	\$631
Nesting/Stacking	Width:	26 ³ /4	Usable Seat Depth:	17	2	\$517	9	\$649
Four Legs	Height:	34	Ship Weight (upholstered back):	29	3	\$541	10	\$667
Upholstered Seat	Seat Depth:	17	Ship Weight (plastic/mesh back):	28	4	\$559	11	\$685
	Seat Width:	173/8	Cube (upholstered back):	15.1	5	\$577	12	\$703
	Back Width:	191/2	Cube (plastic/mesh back):	15.1	6	\$595	L	\$693
	Back Height:	183/8	COM (upholstered back):	1.0	7	\$613		
	Arm Width:	24	COM (plastic/mesh back):	1.0				
			Weight Rating:	300 lbs.				

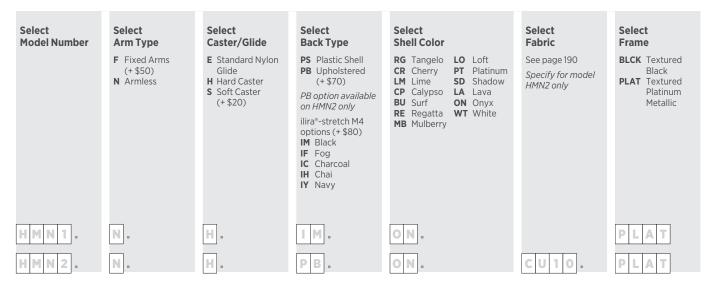


NOTES: Stack 4-high on floor.

🜗 When selecting the mesh back option, frame around mesh is always black. CA Technical Bulletin 133 compliant shells available in LA-Lava ONLY, ordering instructions below.

HON Recommendation: HMN1.N.H.IM.ON.CU__.PLAT - List Price \$509

HOW TO SPECIFY



191

MOTIVATE[®] Chair with Tablet Arm Options

MODEL OPTIONS

HMGTI

with Tablet Arm

Four Legs



with Tablet Arm Four Legs, Upholstered Seat

-								
CASTERS/				TABLET SI	DE CODE	DESCRIPTION		PRICE
GLIDES	CODE	DESCRIPTION	PRICE	\square	RT	Right Side		+ \$0
OB	н	Hard Caster	+\$0		LT	Left Side		+ \$0
OB)	S	Soft Caster	+ \$20					
	E F R T	Standard Nylon Glide Felt Glide Rubber Glide Steel Glide	+ \$0 + \$30 + \$30 + \$30					
				TABLET COLOR	CODE	DESCRIPTION		PRICE
					T D	Black Natural Maple		+ \$0 + \$0
				FRAME	CODE	DESCRIPTION		PRICE
					BLCK PLAT	Textured Black Textured Platinur	n Metallic	+ \$0 + \$0
PLASTIC SHELL C	OLOR CO	DES (no upcharge):	Tangelo - RG Regatta - RE Lava - LA	Cherry - CR Mulberry - MB Onyx - ON	Lime - LM Loft - LO White - WT	Calypso - CP Platinum - PT	Surf - Bl Shadow	

MOTIVATE[®] Chair with Tablet Arm Fabric Options

HON BRANDED FABRICS

GRADE 1	GRADE 2	GRADE 3	GRADE L
Attire	Appoint Seating	In Season	Denver Leather
Centurion	Clyde	Purl	
Compass	Dotty	Silvertex [™] Vinyl	
Contourette Polyurethane	Rush		
Dapper	Seed		
Hamilton	Spin Seating		
Inertia	Whisper Vinyl		
Optic			

For a complete list of fabrics, including partnership fabrics, go to hon.com/fabricsandfinishes.

Reference Fabric Color Combinations on pages 20-24 for color codes and legend on page 21 for lead times.

Ø For Fire Code model, availability and ordering method, refer to pages 28-31. Available on select models, contact HON Customer Support for availability.

MOTIVATE[®] Chair with Tablet Arm



\$443



CHAIR with Ta

DIMENSIONS

LIST PRICE PER CARTON

with Tablet Arm	Depth:	30	Back Width:	171⁄4
Four Legs	Width:	21	Back Height:	18
	Height:	321/4	Seat to Floor Height:	173/4
	Seat Depth:	18¼	Tablet Height from Floor:	283/4
	Seat Width:	173⁄4	Ship Weight:	41
			Cube:	18.4
			Weight Rating:	300 lbs.
	Technical Dullatin 1	77.comp	liant (no unchargo) Tablet es	n ho choci

NOTES: HMGT1 shells are CA Technical Bulletin 133 compliant (no upcharge). Tablet can be specified on right or left side.

HMGT2

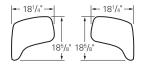


CHAIR with Tablet Arm Four Legs Upholstered Seat

DIMENSION	IS
Depth:	30
Width:	21
Height:	32
Seat Depth:	18 ¹ /
Seat Width:	17³⁄

			FABRIC PRICE CODES					
C	Back Width:	171⁄4	1	\$504	8	\$642		
	Back Height:	171/2	2	\$528	9	\$660		
21/4	Seat to Floor Height:	18¼	3	\$552	10	\$678		
31/4	Tablet Height from Floor:	283/4	4	\$570	11	\$696		
3/4	Ship Weight:	43	5	\$588	12	\$714		
	Cube:	18.4	6	\$606	L	\$704		
	Weight Rating:	300 lbs.	7	\$624				

NOTES: Tablet can be specified on right or left side.



HON Recommendation: HMGT1.E.ON.RT.D.PLAT - List Price \$443

Select Model Number	Select Caster/Glide	Select Shell Color	Select Fabric	Select Tablet Side	Select Tablet Color	Select Frame
	 H Hard Caster S Soft Caster (+ \$20 per chair) E Standard Nylon Glide F Felt Glide (+ \$30 per chair) R Rubber Glide (+ \$30 per chair) T Steel Glide (+ \$30 per chair) 	RGTangeloLOLoftCRCherryPTPlatinumLMLimeSDShadowCPCalypsoLALavaBUSurfONOnyxRERegattaWTWhiteMBMulberryV	See page 193 Not specified for HMGT1 models	RT Right Side LT Left Side	T Black D Natural Maple	BLCK Textured Black PLAT Textured Platinum Metallic
HMGT1.	Ε.	0 N .		RT.	D.	PLAT
HMGT2.	Ε.	0 N .	C U 1 0.	RT.	D.	PLAT

MOTIVATE[®] Flex-Back Chair with Tablet Arm Options

MODEL OPTIONS





Flex-back with Tablet Arm

Flex-back with Tablet Arm
Upholstered Seat

		Uphoistered Seat						
CASTERS/ GLIDE	CODE	DESCRIPTION	PRICE	TABLET SID	CODE CODE			PRICE + \$0
()	н	Hard Caster	+\$0		LT	Right Side Left Side		+ \$0 + \$0
Ĩ	S	Soft Caster	+ \$20					
H	E	Standard Nylon Glide	+\$0					
BACK STYLE	CODE	DESCRIPTION	PRICE	TABLET				
	Plastic/	Upholstered Options:		COLOR	CODE	DESCRIPTION		PRICE
	PS	Plastic Shell	+\$0		T D	Black Natural Maple		+ \$0 + \$0
	РВ	Upholstered	+ \$70	FRAME	CODE	DESCRIPTION		PRICE
AL 3	ilira®-s	tretch M4 Options:		_	BLCK PLAT	Textured Black Textured Platinum	Metallic	+ \$0 + \$0
	IM IF IC IH IY	Black Fog Charcoal Chai Navy	+ \$80 + \$80 + \$80 + \$80 + \$80					
PLASTIC SHELL CO	OLOR CO	DES (no upcharge):	Tangelo - RG Regatta - RE Lava - LA	Mulberry - MB	Lime - LM Loft - LO White - WT	Calypso - CP Platinum - PT	Surf - Bl Shadow	

MOTIVATE® Flex-Back Chair with Tablet Arm Fabric Options

HON BRANDED FABRICS

GRADE 1	GRADE 2	GRADE 3	GRADE L
Attire	Appoint Seating	In Season	Denver Leather
Centurion	Clyde	Purl	
Compass	Dotty	Silvertex [™] Vinyl	
Contourette Polyurethane	Rush		
Dapper	Seed		
Hamilton	Spin Seating		
Inertia	Whisper Vinyl		
Optic			

For a complete list of fabrics, including partnership fabrics, go to hon.com/fabricsandfinishes.

Reference Fabric Color Combinations on pages 20-24 for color codes and legend on page 21 for lead times.

For Fire Code model, availability and ordering method, refer to pages 28-31. Available on select models, contact HON Customer Support for availability.

Icon Legend on page 17

MOTIVATE[®] Flex-Back Chair with Tablet Arm

HMNT1



CHAIR

Flex-back with Tablet Arm

DIMENSIONS

30³/8

23¹/2

34

171/4

191/2

17

Depth:

Width: Height:

Seat Depth:

Seat Width:

Back Width:

Back Height: 19

Seat to Floor Height:	18¼
Tablet Height from Floor:	29 ¹ / ₂
Ship Weight:	41
Cube:	18.4
Weight Rating:	300 lbs.

LIST PRICE

\$608

NOTES: Add "FC" suffix to Model Number for CA Technical Bulletin 133 compliance. Shell available in Lava (LA) only. See pages 28-31. Add upcharge of \$40 per carton to graded price. Tablet can be specified on right or left side.

Model HMNT1 is not available with an upholstered back. CA Technical Bulletin 133 compliant shells available in LA-Lava ONLY, ordering instructions below.

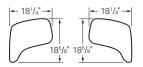
HMNT2



	CHAIR	DIMENSION	IMENSIONS					FABRIC PRICE CODES				
	Flex-back with Tablet Arm	Depth:	30 ³ /8	Seat to Floor Height:	191⁄4	1	\$671	8	\$809			
	Upholstered Seat	Width:	231/2	Tablet Height from Floor:	291/2	2	\$695	9	\$827			
		Height:	34	Ship Weight:	42	3	\$719	10	\$845			
		Seat Depth:	175/8	Cube:	18.4	4	\$737	11	\$863			
<hr/>		Seat Width:	173/8	Weight Rating:	300 lbs.	5	\$755	12	\$881			
M		Back Width:	191/2			6	\$773	L	\$871			
		Back Height:	183⁄8			7	\$791					
y .												

NOTES: Tablet can be specified on right or left side.

CA Technical Bulletin 133 compliant shells available in LA-Lava ONLY, ordering instructions below.



HON Recommendation: HMNT1.E.IM.ON.RT.D.PLAT - List Price \$688

Select Model Number	Select Caster/Glide	Select Back Type	Select Shell Color	Select Fabric	Select Tablet Side	Select Tablet Color	Select Frame
	 E Standard Nylon Guide H Hard Caster S Soft Caster (+ \$20) 	PS Plastic Shell PB Upholstered (+ \$70) PB option not available on HMNTT illira*-stretch M4 options (+ \$80) IM Black IF Fog IC Charcoal IH Chai IY Navy	RGTangeloLOLoftCRCherryPTPlatinumLMLimeSDShadowCPCalypsoLALavaBUSurfONOnyxRERegattaWTWhiteMBMulberryVI	See page 196 Specify for model HMNT2 only	RT Right Side LT Left Side	T Black D Natural Maple	BLCK Textured Black PLAT Textured Platinum Metallic
HMNT1.	Ε.	I M .	0 N .		RT.	D.	PLAT
H M N T 2.	Ε.	РВ.	0 N .	C U 1 0.	RT.	D .	PLAT

LIST PRICE

LIST PRICE

LIST PRICE

\$57

\$421

\$185

173/4

17³/4

27.9

4.3

173⁄4

53.3

6.9

250 lbs.

183/4-223/4

17-21¹/₂

250 lbs.

NETWORK[™]

HVL281

Upholstered Depth: 25½ Back Width: Swivel-tilt Width: 25½ Back Height: Armless Height: **37**½ Seat to Floor Height: Ship Weight: Seat Depth: 16½ Functions: A, E, F, K, L (Function Key on pages 18-19) Seat Width: 185/8 Cube:

DIMENSIONS

NOTES: HON 5-Year Limited Warranty.

LOW-BACK TASK CHAIR

HON Recommendation: HVL281.Z1.VA10.T - List Price \$185

HVL282

MID-BACK TASK CHAIR	DIMENSION	IS		LIST PRICE		
Upholstered Swivel-tilt Height and Width Adjustable Arms Height Adjustable Back	Depth: Width: Height: Seat Depth: Seat Width:	25 ¹ /4 26 ¹ /2 43 ³ /4 16 ³ /4 19 ⁷ /8	Arm Width: Seat to Floor Height: Ship Weight: Cube: Weight Rating:	18½ 18¾-22¾ 47.0 6.0 250 lbs.	Swivel-tilt Asynchronous	\$298 \$353
Functions: A, B, E, F, K, L, S (Function Key on pages 18-19)	Back Width: Back Height:	19 ⁷ ⁄8 20 ¹ ⁄2				

Arm Width:

Ship Weight:

Weight Rating:

Cube:

Seat to Floor Height:

Weight Rating:

NOTES: HON 5-Year Limited Warranty.

HIGH-BACK TASK CHAIR

Asynchronous with Seat Slide

Height and Width Adjustable

HON Recommendation: HVL282.Z1.VA10.T - List Price \$298

Depth:

Width:

Height:

DIMENSIONS

Seat Depth: 171/8

Back Height: 235/8

Seat Width:

Back Width:

251/4

261/2

471/4

191/8

20½

HVL283



HVL289

(Function Key on pages 18-19) NOTES: HON 5-Year Limited Warranty. HON Recommendation: HVL283.A2.VA10.T - List Price \$421

Functions: A, D, E, O, S

Upholstered

Arms

ADJUSTABLE ARM PACK DIMENSIONS

Height and Width	Adjustable Arm Width:	181⁄4
Available in Black (T)	Height from Seat:	71/8-105/8
Functions: S	Ship Weight:	9.8
(Function Key on pages 18-19)	Cube:	0.8
HON Recommendation:	HVL289.T - List Price	\$57

Select Model Number	Select Control	Select Fabric	Select Frame
	 Z1 Swivel Tilt Available on HVL281 and HVL282 only A2 Asynchronous with Seat Slide Available on HVL282 and HVL283 only 	VA10 Black Fabric	T Black
HVL281.	Ζ1.	V A 1 0.	Т

NUCLEUS®



NUCLEUS®

Enjoy seating that delivers comfort from the inside out. Nucleus task and guest chairs adapt to everyone's unique body types to create a custom fit and targeted support. The back flexes with the spine. The seat cradles you like a hammock. The sophisticated aesthetic makes a stylish statement. Nucleus is the powerhouse seating family that brings cool and comfortable together.











GUEST CHAIR FEATURES

- Stacking chairs stack up to four high on the floor.
- Choose between glides, soft casters or hard casters.
- HN6 guest chair available with glides, hard or soft casters.
- Available in hundreds of quality HON fabrics.
- Warranted for users up to 300 lbs.

TASK CHAIR FEATURES

- Advanced suspension material in the seat combines with molded foam to create unparalleled support.
- Choose between the ilira®-stretch mesh back or an upholstered suspension back.
- ilira®-stretch mesh back is available in five colors.
- Choose between armless, fixed arms or height- and widthadjustable arms.
- Responsive synchro-tilt control provides a smooth, natural recline.
- Available in Black or Polished Aluminum base.
- Tilt tension controls the rate and ease of recline.
- Tilt lock allows the user to lock out the tilt function.
- 360-degree swivel provides freedom of movement in any direction.
- Available in hundreds of quality HON fabrics.
- Warranted for users up to 300 lbs.

NUCLEUS® Task Chair Options

MODEL OPTIONS





Task Chair (ilira®-stretch M4 Back)

Pneumatic, Swivel, Seat Glide, Synchro-tilt, Tilt Tension, Tilt Lock, Armless ط Task Chair (Upholstered Back)

Pneumatic, Swivel, Seat Glide, Synchro-tilt, Tilt Tension, Tilt Lock, Armless

ARM STYLE	CODE	DESCRIPTION	PRICE	BASE	CODE	DESCRIPTION	PRICE
	Ν	Armless	+\$0		SB	Standard Base	+ \$0
	A	Height and Width Adjustable Arms	+ \$75		ΡΑ	Polished Aluminum	+ \$110
l J	Ρ	Fixed Arms - Polished	+ \$150	FRAME	CODE T	DESCRIPTION Black	PRICE + \$0
CASTERS	CODE	DESCRIPTION	PRICE	-			
() D	Н	Hard Caster	+\$0				
OB)	S	Soft Caster	+\$30				
BACK STYLE	CODE	DESCRIPTION	PRICE				
	ilira®-st	retch mesh back options:					
	IM IF IC IH IY	Black Fog Charcoal Chai Navy	+ \$0 + \$0 + \$0 + \$0 + \$0				

NUCLEUS® Multi-Purpose and Café Chair Options

MODEL OPTIONS

HN6





Multi-Purpose Stack Chair	Café-Height Stool (ilira®-stretch
(ilira°-stretch M4 Back)	M4 Back)
Four Legs	Four Legs



ARM STYLE

CODE	DESCRIPTION
Ν	Armless
F	Fixed Arms

PRICE +\$0

+\$30

BACK STYLE	CODE	DESCRIPTION	PRICE
	ilira®-stro	etch mesh back options:	
	IM IF IC IH IY	Black Fog Charcoal Chai Navy	+ \$0 + \$0 + \$0 + \$0 + \$0 + \$0
FRAME	CODE	DESCRIPTION	PRICE
	T T1	Black Platinum Metallic	+ \$0 + \$0

CASTERS/ GLIDE

GLIDE	CODE	DESCRIPTION	PRICE
A A	н	Hard Caster	+\$0
OB	*Not avai	lable on HN7	
A A	S	Soft Caster	+ \$20
()M	*Not avai	lable on HN7	
	Е	Glide	+\$0
П			

NUCLEUS® Fabric Options

HON BRANDED FABRICS

GRADE 1	GRADE 2	GRADE 3	GRADE L
Attire	Appoint Seating	In Season	Denver Leather
Centurion	Clyde	Purl	
Compass	Dotty	Silvertex [™] Vinyl	
Contourette Polyurethane	Rush		
Dapper	Seed		
Hamilton	Spin Seating		
Inertia	Whisper Vinyl		
Optic			

For a complete list of fabrics, including partnership fabrics, go to hon.com/fabricsandfinishes.

Reference Fabric Color Combinations on pages 20-24 for color codes and legend on page 21 for lead times. For additional HON to Supply COM fabric grade pricing, go to **honready.hon.com** and click on the HON to Supply COM link.

Ser Fire Code model, availability and ordering method, refer to pages 28-31. Available on select models, contact HON Customer Support for availability.

AB) () () EZ? () 24/7 leve

NUCLEUS®



TASK CHAIR

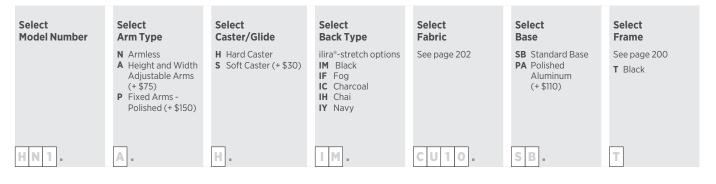
DIMENSIONS

ilira [®] -stretch M4 Back	Depth:	25 ³ /4	Arm Width:	17-20	1	\$810	8	\$948
Pneumatic	Width:	283/4	Seat to Floor Height:	17-22	2	\$834	9	\$966
Swivel	Height:	45¼	Usable Seat Depth:	16 ¹ /2-19	3	\$858	10	\$984
Seat Glide	Seat Depth:	20	Ship Weight:	52	4	\$876	11	\$1002
Synchro-tilt	Seat Width:	20	Cube:	11.3	5	\$894	12	\$1020
Tilt Tension	Back Width:	191/4	COM:	1.0	6	\$912	L	\$1010
Tilt Lock Armless	Back Height:	25¼	Weight Rating:	300 lbs.	7	\$930		

Functions: A, D, E, A-C, A-D, J, L (Function Key on pages 18-19)

HON Recommendation: HN1.A.H.IM.CU__.SB.T - List Price \$885

HOW TO SPECIFY



HN1U		TASK CHAIR	DIMENSIO	NS			FA	BRIC PRIC	CE CO	DES
\bigcap	\bigcap	Upholstered Back	Depth:	26	Arm Width:	191/8	1	\$810	8	\$1086
		Pneumatic	Width:	28 ³ /4	Seat to Floor Height:	17-22	2	\$858	9	\$1122
		Swivel	Height:	441/4	Usable Seat Depth:	16-18 ¹ /2	3	\$906	10	\$1158
	K LP	Seat Glide	Seat Depth:	20	Ship Weight:	49	4	\$942	11	\$1194
$\langle \langle \rangle$		Synchro-tilt	Seat Width:	20	Cube:	12.6	5	\$978	12	\$1230
		Tilt Tension	Back Width:	18¼	COM:	2.0	6	\$1014	L	\$1210
		Tilt Lock Armless	Back Height:	251/2	Weight Rating:	300 lbs.	7	\$1050		
¢9	da l	Functions:								

Functions: A, D, E, A-C, A-D, J, L (Function Key on pages 18-19) HON Recommendation: HN1U.A.H.CU__.SB.T - List Price \$885

Select Model Number	Select Arm Type	Select Caster/Glide	Select Fabric	Select Base	Select Frame
	 N Armless A Height and Width Adjustable Arms (+ \$75) P Fixed Arms - Polished (+ \$150) 	H Hard Caster S Soft Caster (+ \$30)	See page 202	SB Standard Base PA Polished Aluminum (+ \$110)	See page 200 T Black
H N 1 U.	Α.	н.	C U 1 0.	SB.	Т

GSA SIN AS NOTE

level

NUCLEUS®

HN6	MULTI-PURPOSE STACK CHAIR	DIMENSION	NS			FA	BRIC PRI	CE CO	DES
SIN 711-19	ilira*-stretch M4 Back Four Legs	Depth: Width: Height: Seat Depth: Seat Width: Back Width: Back Height:	26 ¹ ⁄ ₄ 27 37 ¹ ⁄ ₈ 19 19 19 18 18 ¹ ⁄ ₂	Arm Width: Seat to Floor Height: Usable Seat Depth: Ship Weight: Cube: COM: Weight Rating:	21 ¹ / ₂ 18 ¹ / ₂ 31 15.2 1.0 300 lbs.	1 2 3 4 5 6 7	\$506 \$530 \$554 \$572 \$590 \$608 \$626	8 9 10 11 12 L	\$644 \$662 \$680 \$698 \$716 \$706
HN7	CAFÉ-HEIGHT STOOL	DIMENSION	NS			FA	BRIC PRI	CE CO	DES
SIN 711-18	ilira*-stretch M4 Back Four Legs	Depth: Width: Height: Seat Depth: Seat Width: Back Width: Back Height:	24 ¹ / ₂ 25 46 ¹ / ₂ 19 19 18 18 ¹ / ₂	Arm Width: Seat to Floor Height: Usable Seat Depth: Ship Weight: Cube: COM: Weight Rating:	211/2 30 181/2 40 21.4 1.0 300 lbs.	1 2 3 4 5 6 7	\$551 \$575 \$599 \$617 \$635 \$653 \$671	8 9 10 11 12 L	\$689 \$707 \$725 \$743 \$761 \$751

HON Recommendation: HN6.F.H.IM.CU__.T - List Price \$536

HOW TO SPECIFY

Select Model Number	Select Arm Type F Fixed Arms (+\$30) N Armless	Select Caster/Glide E Glide H Hard Caster S Soft Caster (+ \$20) Casters available on HN6 only		Select Back Type ilira®-stretch options IM Black IF Fog IC Charcoal IH Chai IY Navy	Select Fabric See page 202	Select Frame T Black T1 Platinum Metallic
H N 6.	F.	Η.		I M .	C U 1 0.	Т
HNATA	ADJUSTABLE ARM Height and Width Functions: S (Function Key on page		DIMENSIONS Arm Width: Height from Seat: Ship Weight: Cube:	17-20 6½-10⅓ 7.5 ᢒ 1.0		IST PRICE 117
SIN 711-18 HNFPA	POLISHED ALUMIN	UM	DIMENSIONS		L	IST PRICE
OPEN MARKET	ARM PACK Fixed Height		Arm Width: Height from Seat: Ship Weight: Cube:	19∛∉ 7¼ 7.5 9 1.0	\$	185

HOW TO SPECIFY

Select Model Number

HIGH-DENSITY OLSON STACKER® 4040 SERIES



HIGH-DENSITY OLSON STACKER® 4040 SERIES

Adaptable spaces such as multi-purpose and training areas demand a chair equally flexible. Olson stacking chairs fit that bill with a lightweight frame that is easy to move throughout a space. Chairs stack up to 12 high on the floor or up to 40 high on their specially designed cart to maximize floor space when not in use. A convenient cutout in the back makes it easy to pick up and move, while the molded seat shells deliver surprising comfort. Olson stacking chairs ship in sets of four to accommodate large groups. With Olson, the benefits really stack up.





FEATURES

- Chairs ship four per carton.
- Contoured seat and back shell provide targeted support.
- Integrated lumbar support delivers long-lasting comfort.
- Integrated handle makes chair easy to carry.
- Optional ganging brackets connect chairs to form neat rows.
- Stacks up to 12 high without cart.
- Stacks up to 40 high on cart.
- Shell colors are CA Technical Bulletin 133 compliant.
- Warranted for users up to 300 lbs.

HIGH-DENSITY OLSON STACKER® 4040 Series

(🛴) ABI 🔥 level

H4041	POLYMER SEAT AND BACK	DIMENSION	NS			LIST PRICE PER CARTON
	7/16" Steel Rod Frame Chrome Legs	Depth: Width: Height: Seat Depth: Seat Width: Back Width: Back Height:		Seat to Floor Height: Usable Seat Depth: Ship Weight: Cube: Weight Rating:	17 ³ /4 17 57 © 10.6 300 lbs.	\$669 (reference single unit @ \$167.25
Ţ	same shell color. Ordering 2 c	of Model H4041 chairs per carto	will resul on. All Hig	t in 2 cartons being shipped h-Density Olson Stacker* s	d, giving you 8 cha	et of four (one carton), must have the airs. Technical Bulletin 133 compliant (no
H4043	CART FOR STACKING	DIMENSION	١S			LIST PRICE
	CHAIRS	Depth: Width: Height:	35½ 21¾ 37	Ship Weight: Cube:	34 9 7.8	\$479
	NOTES: Holds 40 stack chairs (6'		embly rec	juired. (Chairs stack 12 high	without cart.)	
H4048	GANGING CHAIR GLIDES	DIMENSION	NS			LIST PRICE
	Box of 48 For use on models H4041, HG51 and HG52	Ship Weight: Cube:	1 9 0.04			\$119
H4049	NON-GANGING CHAIR GLIDES	DIMENSION	NS			LIST PRICE
	Box of 48 For use on models H4041, HFLEX01, HG51 and HG52	Ship Weight: Cube:	1 9 0.04			\$94

HOW TO SPECIFY

Select Model Number	Select Shell Color	Select Frame
	RGTangeloLOLoftCRCherryPTPlatinumLMLimeSDShadowCPCalypsoLALavaBUSurfONOnyxRERegattaWTWhiteMBMulberryValue	Y Chrome
H4041.	0 N .	Y

PAGODA®



PAGODA®

Roll out the welcome mat with Pagoda guest chairs. Reception areas. Private offices. Anywhere in between. Pagoda is a coordinated, versatile collection of stacking chairs and stools that easily match any environment and offer comfort for any type of activity. Standard-height chairs stack up to five high to clear valuable floor space whenever needed. Counter-height stools are great for cafés or common areas. Wherever comfort and style are equally important, Pagoda will create the look and feel you need.







FEATURES

- Guest chairs stack up to five high on the floor.
- Fully-upholstered outer back.
- Molded seat underpan protects seat fabric and creates a finished appearance when stacked.
- Optional fixed arms are gently sloped for maximum comfort.
- Tube rolled steel frame adds durability.
- Create a contemporary mixed material aesthetic.
- Optional wood veneer back is available in five attractive finishes.
- Available in hundreds of quality HON fabrics.
- Warranted for users up to 250 lbs.

PAGODA® Options

MODEL OPTIONS





Stacking Arm Guest Chairs Set of Two



H4075

Stacking Arm Guest Chairs Set of Two



H4077

Mobile Stacking Armless Guest Chairs Set of Two





Stacking Arm Guest Chairs (Wood Back)

Set of Two

H4099



Café-Height Stool (Wood Back)

Footrest, Arms



Stacking Armless Guest Chairs (Wood Back) Set of Two





Café-Height Stool (Upholstered Back) Footrest, Arms



Stacking Arm Guest Chairs (Wood Back) Set of Two



Mobile Stacking Armless Guest Chairs (Wood Back)

Set of Two



CASTERS	CODE	DESCRIPTION	PRICE	FINISH	CODE	DESCRIPTION	PRICE
OB	н	Hard Caster	+\$0		C D F	Harvest Natural Maple Shaker Cherry	+ \$0 + \$0 + \$0
OB	S	Soft Caster	+\$20	*Specify for mod	H N	Bourbon Cherry Mahogany 93, H4095, H4097 and H40	+ \$0 + \$0
*Specify for mode	els H4075 and i	H4077 only			215 114091, 1140	93, n4093, n4097 and n40	J99 Olly
FRAME	CODE	DESCRIPTION	PRICE				
	T T1	Black Platinum Metallic	+ \$0 + \$0				

HON BRANDED FABRICS

GRADE1	GRADE 2	GRADE 3
Attire	Appoint Seating	In Season
Centurion	Clyde	Purl
Compass	Dotty	Silvertex™ Vinyl
Contourette Polyurethane	Rush	
Dapper	Seed	
Hamilton	Spin Seating	
Inertia	Whisper Vinyl	
Optic		
		1

For a complete list of fabrics, including partnership fabrics, go to hon.com/fabricsandfinishes.

**Pagoda^{*} wood back models available in Harvest (C), Natural Maple (D), Shaker Cherry (F), Bourbon Cherry (H) and Mahogany (N) only.

Reference Fabric Color Combinations on pages 20-24 for color codes and legend on page 21 for lead times. For additional HON to Supply COM fabric grade pricing, go to **honready.hon.com** and click on the HON to Supply COM link.

For Fire Code model, availability and ordering method, refer to pages 28-31. Available on select models, contact HON Customer Support for availability.



(ABI)

H4071

STACKING ARM GUEST CHAIRS

DIMENSIONS	5
------------	---

FABRIC PRICE CODES

CHAIRS							
	Depth:	22 ¹ /2	Arm Width:	233/4	Per	Carton	Single Unit
Set of Two	Width:	271/4	Seat to Floor Height:	18	List	Price	List Price
	Height:	33	Usable Seat Depth:	16 ³ /4	1	\$831	\$415.50
	Seat Depth:	193/4	Ship Weight:	56	2	\$879	\$439.50
	Seat Width:	201⁄4	Cube:	19.6	3	\$927	\$463.50
	Back Width:	211/4	COM:	2.0	4	\$963	\$481.50
	Back Height:	16¼	Weight Rating:	250 lbs.	5	\$999	\$499.50
					6	\$1035	\$517.50
					7	\$1071	\$535.50
					8	\$1107	\$553.50
					9	\$1143	\$571.50
					10	\$1179	\$589.50
					11	\$1215	\$607.50
NOTES: Use Model H4069 Ga	anging Connectors	on page 2	214. Ships two to a containe	er. See shipping notes	12	\$1251	\$625.50
on page 211.					L	-	-

H4073 **STACKING ARMLESS** DIMENSIONS **FABRIC PRICE CODES GUEST CHAIRS** Depth: 221/2 Seat to Floor Height: 18 Per Carton Single Unit Set of Two 163/4 List Price Width: 211/4 Usable Seat Depth: List Price Height: 33 Ship Weight: 52 \$775 \$387.50 1 Seat Depth: 193/4 Cube: 18.9 2 \$823 \$411.50 Seat Width: 201/4 COM: 2.0 3 \$871 \$435.50 Back Width: 21¼ Weight Rating: 250 lbs. 4 \$907 \$453.50 Back Height: 16¹/₄ 5 \$943 \$471.50 \$979 \$489.50 6 7 \$1015 \$507.50 8 \$1051 \$525.50 9 \$1087 \$543.50 10 \$1123 \$561.50 11 \$1159 \$579.50 NOTES: Use Model H4069 Ganging Connectors on page 214. Ships two to a container. See shipping notes 12 \$1195 \$597.50 on page 211. L

Select Model Number	Select Fabric	Select Frame
	See page 209	T Black T1 Platinum Metallic
H 4 0 7 1.	C U 1 0.	Т





H4075

STACKING ARM GUEST CHAIRS

Set of Two

DIMENSIONS

Depth:	22 ¹ /2
Width:	271/4
Height:	33
Seat Depth:	193⁄4
Seat Width:	201/4
Back Width:	211/4
Back Height:	161⁄4

Arm Width:
Seat to Floor Height:
Usable Seat Depth:
Ship Weight:
Cube:
COM:
Weight Rating:

23³/4

163/4

18

56

19.6 2.0 250 lbs.

Per	Carton	Single Unit
List	Price	List Price
1	\$931	\$465.50
2	\$979	\$489.50
3	\$1027	\$513.50
4	\$1063	\$531.50
5	\$1099	\$549.50
6	\$1135	\$567.50
7	\$1171	\$585.50
8	\$1207	\$603.50
9	\$1243	\$621.50
10	\$1279	\$639.50
11	\$1315	\$657.50
12	\$1351	\$675.50
1	_	_

FABRIC PRICE CODES

H4077	MOBILE STACKING	DIMENSIONS FABRIC PRIC					CE CODES	
	ARMLESS GUEST CHAIRS Set of Two	Depth: Width: Height: Seat Depth: Seat Width: Back Width: Back Height:	221/2 211/4 33 193/4 201/4 211/4 161/4	Seat to Floor Height: Usable Seat Depth: Ship Weight: Cube: COM: Weight Rating:	18 16¾ 56 19.5 2.0 250 lbs.		Carton Price \$876 \$924 \$972 \$1008 \$1044 \$1080 \$1116 \$1152 \$1188 \$1224 \$1260 \$1296 —	Single Unit List Price \$438.00 \$462.00 \$504.00 \$522.00 \$540.00 \$558.00 \$558.00 \$556.00 \$594.00 \$612.00 \$630.00 \$648.00

4070 Series is ordered and shipped two (2) chairs per carton. Pricing shown is per carton. Each set of two (one carton), must have the same fabric/frame color. (COM yardage shown is for two chairs.) Ordering 2 of any model will result in 2 cartons being shipped, giving you 4 chairs.

Select Model Number	Select Caster	Select Fabric	Select Frame
	H Hard Caster S Soft Caster (+ \$20) Specify for models H4075 and H4077 only	See page 209	T Black T1 Platinum Metallic
H 4 0 7 5.	н.	C U 1 0.	Т

GSA SIN 711-19

PAGODA® 4090 Series

H4091	STACKING ARM GUEST	DIMENSION	S			FA	BRIC PRI	CE CODES
	CHAIRS Wood Back Set of Two	Depth: Width: Height: Seat Depth: Seat Width: Back Width: Back Height:	22½ 27¼ 32½ 19¾ 20¼ 21¼ 16¼	Arm Width: Seat to Floor Height: Usable Seat Depth: Ship Weight: Cube: COM: Weight Rating:	23 ³ /4 18 16 ³ /4 51 19.6 1.0 250 lbs.	Per List 1 2 3 4 5 6 7 8 9 10 11	Carton Price \$966 \$990 \$1014 \$1032 \$1050 \$1068 \$1086 \$1086 \$1104 \$1122 \$1140 \$1158	Single Unit List Price \$483.00 \$495.00 \$507.00 \$516.00 \$525.00 \$534.00 \$534.00 \$552.00 \$552.00 \$552.00 \$551.00 \$570.00 \$579.00
	NOTES: Use Model H4069 Gan Ships two per carton. See n		1 0			12 L	\$1176 —	\$588.00 —
H4093	STACKING ARMLESS GUEST CHAIRS	DIMENSION	IS			FA	BRIC PRI	CE CODES
		B 11	0.01 /		10	_	• •	

GUEST CHAIRS	Depth:	221/2	Seat to Floor Height	18	Per	Carton	Single Unit
GUEST CHAIRS Wood Back Set of Two	Depth: Width: Height: Seat Depth: Seat Width: Back Width: Back Height:	221/2 211/4 321/2 193/4 201/4 201/2 161/4	Seat to Floor Height: Usable Seat Depth: Ship Weight: Cube: COM: Weight Rating:	18 16¾ 49 18.9 1.0 250 lbs.	List 1 2 3 4 5 6 7 8 9 10 11	Carton \$911 \$935 \$959 \$977 \$995 \$1013 \$1031 \$1049 \$1067 \$1085 \$1103	Single Unit List Price \$455.50 \$467.50 \$479.50 \$479.50 \$497.50 \$506.50 \$515.50 \$524.50 \$533.50 \$542.50 \$551.50
NOTES: Use Model H4069 Gang Ships two per carton. See no	0	1 0			12 L	\$1121 —	\$560.50 —

Dagoda" wood back models available in Harvest (C), Natural Maple (D), Shaker Cherry (F), Bourbon Cherry (H) and Mahogany (N) only.

Select Model Number	Select Finish Color	Select Fabric	Select Frame
	See page 209	See page 209	T Black T1 Platinum Metallic
H 4 0 9 1 .	н.	CU10.	Т





H4095

STACKING ARM GUEST CHAIRS

Wood Back Set of Two

DIMENSIC	ONS
Depth:	22 ¹ / ₂

Width:

Height:

Seat Depth:

Seat Width:

Back Width:

Back Height: 161/4

271/4

32¹/₂

19³/4

201⁄4

201/2

Arm Width	233/4
Seat to Floor Height:	18
Usable Seat Depth:	16 ³ /4
Ship Weight:	53
Cube:	19.6
COM:	1.0
Weight Rating:	250 lbs.

Per	Carton	Single Unit
List	Price	List Price
1	\$1067	\$533.50
2	\$1091	\$545.50
3	\$1115	\$557.50
4	\$1133	\$566.50
5	\$1151	\$575.50
6	\$1169	\$584.50
7	\$1187	\$593.50
8	\$1205	\$602.50
9	\$1223	\$611.50
10	\$1241	\$620.50
11	\$1259	\$629.50
12	\$1277	\$638.50
L	-	_

FABRIC PRICE CODES

Ships two per carton. See note below for ordering.

H4097	MOBILE STACKING	DIMENSION	NS			FA	BRIC PRIC	CE CODES
	ARMLESS GUEST CHAIRS Wood Back Set of Two Ships two per carton. See no	Depth: Width: Height: Seat Depth: Seat Width: Back Width: Back Height:	221/2 211/4 321/2 19 ³ /4 201/2 161/4	Seat to Floor Height: Usable Seat Depth: Ship Weight: Cube: COM: Weight Rating:	18 16¾ 51 19.6 1.0 250 lbs.		Carton Price \$1012 \$1036 \$1060 \$1078 \$1096 \$1114 \$1132 \$1150 \$1168 \$1186 \$1204 \$1222 -	Single Unit List Price \$506.00 \$518.00 \$530.00 \$539.00 \$548.00 \$557.00 \$566.00 \$575.00 \$566.00 \$575.00 \$584.00 \$593.00 \$602.00 \$611.00

4090 Series is ordered and shipped two (2) chairs per carton. Pricing shown is per carton. Each set of two (one carton), must have the same fabric/frame color. (COM yardage shown is for two chairs.) Ordering 2 of any model will result in 2 cartons being shipped, giving you 4 chairs.

🜗 Pagoda® wood back models available in Harvest (C), Natural Maple (D), Shaker Cherry (F), Bourbon Cherry (H) and Mahogany (N) only.

HOW TO SPECIFY

Select Model Number	Select Finish Color	Select Fabric	Select Frame
	See page 209	See page 209	T Black T1 Platinum Metallic
H 4 0 9 5 .	н.	CU10.	Т

213

PAGODA® 4070/4090 Series

ABI 0

11-1-0-0-0

H4099

	*		
- C A E	C_UCI	CUT	STOOL
LAI	°C-NCI	чпі	SIUUL

Wood Back

Footrest Arms

~

DIMI	ENSI	ONS
------	------	-----

DIMENSION	15		
Depth: Width: Height: Seat Depth: Seat Width: Back Width: Back Height:	22½ 27¼ 44⅛ 19¾ 20¼ 20¼ 16¼	Arm Width: Seat to Floor Height: Usable Seat Depth: Ship Weight: Cube: COM: Weight Rating:	23 ³ /4 29 ⁵ /6 16 ³ /4 34 19.3 1.0 250 lbs.

FABRIC PRICE CODES

Sin	Single Unit List Price		
1	\$622.00		
2	\$646.00		
3	\$670.00		
4	\$688.00		
5	\$706.00		
6	\$724.00		
7	\$742.00		
8	\$760.00		
9	\$778.00		
10	\$796.00		
11	\$814.00		
12	\$832.00		
L	-		

NOTES: Model H4099 is ordered and shipped one (1) per carton.

H4079	CAFÉ-HEIGHT STOOL	DIMENSION	IS	FABRIC PRICE CODES		
	Depth:22½Arm Width:23¾Width:27¼Seat to Floor Height:29%Height:44%Usable Seat Depth:16¾Seat Depth:19¾Ship Weight:39Seat Width:20¼Cube:19.3Back Width:21¼COM:2.0Back Height:16¼Weight Rating:250 lbs.			Single Unit List Price 1 \$542.00 2 \$590.00 3 \$638.00 4 \$674.00 5 \$710.00 6 \$746.00 7 \$782.00 8 \$818.00 9 \$854.00 10 \$890.00 11 \$926.00 12 \$962.00 L —		
14069	GANGING CONNECTORS	DIMENSION	DIMENSIONS			LIST PRICE
	(hardware included)	Ship Weight: Cube:	2 (5) 0.05			\$59.00
	NOTES: Specify Chairs frame control of the second s		l H4093.			
HUCART	UNIVERSAL 4-LEG CHAIR	DIMENSION	DIMENSIONS			LIST PRICE
	CART	Depth: Width Height	22 22 8	Ship Weight: Cube:	24 9 2.0	\$374.00

V EZ

NOTES: Steel frame construction. 4 casters – 2 locking, 2 non-locking. For use with models H4071, H4073, H4075, H4077. Black only.



PARK AVENUE COLLECTION® 5000 SERIES



PARK AVENUE COLLECTION® 5000 SERIES

Park Avenue seating is your address for elegance. This family of task and guest seating features all-day comfort with upscale accents. Task chairs feature a choice of Polished Aluminum or Black frame with inlaid wood accents, as well as an elegant tuxedo back design that creates a sophisticated look. Guest seating welcomes visitors in style and leaves a lasting impression. If you're looking to put yourself, your coworkers and your visitors at ease, make a move to Park Avenue.







GUEST CHAIR FEATURES

- Fully-upholstered outer back.
- Backs feature sewn seams for a tailored look.
- Solid hardwood in one of eight attractive finishes.
- Warranted for users up to 275 lbs.

TASK CHAIR FEATURES

- Mid-range knee-tilt mechanism allows for a natural, comfortable recline.
- Pneumatic seat height adjustment moves the seat up and down to adapt to various body heights.
- Tilt tension controls the rate and ease of recline.
- Tilt lock allows the user to lock out the tilt function.
- Arms feature a urethane top pad.
- Base features a steel substrate with hardwood base caps.
- Warranted for users up to 275 lbs.

PARK AVENUE COLLECTION® 5000 Series Options

MODEL OPTIONS





Managerial Mid-Back

Open Loop Arms

Pneumatic, Swivel, Mid-range

GRADE 3

Silvertex[™] Vinyl

Purl

Knee Tilt, Tilt Tension, Tilt Lock,

H5002

Executive High-Back

Pneumatic, Swivel, Mid-range Knee Tilt, Tilt Tension, Tilt Lock, Open Loop Arms

H5003



Guest Chair Leg Base, Wood Arms

AVAILABLE FINISHES

Park Avenue Collection® 5000 Series Seating is available in 8 wood finishes.

WOOD FINISHES
Bourbon Cherry (H)
Cognac (COGN)
Harvest (C)
Mahogany (N)
Mocha (MOCH)
Natural Maple (D)
Pinnacle (PINC)
Shaker Cherry (F)

HON BRANDED FABRICS

GRADE 1
Centurion
Compass
Contourette Polyurethane
Dapper
Hamilton
Inertia
Optic

GRADE 2 Appoint Seating Clyde Dotty Rush Seed Spin Seating Whisper Vinyl **GRADE L** Denver Leather

For a complete list of fabrics, including partnership fabrics, go to hon.com/fabricsandfinishes.

Reference Fabric Color Combinations on pages 20-24 for color codes and legend on page 21 for lead times. For additional HON to Supply COM fabric grade pricing, go to **honready.hon.com** and click on the HON to Supply COM link.

For Fire Code model, availability and ordering method, refer to pages 28-31. Available on select models, contact HON Customer Support for availability.

PARK AVENUE COLLECTION® 5000 Series

H5001

EXECUTIVE HIGH-BACK	DIMENSION	IS			FA	BRIC PRI	CE CO	DES
Pneumatic	Depth:	29	Arm Width:	20	1	\$968	8	\$1382
Swivel	Width:	26	Seat to Floor Height:	17 ³ /4-22 ¹ /2	2	\$1040	9	\$1436
Mid-range Knee Tilt	Height:	44 ¹ / ₂	Usable Seat Depth:	175/8	3	\$1112	10	\$1490
Tilt Tension	Seat Depth:	19 ¹ /2	Ship Weight:	61	4	\$1166	11	\$1544
Tilt Lock	Seat Width:	20	Cube:	23.7	5	\$1220	12	\$1598
Open Loop Arms	Back Width:	20	COM:	3.0	6	\$1274	L	\$1568
Functions: A, E, G, K, L (Function Key on pages 18-19)	Back Height:	261⁄4	Weight Rating:	250 lbs.	7	\$1328		

H5002

H5003

MANAGERIAL MID-BACK	DIMENSION	IS			FA	BRIC PRI	CE CO	DES
Pneumatic	Depth:	29	Arm Width:	20	1	\$943	8	\$1288
Swivel	Width:	26	Seat to Floor Height:	17 ³ /4-22 ¹ /2	2	\$1003	9	\$1333
Mid-range Knee Tilt	Height:	39 ½	Usable Seat Depth:	175/8	3	\$1063	10	\$1378
Tilt Tension	Seat Depth:	191/2	Ship Weight:	57	4	\$1108	11	\$1423
Tilt Lock	Seat Width:	20	Cube:	18.5	5	\$1153	12	\$1468
Open Loop Arms	Back Width:	20	COM:	2.5	6	\$1198	L	\$1443
Functions: A, E, G, K, L (Function Key on pages 18-19)	Back Height:	19¼	Weight Rating:	250 lbs.	7	\$1243		

GUEST CHAIR	DIMENSION	IS			FA	BRIC PRI	CE CO	DES
Leg Base	Depth:	22	Arm Width:	19	1	\$676	8	\$883
Wood Arms	Width:	23 ¹ /2	Seat to Floor Height:	18 ¹ /2	2	\$712	9	\$910
	Height:	335/8	Usable Seat Depth:	17	3	\$748	10	\$937
	Seat Depth:	17	Ship Weight:	27	4	\$775	11	\$964
	Seat Width:	20	Cube:	15.0	5	\$802	12	\$991
	Back Width:	21	COM:	1.5	6	\$829	L	\$976
	Back Height:	17	Weight Rating:	250 lbs.	7	\$856		

NOTES: Arms are selected hardwood with no urethane top pad.

HON Recommendation: H5001.MOCH.CU__ - List Price \$968

HOW TO SPECIFY


Select Model Number Select Finish See page 216 Select Fabric See page 216

SEATING



MOCH

1



7/2018 List Pricer **HON**. 217

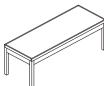
CENTERPIECE[™] Occasional Tables

AB

HVPTO2448L16 COFFEE TABLE

DIMENSIONS					
Length:	48	Ship Weight:			
Width:	24	Cube:			
Height:	16				

LIST PRICE \$1540



Length:	48	Ship Weight:	51
Width:	24	Cube:	15.1
Height:	16		

NOTES: Selection features a coffee table and two side tables. Legs are constructed of solid hardwood. Legs are attached to table with steel corner brackets and lag bolts. Metal tack glides are standard. Legs require customer attachment.

HVPTO2424L16 IN-LINE TABLE



DIMENSI	ONS			LIST PRICE
Length:	24	Ship Weight:	30	\$1248
Width:	24	Cube:	8.0	
Height:	16			

NOTES: Selection features a coffee table and two side tables. Legs are constructed of solid hardwood. Legs are attached to table with steel corner brackets and lag bolts. Metal tack glides are standard. Legs require customer attachment.

HVPTO2424L21 END TABLE



DIMENSI	ONS			LIST PRICE
Length:	24	Ship Weight:	41	\$1320
Width:	24	Cube:	10.1	
Height:	21			

NOTES: Selection features a coffee table and two side tables. Legs are constructed of solid hardwood. Legs are attached to table with steel corner brackets and lag bolts. Metal tack glides are standard. Legs require customer attachment.

HON Recommendation: HVPTO2424L16.N - List Price \$1248

HOW TO SPECIFY

Select Model Number	Select Finish
	See page 216
H V P T O 2 4 2 4 L 1 6.	N

PARK AVENUE COLLECTION® 5020 SERIES



PARK AVENUE COLLECTION® 5020 SERIES

Park Avenue seating is your address for elegance. This family of task and guest seating features all-day comfort with upscale accents. Task chairs feature a Polished Aluminum base, as well as an elegant tuxedo back design that creates a sophisticated look. Guest seating welcomes visitors in style and leaves a lasting impression. If you're looking to put yourself, your coworkers and your visitors at ease, make a move to Park Avenue.







GUEST CHAIR FEATURES

- Fully-upholstered outer back.
- Backs feature sewn seams for a tailored look.
- Black powder coated frame.
- Warranted for users up to 275 lbs.

TASK CHAIR FEATURES

- Mid-range knee-tilt mechanism allows for a natural, comfortable recline.
- Pneumatic seat height adjustment moves the seat up and down to adapt to various body heights.
- Tilt tension controls the rate and ease of recline.
- Tilt lock allows the user to lock out the tilt function.
- Arms feature a urethane top pad.
- Polished Aluminum base.
- Warranted for users up to 275 lbs.

PARK AVENUE COLLECTION® 5020 Series Options

MODEL OPTIONS



Executive High-Back



H5022



Guest Chair

Sled Base, Arms

H5023

Pneumatic, Swivel, Mid-range Knee Tilt, Tilt Tension, Tilt Lock, Open Loop Arms

Managerial Mid-Back Pneumatic, Swivel, Mid-range Knee Tilt, Tilt Tension, Tilt Lock, Open Loop Arms



HON BRANDED FABRICS

GRADE 1	GRADE 2	GRADE 3	GRADE L
Attire	Appoint Seating	Purl	Denver Leather
Centurion	Clyde	Silvertex [™] Vinyl	
Compass	Dotty		
Contourette Polyurethane	Rush		
Dapper	Seed		
Hamilton	Spin Seating		
Inertia	Whisper Vinyl		
Optic			

For a complete list of fabrics, including partnership fabrics, go to hon.com/fabricsandfinishes.

Reference Fabric Color Combinations on pages 20-24 for color codes and legend on page 21 for lead times. For additional HON to Supply COM fabric grade pricing, go to **honready.hon.com** and click on the HON to Supply COM link.

🚯 For Fire Code model, availability and ordering method, refer to pages 28-31. Available on select models, contact HON Customer Support for availability.



PARK AVENUE COLLECTION® 5020 Series

8 \$1471 \$1525

10 \$1579

11 \$1633

12 \$1687

\$1657 L

H5021

EXECUTIVE HIGH-BACK	DIMENSION	IS			FA	BRIC PRI	CE CO	DES
Pneumatic	Depth:	29	Arm Width:	20	1	\$1057	8	\$147
Swivel	Width:	26	Seat to Floor Height:	17 ³ /4-22 ¹ /2	2	\$1129	9	\$152
Mid-range Knee Tilt	Height:	44½	Usable Seat Depth:	175/8	3	\$1201	10	\$157
Tilt Tension	Seat Depth:	175/8	Ship Weight:	57	4	\$1255	11	\$163
Tilt Lock	Seat Width:	20	Cube:	16.0	5	\$1309	12	\$168
Open Loop Arms	Back Width:	20	COM:	3.0	6	\$1363	L	\$165
Functions: A, E, G, K, L () (Function Key on pages 18-19)	Back Height:	261/4	Weight Rating:	250 lbs.	7	\$1417		

Polished aluminum base



Polished aluminum base

H5023



Black powder coated frame

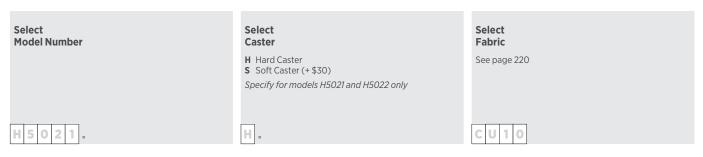


MANAGERIAL MID-BACK	DIMENSION	NS			FA	BRIC PRI	CE CO	DES
Pneumatic	Depth:	29	Arm Width:	20	1	\$1032	8	\$1377
Swivel	Width:	26	Seat to Floor Height:	17 ³ /4-22 ¹ /2	2	\$1092	9	\$1422
Mid-range Knee Tilt	Height:	381/2	Usable Seat Depth:	175/8	3	\$1152	10	\$1467
Tilt Tension	Seat Depth:	175/8	Ship Weight:	54	4	\$1197	11	\$1512
Tilt Lock	Seat Width:	20	Cube:	16.0	5	\$1242	12	\$1557
Open Loop Arms	Back Width:	20	COM:	2.5	6	\$1287	L	\$1532
Functions: A, E, G, K, L () (Function Key on pages 18-19)	Back Height:	19¼	Weight Rating:	250 lbs.	7	\$1332		

5	GUEST CHAIR	DIMENSION	IS			FA	BRIC PRI	CE CO	DES
	Sled Base	Depth:	27	Arm Width:	20	1	\$814	8	\$1159
	Arms	Width:	25	Seat to Floor Height:	18½	2	\$874	9	\$1204
		Height:	35½	Usable Seat Depth:	175/8	3	\$934	10	\$1249
1		Seat Depth:	175/8	Ship Weight:	45	4	\$979	11	\$1294
1		Seat Width:	20	Cube:	18.4	5	\$1024	12	\$1339
		Back Width:	20	COM:	2.5	6	\$1069	L	\$1314
		Back Height:	191/4	Weight Rating:	250 lbs.	7	\$1114		

HON Recommendation: H5021.H.CU__ - List Price \$1057

HOW TO SPECIFY



PERCH[™] Active Seating

		EZY
n Leaend	on	page 17

HVLPERCH	PERCH STOOL	DIMENSIC	ONS			PRICE CODE	
	Pneumatic Swivel Pivot Base	Depth: Width: Seat Depth: Seat Width:		Seat to Floor Height: Usable Seat Depth: Ship Weight: Cube: Weight Rating:	23 ³ ⁄₄-35 14½ 22 ⑤ 3.13 250 lbs.	Fabric	\$403
	NOTES: Fabric seat in Black, (Warranty. HON Recommendatio				pivot base. Silver f	rame. HON 5-Year Limite	d
HVL991	FOOTREST	DIMENSIC	ONS			LIST PRICE	
	Anti-Slip Cover	Depth: Width: Height:	13³⁄4 16 5¹⁄2	Ship Weight: Cube: Weight Rating:	7 9 0.9 250 lbs.	\$66	
	Available in Black (T) finis SPECIFYING EXAMPLE: HVL		ear Limit)	ed Warranty.			
HBEAFM1	ANTI-FATIGUE MAT	DIMENSIC	NS			LIST PRICE	
	Ergonomic	Depth: Width: Height:	25 29 ⁷ ⁄8 2 ³ ⁄4	Ship Weight: Cube:	7 1.4	\$178	
	Available in Black ONLY. SPECIFYING EXAMPLE: HBE		eeded. HC	0N 5-Year Limited Warran	ty.		

HOW TO SPECIFY

Select Model Number	Select Fabric	Select Frame
	ASF10 Black Fabric ASF19 Charcoal Fabric ASF42 Red Fabric ASF90 Blue Fabric ASF82 Green Fabric	X Silver
HVLPERCH.	A S F 1 0.	x

PERPETUAL® NESTING CHAIRS



PERPETUAL® NESTING CHAIRS

Always attractive, always supportive that's Perpetual. Provide full-time comfort to even part-time workers with the Perpetual line of multi-purpose seating. The flip-up seat design maximizes space by allowing Perpetual to be easily nested. The passive back design moves with the user to deliver added comfort for all day meetings. Save space without sacrificing comfort with Perpetual.





FEATURES

- Flip-up seat allows chairs to nest and save floor space.
- Optional resilience knit back is breathable and supportive.
- Backrest reclines for added comfort.
- Tube rolled steel frame adds durability.
- Underside of seat is fully-upholstered for a clean appearance when nested.
- All-surface casters roll effortlessly and silently.
- Available in hundreds of quality HON fabrics.
- Warranted for users up to 300 lbs.

PERPETUAL[®] Nesting Chairs Options

MODEL OPTIONS

HPN	11	
Γ	\neg	
)		
Ś	à	$\left\{ \right\}$
	-\6	
¢9	J.	60



Nesting Chair (Flex-back) Armless, Four Legs Nesting Chair (Flex-back) Fixed Arms, Four Legs

CASTER/				BACK STYLE	CODE	DESCRIPTION	PRICE
GLIDE	CODE	DESCRIPTION	PRICE		UU	Upholstered Back	+ \$0
() D	Α	All-surface	+\$0			·	
	G	Bell Glide	+ \$25		RB	Resilience Back/Black	+ \$0
FRAME	CODE	DESCRIPTION	PRICE		RG	Resilience Back/Gray	+ \$0
	т т1	Black Platinum Metallic	+ \$0 + \$0	5			

HON BRANDED FABRICS

GRADE 1	GRADE 2	GRADE 3
Attire	Appoint Seating	Purl
Centurion	Clyde	Silvertex [™] Vinyl
Compass	Dotty	
Contourette Polyurethane	Rush	
Dapper	Seed	
Hamilton	Spin Seating	
Inertia	Whisper Vinyl	
Optic		

For a complete list of fabrics, including partnership fabrics, go to hon.com/fabricsandfinishes.

Reference Fabric Color Combinations on pages 20-24 for color codes and legend on page 21 for lead times. For additional HON to Supply COM fabric grade pricing, go to **honready.hon.com** and click on the HON to Supply COM link.

For Fire Code model, availability and ordering method, refer to pages 28-31. Available on select models, contact HON Customer Support for availability.

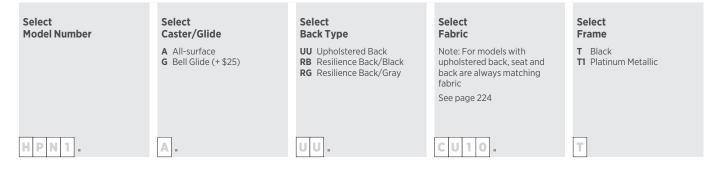
GSA SIN 711-18



PERPETUAL[®] Nesting Chairs

HPN1	NESTING CHAIR	DIMENSION	IS			FA	BRIC PRI	CE CO	DES
Model HPNIAUU shown	Flex-back Armless Four Legs	Depth: Width: Height: Seat Depth: Seat Width: Back Width: Back Height:	26 26 36 17 ³ ⁄ ₄ 17 17 ¹ ⁄ ₂ 15 ³ ⁄ ₄	Seat to Floor Height: Usable Seat Depth: Ship Weight: Cube: COM: Weight Rating:	19½ 16½ 38 15.2 1.5 300 lbs.	1 2 3 4 5 6 7	\$610 \$646 \$682 \$709 \$736 \$763 \$790	8 9 10 11 12 L	\$817 \$844 \$871 \$898 \$925 —
HPN1	NESTING CHAIR	DIMENSION	IS			FA	BRIC PRI	CE CO	DES
Model HPNIARB shown	Flex-back Armless Four Legs	Depth: Width: Height: Seat Depth: Seat Width: Back Width: Back Height:	25 ³ /4 26 35 ¹ /4 17 ³ /4 17 19 ¹ /4 16 ¹ /2	Seat to Floor Height: Usable Seat Depth: Ship Weight: Cube: COM: Weight Rating:	19½ 16½ 36 15.2 1.0 300 lbs.	1 2 3 4 5 6 7	\$610 \$646 \$682 \$709 \$736 \$763 \$790	8 9 10 11 12 L	\$817 \$844 \$871 \$898 \$925 —
HPN2	NESTING CHAIR	DIMENSION	IS			FA	BRIC PRI	CE CO	DES
	Flex-back	Depth:	26	Arm Width:	203⁄4	1	\$675	8	\$882
Model HPN2AUU shown	Fixed Arms Four Legs	Width: Height: Seat Depth: Seat Width: Back Width: Back Height:	26 36 17 ³ / ₄ 17 17 ¹ / ₂ 15 ³ / ₄	Seat to Floor Height: Usable Seat Depth: Ship Weight: Cube: COM: Weight Rating:	19½ 16½ 41 15.2 1.5 300 lbs.	2 3 4 5 6 7	\$773 \$711 \$747 \$774 \$801 \$828 \$855	9 10 11 12 L	\$909 \$936 \$963 \$990 —
Model HPN2AUU shown		Height: Seat Depth: Seat Width: Back Width:	36 17 ³ / ₄ 17 17 ¹ / ₂ 15 ³ / ₄	Usable Seat Depth: Ship Weight: Cube: COM:	16½ 41 15.2 1.5	3 4 5 6 7	\$711 \$747 \$774 \$801 \$828	9 10 11 12 L	\$936 \$963 \$990 —

HOW TO SPECIFY



PILLOW-SOFT® 2090 SERIES



PILLOW-SOFT® 2090 SERIES

Pillow-Soft chairs combine comfort, style and selection to deliver the ultimate seating experience. Each executive chair in the collection combines thick memory foam cushioning with built-in lumbar support to reduce fatigue and increase comfort. Besides the full body support, it adds an authoritative presence to the office. The plush tufted leather or fabric will add a touch of sophistication to your office.








FEATURES

- Responsive memory foam eliminates pressure points and provides lasting comfort.
- Loop arms relieve stress on the shoulder and neck.
- Fully-upholstered outer back.
- Memory foam seat cushion reduces pressure points and responds to contours of the body for lasting comfort.
- Task chairs come standard with pneumatic seat height adjustment, tilt, tilt tension and tilt lock.
- Dual-wheel, hooded casters roll effortlessly and silently.
- Warranted for users up to 300 lbs.

PILLOW-SOFT[®] 2090 Series Options

MODEL OPTIONS



HON BRANDED FABRICS

GRADE 1	GRADE 2	GRADE 3
Black Vinyl	Appoint Seating	Purl
Burgundy Vinyl	Clyde	Silvertex™ Vinyl
Centurion	Dotty	
Compass	Rush	
Contourette Polyurethane	Seed	
Dapper	Spin Seating	
Hamilton	Whisper Vinyl	
Inertia		
Optic		

For a complete list of fabrics, including partnership fabrics, go to hon.com/fabricsandfinishes.

Reference Fabric Color Combinations on pages 20-24 for color codes and legend on page 21 for lead times. For additional HON to Supply COM fabric grade pricing, go to **honready.hon.com** and click on the HON to Supply COM link.

Ø For Fire Code model, availability and ordering method, refer to pages 28-31. Available on select models, contact HON Customer Support for availability.

PILLOW-SOFT® 2090 Series



\$585

\$657

\$729

\$783

\$837

\$891

\$945

1

2

3

4

5

6

7

FABRIC PRICE CODES

FABRIC PRICE CODES

8

9

10

11

12

L

\$999

\$1053

\$1107

\$1161

\$1215

\$735

(Black)

(Navy)

(Black)

H2091

H2095



Pneumatic Depth: Swivel Width: Tilt Height: Tilt Tension Seat Dep Tilt Lock Seat Wid

DIMENSIONS

29³/4

261/4

461/2

21

22

22

25

Arm Width:

Ship Weight:

Weight Rating:

NOTES: When selecting leather, the 2090 Series uses SR Leather only. All models are also available in Grade 1 EB vinyl (which matches

Cube:

COM:

Seat to Floor Height:

Usable Seat Depth:

Depth:

Width:

Height:

Seat Depth:

Seat Width:

Back Width:

Back Height:

DIMENSIONS

Padded Loop Arms
Functions: A, E, F, K, L ዕ
(Function Key on pages 18-19)

EXECUTIVE HIGH-BACK

Functions: A, E, F, K, L 🔘

(Function Key on pages 18-19)

EXECUTIVE HIGH-BACK

Pneumatic

Tilt Tension

SR Leather).

Tilt Lock

Arms

Swivel

Tilt

Depth:29Width:26Height:47Seat Depth:173Seat Width:21Back Width:21Back Height:29	 Seat to Floor Height: Usable Seat Depth: Ship Weight: Cube: COM: 	21 16-21 17½ 57 7.1 N/A 275 lbs.	Fabric PWST10 PWST90 SofThread PWST11	\$437 \$437 ™ Leather \$457
---	--	--	---	--------------------------------------

20¼

181/2

16.0

3.0

300 lbs.

57

16³/4-21¹/4

NOTES: When selecting upholstery, the H2095 is only available in PWST10 (Black fabric), PWST90 (Navy fabric), and PWST11 (Black SofThread[™] Leather).





MANAGERIAL MID-BACK	DIMENSION	IS			FA	BRIC PRI	CE CO	DES
Pneumatic	Depth:	283/4	Arm Width:	201/4	1	\$559	8	\$973
Swivel	Width:	261/4	Seat to Floor Height:	163/4-211/4	2	\$631	9	\$1027
Tilt	Height:	413/4	Usable Seat Depth:	181/2	3	\$703	10	\$1081
Tilt Tension	Seat Depth:	21	Ship Weight:	54	4	\$757	11	\$1135
Tilt Lock	Seat Width:	22	Cube:	16.0	5	\$811	12	\$1189
Arms	Back Width:	22	COM:	3.0	6	\$865	L	\$709
Functions: A, E, F, K, L	Back Height:	195⁄8	Weight Rating:	300 lbs.	7	\$919		

NOTES: When selecting leather, the 2090 Series uses SR Leather only. All models are also available in Grade 1 EB vinyl (which matches SR Leather).

H2093

GUEST CHAIR DIMENSIONS **FABRIC PRICE CODES** Sled Base 273/4 193/4 \$792 Depth: Arm Width: \$447 8 1 Arms Width: 231/4 Seat to Floor Height: 191/2 2 \$507 9 \$837 Height: 36 Usable Seat Depth: 19 3 \$567 10 \$882 Seat Depth: 211/2 Ship Weight: 38 4 \$612 11 \$927 203/4 16.1 5 \$657 \$972 Seat Width: Cube: 12 Back Width: 211/2 2.5 \$702 COM: 6 L \$597 Back Height: 19¼ Weight Rating: 300 lbs. 7 \$747

NOTES: When selecting leather, the 2090 Series uses SR Leather only. All models are also available in Grade 1 EB vinyl (which matches SR Leather).

HON Recommendation: H2091.H.SR11.T - List Price \$735 **HOW TO SPECIFY**

Select Model Number	Select Caster	Select Fabric	Select Frame
	H Hard Caster S Soft Caster (+ \$30) Does not apply to models H2093 or H2095	See page 227 H2095 only available in 3 fabric options. See above for pricing and selection.	T Black
H 2 0 9 1.	н.	S R 1 1.	Т

PILLOW-SOFT® 2190 SERIES



PILLOW-SOFT® 2190 SERIES

Pillow-Soft chairs combine comfort, style and selection to deliver the ultimate seating experience. Each executive chair in the collection combines thick memory foam cushioning with built-in lumbar support to reduce fatigue and increase comfort. Besides the full body support, it adds an authoritative presence to the office. The plush tufted leather or fabric and optional hardwood accents will add a touch of sophistication to your office.







FEATURES

- Responsive memory foam eliminates pressure points and provides lasting comfort.
- Loop arms relieve stress on the shoulder and neck.
- Fully-upholstered outer back.
- Base features a steel substrate with hardwood base caps.
- Memory foam seat cushion reduces pressure points and responds to contours of the body for lasting comfort.
- Dual-wheel, hooded casters roll effortlessly and silently.
- Solid hardwood in one of eight attractive finishes.
- Warranted for users up to 250 lbs.

PILLOW-SOFT[®] 2190 Series Options

H2192

MODEL OPTIONS





Executive High-Back

Pneumatic, Swivel, Tilt, Tilt Tension, Tilt Lock, Open Padded Loop Arms

H2194



Guest Chair Pneumatic, Swivel, Tilt, Tilt Tension, 4-Leg Base, Open Loop Arms

AVAILABLE FINISHES

Pillow-Soft® 2190 Series Seating is available in 8 wood finishes.

WOOD FINISHES
Bourbon Cherry (H)
Cognac (COGN)
Harvest (C)
Mahogany (N)
Mocha (MOCH)
Natural Maple (D)
Pinnacle (PINC)
Shaker Cherry (F)

HON BRANDED FABRICS

GRADE 1	GRADE 2
Black Vinyl	Appoint Seating
Burgundy Vinyl	Clyde
Centurion	Dotty
Compass	Rush
Contourette Polyurethane	Seed
Dapper	Spin Seating
Hamilton	Whisper Vinyl
Inertia	
Optic	

GRADE 3 Purl Silvertex[™] Vinyl

Tilt Lock, Open Padded Loop Arms

Managerial Mid-Back

For a complete list of fabrics, including partnership fabrics, go to hon.com/fabricsandfinishes.

Reference Fabric Color Combinations on pages 20-24 for color codes and legend on page 21 for lead times. For additional HON to Supply COM fabric grade pricing, go to honready.hon.com and click on the HON to Supply COM link.

🚯 For Fire Code model, availability and ordering method, refer to pages 28-31. Available on select models, contact HON Customer Support for availability.

PILLOW-SOFT® 2190 Series

H2191

ABI

Contraction of the second seco	6

EXECUTIVE HIGH-BACK

DIMENSIONS

FABRIC PRICE CODES

Swivel Tilt Tilt Tension Tilt Lock Open Padded Loop Arms	Width: Height: Seat Depth: Seat Width: Back Width:	26 ¹ / ₄ 46 ¹ / ₂ 21 22 22	Arm Width: Seat to Floor Height: Usable Seat Depth: Ship Weight: Cube: COM:	22 ¹ ⁄ ₄ 16 ³ ⁄ ₄ -21 ¹ ⁄ ₄ 18 ¹ ⁄ ₂ 60 16.0 3.0	1 2 3 4 5 6	\$920 \$992 \$1064 \$1118 \$1172 \$1226	8 9 10 11 12 L	\$1334 \$1388 \$1442 \$1496 \$1550 \$1070	
Functions: A, E, F, K, L	Back Height:	25	Weight Rating:	250 lbs.	7	\$1280			

(Function Key on pages 18-19)

NOTES: Arms are laminated hardwood with urethane top pads. Also available in Grade 1 vinyl EB11 and EB69. (EB matching vinyl used with SR Leather).

H2192



H2194



MANAGERIAL MID-BACK DIMENSIONS **FABRIC PRICE CODES** Pneumatic Depth: 283/4 Arm Width: 22¹/4 1 \$893 8 \$1238 Swivel \$1283 16³/4-21¹/4 \$953 9 Width: 261/4 Seat to Floor Height: 2 Tilt Height: 413/4 Usable Seat Depth: 18½ 3 \$1013 10 \$1328 Tilt Tension Seat Depth: 21 Ship Weight: 57 4 \$1058 11 \$1373 Tilt Lock Seat Width: 22 Cube: 16.0 5 \$1103 12 \$1418 Open Padded Loop Arms Back Width: 22 2.5 \$1148 \$1043 COM: 6 L 250 lbs. Weight Rating: Functions: A, E, F, K, L Back Height: 195/8 7 \$1193 (Function Key on pages 18-19)

NOTES: Arms are laminated hardwood with urethane top pads. Also available in Grade 1 vinyl EB11 and EB69. (EB matching vinyl used with SR Leather).

GUEST CHAIR	DIMENSION	NS			FA	BRIC PRI	CE CO	DES
4-Leg Base	Depth:	27 ¹ / ₂	Arm Width:	193/4	1	\$694	8	\$1039
Open Loop Arms	Width:	231/4	Seat to Floor Height:	191/2	2	\$754	9	\$1084
	Height:	351/2	Usable Seat Depth:	19	3	\$814	10	\$1129
	Seat Depth:	211/2	Ship Weight:	49	4	\$859	11	\$1174
	Seat Width:	203/4	Cube:	17.3	5	\$904	12	\$1219
	Back Width:	21 ¹ / ₂	COM:	2.5	6	\$949	L	\$844
	Back Height:	191⁄4	Weight Rating:	250 lbs.	7	\$994		

NOTES: Guest Chairs available in 4-Leg Base. Also available in Grade 1 vinyl EB11 and EB69. (EB matching vinyl used with SR Leather).

HON Recommendation: H2191.MOCH.CU_ - List Price \$920

HOW TO SPECIFY

1

Select **Model Number** Select Finish See page 230

Select Fabric See page 230



PROMINENT[™] Mesh Chairs

HIGH-BACK

Leg	ent	rpa	g

HVL531



HIGH-BACK

DIMENSIONS

Pneumatic	Depth:	36	Arm Width:	20¼
Swivel	Width:	29	Seat to Floor Height:	18-22
Tilt	Height:	42 ¹ / ₂	Usable Seat Depth:	18
Tilt Tension	Seat Depth:	18	Ship Weight:	36 9
Tilt Lock	Seat Width:	21 ¹ / ₂	Cube:	5.1
Height-adjustable Arms	Back Width:	18 ³ / ₄	Weight Rating:	250 lbs.
Functions: A, E, F, K, L, Q (Function Key on pages 18-19)	Back Height:	23		

PRICE CODE

PRICE CODE

Sandwich Mesh Leather

\$313 \$338

\$339

NOTES: Comfortable and breathable mesh back. Black sandwich mesh or Black SofThread[™] Leather seat. Black frame. Height-adjustable arms. HON 5-Year Limited Warranty.

HON Recommendation: HVL531.MM10 - List Price \$313

DIMENSIONS

HVL530

Synchro-tilt with Seat Slide Depth: 263/4 Back Height: 221/4 Sandwich Mesh Back Height Adjustment Width: 26 Arm Width: 183/4 Height and Width Adjustable 171⁄4-21 Height: 441/4 Seat to Floor Height: Arms Seat Depth: 17½ Ship Weight: 46 Seat Width: 20³/4 Cube: 5.0 Functions: A, B, D, E, J, S Back Width: 171/8 Weight Rating: 250 lbs (Function Key on pages 18-19)

NOTES: HON 5-Year Limited Warranty.

HON Recommendation: HVL530.MM10 - List Price \$339

HVL532




HIGH-BACK	DIMENSIO	NS			PRICE CODE	
Mesh Back Pneumatic Swivel Asynchronous Control Tilt Tilt Tension Tilt Lock Seat Glide Mechanism Back Height Adjustment Height and Width Adjustable Arms	Depth: Width: Height: Seat Depth: Seat Width: Back Width:	26 30¾ 44½ 17%-20% 20½ 19½	Back Height: Arm Width: Seat to Floor Height: Ship Weight: Cube: Weight Rating:	23¼-24½ 18-225⁄a 17-20½ 50 € 6.5 250 lbs.	Sandwich Mesh Leather	\$372 \$397

Functions: A, B, D, E, F, L, O, S (Function Key on pages 18-19)

NOTES: Comfortable and breathable mesh back. Black sandwich mesh or Black SofThread[™] Leather seat. Black frame. Height and width adjustable arms. Seat glide mechanism. Asynchronous control with independent seat and back angle adjustment. HON 5-Year Limited Warrantv.

HON Recommendation: HVL532.MM10 - List Price \$372

HOW TO SPECIFY





PROMINENT[™] Mesh Chairs

\$384

\$435

HVL534

)

HVL539

HVL537

HVL536

HIGH-BACK	DIMENSION	IS			PRICE CODE	
Pneumatic Swivel Tilt Tilt Tension Tilt Lock Height-adjustable Arms	Depth: Width: Height: Seat Depth: Seat Width: Back Width: Back Height:	27 27 41 ¹ / ₈ 19 ¹ / ₈ 20 ¹ / ₈ 19 ¹ / ₈ 22 ³ / ₈	Arm Width: Seat to Floor Height: Usable Seat Depth: Ship Weight: Cube: Weight Rating:	195⁄s 17½-20¾ 19½ 40.6 ④ 5.7 250 lbs.	Mesh	\$38
Functions: A, E, F, K, L, Q (Function Key on pages 18-19) NOTES: Prominent [™] HVL534. Co Warranty.			le mesh back. Black mesh s	eat. Height-adjusta	able arms. HON 5-Year	Limited

HON Recommendation: HVL534.MST3 - List Price \$384

TASK STOOL DIMENSIONS **PRICE CODE** Mesh Back Depth: 27⁹/16 Arm Width 18¹/₈ Mesh \$319 Pneumatic Width: 2817/32 Seat to Floor Height: 21¹⁹/32-28⁵/32 Swivel 171/8 Height: 50 Usable Seat Depth: Height and Width Adjustable Seat Depth: 171/8 Ship Weight: 44.0 **G** Arms Seat Width: 2015/32 Cube: 5.7 Adjustable Footring 250 lbs. Back Width: 171⁄8 Weight Rating: Back Height: 22²⁷/₃₂ Functions: A, E, S

(Function Key on pages 18-19)

NOTES: Prominent[™] HVL539. Black upholstered seat. Height and width adjustable arms. HON 5-Year Limited Warranty.

HON Recommendation: HVL539.MM10 - List Price \$319

HIGH-BACK	DIMENSION	NS			PRICE CODE	
Mesh Back Synchro-tilt with Seat Slide Back Height Adjustment Height and Width Adjustable Arms Mesh Seat	Depth: Width: Height: Seat Depth: Seat Width: Back Width: Back Height:	26 ¹ / ₂ 26 ¹ / ₂ 44 ¹ / ₄ 17 ³ / ₄ 20 ³ / ₄ 17 ¹ / ₈ 22 ¹ / ₄	Arm Width: Seat to Floor Height: Usable Seat Depth: Ship Weight: Cube: Weight Rating:	18 ³ ⁄4 17 ³ ⁄4-21 17 ³ ⁄4 46.0 5.0 250 lbs.	Mesh	\$410
Functions: A, B, D, E, J, S	Dack neight.	2274				

NOTES: HON 5-Year Limited Warranty.

(Function Key on pages 18-19)

HON Recommendation: HVL537.MST3 - List Price \$410

HIGH-BACK DIMENSIONS **PRICE CODE** Mesh Back Depth: 261/2 Arm Width: 187/8 Mesh Asynchronous with Seat Slide Seat to Floor Height: 163/8-203/8 Width: 261/2 Back Height Adjustment Height: $44^{3/4}$ Usable Seat Depth: 171/8 Height and Width Adjustable Seat Depth: 173⁄4 Ship Weight: 48.7 Arms Seat Width: 201/2 6.3 Cube: Mesh Seat Back Width: 171⁄8 Weight Rating: 250 lbs. Back Height: 223/8 Functions: A, B, D, E, F, L, O, S (Function Key on pages 18-19)

NOTES: HON 5-Year Limited Warranty. HON Recommendation: HVL536.MST3 - List Price \$435

HOW TO SPECIFY

L 5 3 4 .

V

Select Fabric
 MM10 Black Sandwich Mesh Fabric Specify for model HVL539 only MST3 Black Mesh Specify for models HVL534, HVL536 and HVL537 only

Т 3

S

PURPOSE®



PURPOSE®

Purpose is designed to flex and adjust to you. Your posture. Your weight. Your movements. Whether in a task chair or stool, the seat and back move independently to constantly respond changes in weight distribution and motion. The innovative YouFit® technology provides a tailored fit with three distinct flex zones to support a range of postures, including sitting, reclining or perching. Designed to intuitively respond to each user's body, there are no complex manual adjustments to master. With Purpose, sitting is believing.









FEATURES

- YouFit® technology intuitively responds to your body's movements.
- The seat and back to move independently for a more comfortable recline.
- Optional arms increase upper body support.
- One-touch seat height adjustment easily moves the seat up and down.
- Shell is available in either Onyx or Platinum.
- Warranted for users up to 300 lbs.

PURPOSE® Options

MODEL OPTIONS





Task Chair (YouFit® Technology)

Plastic Seat and Back, Pneumatic, Swivel



Task Chair (YouFit® Technology)

Upholstered Seat, Plastic Back, Pneumatic, Swivel

Task Stool (YouFit® Technology)

Upholstered Seat, Plastic Back,

Pneumatic, Swivel, Adjustable

Task Chair (YouFit® Technology)


Upholstered Seat and Back, Pneumatic, Swivel







Task Stool (YouFit® Technology) Plastic Seat and Back, Pneumatic, Swivel, Adjustable Footring





HR1W

Task Stool (YouFit® Technology)

Upholstered Seat and Back, Pneumatic, Swivel, Adjustable Footring

CASTERS	CODE	DESCRIPTION	PRICE
OB)	н	Hard Caster	+ \$0
OB	S	Soft Caster	+ \$30

SHELL COLOR	CODE	DESCRIPTION	PRICE
	ON	Onyx	+ \$0
	PT	Platinum	+ \$0
BASE	CODE	DESCRIPTION	PRICE
	T	Black	+ \$0
	PLAT	Platinum	+ \$0

PURPOSE[®] Fabric Options

HON BRANDED FABRICS

GRADE 1	GRADE 2	GR
Centurion		Silv

GRADE 3 Silvertex[™] Vinyl

For a complete list of fabrics, including partnership fabrics, go to hon.com/fabricsandfinishes.

Reference Fabric Color Combinations on pages 20-24 for color codes and legend on page 21 for lead times.

For Fire Code model, availability and ordering method, refer to pages 28-31. Available on select models, contact HON Customer Support for availability.

PURPOSE[®] Dimensions

DIMENSIONS

MODEL	HR1P	HR1S	HR1W	HR5P	HR5S	HR5W
Depth Armless	26″	26″	26″	26″	26″	26″
Depth with Fixed Arms	26″	26″	26″	26″	26″	26″
Depth with Adjustable Arms	26″	26″	26″	26″	26″	26″
Width Armless	26″	26″	26″	26″	26″	26″
Width with Fixed Arms	26″	26″	26″	26″	26″	26″
Width with Adjustable Arms	271/2"	271/2"	271/2"	271/2"	27 ¹ /2"	271/2"
Height Armless	371/2"	371/2"	37 ¹ / ₂ ″	50 ³ /4″	50 ³ /4″	50 ³ /4″
Height with Fixed Arms	371/2"	37 ¹ /2"	371/2"	50 ³ /4″	50 ³ /4″	50 ³ /4″
Height with Adjustable Arms	37½″	371/2"	371/2"	50 ³ /4″	50 ³ /4″	50 ³ /4″
Seat Depth	153/4″	16 ¹ /2″	16″	15 ³ /4″	161/2″	16″
Seat Width	19″	19½″	191⁄2″	19″	191/2″	19½″
Back Width	18″	18″	18″	18″	18″	18″
Back Height	19 ³ /4″	19¼″′	19¼″	19 ³ /4″	19 ³ /4″	19¼″
Adjustable Arms Width	20″	20″	20″	20″	20″	20″
Fixed Arms Width	21‴	21″	21″	21″	21″	21″
Seat to Floor Height	161/4''-201/4''	161/2"-201/2"	161/2"-201/2"	233/4"-333/4"	24"-34"	24''-34''
Usable Seat Depth	15 ³ /4″	16 ¹ /2″	16″	16 ¹ /2″	16½″	16″
Ship Weight Armless	28 G	30 S	31 G	34 S	36 G	37 🕄
Ship Weight with Fixed Arms	32 🕄	34 S	35 G	38 G	39 G	41 🚱
Ship Weight with Adjustable Arms	33 G	35 G	36 G	39 G	40 G	41 😡
Cube Armless	11.1	11.1	11.1	11.1	11.1	11.1
Cube with Fixed Arms	11.1	11.1	11.1	11.1	11.1	11.1
Cube with Adjustable Arms	11.1	11.1	11.1	11.1	11.1	11.1
Weight Capacity	300 lbs	300 lbs	300 lbs	300 lbs	300 lbs	300 lbs



PURPOSE®

HR1P

HR1S



TASK CHAIR	DIMENSION	IS			LIST PRICE
YouFit* Technology Plastic Seat and Back Pneumatic Swivel	Depth: Width: Height: Seat Depth:	26 26 37½ 15¾	Seat to Floor Height: Usable Seat Depth: Ship Weight: Cube:	16¼-20¼ 15¾ 28 € 11.1	\$392
Functions: A, Q, E (Function Key on pages 18-19)	Seat Width: Back Width: Back Height:	19 18 19¾	Weight Rating:	300 lbs.	
NOTES: Add "FC" suffix to Mode	Number for C	A Technic	al Bulletin 133 compliance	Add uncharge of \$	40 See page 239 for F

NOTES: Add "FC" suffix to Model Number for CA Technical Bulletin 133 compliance. Add upcharge of \$40. See page 239 for Fixed or Adjustable Arm packs.

Dimensions, weights and cubes shown above are for the armless model only. See page 236 for all other arm type specifications.

	DIVENSIO					
TASK CHAIR	DIMENSIO	NS			FA	BRIC PRICE CODES
YouFit [®] Technology	Depth:	26	Seat to Floor Height:	161/2-201/2	1	\$476
Upholstered Seat	Width:	26	Usable Seat Depth:	16½	3	\$524
Plastic Back	Height:	371/2	Ship Weight:	30 S		
Pneumatic	Seat Depth:	161/2	Cube:	11.1		
Swivel	Seat Width:	191/2	Weight Rating:	300 lbs.		
Functions: A, Q, E	Back Width:	18				
(Function Key on pages 18-19)	Back Height:	19¼				

NOTES: Add "FC" suffix to Model Number for CA Technical Bulletin 133 compliance. Add upcharge of \$90. See page 239 for Fixed or Adjustable Arm packs.

Dimensions, weights and cubes shown above are for the armless model only. See page 236 for all other arm type specifications.

HR1W

TASK CHAIR	DIMENSION	IS			FA	BRIC PRICE CODES
YouFit [®] Technology Upholstered Seat and Back Pneumatic Swivel Functions: A, Q, E (Function Key on pages 18-19)	Depth: Width: Height: Seat Depth: Seat Width: Back Width: Back Height:	26 26 37½ 16 19½ 18 19¼	Seat to Floor Height: Usable Seat Depth: Ship Weight: Cube: Weight Rating:	16½-20½ 16 31 € 11.1 300 lbs.	1 3	\$532 \$580

NOTES: Add "FC" suffix to Model Number for CA Technical Bulletin 133 compliance. Add upcharge of \$90. See page 239 for Fixed or Adjustable Arm packs.

Dimensions, weights and cubes shown above are for the armless model only. See page 236 for all other arm type specifications.

HON Recommendation: HR1W.APLT.H.PT.CU__.PLAT - List Price \$607

HOW TO SPECIFY

Select Model Number	Select Arm Type	Select Caster/Glide	Select Shell Color	Select Fabric	Select Base
	ABLKAdjustable Black Arms (+ \$75)APLTAdjustable Platinum Arms (+ \$75)FBLKFixed Black Arms (+ \$65)FPLTFixed Platinum Arms (+ \$65)NArmless	H Hard Caster S Soft Caster (+ \$30)	ON Onyx PT Platinum	CU Centurion (Grade 1) SX Silvertex™ (Grade 3) Not specified for model HRIP See pages 22 and 24 for Centurion and Silvertex™ color options	T Black PLAT Platinum
H R 1 W.	APLT.	н.	РТ.	C U 1 0.	PLAT
HR1WFC.	APLT.	н.	PT.	C U 1 0.	PLAT

Fire Code Option: For CA Technical Bulletin 133 compliant shells and fabric. Available shell colors are ON Onyx and PT Platinum; Fabric available in CU Centurion only. Add Suffix: FC to model number as shown above. Note \$40 upcharge per plastic seat and \$90 upcharge per upholstered seat.

PURPOSE®

- LL	DED
- 17	KJP

)))(P)
	R)

TASK STOOL	DIMENSION	IS			LIST PRICE
YouFit* Technology Plastic Seat and Back Pneumatic Swivel Adjustable Footring	Depth: Width: Height: Seat Depth: Seat Width:	26 26 50 ³ ⁄4 15 ³ ⁄4 19	Seat to Floor Height: Usable Seat Depth: Ship Weight: Cube: Weight Rating:	23 ³ /4-33 ³ /4 16 ¹ /2 34 © 11.1 300 lbs.	\$444
Functions: A, Q, E (Function Key on pages 18-19)	Back Width: Back Height:	18 19³⁄4			
NOTES: Add "FC" suffix to Mode Adjustable Arm packs.	el Number for C	A Technic	cal Bulletin 133 compliance.	Add upcharge of \$	40. See page 239 for Fixed or

Dimensions, weights and cubes shown above are for the armless model only. See page 236 for all other arm type specifications.

HR5S



TASK STOOL	DIMENSION	IS			FA	BRIC PRICE CODES
YouFit* Technology Upholstered Seat Plastic Back Pneumatic Swivel Adjustable Footring	Depth: Width: Height: Seat Depth: Seat Width: Back Width:	26 26 50 ³ ⁄ ₄ 16 ¹ ⁄ ₂ 19 ¹ ⁄ ₂ 18	Seat to Floor Height: Usable Seat Depth: Ship Weight: Cube: Weight Rating:	24-34 16½ 36 S 11.1 300 lbs.	1 3	\$529 \$577
Functions: A, Q, E (Function Key on pages 18-19)	Back Height:	193/4				

Dimensions, weights and cubes shown above are for the armless model only. See page 236 for all other arm type specifications.

HR5W	TASK STOOL	DIMENSION	IS			FA	BRIC PRICE CODES
	YouFit* Technology Upholstered Seat and Back Pneumatic Swivel Adjustable Footring Functions: A, Q, E (Function Key on pages 18-19)	Depth: Width: Height: Seat Depth: Seat Width: Back Width: Back Height:	26 26 50 ³ ⁄ ₄ 16 19 ¹ ⁄ ₂ 18 19 ¹ ⁄ ₄	Seat to Floor Height: Usable Seat Depth: Ship Weight: Cube: Weight Rating:	24-34 16 37 € 11.1 300 lbs.	1 3	\$584 \$632
	NOTES: Add "FC" suffix to Mode Adjustable Arm packs. Dimensions, weights and cul						

Dimensions, weights and cubes shown above are for the armless model only. See page 236 for all other arm type specifications.

HOW TO SPECIFY

Select Model Number	Select Arm Type	Select Caster/Glide	Select Shell Color	Select Fabric	Select Base
	ABLK Adjustable Black Arms (+ \$75) APLT Adjustable Platinum Arms (+ \$75) FBLK Fixed Black Arms (+ \$65) FPLT Fixed Platinum Arms (+ \$65) N Armless	H Hard Caster S Soft Caster (+ \$30)	ON Onyx PT Platinum	CU Centurion (Grade 1) SX Silvertex [™] (Grade 3) Not specified for model HR5P See pages 22 and 24 for Centurion and Silvertex [™] color options	T Black PLAT Platinum
H R 5 P.	APLT.	Η.	РТ.	C U 1 0.	PLAT
HR5PFC.	APLT.	н.	РТ.	C U 1 0.	PLAT

🚯 Fire Code Option: For CA Technical Bulletin 133 compliant shells and fabric. Available shell colors are ON Onyx and PT Platinum; Fabric available in CU Centurion only. Add Suffix: FC to model number as shown above. Note \$40 upcharge per plastic seat and \$90 upcharge per upholstered seat.

GSA SIN 711-18





HRAAP	ADJUSTABLE ARM PACK Available in Black (T) or Platinum (PLAT)	DIMENSIONS Adjustable Arms Width: Height from Seat: Ship Weight: Cube:	20 6¾-10¾ 5 ⊙ 1.0	LIST PRICE \$112
HRFAP	FIXED ARM PACK Available in Black (T) or Platinum (PLAT)	DIMENSIONS Arm Width: Height from Seat: Ship Weight: Cube:	21 9 5 9 1.0	LIST PRICE \$102

HOW TO SPECIFY



SEATING 7/2018 List Pricer HOD. 239

QUOTIENT®



QUOTIENT®

Finding a universal seating solution to satisfy a variety of needs and users can be challenging, especially with something as personal as a chair. With a mesh back for comfort, an advanced seat cushion that follows the body's contours, and a stool option for standing-height worksurfaces, Quotient is much more than the sum of its parts. Height- and width-adjustable arms help anyone find the upper body support they need. The perfect blend of comfort and style, Quotient is where form and function are perfectly divided.





FEATURES

- Contoured seat cushion reduces pressure points.
- Responsive synchro-tilt control provides a smooth, natural recline.
- ilira®-stretch material cradles the spine.
- One-touch seat height adjustment easily moves the seat up and down.
- Tilt tension controls the rate and ease of recline.
- Tilt lock allows the user to lock out the tilt function.
- 360-degree swivel provides freedom of movement in any direction.
- Height- and width-adjustable arms provide a custom fit.
- Available in hundreds of quality HON fabrics.
- Warranted for users up to 300 lbs.

QUOTIENT® Options

MODEL OPTIONS

HQTMM





Task Chair Pneumatic, Swivel, Synchro-tilt, Tilt Tension, Tilt Lock

Task Stool Pneumatic, Swivel, Synchro-tilt, Tilt Tension, Tilt Lock

MECHANISM	CODE	DESCRIPTION	PRICE
	YO	Synchro-Tilt	+\$0
ARM STYLE	CODE	DESCRIPTION	PRICE
	Ν	Armless	+ \$0
	Α	Height and Width Adjustable Arms	+ \$75
CASTERS/ GLIDE	CODE	DESCRIPTION	PRICE
GLIDE			
() I	н	Hard Caster	+\$0
	S	Soft Caster	+\$30
<u> </u>	G	Bell Glide	+ \$25

BACK CODE DESCRIPTION PRICE *ilira®-stretch mesh back options:* IM Black + \$0 CODE

SB

BASE

	Standard Base	+ \$0
-	DESCRIPTION	PRICE

QUOTIENT[®] Fabric Options

HON BRANDED FABRICS

GRADE 1	GRADE 2	GRADE 3	GRADE L
Attire	Appoint Seating	In Season	Denver Leather
Centurion	Clyde	Purl	
Compass	Dotty	Silvertex™ Vinyl	
Contourette Polyurethane	Rush		
Dapper	Seed		
Hamilton	Spin Seating		
Inertia	Whisper Vinyl		
Optic			
			1

For a complete list of fabrics, including partnership fabrics, go to hon.com/fabricsandfinishes.

Reference Fabric Color Combinations on pages 20-24 for color codes and legend on page 21 for lead times.

For Fire Code model, availability and ordering method, refer to pages 28-31. Available on select models, contact HON Customer Support for availability.



QUOTIENT®

HQTMM

HQTSM

	TASK CHAIR	DIMENSION	IS			FA	BRIC PRI	CE CO	DES	
	Pneumatic Swivel	Depth: Width:	29½ 29½	Arm Width: Seat to Floor Height:	17½-20 16-22	1 2	\$416 \$428	8 9	\$485 \$494	
	Synchro-tilt	Height:	38 ¹ /2	Usable Seat Depth:	17	3	\$440	10	\$503	
	Tilt Tension	Seat Depth:	19 ¹ /4	Ship Weight (with arms):	36.5 S	4	\$449	11	\$512	
\rightarrow	Tilt Lock	Seat Width:	19	Ship Weight (armless):	33.0 🕲	5	\$458	12	\$521	
	Functions: A, E, J, K, L	Back Width:	18	Cube (with arms):	7.6	6	\$467	L	\$516	
	(Function Key on pages 18-19)	Back Height:	19	Cube (armless):	7.6	7	\$476			
				Weight Rating:	300 lbs.					
	TASK STOOL	DIMENSION	IS			FA	BRIC PRI	CE CO	DES	
	Pneumatic	Depth:	29 ¹ / ₂	Arm Width:	171/2-20	1	\$469	8	\$538	
	Swivel	Width:	29 ¹ / ₂	Seat to Floor Height:	23-33	2	\$481	9	\$547	
4	Synchro-tilt	Height:	49¼	Usable Seat Depth:	17	3	\$493	10	\$556	
\mathcal{I}	Tilt Tension	Seat Depth:	19¼	Ship Weight (with arms):	42.0 S	4	\$502	11	\$565	
	Tilt Lock	Seat Width:	19	Ship Weight (armless):	38.5 G	5	\$511	12	\$574	
	Functions: A, E, J, K, L	Back Width:	18	Cube (with arms):	7.6	6	\$520	L	\$569	
	(Function Key on pages 18-19)	Back Height:	19	Cube (armless):	7.6	7	\$529			

Weight Rating:

300 lbs.

HON Recommendation: HQTMM.YO.A.H.IM.CU__.SB - List Price \$491

HOW TO SPECIFY

Select Model Number	Select Control Type	Select Arm Type	Select Caster/Glide	Select Mesh Back	Select Fabric	Select Base
	YO Synchro-Tilt	 A Armless A Height and Width Adjustable Arms (+ \$75) 	H Hard CasterS Soft Caster (+ \$30)B Bell Glide (+ \$25)	ilira*-stretch options IM Black	See page 242	SB Standard Base
HQTMM.	Y 0 .	Α.	н.	I M .	C U 1 0.	SB

243

RILEY[™]



RILEY[™]

Create a welcoming area that perfectly fits your space and supports your guests with Riley. The linear, streamlined design of this guest chair collection puts you in control over your environment. Chairs can be ganged to create straight rows. Wrap around corner units. Even stand alone. Riley even feels at home in the corner office, with elegant lines, high-quality fabrics and rich hardwood finishes. Riley is a chameleon that is truly a welcome addition to any space.







FEATURES

- Nylon glides slide effortlessly on all surfaces.
- Graceful double-arched arms add style and comfort.
- Chairs can be connected in-line with a table between them, or arranged in an L-configuration by connecting to a corner table (bariatric chair cannot be ganged).
- Catalyzed finish enhances stain and mar resistance.
- HWGN1 is a stand-alone guest chair that can be used with tables on either side.
- Start with model HWGN2 for an in-line ganging layout, add HWGN3 for middle seats and HWGN4 to complete the grouping.
- Solid hardwood in one of eight attractive finishes.
- Available in hundreds of quality HON fabrics.
- Warranted for users up to 250 lbs. (Bariatric chair warranted for users up to 500 lbs.)



AVAILABLE FINISHES

Riley[™] Series Seating is available in 8 wood finishes.

WOOD FINISHES	
Bourbon Cherry (H)	
Cognac (COGN)	
Harvest (C)	
Mahogany (N)	
Mocha (MOCH)	
Natural Maple (D)	
Pinnacle (PINC)	
Shaker Cherry (F)	

HON BRANDED FABRICS

GRADE1	GRADE 2	GRADE 3	GRADE L
Attire	Appoint Seating	In Season	Denver Leather
Centurion	Clyde	Purl	
Compass	Dotty	Silvertex [™] Vinyl	
Contourette Polyurethane	Rush		
Dapper	Seed		
Hamilton	Spin Seating		
Inertia	Whisper Vinyl		
Optic			

For a complete list of fabrics, including partnership fabrics, go to hon.com/fabricsandfinishes.

Reference Fabric Color Combinations on pages 20-24 for color codes and legend on page 21 for lead times. For additional HON to Supply COM fabric grade pricing, go to **honready.hon.com** and click on the HON to Supply COM link.

Sor Fire Code model, availability and ordering method, refer to pages 28-31. Available on select models, contact HON Customer Support for availability.

SPECIFYING INFORMATION

RILEY[™] Options

Riley models can be ganged to create seating areas in Office, Education or Health care settings. Using Four different seating models as well as two table styles, the possibilities are limitless. Shown below are the Riley models and examples of ganged seating applications. NOTE THAT ALL REFERENCES TO SIDE ARE FROM THE SEATED PERSPECTIVE.

HWGN1



Guest Chair

- May be used as a standalone model or for use with table models HWGNC or HWGNT on either side.
- · Not for use in ganging with other seating models. No chair connection on either side.

HWGN2

Starter Gang Chair

- May always be part of a ganged seating solution. May be used with HWGN3 or tables HWGNC or HWGNT on the left side.
- Left side no connection, right side holes.

HWGN3



In-Line Gang Chair

- Used for in-line positions only. Not Connects only to HWGN2 or for use in a starting or end position due to exposed
- connection points. • Left side dowels & bracket, Right side holes.

HWGN4



End Gang Chair

- HWGN3.
- Must be used in the end position.
- Tables may be connected to the Right side.

HWGN5



Bariatric Single Seat

- · Standalone model only.
- May not be ganged with other seating or table models.

HWGNC



Corner Ganging Table


· For use with models HWGN1 — Either side HWGN2 - Left side HWGN4 - Right side.

See below for Typical layouts using the models listed above.

HWGNT

In-Line Ganging Table

· For use with models HWGN1 - Either side HWGN2 - Left side HWGN4 - Right side.







HWGN1



GUEST CHAIR	DIMENSIO	NS			FA	BRIC PRI	CE CO	DES
Leg Base	Depth:	24¼	Arm Width:	195⁄8	1	\$806	8	\$1013
Arms	Width:	23	Seat to Floor Height:	19	2	\$842	9	\$1040
	Height:	331/4	Usable Seat Depth:	171/2	3	\$878	10	\$1067
	Seat Depth:	171/2	Ship Weight:	35	4	\$905	11	\$1094
	Seat Width:	195/8	Cube:	15.1	5	\$932	12	\$1121
	Back Width:	193/4	COM:	1.5	6	\$959	L	\$1106
	Back Height:	151/2	Weight Rating:	250 lbs.	7	\$986		

NOTES: HWGN1 is a stand alone guest chair that can be used with tables on either side. Coordinating ganging tables available for use with Riley series seating. See page 251.

HWGN2



STARTER GANG CHAIR	DIMENSION	IS			FA	BRIC PRI	CE CO	DES
Ganging Access on Right Side	Depth:	241/4	Arm Width:	195⁄8	1	\$806	8	\$1013
	Width:	23	Seat to Floor Height:	19	2	\$842	9	\$1040
	Height:	33¼	Usable Seat Depth:	17 ¹ / ₂	3	\$878	10	\$106
	Seat Depth:	171/2	Ship Weight:	35	4	\$905	11	\$109
	Seat Width:	195/8	Cube:	15.1	5	\$932	12	\$1121
	Back Width:	193⁄4	COM:	1.5	6	\$959	L	\$1106
	Back Height:	151/2	Weight Rating:	250 lbs.	7	\$986		

NOTES: Start with model HWGN2 for an in-line ganging layout. Add model HWGN3 in between and end with HWGN4 to complete the grouping. Coordinating ganging tables available for use with Riley series seating. See page 251.

HWGN3



IN-LINE GANG LEG CHAIR	DIMENSION	IS			FA	BRIC PRI	CE CO	DES
Ganging Access on Both Sides	Depth:	24¼	Arm Width:	195/8	1	\$684	8	\$891
	Width:	21 ¹ / ₂	Seat to Floor Height:	19	2	\$720	9	\$918
	Height:	33¼	Usable Seat Depth:	171/2	3	\$756	10	\$945
	Seat Depth:	171/2	Ship Weight:	30	4	\$783	11	\$972
	Seat Width:	195/8	Cube:	15.1	5	\$810	12	\$999
	Back Width:	193/4	COM:	1.5	6	\$837	L	\$984
	Back Height:	151/2	Weight Rating:	250 lbs.	7	\$864		

NOTES: Start with model HWGN2 for an in-line ganging layout. Add model HWGN3 in between and end with HWGN4 to complete the grouping. Coordinating ganging tables available for use with Riley series seating. See page 251.

HON Recommendation: HWGN1.MOCH.CU_ - List Price \$806

HOW TO SPECIFY

Select Model Number Select Finish See page 245



MOCH

Select Fabric
See page 245



SEATING

247





💭 🗚 🚷 🚛

HWGN4

END GANG LEG CHAIR

DIMENSIONS

FABRIC PRICE CODES

Ganging Access on Left Side Depth: Width: Height: Seat Depth: Seat Width: Back Width: Back Height:	241/4 211/2 331/4 171/2 195/8 193/4 151/2	Arm Width: Seat to Floor Height: Usable Seat Depth: Ship Weight: Cube: COM: Weight Rating:	19⁵⁄⁄a 19 17½ 30 15.1 1.5 250 lbs.	1 2 3 4 5 6 7	\$684 \$720 \$756 \$783 \$810 \$837 \$864	8 9 10 11 12 L	\$891 \$918 \$945 \$972 \$999 \$984
--	---	--	--	---------------------------------	---	-------------------------------	--

NOTES: Start with model HWGN2 for an in-line ganging layout. Add model HWGN3 in between and end with HWGN4 to complete the grouping. Coordinating ganging tables available for use with Riley series seating. See page 251.

HWGN5



BARIATRIC SINGLE SEAT	DIMENSION	IS			FA	BRIC PRIC	CE CO	DES
Leg Base	Depth:	26½	Arm Width:	301/4	1	\$1344	8	\$1689
Arms	Width:	34	Seat to Floor Height:	181/2	2	\$1404	9	\$1734
	Height:	33½	Usable Seat Depth:	18	3	\$1464	10	\$1779
	Seat Depth:	18	Ship Weight:	80	4	\$1509	11	\$1824
	Seat Width:	301/4	Cube:	40.6	5	\$1554	12	\$1869
	Back Width:	301/4	COM:	2.5	6	\$1599	L	\$1844
	Back Height:	18	Weight Rating:	500 lbs.	7	\$1644		

NOTES: Coordinating ganging tables available for use with Riley series seating. See page 251.

I HWGN5 is a Single Seat Bariatric chair warranted to 500 lbs. Not designed to be used for ganging.

HON Recommendation: HWGN5.MOCH.CU__ - List Price \$1344

HOW TO SPECIFY

Select Model Number	Select Finish	Select Fabric
	See page 245	See page 245
HWGN5.	MOCH.	C U 1 0





HWGN1B

V	

DIMENSIONS

FABRIC PRICE CODES

Wipe-out Back Leg Base Arms	Depth: Width: Height: Seat Depth: Seat Width:	24 ¹ / ₄ 23 33 ¹ / ₄ 17 ¹ / ₂ 19 ⁵ / ₈	Arm Width: Seat to Floor Height: Usable Seat Depth: Ship Weight: Cube:	195% 19 17½ 35 15.1	1 2 3 4 5	\$884 \$920 \$956 \$983 \$1010	8 9 10 11 12	\$1091 \$1118 \$1145 \$1172 \$1199
			1 0		4 5 6	+		
	Back Height:	151/2	Weight Rating:	250 lbs.	7	\$1064		-

NOTES: HWGN1B is a stand alone guest chair that can be used with tables on either side.

HWGN2B



STARTER GANG CHAIR	DIMENSIO	DIMENSIONS					FABRIC PRICE CODES				
Wipe-out Back	Depth:	24¼	Arm Width:	195⁄8	1	\$884	8	\$1091			
Ganging Access on	Width:	23	Seat to Floor Height:	19	2	\$920	9	\$1118			
Right Side	Height:	33 ¹ /4	Usable Seat Depth:	17 ¹ / ₂	3	\$956	10	\$1145			
	Seat Depth:	171/2	Ship Weight:	35	4	\$983	11	\$1172			
	Seat Width:	195/8	Cube:	15.1	5	\$1010	12	\$1199			
	Back Width:	193/4	COM:	2.0	6	\$1037	L	\$1184			
	Back Height:	151/2	Weight Rating:	250 lbs.	7	\$1064					

NOTES: Start with model HWGN2B for an in-line ganging layout. Add model HWGN3B in between and end with HWGN4B to complete the grouping.

HWGN3B

|--|

IN-LINE GANG LEG CHAIR	DIMENSIONS				FABRIC PRICE CODES				
Wipe-out Back	Depth:	241/4	Arm Width:	195⁄8	1	\$762	8	\$969	
Ganging Access on	Width:	21 ¹ / ₂	Seat to Floor Height:	19	2	\$798	9	\$996	
Both Sides	Height:	33¼	Usable Seat Depth:	17 ¹ /2	3	\$834	10	\$1023	
	Seat Depth:	17½	Ship Weight:	30	4	\$861	11	\$1050	
	Seat Width:	195/8	Cube:	15.1	5	\$888	12	\$1077	
	Back Width:	193⁄4	COM:	2.0	6	\$915	L	\$1062	
	Back Height:	151/2	Weight Rating:	250 lbs.	7	\$942			

NOTES: Start with model HWGN2B for an in-line ganging layout. Add model HWGN3B in between and end with HWGN4B to complete the grouping.

HON Recommendation: HWGN1B.MOCH.CU__ - List Price \$884

HOW TO SPECIFY

Select **Model Number** Select Finish See page 245

SEATING

See page 245

Select

Fabric





Icon Legend on page 1

HWGN4B

END GANG LEG CHAIR

DIMENSIONS

FABRIC PRICE CODES

(Wipe-out Back Ganging Access on Left Side	Depth: Width: Height: Seat Depth: Seat Width: Back Width: Pack Height:	24 ¹ / ₄ 21 ¹ / ₂ 33 ¹ / ₄ 17 ¹ / ₂ 19 ⁵ / ₈ 19 ³ / ₄	Arm Width: Seat to Floor Height: Usable Seat Depth: Ship Weight: Cube: COM: Weight Pating:	195% 19 17½ 30 15.1 2.0	1 2 3 4 5 6 7	\$762 \$798 \$834 \$861 \$888 \$915 \$942	8 9 10 11 12 L	\$969 \$996 \$1023 \$1050 \$1077 \$1062
		Back Height:	151/2	Weight Rating:	250 lbs.	7	\$942		

NOTES: Start with model HWGN2B for an in-line ganging layout. Add model HWGN3B in between and end with HWGN4B to complete the grouping.

HWGN5B

ų	

BARIATRIC SINGLE SEAT	DIMENSION	DIMENSIONS					FABRIC PRICE CODES				
Wipe-out Back	Depth:	26 ¹ / ₂	Arm Width:	301/4	1	\$1422	8	\$1767			
Leg Base	Width:	34	Seat to Floor Height:	18½	2	\$1482	9	\$1812			
Arms	Height:	33 ¹ / ₂	Usable Seat Depth:	18	3	\$1542	10	\$1857			
	Seat Depth:	18	Ship Weight:	80	4	\$1587	11	\$1902			
	Seat Width:	301/4	Cube:	40.6	5	\$1632	12	\$1947			
	Back Width:	301/4	COM:	2.5	6	\$1677	L	\$1922			
	Back Height:	18	Weight Rating:	500 lbs.	7	\$1722					

HWGN5B is a Single Seat Bariatric chair warranted to 500 lbs. Not designed to be used for ganging.

HON Recommendation: HWGN5B.MOCH.CU_ - List Price \$1422

HOW TO SPECIFY

Select Model Number	Select Finish	Select Fabric
	See page 245	See page 245
HWGN5B.	MOCH.	







HWGNC	CORNER GANGING TABLE	DIMENSION	IS			LIST PRICE
	 Includes leg and two brackets. Mounting height – 16". For use with Riley seating models HWGN1, HWGN2 and HWGN4. Attaches to Riley seating models for an in-line or corner ganging application. Specify wood finish. Made from select hardwoods. 	Depth: Width: Height:	28 28 16	Ship Weight: Cube:	48 9 3.3	\$658
HWGNT	CENTER GANGING TABLE	DIMENSION	IS			LIST PRICE

HON Recommendation: HWGNC.MOCH - List Price \$658





		EZ
		17

PRICE CODE

HVL606

HVL616

GUEST CHAIR

DIMENSIONS

Leg Base Armless Stacks up to Four High	Depth: Width: Height: Seat Depth: Seat Width: Back Width:	21 21 ¹ / ₄ 32 ³ / ₄ 17 ¹ / ₂ 19 18 ¹ / ₂	Back Height: Seat to Floor Height: Usable Seat Depth: Ship Weight: Cube: Weight Rating:	16 19 17½ 16 9 2.1 250 lbs.	Fabric Leather	\$121 \$151
---	--	--	--	---	-------------------	----------------

NOTES: Fabric or Black SofThread[™] Leather. Stackable up to four high. Round tube construction. Frame available in Black. **HON 5-Year** Limited Warranty.

HON Recommendation: HVL606.VA10 - List Price \$121

GUEST CHAIR	DIMENSIO	IS			PRICE CODE	
Leg Base	Depth:	21	Arm Width:	201/8	Fabric	\$136
Arms	Width:	231/4	Seat to Floor Height:	19	Leather	\$166
Stacks up to Four High	Height:	323/4	Usable Seat Depth:	171/2		
	Seat Depth:	171/2	Ship Weight:	18 S		
	Seat Width:	19	Cube:	2.1		
	Back Width:	18½	Weight Rating:	250 lbs.		
	Back Height:	16				

NOTES: Fabric or Black SofThread[™] Leather. Stackable up to four high. Round tube construction. Frame available in Black. **HON 5-Year** Limited Warranty.

HON Recommendation: HVL616.VA10 - List Price \$136

Select Model Number	Select Fabric
	SB11 Black SofThread™ Leather VA10 Black Fabric VA19 Charcoal Fabric VA90 Navy Fabric
HVL606.	VAIO

SMARTLINK®



SMARTLINK®

SmartLink chairs use a responsive, contoured design to support the way students move, allowing them to turn around, sit sideways, lean back and stay comfortable for longer periods of time. The flexible Learning Curve™ design encourages a wider range of movement, keeping students focused and attentive throughout the day. The lightweight frame with casters or glides make it easy to reconfigure the classroom at a moments notice.







FEATURES

- Available in 12 shell colors.
- Available in multiple sizes to accommodate users of all ages.
- Built-in handle makes chairs easy to move.
- Contoured seat back holds a backpack in place.
- High strength tubular steel frame on 4-Leg and Cantilever models.
- 4-leg chairs stack five high.
- Task Swivel Chairs have a pneumatic seat height adjustment.
- Glides available in nylon or nickel plated steel on 4-Leg models.
- Seat Shell is one-piece injection molded.
- Durable textured powder coated paint finish.
- Warranted for users up to 300 lbs.

SMARTLINK[®] Options

MODEL OPTIONS

HSS4L-16B		HSSCL-16B	HSSTK-18B	HSSST-18B	
R					
4-Leg Chair		Cantilever Chair	Task Swivel Chair	Task Swivel Stool	
6", 12", 14", 16" & 18"	Н	14", 16" & 18"H	18‴H	18‴H	
4-LEG CASTERS/ GLIDES	CODE	DECOUDTION	DDICE		
	CODE E	DESCRIPTION Nylon Glide	PRICE + \$0		
Ŭ	N	Nickel Steel Glide	+\$0		
	С	Caster	+ \$196		

SHELL

COLOR

CODE	DESCRIPTION	PRICE
RG CR LM CP BU RE MB LO PT SD LA	Tangelo Cherry Lime Calypso Surf Regatta Mulberry Loft Platinum Shadow Lava	+ \$0 + \$0 + \$0 + \$0 + \$0 + \$0 + \$0 + \$0
ON	Onyx	+\$0

*Available on models HSS4L-16B and HSS4L-18B ONLY

FRAME	CODE	DESCRIPTION	PRICE			
	PLAT	Platinum Textured	+ \$0			
	P7A	Charcoal Textured	+ \$0			
	Y	Chrome	+ \$52			
	*Not ava	*Not available on model HSS4L-06A				

DO NOT SPECIFY FRAME COLOR FOR HSSTK-18B and HSSST-18B

SMARTLINK® Options

CANTILEVER

GLIDES	CODE	DESCRIPTION	PRICE
	E	All-purpose Glide Insert	+\$0
	F	Felt Glide Insert	+ \$36

SHELL COLOR

ELL				FRAME	CODE	DESCRIPTION	PRICE
LOR	CODE	DESCRIPTION	PRICE		PLAT	Platinum Textured	+ \$0
	RG	Tangelo	+ \$0		P7A	Charcoal Textured	+ \$0
	CR	Cherry	+ \$0		F/A	Charcoal rextured	+ 3 0
	LM	Lime	+ \$0		Y	Chrome	+ \$52
	СР	Calypso	+ \$0		**	1	
	BU	Surf	+ \$0		<i>™NOT aVa</i>	ilable on model HSS4L-06A	
	RE	Regatta	+ \$0		DO NOT	SPECIFY FRAME COLOR FC	R HSSTK-18B
	MB	Mulberry	+ \$0		and HSS	ST-18B	
	LO	Loft	+ \$0				
	PT	Platinum	+ \$0				
	SD	Shadow	+ \$0				
	LA	Lava	+ \$0				
	ON	Onyx	+ \$0				

TASK CHAIR & STOOL CASTERS/

GLIDES	CODE	DESCRIPTION	PRICE
₫ Ĵ	S	Soft Caster	+ \$0
₫ Ĵ	н	Hard Caster	+ \$0
<u>L</u>	G	Bell Glide	+ \$25

SHELL COLOR	CODE	DESCRIPTION	PRICE	FRAME	CODE PLAT	DESCRIPTION Platinum Textured	PRICE + \$0
	RG CR	Tangelo Cherry	+ \$0 + \$0		P7A	Charcoal Textured	+ \$0
	LM	Lime	+ \$0		Y	Chrome	+ \$52
	CP BU	Calypso Surf	+ \$0 + \$0		*Not ava	ilable on model HSS4L-06A	
	RE MB	Regatta Mulberry	+ \$0 + \$0		DO NOT and HSS	SPECIFY FRAME COLOR FO	R HSSTK-18B
	LO	Loft	+ \$0		anu nss	51-100	
	PT SD	Platinum Shadow	+ \$0 + \$0				
	LA ON	Lava Onyx	+ \$0 + \$0				

level () ABI ()

HSS4L-06A

6"H CHAIR Four Legs

Armless

DIMENSIONS

Depth:	17	Back Width:	133/8
Width:	17	Back Height:	115/8
Height:	17 ¹ /2	Seat to Floor Height:	6
Seat Depth:	141/4	Usable Seat Depth:	14
Seat Width:	145/8	Ship Weight:	37 G
Seat Height:	6	Cube:	8.6
		Weight Rating:	300 lbs.

LIST PRICE PER CARTON \$513

(reference single unit @ \$128.25

NOTES: 4-Leg models stack 5-high on floor. 4-Leg chairs ship 4 per carton. Lead-times may vary by shell color. (1) CA Technical Bulletin 133 compliant shells available in LA-Lava ONLY, ordering instructions below.

SmartLink* 4-Leg Chairs are ordered and shipped four (4) chairs per carton. Pricing shown is per carton. Each set of four chairs (one carton) must have the same shell/frame color combination. Ordering 2 of Model HSS4L-06A, HSS4L-12A, HSS4L-14A, HSS4L-16B or HSS4L-18B will result in 2 cartons being shipped, giving you 8 chairs.

HSS4L-12A	12"H CHAIR	DIMENSIO	S			LIST PRICE PER CARTON
Ŗ	Four Legs Armless	Depth: Width: Height: Seat Depth: Seat Width: Seat Height:	17 17 23 ¹ / ₂ 14 ¹ / ₄ 14 ⁵ / ₈ 12	Back Width: Back Height: Seat to Floor Height: Usable Seat Depth: Ship Weight: Cube: Weight Rating:	13¾ 11⅔ 12 14 45 © 11.9 300 lbs.	\$526 (reference single unit @ \$131.50

NOTES: 4-Leg models stack 5-high on floor. 4-Leg chairs ship 4 per carton. Lead-times may vary by shell color. (1) CA Technical Bulletin 133 compliant shells available in LA-Lava ONLY, ordering instructions below.

SmartLink® 4-Leg Chairs are ordered and shipped four (4) chairs per carton. Pricing shown is per carton. Each set of four chairs (one carton) must have the same shell/frame color combination. Ordering 2 of Model HSS4L-06A, HSS4L-12A, HSS4L-14A, HSS4L-16B or HSS4L-18B will result in 2 cartons being shipped, giving you 8 chairs.

HSS4L-14A	14"H CHAIR	DIMENSIO	NS			LIST PRICE PER CARTON
R	Four Legs Armless	Depth: Width: Height: Seat Depth: Seat Width: Seat Height:	17 17 25½ 14¼ 145⁄8 14	Back Width: Back Height: Seat to Floor Height: Usable Seat Depth: Ship Weight: Cube: Weight Rating:	13¾ 11% 14 14 49 € 11.9 300 lbs.	\$526 (reference single unit @ \$131.50

NOTES: 4-Leg models stack 5-high on floor. 4-Leg chairs ship 4 per carton. Lead-times may vary by shell color. CA Technical Bulletin 133 compliant shells available in LA-Lava ONLY, ordering instructions below.

Generative and a standard and shipped four (4) chairs per carton. Pricing shown is per carton. Each set of four chairs (one

carton) must have the same shell/frame color combination. Ordering 2 of Model HSS4L-06A, HSS4L-12A, HSS4L-14A, HSS4L-16B or HSS4L-18B will result in 2 cartons being shipped, giving you 8 chairs.

HOW TO SPECIFY

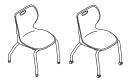
Select Model Number	Select Glide Option	Select Shell Color	Select Frame Color
	E Nylon Glide N Nickel Steel Glide C Caster (\$196 upcharge) Caster option not available for models HSS4L-06A, HSS4L-12A or HSS4L-14A	RG TangeloMB MulberryCR CherryLO LoftLM LimePT PlatinumCP CalypsoSD ShadowBU SurfLA LavaRE RegattaON Onyx	PLATPlatinum TexturedP7ACharcoal TexturedYChrome (\$52 upcharge)Y not available on model HSS4L-06A
H S S 4 L - 1 2 A . H S S 4 L F C - 1 2 A .	E.	RG.	PLAT

🚯 Fire Code Option: For CA Technical Bulletin 133 compliant shells, color limited to LA-Lava. Add Suffix: FC to model number as shown above. Note \$30 upcharge per seat.



SMARTLINK[®] Four Leg Chairs

HSS4L-16B



16″H	CHAIR
Four L	egs

DIMENSIONS

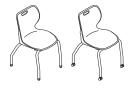
LIST PRICE PER CARTON

Four Legs	Depth:	195/8	Back Width:	153/8	\$554
Armless Functions: () (Function Key on pages 18-19)	Width: Height: Seat Depth:	19 ¹ ⁄ ₄ 29 16 ¹ ⁄ ₄	Back Height: Seat to Floor Height: Usable Seat Depth:	13¾ 16 16½	(reference single unit @ \$138.50
	Seat Width: Seat Height:	16½ 16	Ship Weight: Cube: Weight Rating:	54 15.6 300 lbs.	

NOTES: 16"H models accept Wire Storage Basket model HSSA-WB1618. Casters are available on 16"H and 18"H chairs only. 4-Leg models stack 5-high on floor. 4-Leg chairs ship 4 per carton. Lead-times may vary by shell color.

- CA Technical Bulletin 133 compliant shells available in LA-Lava ONLY, ordering instructions below.
- 🚯 SmartLink® 4-Leg Chairs are ordered and shipped four (4) chairs per carton. Pricing shown is per carton. Each set of four chairs (one carton) must have the same shell/frame color combination. Ordering 2 of Model HSS4L-06A, HSS4L-12A, HSS4L-14A, HSS4L-16B or HSS4L-18B will result in 2 cartons being shipped, giving you 8 chairs.

HSS4L-18B



18"H CHAIR	DIMENSION	NS			LIST PRICE PER CARTON
Four Legs Armless Functions: O (Function Key on pages 18-19)	Depth: Width: Height: Seat Depth: Seat Width: Seat Height:	195⁄8 19½ 31 16¼ 16½ 18	Back Width: Back Height: Seat to Floor Height: Usable Seat Depth: Ship Weight: Cube: Weight Rating:	15¾ 13¾ 18 16⅓ 58 15.6 300 lbs.	\$554 (reference single unit @ \$138.50

NOTES: 18"H models accept Wire Storage Basket model HSSA-WB1618. Casters are available on 16"H and 18"H chairs only. 4-Leg models stack 5-high on floor. 4-Leg chairs ship 4 per carton. Lead-times may vary by shell color.

CA Technical Bulletin 133 compliant shells available in LA-Lava ONLY, ordering instructions below.

😭 SmartLink® 4-Leg Chairs are ordered and shipped four (4) chairs per carton. Pricing shown is per carton. Each set of four chairs (one carton) must have the same shell/frame color combination. Ordering 2 of Model HSS4L-06A, HSS4L-12A, HSS4L-14A, HSS4L-16B or HSS4L-18B will result in 2 cartons being shipped, giving you 8 chairs.

HSSA-WB1618	WIRE STORAGE BASKET	DIMENSION	IS			LIST PRICE
		Depth: Width: Height:	12¼ 15¾ 9¾	Ship Weight: Cube:	14 1.6	\$110
PEN MARKET	NOTES: Ships 4 per carton. For 16″ and 18″ Chairs only.	Chrome finish on	ly.			
IGDK3-F	GLIDE KIT	Ship Weight: Cube:	2 9 0.2			LIST PRICE \$122
PEN MARKET	KUTES: FOT 4-LEG SmartLink", F Kit includes 100 caps for 25 chai	rs or desks. Field	installec	ł		snap over the existing nylon swivel glide t.
Select						
	Select			elect		Select
Model Number	Select Glide Option E Nylon Glide N Nickel Steel Glide C Caster (\$196 upch Caster option not ava HSS4L-06A, HSS4L-1	ailable for models	Sł RC CF LM S S	Tangelo MB M Cherry LO Lo	atinum nadow iva	Select Frame Color PLAT Platinum Textured P7A Charcoal Textured Y Chrome (\$52 upcharge) Y not available on model HSS4L-06A

🚯 Fire Code Option: For CA Technical Bulletin 133 compliant shells, color limited to LA-Lava. Add Suffix: FC to model number as shown above. Note \$30 upcharge per seat.

SMARTLINK® Cantilever Chairs

AB

HSSCL-18B

18"H CHAIR Cantilever Base

Armless

DIMENSIONS

Depth:

Width:

Height: Seat Depth: Seat Width: Seat Height

01	IS			LIST PRICE PER CARTON
	213/4	Back Width:	153/8	\$803
	22 ³ /4	Back Height:	133/8	
	31¼	Seat to Floor Height:	18 ¹ /4	(reference single unit @
:	16½	Usable Seat Depth:	16 ¹ / ₈	\$200.75
:	161/2	Ship Weight:	80	
t:	18	Cube:	23.7	
		Weight Rating:	300 lbs.	

 $15^{3}/_{8}$

133/8

161/4

161/8

55

16.8

300 lbs.

NOTES: Cantilever models stack 5-high on floor. Cantilever chairs ship 4 per carton. Lead-times may vary by shell color.

🚯 SmartLink® Cantilever Chairs are ordered and shipped four (4) chairs per carton. Pricing shown is per carton. Each set of four chairs (one carton) must have the same shell/frame color combination. Ordering 2 of Model HSSCL-18B will result in 2 cartons being shipped, giving you 8 chairs.

HSSCL-16B

Cantilever Base Armless

16"H CHAIR

DIMENSION	IS	
Depth:	213/4	Back Width:
Width:	223/4	Back Height:
Height:	291/4	Seat to Floor Height:
Seat Depth:	161/8	Usable Seat Depth:
Seat Width:	161/2	Ship Weight:
Seat Height:	16	Cube:
		Weight Rating:

LIST PRICE PER CARTON

\$765 (reference single unit @ \$191.25

NOTES: Cantilever models stack 5-high on floor. Cantilever chairs ship 4 per carton. Lead-times may vary by shell color.

🚯 SmartLink® Cantilever Chairs are ordered and shipped four (4) chairs per carton. Pricing shown is per carton. Each set of four chairs (one carton) must have the same shell/frame color combination. Ordering 2 of Model HSSCL-188 will result in 2 cartons being shipped, giving you 8 chairs.

HSSCL	-14A
-------	------

DIMENSION	IS	LIST PRICE PER CARTON		
Depth: Width: Height: Seat Depth: Seat Width: Seat Height:	21 ³ / ₄ 22 ³ / ₄ 27 ¹ / ₄ 16 ¹ / ₈ 16 ¹ / ₂ 14	Back Width: Back Height: Seat to Floor Height: Usable Seat Depth: Ship Weight: Cube: Weight Rating:	15 ³ /8 13 ³ /8 14 ¹ /4 16 ¹ /8 52 16.8 300 lbs.	\$750 (reference single unit @ \$187.50
	Depth: Width: Height: Seat Depth: Seat Width:	Width: 22 ³ / ₄ Height: 27 ¹ / ₄ Seat Depth: 16 ¹ / ₈ Seat Width: 16 ¹ / ₂	Depth:21¾Back Width:Width:22¾Back Height:Height:27¼Seat to Floor Height:Seat Depth:16¼Usable Seat Depth:Seat Width:16½Ship Weight:Seat Height:14Cube:	Depth: $21\frac{3}{4}$ Back Width: $15\frac{3}{4}$ Width: $22\frac{3}{4}$ Back Height: $13\frac{3}{4}$ Height: $27\frac{1}{4}$ Seat to Floor Height: $14\frac{1}{4}$ Seat Depth: $16\frac{1}{6}$ Usable Seat Depth: $16\frac{1}{6}$ Seat Width: $16\frac{1}{2}$ Ship Weight: 52 Seat Height: 14 Cube: 16.8

NOTES: Cantilever models stack 5-high on floor. Cantilever chairs ship 4 per carton. Lead-times may vary by shell color. 🚯 SmartLink® Cantilever Chairs are ordered and shipped four (4) chairs per carton. Pricing shown is per carton. Each set of four chairs (one carton) must have the same shell/frame color combination. Ordering 2 of Model HSSCL-18B will result in 2 cartons being shipped, giving you 8 chairs.

HOW TO SPECIFY

Select Model Number		Select Glide Option	Select Shell Color	Select Frame Color
		 E All-purpose Glide Insert (no upcharge) F Felt Glide Insert (\$36 list upcharge; \$9 per single unit) 	RG TangeloMB MulberryCR CherryLO LoftLM LimePT PlatinumCP CalypsoSD ShadowBU SurfLA LavaRE RegattaON Onyx	PLAT Platinum Textured P7A Charcoal Textured Y Chrome (\$52 upcharge)
HSSCL-	18B.	Ε.	RG.	PLAT
HSSCLF	C - 1 8 B.	Ε.	LA.	PLAT

🚯 Fire Code Option: For CA Technical Bulletin 133 compliant shells, color limited to LA-Lava. Add Suffix: FC to model number as shown above. Note \$32.25 upcharge per seat.



SMARTLINK® Chairs

HSSTK-18B



18"H TASK CHAIR

Pneumatic

Swivel

D	IM	E١	1S	10	NS.

	LIST PRIC
/8	\$262

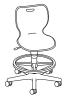
CE PER CARTON

Dauth	22 ⁵ / ₈		15 ³ /8
Depth:		Back Width:	
Width:	22 ¹ /2	Back Height:	133⁄8
Height:	34 ³ /4	Seat to Floor Height:	16-21
Seat Depth:	161/4	Usable Seat Depth:	16½
Seat Width:	161/2	Ship Weight:	23
Seat Height:	18	Cube:	5.2
		Weight Rating:	300 lbs.

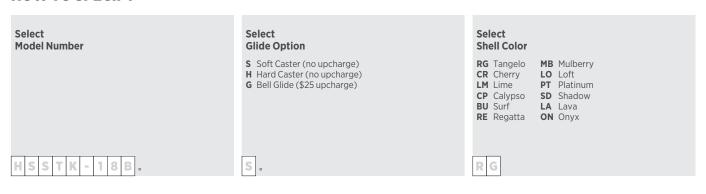
NOTES: Task Swivel Chair has a pneumatic seat height adjustment. Swivel Task Chair and Stool ship one per carton. Lead-times may vary by shell color.

Black frame only.

HSSST-18B



18"H TASK STOOL	DIMENSIO	NS			LIST PRICE PER CARTON
Pneumatic	Depth:	241/4	Back Width:	153/8	\$352
Swivel	Width:	253/4	Back Height:	133/8	
Adjustable Footring	Height:	451/2	Seat to Floor Height:	22-32	
	Seat Depth:	16¼	Usable Seat Depth:	163/8	
	Seat Width:	161/2	Ship Weight:	28	
	Seat Height:	18	Cube:	12.8	
			Weight Rating:	300 lbs.	



SOLUTIONS SEATING® 4000 SERIES



SOLUTIONS SEATING® 4000 SERIES

Looking for the perfect answer for your task and guest chair needs? HON has four Solutions for everything from workstations to open areas. The Solutions series includes a high-back and mid-back task chair, as well as matching four-leg and sled base guest chairs. The floating backrest provides ergonomic support for your spine. The tilt mechanism delivers a natural recline. Solutions are the chairs that really live up to their name.









TASK CHAIR FEATURES

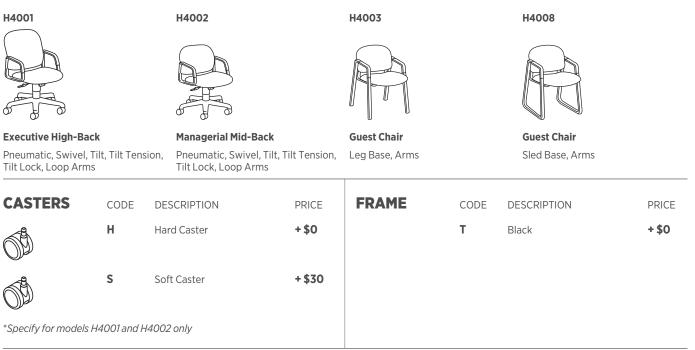
- One-touch seat height adjustment easily moves the seat up and down.
- Tilt tension controls the rate and ease of recline.
- Tilt lock allows the user to lock out the tilt function.
- 360-degree swivel provides freedom of movement in any direction.
- Model H4001 has a fully-upholstered outer back.
- Model H4002 has a molded polymer outer back shell color to match the base.
- Back cushion enhances lumbar support and minimizes fatigue.
- Dual-wheeled, hooded casters roll effortlessly and quietly.
- Available in hundreds of quality HON fabrics.
- Warranted for users up to 300 lbs.

GUEST CHAIR FEATURES

- Molded polymer outer back shell color matches the base.
- Back cushion enhances lumbar support and minimizes fatigue.
- Available in hundreds of quality HON fabrics.
- Warranted for users up to 300 lbs.

SOLUTIONS SEATING[®] 4000 Series Options

MODEL OPTIONS



HON BRANDED FABRICS

GRADE 1	GRADE 2	GRADE 3
Attire	Appoint Seating	In Season
Centurion	Clyde	Purl
Compass	Dotty	Silvertex [™] Vinyl
Contourette Polyurethane	Rush	
Dapper	Seed	
Hamilton	Spin Seating	
Inertia	Whisper Vinyl	
Optic		

For a complete list of fabrics, including partnership fabrics, go to hon.com/fabricsandfinishes.

Reference Fabric Color Combinations on pages 20-24 for color codes and legend on page 21 for lead times. COM yardage shown is for Pattern Cut only. Contact Customer Service for Railroaded yardage requirements. For additional HON to Supply COM fabric grade pricing, go to **honready.hon.com** and click on the HON to Supply COM link.

Ø For Fire Code model, availability and ordering method, refer to pages 28-31. Available on select models, contact HON Customer Support for availability.

SOLUTIONS SEATING® 4000 Series

MANAGERIAL MID-BACK

Functions: A, E, F, K, L

(Function Key on pages 18-19)

Pneumatic

Tilt Tension

Tilt Lock

Loop Arms

GUEST CHAIR

Leg Base

Arms

Swivel

Tilt

10 \$693

12 \$747

8

9

10 \$565

11

12 \$601

L _

8

9 \$451

10 \$469

11 \$487

12 \$505

L _

\$639

\$666

\$720 11

\$529

\$547

\$583

\$433

ABI

\$391

\$415

\$439

\$457

\$475

\$493

\$295

\$319

\$343

\$361

\$379

\$397

1

2

3

4

5

6

7 \$511

1

2

3

4

5

6

7 \$415

FABRIC PRICE CODES

FABRIC PRICE CODES

H4001

EXECUTIVE HIGH-BACK	DIMENSION	NS			FA	BRIC PRI	CE CO	DES
Pneumatic	Depth:	27	Arm Width:	201/4	1	\$432	8	\$639
Swivel	Width:	26	Seat to Floor Height:	16 ³ /4-21 ³ /4	2	\$468	9	\$666
Tilt	Height:	39 ³ /4	Usable Seat Depth:	173/4	3	\$504	10	\$693
Tilt Tension	Seat Depth:	18	Ship Weight:	45 S	4	\$531	11	\$720
Tilt Lock	Seat Width:	20	Cube:	10.3	5	\$558	12	\$747
Loop Arms	Back Width:	201/2	COM:	1.5	6	\$585	L	_
Functions: A, E, F, K, L () (Function Key on pages 18-19)	Back Height:	203⁄4	Weight Rating:	250 lbs.	7	\$612		

261/4

26

18

20

21

24½

231/2

32

18

20

21

35½

Arm Width:

Ship Weight:

Weight Rating:

Arm Width

Ship Weight:

Weight Rating:

Cube:

COM:

Seat to Floor Height:

Usable Seat Depth:

Cube:

COM:

Seat to Floor Height:

Usable Seat Depth:

183/4

173⁄4

38 **G**

8.6

10

18³/4

191/4

18¼

29

12.6

1.0

250 lbs.

250 lbs.

163/4-213/4

DIMENSIONS

Depth:

Width:

Height:

Seat Depth:

Seat Width:

Back Width:

Back Height: 15

DIMENSIONS

Depth:

Width:

Height: Seat Depth:

Seat Width:

Back Width:

Back Height: 15

H4002



H4008

GUEST CHAIR

Sled Base Arms

Depth:	25½						
	Z3/2	Arm Width:	19	1	\$328	8	\$466
Width:	23 ¹ / ₂	Seat to Floor Height:	19 ¹ /4	2	\$352	9	\$484
Height:	32 ¹ / ₂	Usable Seat Depth:	18 ¹ /4	3	\$376	10	\$502
Seat Depth:	18	Ship Weight:	33	4	\$394	11	\$520
Seat Width:	20	Cube:	12.6	5	\$412	12	\$538
Back Width:	21	COM:	1.0	6	\$430	L	_
Back Height:	15	Weight Rating:	250 lbs.	7	\$448		

HON Recommendation: H4001.H.CU__.T - List Price \$432 H4008.CU__.T - List Price \$328

Select Model Number	Select Caster	Select Fabric	Select Frame
	 H Hard Caster S Soft Caster (+ \$30) Specify for models H4001 and H4002 only 	See page 261	T Black
H4008.	н.	C U 1 0.	Т

SOLVE[®]



SOLVE[®]

If you want to make a powerful statement, simply have a seat. With three back materials and an optional adjustable lumbar support, Solve answers the need for a higher level of personalization. Solve task chairs feature a geometric ReActiv[®] back to create a contemporary look, while the ilira[®]-stretch mesh back offers a softer, more relaxed feel. The synchronized seat and back move in harmony with the user to provide continuous comfort that can be customized. Helping anyone achieve optimal balance, proper alignment and lumbar support, Solve is an ideal solution for everywhere and everybody.









FEATURES

- Synchronized seat and back create continuous comfort.
- ilira®-stretch mesh back is available in five colors.
- Waterfall seat edge encourages leg circulation.
- Seat depth adjustment adapts to users of various heights.
- ReActiv[®] back design moves with your body to provide continuous support and airflow for lasting comfort.
- Choose one of three control types synchro-tilt, synchrotilt with seat slider and advanced synchro-tilt.
- Choose armless or height- and width-adjustable arms.
- Available with bell glides, hard casters or soft casters.
- Upholstered ReActiv[®] back offers all the benefits of the ReActiv[®] back with a fabric cover for additional comfort.
- Back upholstery available in one of six attractive fabrics.
- Optional integrated lumbar support delivers long-lasting comfort.
- Choose from 3 frame options: black, titanium or white.
- Warranted for users up to 300 lbs.

SOLVE[®] Options

MODEL OPTIONS

HSLVTMM





Stool (ilira®-stretch Back)

Tilt Tension, Tilt Lock

Pneumatic, Swivel, Synchro-tilt,

HSLVSMM

Mid-Back Task (ilira*-stretch Back) Pneumatic, Swivel, Synchro-tilt, Tilt Tension, Tilt Lock

HSLVTMR



Mid-Back Task (ReActiv® Back)

Pneumatic, Swivel, Synchro-tilt, Tilt Tension, Tilt Lock





Stool (ReActiv* Back) Pneumatic, Swivel, Synchro-tilt, Tilt Tension, Tilt Lock

HSLVTMMS



Mid-Back Task (ilira®-stretch Back) with Designer White frame

Pneumatic, Swivel, Synchro-tilt, Tilt Tension, Tilt Lock

HSLVTMRS



Mid-Back Task (ReActiv® Back) with Designer White frame

Pneumatic, Swivel, Synchro-tilt, Tilt Tension, Tilt Lock

HSLVTMUS



Mid-Back Task (Upholstered Back) with Designer White frame

Pneumatic, Swivel, Synchro-tilt, Tilt Tension, Tilt Lock

HSLVSMMS



Stool (ilira®-stretch Back) with Designer White frame

Pneumatic, Swivel, Synchro-tilt, Tilt Tension, Tilt Lock

HSLVSMRS



Stool (ReActiv[®] Back) with Designer White frame

Pneumatic, Swivel, Synchro-tilt, Tilt Tension, Tilt Lock

HSLVTMU



Mid-Back Task (Upholstered Back) Pneumatic, Swivel, Synchro-tilt, Tilt Tension, Tilt Lock HSLVSMU



Stool (Upholstered Back) Pneumatic, Swivel, Synchro-tilt, Tilt Tension, Tilt Lock

ISLVIMUS





Stool (Upholstered Back) with Designer White frame

Pneumatic, Swivel, Synchro-tilt, Tilt Tension, Tilt Lock

SOLVE[®] Options

MECHANISM	CODE	DESCRIPTION	PRICE	BACK STYLE	CODE	DESCRIPTION	PRICE
a Silim	YO	Synchro-Tilt	+\$0		ilira®-str	etch mesh back options:	
and the second sec		A, E, J, K, L			IM	Black	+ \$0
¥	Y1	Currebus Tiltur /Cost Clister	+ \$20		IF IC	Fog Charcoal	+ \$0 + \$0
	ΥI	Synchro-Tilt w/Seat Slider A, D, E, J, K, L	+ \$20		IH	Chai	+ \$0
					IY	Navy	+ \$0
ser.	Y2	Advanced Synchro-Tilt	+ \$65		ReActiv	»back options:	
		A, D, E, J, L, A-D	1		OS	Charcoal	+ \$0
- Marcing	*Y2 cont	rol not available on stool models			DW TI	Designer White Titanium	+ \$0 + \$0
ARM STYLE	CODE	DESCRIPTION	PRICE				÷
	N	Armless	+ \$0		Fabric o	ptions:	
\sim	F	Fixed Arms	+ \$65			6 Bittersweet	+ \$0
	•		<i>t</i>		COMF10	Ink 2 Meadow	+ \$0 + \$0
						D Midnight	+ \$0
ومط					COMF22	-	+ \$0
	Α	Height and Width Adjustable Arms	+ \$75		COMF19	Sterling	+ \$0
				LUMBAR	CODE	DESCRIPTION	PRICE
	v		. \$115		NL	No Lumbar	+ \$0
	v	All-Adjustable Arms (includes Pivot)	+ \$115	a transm	BL	Black Adjustable Lumbar	+ \$30
					BY	Bullseye Adjustable Lumbar	+ \$30
					DW	Designer White Adjustable	+ \$30
CASTERS/						Lumbar	
GLIDE	CODE	DESCRIPTION	PRICE		KT	Krypton Adjustable Lumbar	+ \$30
.9	н	Hard Caster	+ \$0		MR	Ember Adjustable Lumbar	+ \$30
A D		Hard Caster	- 40		RE	Regatta Adjustable Lumbar	+ \$30
					TL	Titanium Adjustable	+ \$30
	S	Soft Caster	+ \$30			Lumbar	
OM				BASE	CODE	DESCRIPTION	PRICE
A	R	Roll Control Caster	+ \$50		CD	Chan dowed Doors	. 60
(19)					SB	Standard Base	+ \$0
				0 0			
ß	G	Bell Glide	+ \$25	FRAME	CODE	DESCRIPTION	PRICE
45							
					T TI	Black Titanium	+ \$0 + \$35
					DW	Designer White	+ \$35



HON BRANDED FABRICS

GRADE 1	GRADE 2	GRADE 3	GRADE L
Attire	Appoint Seating	In Season	Denver Leather
Centurion	Clyde	Purl	(Seat Only)
Compass	Dotty	Silvertex [™] Vinyl	
Compass Foam	Rush		
Contourette Polyurethane	Seed		
Dapper	Spin Seating		
Hamilton	Whisper Vinyl		
Inertia			
Optic			

For a complete list of fabrics, including partnership fabrics, go to hon.com/fabricsandfinishes.

Reference Fabric Color Combinations on pages 20-24 for color codes and legend on page 21 for lead times.

Ser Fire Code model, availability and ordering method, refer to pages 28-31. Available on select models, contact HON Customer Support for availability.

DIMENSIONS

NOTE: When selecting the .TI Titanium or .DW Designer White frame option, the chair's back frame, arms, and base will come as titanium. ilira®, ReActiv®, and/or lumbar color must be selected separately.

MODEL		HSLVTMM /HSLVTMMS	HSLVSMM /HSLVSMMS	HSLVTMR /HSLVTMRS	HSLVSMR /HSLVSMRS	HSLVTMU /HSLVTMUS	HSLVSMU /HSLVSMUS
Overall Width Armless		291/2"	291/2"	291/2″	291/2"	291/2″	29 ¹ /2"
Overall Width with Arms	(A)	29 ¹ /2"	291/2"	291/2"	29 ¹ /2"	291/2"	29 ¹ /2"
Overall Depth		29 ¹ /2"	29 ¹ /2″	29 ¹ /2″	29 ¹ /2"	29 ¹ /2″	29 ¹ /2"
Overall Height – Max	(Y0/Y1)	413/4"	523/4"	413/4"	52 ³ /4″	413/4"	523/4"
	(Y2)	421/2"	_	421/2"	_	421/2"	_
Seat Width		19″	19″	19″	19″	19″	19″
Seat Depth (Cushion)		191⁄4″	19 ¹ / ₄ "	19 ¹ /4"	19 ¹ /4"	19 ¹ /4"	191⁄4″
Usable Seat Depth	(Y0)	17 ⁵ /8″	175/8"	175/8″	175/8″	175/8″	17 ⁵ /8″
	(Y1)	161/4"-181/2"	161/4"-181/2"	161/4"-181/2"	161/4"-181/2"	161/4"-181/2"	161/4"-181/2"
	(Y2)	161/4"-191/4"	_	16 ¹ /4"-19 ¹ /4"	_	16 ¹ /4"-19 ¹ /4"	_
Seat Height	(Y0/Y1)	16 ³ /4"-21 ³ /4"	22 ³ /4"-32 ³ /4"	16 ³ /4"-21 ³ /4"	22 ³ /4"-32 ³ /4"	16 ³ /4"-21 ³ /4"	223/4"-323/4"
	(Y2)	171/2"-221/2"	_	171/2"-221/2"	_	171/2"-221/2"	_
Back Width		181/4″	18¼″	18¼″	18¼″	18¼″	18¼″
Back Height		223/8"	223/8"	223/8"	223/8"	223/8"	223/8″
Ship Weight Armless	(Y0)	40 9	45 G	41 🕑	46 ම	41 🕑	46 G
	(Y1)	42 S	47 S	43 S	48 S	43 S	48 S
	(Y2)	45 S	_	46 ③	_	46 ③	_
Ship Weight with Arms	(Y0)	44 G	49 G	45 O	50 G	45 O	50 G
	(Y1)	46 G	51 G	47 G	52 G	47 G	52 G
	(Y2)	49 G	_	50 O	_	50 O	_
Width Between Arms		17 ¹ /2"-20"	17 ¹ /2"-20"	17½"-20"	17½"-20"	17½"-20"	17 ¹ /2"-20"
СОМ		1.0	1.0	1.0	1.0	1.0	1.0
Weight Capacity		300 lbs	300 lbs				





HSLVTMM



MID-BACK TASK

ilira*-stretch Back
Pneumatic
Swivel
Synchro-tilt
Tilt Tension
Tilt Lock

DIMENSIONS

Seat Depth: Seat Width: Back Width: Back Height: 2

191⁄4	Arm Width:
19	Cube:
18¼	Weight Rating:
22 ³ /8	

17½-20

300 lbs.

7.6

1 2	\$446 \$458	8 9	\$515 \$524
_		•	
3	\$470	10	\$533
4	\$479	11	\$542
5	\$488	12	\$551
6	\$497	L	\$546
7	\$506		

L \$600

NOTES: Please reference pages 265-266 for additional specifications and mechanism information.

HSLVSMM



STOOL DIMENSIONS			FABRIC PRICE CODES					
ilira*-stretch Back	Seat Depth:	19¼	Arm Width:	171/2-20	1	\$500	8	\$569
Pneumatic	Seat Width:	19	Cube:	7.6	2	\$512	9	\$578
Swivel	Back Width:	18¼	Weight Rating:	300 lbs.	3	\$524	10	\$587
Synchro-tilt	Back Height:	223/8			4	\$533	11	\$596
Tilt Tension					5	\$542	12	\$605
Tilt Lock					6	\$551	L	\$600
					7	\$560		

NOTES: Please reference pages 265-266 for additional specifications and mechanism information.

HON Recommendation: HSLVTMM.Y1.A.S.IM.CU__.BL.SB.T - List Price \$601

Select Model Number	Select Control Type	Select Arm Type	Select Caster/Glide	Select Mesh Back	Select Fabric	Select Lumbar	Select Base	Select Frame
	 YO Synchro-Tilt W/ Seat Slider (+\$20) Y2 Advanced Synchro-Tilt (+\$65) Y2 not available on stool 	 N Armless F Fixed Arms (+ \$65) A Height and Width Adjustable Arms (+ \$75) V All-Adjustable Arms (includes pivot) (+ \$115) 	 H Hard Caster S Soft Caster (+ \$30) G Bell Glide (+ \$25) R Roll Control Caster (+ \$50) 	ilira®-stretch options IM Black IF Fog IC Charcoal IH Chai IY Navy	See page 266	 NL No Lumbar BL Black Adjustable Lumbar (+ \$30) BY Bullseye Adjustable Lumbar (+ \$30) DW Designer White Adjustable Lumbar (+ \$30) KT Krypton Adjustable Lumbar (+ \$30) RE Regatta Adjustable Lumbar (+ \$30) RE Regatta Adjustable Lumbar (+ \$30) RE Regatta Adjustable Lumbar (+ \$30) TL Titanium Adjustable Lumbar (+ \$30) 	SB Standard Base	T Black TI Titanium (+\$35)
HSLVTMM.	Y 1 .	Α.	S .	ΙΜ.	C U 1 0.	BL.	SB.	Т

GSA SIN 711-18



ABI 🕢 🜮 🗮
Icon Legend on page 17

HSLVTMR



MID-BACK TASK

ReActiv[®] Back

Pneumatic

Synchro-tilt

Tilt Tension Tilt Lock

Swivel

DIMENSIONS

 Seat Depth:
 19¼

 Seat Width:
 19

 Back Width:
 18¼

 Back Height:
 22⅔

Arm Width:17½-20Cube:7.6Weight Rating:300 lbs.

FABRIC PRICE CODES	5
--------------------	---

1	\$476	8	\$545
2	\$488	9	\$554
3	\$500	10	\$563
4	\$509	11	\$572
5	\$518	12	\$581
6	\$527	L	\$576
7	\$536		

NOTES: Please reference pages 265-266 for additional specifications and mechanism information.

HSLVSMR



STOOL
ReActiv [®] Back
Pneumatic
Swivel
Synchro-tilt
Tilt Tension
Tilt Lock

DIMENSIONSSeat Depth:191/4Seat Width:19Back Width:181/4Back Height:223/8

 9¼
 Arm Width:
 17½-20

 9
 Cube:
 7.6

 3¼
 Weight Rating:
 300 lbs.

 2¾

FABRIC PRICE CODES						
1	\$530	8	\$599			
2	\$542	9	\$608			
3	\$554	10	\$617			
4	\$563	11	\$626			
5	\$572	12	\$635			
6	\$581	L	\$630			
7	\$590					

NOTES: Please reference pages 265-266 for additional specifications and mechanism information.

HON Recommendation: HSLVTMR.Y1.A.H.OS.CU__.NL.SB.T - List Price \$571

Select Model Number	Select Control Type	Select Arm Type	Select Caster/Glide	Select Back Color	Select Fabric	Select Lumbar	Select Base	Select Frame
	 Y0 Synchro-Tilt Y1 Synchro-Tilt w/ Seat Slider (+ \$20) Y2 Advanced Synchro-Tilt (+ \$65) Y2 not available on stool 	 N Armless F Fixed Arms (+ \$65) A Height and Width Adjustable Arms (+ \$75) V All-Adjustable Arms (includes pivot) (+ \$115) 	 H Hard Caster S Soft Caster (+ \$30) Bell Glide (+ \$25) R Roll Control Caster (+ \$50) 	Charcoal Tianium DW Designer White	See page 266	 NL No Lumbar Black Adjustable Lumbar (+\$30) BY Bullseve Adjustable Lumbar (+\$30) DW Designer White Adjustable Lumbar (+\$30) KT Krypton Adjustable Lumbar (+\$30) RE Regatta Adjustable Lumbar (+\$30) RE Regatta Adjustable Lumbar (+\$30) TL Titanium Adjustable Lumbar (+\$30) 	SB Standard Base	T Black TI Titanium (+\$35)
HSLVTMR.	Y 1.	Α.	Н.	0 S .	CU10.	NL.	SB.	Т





HSLVTMU



MID-BACK TASK

Upholstered Back				
Pneumatic				
Swivel				
Synchro-tilt				
Tilt Tension				
Tilt Lock				

DIMENSIONS

Seat Depth:	19½
Seat Width:	19
Back Width:	18½
Back Height:	22 ³

19¼	Arm Width:
19	Cube:
18¼	Weight Rating:
22 ³ /8	

171/2-20

7.6 300 lbs.

FABRIC PRICE CODES

1	\$491	8	\$560
2	\$503	9	\$569
3	\$515	10	\$578
4	\$524	11	\$587
5	\$533	12	\$596
6	\$542	L	\$591
7	\$551		

NOTES: Please reference pages 265-266 for additional specifications and mechanism information.

HSLVSMU



STOOL DIMENSIONS				FABRIC PRICE COD					
Upholstered Back Pneumatic Swivel Synchro-tilt Tilt Tension Tilt Lock	Seat Depth: 19¼ Arm Width: Seat Width: 19 Cube: Back Width: 18¼ Weight Rating Back Height: 22¾	17½-20 7.6 : 300 lbs.	1 2 3 4 5 6 7	\$545 \$557 \$569 \$578 \$587 \$596 \$605	8 9 10 11 12 L	\$614 \$623 \$632 \$641 \$650 \$645			

NOTES: Please reference pages 265-266 for additional specifications and mechanism information.

HON Recommendation: HSLVTMU.Y1.A.H.OS.COMF10.COMP10.NL.SB.T - List Price \$586

Select Model Number	Select Control Type	Select Arm Type	Select Caster/ Glide	Select Back Color	Select Back Fabric	Select Seat Fabric	Select Lumbar	Select Base	Select Frame
	 Y0 Synchro-Tilt Y1 Synchro-Tilt w/ Seat Slider (+ \$20) Y2 Advanced Synchro-Tilt (+ \$65) Y2 not available on stool 	 N Armless F Fixed Arms (+ \$65) A Height and Width Adjustable Arms (+ \$75) V All- Adjustable Arms (includes pivot) (+ \$115) 	H Hard Caster S Soft (+ \$30) G Bell Glide (+ \$25) R Roll Control Caster (+ \$50)	OS Charcoal TI Titanium DW Designer White	COMF46 Bittersweet COMF10 Ink COMF82 Meadow COMF90 Midnight COMF12 Putty COMF19 Sterling	See page 266	 No Lumbar Black Adjustable Lumbar (+\$30) BY Bullseye Adjustable Lumbar (+\$30) DW Designer White Adjustable Lumbar (+\$30) KT Krypton Adjustable Lumbar (+\$30) KT Krypton Adjustable Lumbar (+\$30) KE Regata Adjustable Lumbar (+\$30) TL Titanium Adjustable Lumbar (+\$30) 	SB Standard Base	T Black TI Titanium (+ \$35)
HSLVTMU	. Y1.	Α.	Η.	05.	C O M F 1 0 .	C O M P 1 0 .	NL.	SB.	Т



HSLVTMMKD



MID-BACK TASK

DIMENSIONS

191/4 19 Back Width: 181/4 Back Height: 22³/₈ Arm Width: 171/2-20 Cube[.] 76 Weight Rating:

FABRIC PRICE CODES

\$418

HSLVTMRKD

ilira*-stretch Back Pneumatic

MID-BACK TASK

Swivel

Tilt Lock

Swivel

Synchro-tilt

Tilt Tension Tilt Lock

Seat Depth: Seat Width:

300 lbs.

1 \$406 2 3 \$430

ABI

NOTES: Please reference pages 265-266 for additional specifications and mechanism information.

ReActiv[®] Back Pneumatic Synchro-tilt Tilt Tension

DIMENSIONS Seat Depth: 19¼ Seat Width: 19 Back Width: 18¼ Back Height: 22³/8

Arm Width: 17¹/₂-20 Cube: 7.6 300 lbs. Weight Rating:

FABRIC PRICE CODES 1 \$436 2 \$448 3 \$460

NOTES: Please reference pages 265-266 for additional specifications and mechanism information.

HSLVTMUKD



MID-BACK TASK Upholstered Back Pneumatic Swivel Synchro-tilt Tilt Tension

Tilt Lock

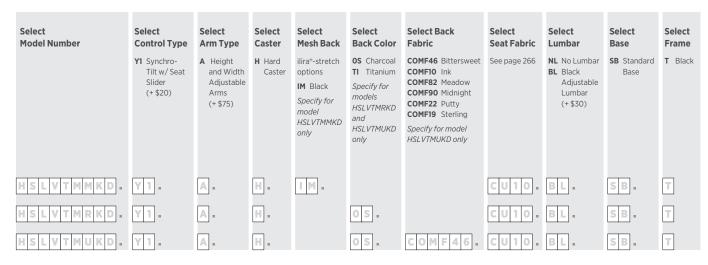
DIMENSIONS Seat Depth: 191/4 Seat Width: 19 181/4 Back Width: Back Height: 223/8

Arm Width Cube: 7.6 Weight Rating:

171/2-20 300 lbs. **FABRIC PRICE CODES** 1 \$451 \$463 2 3 \$475

NOTES: Please reference pages 265-266 for additional specifications and mechanism information.

HON Recommendation: HSLVTMMKD.Y1.A.H.IM.CU__.BL.SB.T - List Price \$531





SOLVE[®] in Designer White

17½-20

300 lbs.

7.6

HSLVTMMS



MID-BACK TASK ilira*-stretch Back

III a -Stretch Dack
Pneumatic
Swivel
Synchro-tilt
Tilt Tension
Tilt Lock

Seat Depth: 19¹/₄ Seat Width: 19 Back Width: 18¹/₄ Back Height: 22³/₈

DIMENSIONS

19¼	Arm Width:
19	Cube:
18¼	Weight Rating:
22 ³ /8	

FABRIC PRICE CODES

1	\$446	8	\$515
2	\$458	9	\$524
3	\$470	10	\$533
4	\$479	11	\$542
5	\$488	12	\$551
6	\$497	L	\$546
7	\$506		

NOTES: Please reference pages 265-266 for additional specifications and mechanism information.

HSLVSMMS



STOOL DIMENSIONS				FABRIC PRICE CODES				
ilira"-stretch Back Pneumatic Swivel Synchro-tilt Tilt Tension Tilt Lock	Seat Depth: Seat Width: Back Width: Back Height:	19¼ 19 18¼ 22¾	Arm Width: Cube: Weight Rating:	17½-20 7.6 300 lbs.	1 2 3 4 5 6 7	\$500 \$512 \$524 \$533 \$542 \$551 \$560	8 9 10 11 12 L	\$569 \$578 \$587 \$596 \$605 \$600

NOTES: Please reference pages 265-266 for additional specifications and mechanism information.

HON Recommendation: HSLVTMMS.Y1.ADW.H.IF.CU__.DW.SB.DW - List Price \$606

Select Model Number	Select Control Type	Select Arm Type	Select Caster/Glide	Select Mesh Back	Select Fabric	Select Lumbar	Select Base	Select Frame
	 Y0 Synchro-Tilt W/ Seat Slider (+\$20) Y2 Advanced Synchro-Tilt (+\$65) Y2 not available on stool 	N Armless ADW Height and Width Adjustable Arms (+ \$75)	 H Hard Caster Soft Caster (+ \$30) G Bell Glide (+ \$25) R Roll Control Caster (+ \$50) 	ilira*-stretch options IM Black IF Fog IC Charcoal IH Chai IY Navy	See page 266	 NL No Lumbar Black Adjustable Lumbar (+ \$30) BY Bullseye Adjustable Lumbar (+ \$30) DW Designer White Adjustable Lumbar (+ \$30) KT Krypton Adjustable Lumbar (+ \$30) RE Regatta Adjustable Lumbar (+ \$30) RE Regatta Adjustable Lumbar (+ \$30) RE Regatta Adjustable Lumbar (+ \$30) TL Titanium Adjustable Lumbar (+ \$30) 	SB Standard Base	DW Designer White (+ \$35)
HSLVTMMS.	Y 1.	N .	S .	ΙΜ.	C U 1 0.	BL.	SB.	DW

SOLVE[®] in Designer White

HSLVTMRS



MID-BACK TASK ReActiv[®] Back

Pneumatic

Synchro-tilt

Tilt Tension

Tilt Lock

Swivel

DIMENSIONS Seat Depth: 19¹/₄ Seat Width: 19 Back Width: 18¹/₄

Back Height: 22³/₈

 Arm Width:
 17½-20

 Cube:
 7.6

 Weight Rating:
 300 lbs.

FAI			DES
1	\$476	8	\$545
2	\$488	9	\$554
3	\$500	10	\$563
4	\$509	11	\$572
5	\$518	12	\$581
6	\$527	L	\$576
7	\$536		

ABI)

NOTES: Please reference pages 265-266 for additional specifications and mechanism information.

HS		M	DC



STOOL
ReActiv [®] Back
Pneumatic
Swivel
Synchro-tilt
Tilt Tension
Tilt Lock

DIMENSIONSSeat Depth:19¼Seat Width:19Back Width:18¼Back Height:22¾

91/4 Arm Width: 171/2-20 9 Cube: 7.6 81/4 Weight Rating: 300 lbs. 223/6



NOTES: Please reference pages 265-266 for additional specifications and mechanism information.

HON Recommendation: HSLVTMRS.Y1.ADW.H.DW.CU__.NL.SB.DW - List Price \$606

Select Model Number	Select Control Type	Select Arm Type	Select Caster/Glide	Select Back Color	Select Fabric	Select Lumbar	Select Base	Select Frame
	YO Synchro-Tilt YI Synchro-Tilt w/ Seat Slider (+ \$20) Y2 Advanced Synchro-Tilt (+ \$65) Y2 not available on stool	N Armless ADW Height and Width Adjustable (+ \$75)	 H Hard Caster S Soft Caster (+ \$30) Bell Glide (+ \$25) R Roll Control Caster (+ \$50) 	Charcoal Titanium Designer White	See page 266	 NL No Lumbar BL Black Adjustable Lumbar (+ \$30) BY Bullseye Adjustable Lumbar (+ \$30) DW Designer White Adjustable Lumbar (+ \$30) KT Krypton Adjustable Lumbar (+ \$30) RR Ember Adjustable Lumbar (+ \$30) RE Regatta Adjustable Lumbar (+ \$30) RE Regatta Adjustable Lumbar (+ \$30) TL Titanium Adjustable Lumbar (+ \$30) 	SB Standard Base	DW Designer White (+\$35)
HSLVTMR.	Y 1 .	ADW.	н.	0 S .	CU10.	NL.	SB.	DW



SOLVE[®] in Designer White

17½-20

300 lbs.

7.6

HSLVTMUS



MID-BACK TASK Upholstered

Pneumatic

Synchro-tilt

Tilt Tension Tilt Lock

Swivel

ł	Back		

Seat Depth:	191⁄4
Seat Width:	19
Back Width:	18¼
Back Height:	223/8

DIMENSIONS

19¼	Arm Width:
19	Cube:
18¼	Weight Rating:
22 ³ /8	

FABRIC PRICE CODES

1	\$491	8	\$560
2	\$503	9	\$569
3	\$515	10	\$578
4	\$524	11	\$587
5	\$533	12	\$596
6	\$542	L	\$591
7	\$551		

NOTES: Please reference pages 265-266 for additional specifications and mechanism information.

HSLVSMUS



STOOL DIMENSIONS				FA	BRIC PRI	CE CO	ODES	
Upholstered Back Pneumatic Swivel Synchro-tilt Tilt Tension Tilt Lock	Seat Width:	19¼ 19 18¼ 22¾	Arm Width: Cube: Weight Rating:	17½-20 7.6 300 lbs.	1 2 3 4 5 6 7	\$545 \$557 \$569 \$578 \$587 \$596 \$605	8 9 10 11 12 L	\$614 \$623 \$632 \$641 \$650 \$645

NOTES: Please reference pages 265-266 for additional specifications and mechanism information.

HON Recommendation: HSLVTMUS.Y1.ADW.H.DW.COMF__.COMP__.NL.SB.DW - List Price \$621

Select Model Number	Select Control Type	Select Arm Type	Select Caster/ Glide	Select Back Color	Select Back Fabric	Select Seat Fabric	Select Lumbar	Select Base	Select Frame
	Y0 Synchro-Tilt Y1 Synchro-Tilt w/Seat Slider (+ \$20) Y2 Advanced Synchro-Tilt (+ \$65) Y2 not available on stool	N Armless Height and Width Adjustable Arms (+ \$75)	H Hard Caster S Soft (+ \$30) G Bell Glide (+ \$25) R Roll Control Caster (+ \$50)	OS Charcoal TI Titanium DW Designer White	COMF46 Bittersweet COMF10 Ink COMF82 Meadow COMF90 Midnight COMF29 Putty COMF19 Sterling	See page 266	 No Lumbar Black Adjustable Lumbar (+\$30) BY Billesye Adjustable Lumbar (+\$30) DW Designer White Adjustable Lumbar (+\$30) KT Krypton Adjustable Lumbar (+\$30) KT Krypton Adjustable Lumbar (+\$30) RE Regatta Adjustable Lumbar (+\$30) TL Titanium Adjustable Lumbar (+\$30) 	SB Standard Base	DW Designer White (+ \$35)
HSLVTMUS	Y1.	ADW.	Η.	05.	COMF10	C O M P 1 0.	NL.	SB.	DW



(lev

LIST PRICE

\$30

HSLVLMBR

LUMBAR PACK

```
DIMENSIONS
```

Cube:

Ship Weight:

10

0.2



HOW TO SPECIFY

Select Model Number	Select Color
	BYBullseye Adjustable LumbarDWDesigner White Adjustable LumbarKTKrypton Adjustable LumbarREEmber Adjustable LumbarRERegatta Adjustable LumbarIBlackIITitanium
HSLVLMBR.	Т

HSLVFAP	FIXED ARM PACK	DIMENSIONS Ship Weight: Cube:	6 9 1.0	LIST PRICE \$107
HSLV2DAP	ADJUSTABLE ARM PACK	DIMENSIONS		LIST PRICE
C.	Height and Width	Adjustable Arms Width: Height from Seat: Ship Weight: Cube:	17½-20 7¼-11¼ 6 © 1.0	\$117
HSLV4DAP	ALL-ADJUSTABLE ARM	DIMENSIONS		LIST PRICE
	PACK Including Pivot	Ship Weight: Cube:	6 9 1.0	\$158

Select Model Number	Select Color
	 T Black TI Titanium DW Designer White (available on HSLV2DAP only)
HSLV2DAP.	Т

SOOTHE[®]



SOOTHE[®]

Soothe offers the comfort and versatility to support a variety of healthcare and waiting environments. This family of patient and guest seats are constructed from durable materials and thoughtfully designed to be easily cleaned. The entire collection maximizes comfort along the patient's journey to recovery, enhances functionality for the caregiver, and creates the versatility required to deliver a higher level of care. Soothe simply helps create happier patients and better caregivers.







- Select Charcoal Urethane or solid hardwood arms in one of eight finishes.
- Wipeout space at the back of the seat allows for easy maintenance.
- Model HHCP1 has a responsive design back that moves with the patient for added comfort.
- Bench seating is available in two-seat or three-seat options.
- Choose Textured Charcoal or Textured Satin Chrome frame.
- Dual fabric option offers endless color combinations.
- Chairs can be ganged together to create straight rows.
- Warranted for users up to 350 lbs. (Model HHCG50 bariatric chair warranted for 500 lbs.)





MODEL OPTIONS

HHCG11 HHCG11DF - Dual Fabric





HHCG21DF - Dual Fabric

HHCG21



HHCG50DF - Dual Fabric

HHCG50



HHCP1

Bariatric Chair

Guest Chair

Two-Seat Chair

HHCGB31

High-Back Patient Chair



Two-Seat Bench

Three-Seat Bench



FINISH	CODE	DESCRIPTION	PRICE	FRAME	CODE	DESCRIPTION	PRICE
	S H F C D N MOCH COGN PINC	Charcoal Urethane Bourbon Cherry Shaker Cherry Harvest Natural Maple Mahogany Mocha Cognac Pinnacle	+ \$0 + \$100 + \$100 + \$100 + \$100 + \$100 + \$100 + \$100 + \$100		P6N P7A	Textured Satin Chrome Textured Charcoal	+ \$0 + \$0

HON BRANDED FABRICS

GRADE 1	GRADE 2	GRADE 3
Attire	Appoint Seating	In Season
Centurion	Clyde	Purl
Compass	Dotty	Silvertex [™] Vinyl
Contourette Polyurethane	Rush	
Dapper	Seed	
Hamilton	Spin Seating	
Inertia	Whisper Vinyl	
Optic		

For a complete list of fabrics, including partnership fabrics, go to hon.com/fabricsandfinishes.

Reference Fabric Color Combinations on pages 20-24 for color codes and legend on page 21 for lead times. For Fire Code and Moisture Barrier model availability and ordering method, refer to pages 28-31. For additional HON to Supply COM fabric grade pricing, go to **honready.hon.com** and click on the HON to Supply COM link.

Ø For Fire Code model, availability and ordering method, refer to pages 28-31. Available on select models, contact HON Customer Support for availability.

DUAL FABRIC COM YARDAGE

Due to fabric pattern nesting and potential reduction of fabric yield, some dual fabric models may require more total yardage than standard models.

	SEAT	BACK
HHCG11DF	1.4 yd	1.5 yd
HHCG21DF	1.7 yd	2.3 yd
HHCG50DF	1.4 yd	2.3 yd
HHCP1DF	1.4 yd	1.9 yd

SOOTHE[®] Table Finish Options

AVAILABLE FINISHES

Soothe® Tables are available in 11 laminate colors. Each laminate has a specific selection of edges available.

LAMINATE TOP COLORS	EDGEBAND COLORS
Brilliant White (WHIT)	Brilliant White (WHIT)
Charcoal (S)	Charcoal (S)
Silver Mesh (B9)	Loft (LOFT)
Bourbon Cherry (H)	Bourbon Cherry (H), Muslin (T), White (WHIT)
Mahogany (N)	Mahogany (N), Loft (LOFT), Shadow (SHDW)
Natural Maple (D)	Natural Maple (D), Muslin (T), White (WHIT), Loft (LOFT)
Shaker Cherry (F)	Shaker Cherry (F), Muslin (T), White (WHIT), Loft (LOFT), Shadow (SHDW)
Harvest (C)	Harvest (C), Muslin (T), White (WHIT), Loft (LOFT)
Cognac (COGN)	Cognac (COGN), Muslin (T), White (WHIT)
Mocha (MOCH)	Mocha (MOCH), Muslin (T), White (WHIT), Loft (LOFT), Shadow (SHDW)
Pinnacle (PINC)	Pinnacle (PINC), Muslin (T), White (WHIT), Loft (LOFT), Shadow (SHDW)



SOOTHE[®]

HHCG11	GUEST CHAIR	DIMENSIONS				FA	BRIC PRI	CE CO	DES
		Depth: Width: Height: Seat Depth: Seat Width: Back Width: Back Height:	27 25½ 35 18 21½ 21 20½	Arm Width: Seat to Floor Height: Usable Seat Depth: Ship Weight: Cube: COM: Weight Rating:	20½ 18% 18 55 14.9 2.0 350 lbs.	1 2 3 4 5 6 7	\$961 \$961 \$1057 \$1093 \$1129 \$1165 \$1201	8 9 10 11 12 L	\$1237 \$1273 \$1309 \$1345 \$1381 —
HHCG21	TWO-SEAT CHAIR	DIMENSIONS				FA	BRIC PRI	CE CO	DES
	Outside Arms	Depth: Width: Height: Each Seat Depth: Each Seat Width: Each Back Width: Each Back Height:	27 48 35 18 21 ¹ ⁄ ₂ 21 20 ¹ ⁄ ₄	Arm Width: Seat to Floor Height: Usable Seat Depth: Ship Weight: Cube: COM: Weight Rating:	42¾ 18⅓ 18 109 33.8 3.4 350 lbs.	1 2 3 4 5 6 7	\$1590 \$1674 \$1758 \$1821 \$1884 \$1947 \$2010	8 9 10 11 12 L	\$2073 \$2136 \$2199 \$2262 \$2325 —
HHCG50	BARIATRIC CHAIR	DIMENSIONS				FA	BRIC PRI	CE CO	DES
	HHCG50 is a Single Seat B	Depth: Width: Height: Seat Depth: Seat Width: Back Width: Back Height: ariatric chair warranted	26 34 ¹ ⁄ ₂ 35 18 30 ¹ ⁄ ₂ 30 20 ¹ ⁄ ₂ to 750 I	Arm Width: Seat to Floor Height: Usable Seat Depth: Ship Weight: Cube: COM: Weight Rating: bs.	29½ 18% 18 80 25.1 3.0 750 lbs.	1 2 3 4 5 6 7	\$1207 \$1291 \$1375 \$1438 \$1501 \$1564 \$1627	8 9 10 11 12 L	\$1690 \$1753 \$1816 \$1879 \$1942 —
ННСР1	HIGH-BACK PATIENT	DIMENSIONS				FA	BRIC PRI	CE CO	DES
	CHAIR	Depth: Width: Height:	27 25½ 46½	Arm Width: Seat to Floor Height: Usable Seat Depth:	20½ 181⁄8 18	1 2 3	\$1070 \$1154 \$1238	8 9 10	\$1553 \$1616 \$1679



 Height:
 46/2
 Usable Seat Depth:
 18

 Seat Depth:
 18
 Ship Weight:
 61

 Seat Width:
 21½
 Cube:
 19.1

 Back Width:
 21
 COM:
 2.4

 Back Height:
 32
 Weight Rating:
 350 lbs.

 18
 3
 \$1238
 10
 \$1679

 61
 4
 \$1301
 11
 \$1742

 19.1
 5
 \$1364
 12
 \$1805

 2.4
 6
 \$1427
 L

 350 lbs.
 7
 \$1490

3 \$1238

Select Model Number	Select Finish	Select Fabric	Select Frame
	S Charcoal Urethane H Bourbon Cherry (+ \$100) F Shaker Cherry (+ \$100) C Harvest (+ \$100) D Natural Maple (+ \$100) N Mahogany (+ \$100) MOCH Mocha (+ \$100) COGN Cognac (+ \$100) PINC Pinnacle (+ \$100)	See page 277	P6N Textured Satin Chrome P7A Textured Charcoal
HHCG11.	S .	A I 90.	PGN





FABRIC PRICE CODES

HHCG11DF

GUEST CHAIR Dual Fabric

DIMENSIONS

Depth: Width: Height: Seat Depth: Seat Width: Back Width: Back Height: 27

25½

35

18

211/2

201/2

21

Arm Width:
Seat to Floor Height
Usable Seat Depth:
Ship Weight:
Cube:
COM:
Weight Rating:

20½

18½

18

55

14.9

350 lbs.

See page 277

1	\$1036	
Add	to Base Price	e Above
	Back	Seat
2	\$24	\$24
3	\$48	\$48
4	\$66	\$66
5	\$84	\$84
6	\$102	\$102
7	\$120	\$120
8	\$138	\$138
9	\$156	\$156
10	\$174	\$174
11	\$192	\$192
12	\$210	\$210

NOTES: For dual fabric models, start with the base price, then add the additional amount for the back and seat from the corresponding matrix to determine final pricer. Choose any combination of fabric grades for back and seat. See examples below: HHCG11DF base price (\$1036) + Grade 2 back fabric (add \$24) + Grade 4 seat fabric (add \$66) = Total \$1126 List

HHCG21DF	TWO-SEAT CHAIR	DIMENSIONS				FA	BRIC PRIC	CE CODES
	Dual Fabric Outside Arms	Depth: Width: Height: Each Seat Depth: Each Seat Width: Each Back Width: Each Back Height:	27 48 35 18 21 ¹ ⁄ ₂ 21 20 ¹ ⁄ ₄	Arm Width: Seat to Floor Height: Usable Seat Depth: Ship Weight: Cube: COM: Weight Rating:	42¾ 18⅛ 18 109 33.8 See page 277 350 lbs.	1 2 3 4 5 6 7 8 9 10 11 12	\$1665 d to Base Pr Back \$48 \$96 \$132 \$168 \$203 \$203 \$275 \$311 \$347 \$383 \$419	ice Above Seat \$36 \$72 \$99 \$126 \$154 \$181 \$208 \$235 \$262 \$289 \$316

NOTES: For dual fabric models, start with the base price, then add the additional amount for the back and seat from the corresponding matrix to determine final pricer. Choose any combination of fabric grades for back and seat. See examples below: HHCG21DF base price (\$1665) + Grade 2 back fabric (add \$48) + Grade 4 seat fabric (add \$99) = Total \$1812 List

Select Model Number	Select Finish	Select Back Fabric	Select Seat Fabric	Select Frame
	S Charcoal Urethane H Bourbon Cherry (+ \$100) F Shaker Cherry (+ \$100) C Harvest (+ \$100) D Natural Maple (+ \$100) N Mahogany (+ \$100) MOCH Mocha (+ \$100) COGN Cognac (+ \$100) PINC Pinnacle (+ \$100)	See page 277	See page 277	P6N Textured Satin Chrome P7A Textured Charcoal
HHCG11DF.	s.	A I 9 0.	R S 1 4.	P 6 N



SOOTHE[®] Dual Fabric

HHCG50DF



BARIATRIC CHAIR	DIMENSION	IS			FA	BRIC PR	CE CODES
Dual Fabric	Depth: Width: Height: Seat Depth: Seat Width: Back Width: Back Height:	26 34½ 35 18 30½ 30 20½	Arm Width: Seat to Floor Height: Usable Seat Depth: Ship Weight: Cube: COM: Weight Rating:	29½ 18% 18 80 25.1 See page 277 750 lbs.	1 Aa 2 3 4 5	\$1282 Id to Base F Back \$48 \$96 \$132 \$168 \$207	Price Above Seat \$36 \$72 \$99 \$126 \$15 4

	Back	Seat
2	\$48	\$36
3	\$96	\$72
4	\$132	\$99
5	\$168	\$126
6	\$203	\$154
7	\$239	\$181
8	\$275	\$208
9	\$311	\$235
10	\$347	\$262
11	\$383	\$289
12	\$419	\$316

NOTES: For dual fabric models, start with the base price, then add the additional amount for the back and seat from the corresponding matrix to determine final pricer. Choose any combination of fabric grades for back and seat. See examples below: HHCG50DF base price (\$1282) + Grade 2 back fabric (add \$48) + Grade 4 seat fabric (add \$99) = Total \$1429 List HHCG50DF is a Single Seat Bariatric chair warranted to 750 lbs.

HHCP1DF	HIGH-BACK PATIENT	DIMENSIONS				FABRIC PRICE CODES		
OPEN MARKET	CHAIR Dual Fabric	Depth: Width: Height: Seat Depth: Seat Width: Back Width: Back Height:	27 25½ 46½ 18 21½ 21 32	Arm Width: Seat to Floor Height: Usable Seat Depth: Ship Weight: Cube: COM: Weight Rating:	201⁄2 181⁄6 18 61 19.1 See page 277 350 lbs.	1 2 3 4 5 6 7 8 9 10 11 12	\$1145 d to Base P Back \$60 \$119 \$164 \$209 \$253 \$298 \$343 \$388 \$432 \$432 \$477 \$522	Price Above Seat \$24 \$49 \$67 \$85 \$104 \$122 \$140 \$158 \$177 \$195 \$213

NOTES: For dual fabric models, start with the base price, then add the additional amount for the back and seat from the corresponding matrix to determine final pricer. Choose any combination of fabric grades for back and seat. See examples below: HHCP1DF base price (\$1145) + Grade 2 back fabric (add \$60) + Grade 4 seat fabric (add \$67) = Total \$1272 List

HOW TO SPECIFY

Select Model Number	Select Finish	Select Back Fabric	Select Seat Fabric	Select Frame
	S Charcoal Urethane H Bourbon Cherry (+ \$100) F Shaker Cherry (+ \$100) C Harvest (+ \$100) D Natural Maple (+ \$100) D Mahogany (+ \$100) MOCH Mocha (+ \$100) COGN Cognac (+ \$100) PINC Pinnacle (+ \$100)	See page 277	See page 277	P6N Textured Satin Chrome P7A Textured Charcoal
HHCG50DF.	s.	A I 9 0.	R S 1 4.	P 6 N

281



Icon Legend on page 1

HHCGB21	TWO-SEAT BENCH	DIMENSIONS				FABRIC PRICE CODES			
	Benches cannot be ganged.	Depth: Width: Height: Seat Width:	201/2 44 183/8 22	Seat to Floor Height: Usable Seat Depth: Ship Weight: Cube: COM: Weight Rating:	17¾ 17¼ 55 18.4 1.9 350 lbs.	1 2 3 4 5 6 7	\$1152 \$1188 \$1224 \$1251 \$1278 \$1305 \$1332	8 9 10 11 12 L	\$1359 \$1386 \$1413 \$1440 \$1467 —
HHCGB31	THREE-SEAT BENCH	DIMENSIO	NS			FA	BRIC PRI	CE CO	DES
HHCGB31	THREE-SEAT BENCH	DIMENSION Depth: Width: Height: Seat Width:	NS 20 ¹ / ₂ 66 18 ³ / ₈ 22	Seat to Floor Height: Usable Seat Depth: Ship Weight: Cube: COM: Weight Rating:	17¾ 17¼ 69 25.7 2.6 350 lbs.	FA 1 2 3 4 5 6 7	\$1482 \$1518 \$1554 \$1581 \$1608 \$1635 \$1662	8 9 10 11 12 L	\$1689 \$1716 \$1716 \$1743 \$1770 \$1797 —

Select Model Number	Select Fabric	Select Frame
	See page 277	P6N Textured Satin Chrome P7A Textured Charcoal
HHCGB21.	R S 1 4.	P 6 N


GSA SIN 711-17





ннстѕ	IN-LINE TABLE TOP	DIMENSIC	ONS			LIST PRICE
		Depth: Width: Height:	22 16 1½	Ship Weight: Cube:	8 1.7	\$324
	NOTES: Can be ganged betwee	n two chairs or	freestand	ing.		
ннстс	90-DEGREE RADIUS	DIMENSIC	ONS			LIST PRICE
\bigcirc	CORNER TABLE TOP	Depth: Width: Height:	29 29 1½	Ship Weight: Cube:	15 2.4	\$405
	Freestanding only.					
HHCTRT	RECTANGLE TABLE TOP	DIMENSIC	ONS			LIST PRICE
		Depth: Width: Height:	22 40 1½	Ship Weight: Cube:	20 2.7	\$540
	Freestanding only.					
HHCTL4	TABLE LEGS	DIMENSIONS				LIST PRICE
	Set of 4	Ship Weight Cube:	t: 8 0.4			\$217
Ŭ IJ	NOTES: Can be attached to any	of the table top	ps above t	o create a freestanding	table.	

HOW TO SPECIFY



Select Model Number	Select Paint Color			
	P6N Textured Satin Chrome P7A Textured Charcoal			
HHCTL4.	P 6 N			





HHCGBRCH	GANGING BRACKET	DIMENSIONS	LIST PRICE				
		Ship Weight: 2 Cube: 0.2	\$71				
NOTES: For chair to chair connection. Does not connect a bench to other type of seating. Ganging brackets can be used with the models on pages 279-281. Bench models do not gang. Brackets are Charcoal only.							

H	GE	BR

GANGING BRACKET

DIMENSION	IS
Ship Weight:	5
Cubo	0.2

LIST PRICE \$99



Cube: 0.2 NOTES: For chair to table connection. Ganging brackets can be used with the seating models on pages 279-281. Bench models do not gang. Brackets are Charcoal only.

HOW TO SPECIFY

Select Model Number

H H C G B R C H





HVL951

LOW-BACK	DIMENSIO	NS			PRICE CODE	
360° Motion Pneumatic Swivel Tilt Functions: A, E, F, K, L (Function Key on pages 18-19)	Depth: Width: Height: Seat Depth: Seat Width: Back Width:	25 ³ / ₈ 26 ¹ / ₄ 39 ³ / ₄ 18 ⁷ / ₈ 19 ¹ / ₈ 18 ¹ / ₄	Seat to Floor Height: Usable Seat Depth: Ship Weight: Cube: Weight Rating:	17%-21½ 18½ 36 9 5.3 250 lbs.	Fabric	\$435
NOTES: Model HVL951 is a mesh Limited Warranty.	-back task chair	with an a	active pivoting 5-star base.	Armless. Chrome	base cap. Black frame	. HON 5-Year

HON Recommendation: HVL951.ES10.T - List Price \$435

HOW TO SPECIFY

Select **Model Number**



ES	10	Bla	ck	
E	S	1	0	-

Select

Fabric

	elect rame		
т	Black		
Т]		

TOPFLIGHT[™] Wood Seating

EZ

HVL844



HIGH-BACK

DIMENSIONS

PRICE CODE

\$532

Pneumatic	Depth:	30	Arm Width:	201/4	Leather
Swivel	Width:	28	Seat to Floor Height:	1713/16-215/16	
Tilt	Height:	475/16	Usable Seat Depth:	171/2	
Tilt Tension	Seat Depth:	18½	Ship Weight:	58 S	
Tilt Lock	Seat Width:	201/2	Cube:	6.4	
Fixed Padded Wood Arms and	Back Width:	201/2	Weight Rating:	250 lbs.	
Base	Back Height:	271/2			

Functions: A, E, F, K, L (Function Key on pages 18-19)

NOTES: Wood accents available in Bourbon Cherry and Mahogany. High-back design. SofThread[™] Leather. Tailored padded back design provides strong lumbar support. Fixed padded loop arms. Use with coordinated Guest Chair models HVL852 and HVL853 shown below. HON 5-Year Limited Warranty.

HON Recommendation: HVL844.H.SB11 - List Price \$532

HVL852	GUEST CHAIR	DIMENSION	S			PRICE CODE	
	Leg Base Arms Upholstered Back Wood Frame		22 22 ¹ / ₂ 31 17 20 20 13	Arm Width: Seat to Floor Height: Usable Seat Depth: Ship Weight: Cube: Weight Rating:	20 18½ 17 26 © 3.4 250 lbs.	Leather	\$333

NOTES: Wood frames available in Bourbon Cherry and Mahogany. Black SofThread™ Leather inset in back and on seat. Black SofThread™ Leather. Easier assembly – seat now attached to frame. Use with coordinating Executive model HVL844 shown above. HON 5-Year Limited Warranty.

HON Recommendation: HVL852.H.SB11 - List Price \$333

HVL853	GUEST CHAIR	DIMENSION	IS			PRICE CODE	
	Leg Base Arms Upholstered Back Wood Frame	Depth: Width: Height: Seat Depth: Seat Width: Back Width: Back Height:	23 ³ /4 23 ³ /8 36 ³ /8 18 ¹ /4 22 18 ¹ /2 15 ¹ /4	Arm Width: Seat to Floor Height: Usable Seat Depth: Ship Weight: Cube: Weight Rating:	20¼ 19½ 18¼ 35 € 6.9 250 lbs.	Leather	\$403

NOTES: Wood frames available in Bourbon Cherry and Mahogany. Black SofThread[™] Leather on fully-upholstered back panel and on seat. High-back design. Use with coordinating Executive model HVL844 shown above. HON 5-Year Limited Warranty.

HON Recommendation: HVL853.H.SB11 - List Price \$403

Select Model Number	Select Wood Finish	Select Fabric
	H Bourbon Cherry N Mahogany	SB11 Black SofThread™ Leather
HVL844.	н.	S B 1 1





\$218

\$303

HVL511

)
Ð

HVL515

MID-BACK	DIMENSIO	NS	S PRI			
Pneumatic	Depth:	26	Arm Width:	18 ³ /4	Fabric	
Swivel	Width:	26	Seat to Floor Height:	16 ¹ /8-20 ⁵ /8		
Tilt	Height:	40½	Usable Seat Depth:	18 ¹ ⁄ ₄		
Tilt Tension	Seat Depth:	18¼	Ship Weight:	30 S		
Tilt Lock	Seat Width:	19½	Cube:	3.8		
Fixed Arms	Back Width:	17¾	Weight Rating:	250 lbs.		
Functions: A, E, F, K, L	Back Height:	213/4				

(Function Key on pages 18-19)

NOTES: Mid-back Mesh chair. Comfortable and breathable mesh back. Black fabric seat. Black frame. Fixed arms. HON 5-Year Limited Warranty.

HON Recommendation: HVL511.LH10 - List Price \$218

TASK STOOL DIMENSIONS **PRICE CODE** Pneumatic Depth: 26 Arm Width: 183/4 Fabric 231/8-33 Swivel Width: 26 Seat to Floor Height: Usable Seat Depth: Fixed Arms 52 18¼ Height: Seat Depth: 18¹⁄₄ 38 **G** Functions: A, E Ship Weight: Seat Width: 19¹/₂ Cube: 4.6 (Function Key on pages 18-19) 250 lbs. Back Width: 17³/₄ Weight Rating: Back Height: 21³/₄

NOTES: Comfortable and breathable mesh back. Black fabric seat. Fixed arms. HON 5-Year Limited Warranty. HON Recommendation: HVL515.LH10 - List Price \$303

HOW TO SPECIFY

Select Model Number

VL

Select Fabric LH10 Black Fabric

11

\$349

TRACTION[™] Executive Chairs

EZ?

HVL103



HIGH-BACK

DIMENSIONS

PRICE CODE

Pneumatic	Depth:	28 ³ /4	Arm Width:	181/8	Leather
Swivel	Width:	26 ³ /4	Seat to Floor Height:	171/4-21	
Tilt	Height:	42 ¹ / ₂	Usable Seat Depth:	181/4	
Tilt Tension	Seat Depth:	181/4	Ship Weight:	36.0 🕄	
Tilt Lock	Seat Width:	191/2	Cube:	4.1	
Fixed Padded Arms	Back Width:	191/2	Weight Rating:	250 lbs.	
Functions: A, E, F, K, L	Back Height:	247/8			

(Function Key on pages 18-19)

NOTES: Black SofThread[™] Leather. Red SofThread[™] and White SofThread[™] Leather options. Polished base. Fixed, padded arms. **HON** 5-Year Limited Warranty.

HON Recommendation: HVL103.SB11 - List Price \$349

HVL102

to D	

HIGH-BACK MODERN	DIMENSION	IS	PRICE CODE	PRICE CODE		
GUEST CHAIR Padded Arms Cantilever Base	Depth: Width: Height: Seat Depth: Seat Width: Back Width: Back Height:	27 ¹¹ /64 20 ⁵ /64 39 ³ /8 18 ⁷ /64 19 ¹¹ /16 18 ²⁹ /32 24 ³⁹ /64	Arm Width: Seat to Floor Height: Usable Seat Depth: Ship Weight: Cube: Weight Rating:	18 ⁴⁵ /64 18 ²⁹ /32 187/64 36.8 © 4.4 250 lbs.	Leather	\$248
	Alexan Dellahard and					

NOTES: Black SofThread™ Leather. Polished, cantilever base. Polished, padded arms. HON 5-Year Limited Warranty. HON Recommendation: HVL102.SB11 - List Price \$248

Select Model Number	Select Fabric
	SB11 Black SofThread [™] Leather
	Specify for models HVL102 and HVL103 only SB06 White SofThread™ Leather
	Specify for model HVL103 only SB42 Red SofThread™ Leather
	Specify for model HVL103 only
H V L 1 0 3 .	S B 1 1



VALIDATE[™]

Fabric

Leather

PRICE CODE

\$202 \$211

HVL604

F
4LD

HIGH-BACK	DIMENSIONS				
Pneumatic Swivel Tilt Tilt Tension Tilt Lock Fixed Arms Functions: A, E, F, K, L, T	Depth: Width: Height: Seat Depth: Seat Width: Back Width: Back Height:	26 ¹ / ₂ 25 46 ¹ / ₂ 18 ¹ / ₄ 19 ³ / ₄ 20 26 ¹ / ₂	Arm Width: Seat to Floor Height: Usable Seat Depth: Ship Weight: Cube: Weight Rating:	20½ 16¼-20¾ 18¼ 40 9 4.1 250 lbs.	

(Function Key on pages 18-19)

NOTES: Available in Black Fabric ES10 and SofThread™ Leather SB11. High-back Executive Chair. Black frame. Fixed, tapered loop arms. Coordinating guest chair HVL605. **HON 5-Year Limited Warranty.**

HON Recommendation: HVL604.SB11 - List Price \$211

HVL605



GUEST CHAIR	DIMENSION	IS		PRICE CODE		
Leg Base Arms Stacks up to Four High	Depth: Width: Height: Seat Depth: Seat Width: Back Width: Back Height:	24 23 ¹ / ₂ 34 ¹ / ₂ 17 ¹ / ₂ 18 ¹ / ₂ 18 ¹ / ₂ 17 ³ / ₄	Arm Width: Seat to Floor Height: Usable Seat Depth: Ship Weight: Cube: Weight Rating:	19½ 18½ 17½ 22.2 ⑤ 3.0 250 lbs.	Leather	\$212

NOTES: Validate[™] HVL605 Guest Chair. Waterfall seat edge. Wall-saver design. Fixed arms. Stackable up to 4-high. Contemporary rectilinear steel frame in Matte Black. Use with coordinating Executive Chair model HVL604. **HON 5-Year Limited Warranty. HON Recommendation: HVL605.SB11 - List Price \$212**

HVL685



HIGH-BACK	DIMENSIO	NS			PRICE CODE	
Pneumatic Swivel	Depth: Width:	32 27½	Back Height: Seat to Floor Height:	28½ 20-23	Leather	\$702
Tilt Tension Tilt Lock Fixed Padded Arms	Height: Seat Depth: Seat Width:	45 20 22 ¹ ⁄4	Usable Seat Depth: Ship Weight: Cube:	20 67 ම 9.5		
Functions: A, E, K, L (Function Key on pages 18-19)	Back Width:	21	Weight Rating:	450 lbs.		
NOTES: Large scale model HVL685 will support up to 450 lbs with normal use. Available in SofThread [™] Leather SB11. HON 5-Year Limited						

Warranty. HON Recommendation: HVL685.SB11 - List Price \$702

Select Model Number	Select Fabric
	SB11 Black SofThread™ Leather Black Fabric Specify for model HVL604 only
HVL604.	S B 1 1

VALUTASK®

LOW-BACK

₽ ₽₽₽₽₽₽₽₽₽₽₽₽₽₽₽₽₽₽₽₽₽₽₽₽₽₽₽₽₽₽₽₽₽₽₽
Icon Legend on page 17

PRICE CODE



	Pneumatic Swivel	Depth: Width:	23 23	Back Height: Seat to Floor Height:	18 15½-19¼	Mesh	\$182
	Tilt Tilt Tension Tilt Lock	Height: Seat Depth: Seat Width: Back Width:	39½ 18 19 18	Usable Seat Depth: Ship Weight: Cube: Weight Rating:	18 29 9 3.2 250 lbs.		
	NOTES: Comfortable and breath HON Recommendation:				ame. HON 5-Year	Limited Warranty.	
HVL206	MID-BACK	DIMENSIO	NS			PRICE CODE	
	Pneumatic Swivel Tilt Tilt Tension Tilt Lock Functions: A, E, F, K, L (Function Key on pages 18-19)	Depth: Width: Height: Seat Depth: Seat Width: Back Width:	23 25 38 18 18 18	Back Height: Seat to Floor Height: Usable Seat Depth: Ship Weight: Cube: Weight Rating:	22 18-22 18 27.5 © 3.3 250 lbs.	Mesh	\$182
\$\$ \$	NOTES: Comfortable and breath Limited Warranty. HON Recommendation:				ame. Can be paired	d with HVL995 arms. HON	l 5-Year
HVL210	TASK LOW-BACK	DIMENSIO				PRICE CODE	
	Pneumatic Swivel Tilt Tilt Tension Tilt Lock Functions: A, E, F, K, L <i>(Function Key on pages 18-19)</i>	Depth: Width: Height: Seat Depth: Seat Width: Back Width:	33½ 24½ 38¼ 17¾ 19¾ 19¾	Back Height: Seat to Floor Height: Usable Seat Depth: Ship Weight: Cube: Weight Rating:	20¼ 17-20½ 17¾ 31 © 3.6 250 lbs.	Sandwich Mesh	\$182
	NOTES: Black sandwich mesh. S HON Recommendation:	-			ack available. HON	5-Year Limited Warranty	y.
HVL215	TASK STOOL	DIMENSIO	NS			PRICE CODE	
	Pneumatic Swivel Functions: A, E <i>(Function Key on pages 18-19)</i>	Depth: Width: Height: Seat Depth: Seat Width:	33½ 24½ 51⅓ 17¾ 19¾	Back Height: Seat to Floor Height: Usable Seat Depth: Ship Weight: Cube:	19 24½-33½ 17¾ 37 ⑤ 5.7	Sandwich Mesh	\$253
		Back Width:	19³⁄4	Weight Rating:	250 lbs.		
	NOTES: Black sandwich mesh. S HON Recommendation:	turdy textured k	olack frame	. HVL995 optional arm pa		5-Year Limited Warranty	y.
HVL995	HON Recommendation: HEIGHT-ADJUSTABLE	turdy textured k	olack frame 10 - List I	. HVL995 optional arm pa		5-Year Limited Warranty	y.
HVL995	HON Recommendation:	turdy textured b	olack frame 10 - List I NS rms Width: Geat:	. HVL995 optional arm pa			y.

DIMENSIONS



VERSANT® TANDEM



VERSANT® TANDEM

Everyone deserves a break from time to time, and a comfy seat in which to enjoy one. Bring stylish support to your welcome areas, public spaces and break rooms with Versant. With a combination of tandem seats, bariatric chairs and a high-back patient chair, it's ideal for both healthcare environments and offices. Arched arms support the upper body and padded seats put people at ease for longer periods of time. Versant brings versatility to every corner of your space.





FEATURES

- Hardwood side frames are integrated with a steel structural frame.
- Stylish arched arm offers greater upper body support.
- Seats are removable for easy cleaning and replacement.
- Contrasting covers are available as special order (please contact customer service).
- Solid hardwood in one of eight attractive finishes.
- Available in hundreds of quality HON fabrics.
- Warranted for users up to 350 lbs. (Model HHCB50 is warranted for users up to 500 lbs.)

VERSANT[®] Tandem Options

MODEL OPTIONS

HHB02





Two-Seat Bench

ннсто1



Single Seat Leg Base, Arms



Three-Seat Bench

Two-Seat Leg Base, Center Arm, Arms



Two-Seat Leg Base, Arms





Bariatric Chair Leg Base, Arms

AVAILABLE FINISHES

Versant® Tandem Seating is available in 8 wood finishes.

WOOD FINISHES
Bourbon Cherry (H)
Cognac (COGN)
Harvest (C)
Mahogany (N)
Mocha (MOCH)
Natural Maple (D)
Pinnacle (PINC)
Shaker Cherry (F)

HON BRANDED FABRICS

GRADE1	GRADE 2	GRADE 3	GRADE L
Attire	Appoint Seating	In Season	Denver Leather
Centurion	Clyde	Purl	
Compass	Dotty	Silvertex [™] Vinyl	
Contourette Polyurethane	Rush		
Dapper	Seed		
Hamilton	Spin Seating		
Inertia	Whisper Vinyl		
Optic			

For a complete list of fabrics, including partnership fabrics, go to hon.com/fabricsandfinishes.

Reference Fabric Color Combinations on pages 20-24 for color codes and legend on page 21 for lead times. Contrasting covers on seat and back are available as special order. Please contact Customer Service. For additional HON to Supply COM fabric grade pricing, go to **honready.hon.com** and click on the HON to Supply COM link.

Ø For Fire Code model, availability and ordering method, refer to pages 28-31. Available on select models, contact HON Customer Support for availability.

VERSANT® Tandem Laminate Occasional Finish Options

AVAILABLE LAMINATES

 $\mathsf{Versant}^*$ Tandem Laminate Occasional Tables are available in 8 laminates.

LAMINATES
Bourbon Cherry (H)
Cognac (COGN)
Harvest (C)
Mahogany (N)
Mocha (MOCH)
Natural Maple (D)
Pinnacle (PINC)
Shaker Cherry (F)

GSA SIN 711-17



VERSANT® TANDEM

HHB02	TWO-SEAT BENCH	DIMENSIONS				FA	BRIC PRIC	CE CO	DES
		Depth: Width: Height: Each Seat Depth: Each Seat Width: Arm Width:	20 ³ /8 45 ¹ /2 23 20 ³ /8 21 ¹ /2 42 ¹ /2	Seat to Floor Height: Usable Seat Depth: Ship Weight: Cube: COM: Weight Rating:	19½ 19¾ 62 16.2 2.0 350 lbs. (per seat)	1 2 3 4 5 6 7	\$1446 \$1494 \$1542 \$1578 \$1614 \$1650 \$1686	8 9 10 11 12 L	\$1722 \$1758 \$1794 \$1830 \$1866 \$1846
HHB03	THREE-SEAT BENCH	DIMENSIONS				FA	BRIC PRIC	CE CO	DES
		Depth: Width: Height: Each Seat Depth: Each Seat Width: Arm Width:	20 ³ / ₈ 66 ¹ / ₂ 23 20 ³ / ₈ 21 ¹ / ₂ 63 ¹ / ₂	Seat to Floor Height: Usable Seat Depth: Ship Weight: Cube: COM: Weight Rating:	19½ 19¾ 80 24.5 2.5 350 lbs. (per seat)	1 2 3 4 5 6 7	\$1859 \$1919 \$1979 \$2024 \$2069 \$2114 \$2159	8 9 10 11 12 L	\$2204 \$2249 \$2294 \$2339 \$2384 \$2359

HON Recommendation: HHB02.MOCH.SX__ - List Price \$1542

HOW TO SPECIFY

Select Model Number Select Finish See page 293 Select Seat Fabric See page 293

X 0 5



мосн.

VERSANT® TANDEM Laminate Occasional Tables

GSA SIN 711-11

ABI EZP

HHCT048	COFFEE TABLE	DIMENSIO	ONS			LIST PRICE
		Length: Width: Height:	48 20 17	Ship Weight: Cube:	44 9 3.0	\$585
ННСТ024	CORNER TABLE	DIMENSI	ONS			LIST PRICE
		Length: Width: Height:	24 24 17	Ship Weight: Cube:	20 9 1.4	\$489
ННСТО20	END TABLE	DIMENSI	ONS			LIST PRICE
		Length: Width: Height:	24 20 17	Ship Weight: Cube:	22 9 1.4	\$459

HON Recommendation: HHCT024.MOCH - List Price \$489

Select Model Number	Select Laminate
	See page 294
HHCT048.	мосн



VERSANT® TANDEM

ННСТО1	SINGLE SEAT	DIMENSIONS				FA	BRIC PRIC	CE CO	DES
	Leg Base Arms	Depth: Width: Height: Seat Depth: Seat Width: Back Width: Back Height:	27 25 34 20 ¹ ⁄ ₄ 21 21 17	Arm Width: Seat to Floor Height: Usable Seat Depth: Ship Weight: Cube: COM: Weight Rating:	201⁄2 18 191⁄4 57 20.1 2.0 350 lbs.	1 2 3 4 5 6 7	\$1102 \$1150 \$1198 \$1234 \$1270 \$1306 \$1342	8 9 10 11 12 L	\$1378 \$1414 \$1450 \$1486 \$1522 \$1502
ННСТО2	TWO-SEAT	DIMENSIONS				FA	BRIC PRIC	CE CO	DES
	Leg Base Center Arm Arms	Depth: Width: Height: Each Seat Depth: Each Seat Width: Each Back Width: Each Back Height:		Seat to Floor Height: Usable Seat Depth: Ship Weight: Cube: COM: Weight Rating:	18 19¼ 87 33.7 3.5 350 lbs. (per seat)	1 2 3 4 5 6 7	\$1926 \$2010 \$2094 \$2157 \$2220 \$2283 \$2346	8 9 10 11 12 L	\$2409 \$2472 \$2535 \$2598 \$2661 \$2626
HHCT12	TWO-SEAT	DIMENSIONS				FA	BRIC PRIC	CE CO	DES
HHCT12	TWO-SEAT Leg Base Arms	DIMENSIONS Depth: Width: Height: Each Seat Depth: Each Seat Width: Each Back Width: Each Back Height:		Arm Width: Seat to Floor Height: Usable Seat Depth: Ship Weight: Cube: COM: Weight Rating:	411½ 18 19¼ 87 33.0 3.5 350 lbs. (per seat)	FA 1 2 3 4 5 6 7	BRIC PRIC \$1843 \$1927 \$2011 \$2074 \$2137 \$2200 \$2263	8 9 10 11 12 L	DES \$2326 \$2389 \$2452 \$2515 \$2578 \$2543
HHCT12	Leg Base	Depth: Width: Height: Each Seat Depth: Each Seat Width: Each Back Width:	46 34 20¼ 21 21	Seat to Floor Height: Usable Seat Depth: Ship Weight: Cube: COM:	18 19¼ 87 33.0 3.5 350 lbs.	1 2 3 4 5 6 7	\$1843 \$1927 \$2011 \$2074 \$2137 \$2200	8 9 10 11 12 L	\$2326 \$2389 \$2452 \$2515 \$2578 \$2543

HON Recommendation: HHCT01.MOCH.SX__ - List Price \$1198

HOW TO SPECIFY

Select Model Number Select Finish See page 293 Select Seat Fabric See page 293

SEATING



MOCH.

X 0 5



VOLT®



VOLT[®]

Customizable comfort, distinctive styling and an affordable price point make Volt the family of task seating that supports your body and your budget. The stylish V-shaped back design can be specified in fabric, leather or breathable mesh, giving you more control over your look and feel. The personalized controls and generously proportioned seat and back deliver greater comfort, and are designed support to a wider variety of users. Volt delivers the look you desire, the comfort you demand, and the quality you expect. That's the power of practicality.







FEATURES

- Optional synchro-tilt control provides a smooth, natural recline.
- Optional height-adjustable arms provide a custom fit.
- Optional mesh back offers breathable support.
- Task stools feature an adjustable footring for additional lower body support.
- One-touch seat height adjustment easily moves the seat up and down.
- Tilt tension controls the rate and ease of recline.
- Tilt lock allows the user to lock out the tilt function.
- 360-degree swivel provides freedom of movement in any direction.
- Select models available in hundreds of quality HON fabrics.
- Warranted for users up to 275 lbs.

VOLT® 5700/5710 Series Options

MODEL OPTIONS

Pneumatic, Swivel, Tilt, Tilt





Task Chair

Tension, Tilt Lock



H5703

Task Chair Pneumatic, Swivel, Synchro-tilt, Tilt Tension, Tilt Lock



Task Stool Pneumatic, Swivel, Adjustable Footring



GRADE 1

Black Fabric Crimson Fabric Navy Fabric



Task Chair (Mesh Back) Pneumatic, Swivel, Tilt, Tilt Tension, Tilt Lock

HON BRANDED FABRICS

GRADE 2

Task Chair (Mesh Back) Pneumatic, Swivel, Synchro-tilt, Tilt Tension, Tilt Lock

H5715

Task Stool (Mesh Back) Pneumatic, Swivel, Adjustable Footring

For a complete list of fabrics, including partnership fabrics, go to hon.com/fabricsandfinishes.

GRADE 3

Reference Fabric Color Combinations on pages 20-24 for color codes and legend on page 21 for lead times.

For Fire Code model, availability and ordering method, refer to pages 28-31. Available on select models, contact HON Customer Support for availability.

ABI

VOLT[®] 5700 Series

H5701

TASK CHAIR Pneumatic

TASK CHAIR

Pneumatic

Synchro-tilt

TASK STOOL

Adjustable Footring

Functions: A, E

Pneumatic

Swivel

Swivel

DIMENSIONS

253/4

26

40

18³/4

18½

171⁄4

Depth:

Width:

Height:

Pneumatic	Depth:	25 ³ /4
Swivel	Width:	26
Tilt	Height:	40
Tilt Tension	Seat Depth:	183⁄4
Tilt Lock	Seat Width:	18½
Functions: A, E, F, K, L	Back Width:	171⁄4
(Function Key on pages 18-19)	Back Height:	183⁄4

Seat to Floor Height:
Usable Seat Depth:
Ship Weight:
Cube:
Weight Rating:

18-22 ¹ /4
183/4
29 G
5.1
250 lbs.

18-22¹/4

18³/4

29 **G**

250 lbs.

22⁷/8-32³/8

18

36 **G**

6.0

250 lbs.

5.1

FABRIC	PRICE	CODES

1 \$233 L \$263



H5705

\bigcirc
EZP

Tilt Tension Seat Depth: Tilt Lock Seat Width: Back Width: Functions: A, E, J, K, L (Function Key on pages 18-19) Back Height: 18³/₄

Seat to Floor Height:
Usable Seat Depth:
Ship Weight:
Cube:
Weight Rating:

FABRIC		CODES
FADRIC	PRICE	CODES

1	\$272	L	\$302

DIMENSIONS Depth: **29**½ Width: 27 491/8 Height: Seat Depth: 20 Seat Width: 19 (Function Key on pages 18-19) Back Width: 16½ Back Height: 20

Seat to Floor Height:
Usable Seat Depth:
Ship Weight:
Cube:
Weight Rating:

FABRIC	PRICE	CODES

1	\$384	L	\$414
---	-------	---	-------

H5795	HEIGHT-ADJUSTABLE ARMS	DIMENSIONS		LIST PRICE
R.S.	Non-upholstered Functions: Q (Function Key on pages 18-19)	Adjustable Arms Width: Height from Seat: Ship Weight: Cube:	17¾ 7⅔-10⅔ 5 © 0.6	\$74

HON Recommendation: H5703.GA10.T with H5795 Arm Pack - List Price \$346

Select Model Number	Select Fabric	Select Frame
	SB11Black LeatherGA10BlackGA42CrimsonGA90Navy	T Black
H 5 7 0 3.	G A 1 0.	Т





1 \$324

FABRIC PRICE CODES

L \$354

L \$394

H5711

EZ

TASK CHAIR DIMENSIONS Mesh Back Depth: 253/4 Seat to Floor Height: 18¹/4-22³/8 Pneumatic Width: 26 Usable Seat Depth: 18 Swivel 29 **G** Height: 383/4 Ship Weight: Tilt Seat Depth: 18³/4 Cube: 4.8 Tilt Tension 1.5 Seat Width: 191⁄4 COM: Tilt Lock Back Width: 18 Weight Rating: 250 lbs. Functions: A, E, F, K, L Back Height: 18³/₄

(Function Key on pages 18-19)

H5713



H5715



TASK CHAIR DIMENSIONS FABRIC PRICE CODES Mesh Back Depth: 253/4 Seat to Floor Height: 173/4-217/8 \$364 1 Pneumatic Width: 26 Usable Seat Depth: 171/8 Swivel 32 **G** Height: 38½ Ship Weight: Synchro-tilt Seat Depth: 183/4 Cube: 4.8 Tilt Tension 191⁄4 COM: 1.5 Seat Width: Tilt Lock Back Width: Weight Rating: 250 lbs. 18 Functions: A, E, J, K, L Back Height: 18³/₄ (Function Key on pages 18-19)

5	TASK STOOL	DIMENSION	IS			FA	BRIC PRI	CE CO	DES
	Mesh Back Pneumatic Swivel	Depth: Width: Height:	28 26 49 ⁷ ⁄8	Seat to Floor Height: Usable Seat Depth: Ship Weight:	22 ⁷ /8-32 ³ /8 18 36 S	1	\$478	L	\$508
>	Adjustable Footring Functions: A, E	Seat Depth: Seat Width:	20 19	Cube: COM:	5.6 1.5				
	(Function Key on pages 18-19)	Back Width: Back Height:	18 18 ¹ ⁄2	Weight Rating:	250 lbs.				
9		Dack Height.	1072						

H5795	HEIGHT-ADJUSTABLE ARMS	DIMENSIONS		LIST PRICE
$\sim \mathbb{P}$	Non-upholstered	Adjustable Arms Width: Height from Seat:	17³⁄8 75%-105⁄8	\$74
Joseph	Functions: Q (Function Key on pages 18-19)	Ship Weight: Cube:	5 9 0.6	

HON Recommendation: H5713.GA10.T with H5795 Arm Pack - List Price \$438

Select Model Number	Select Fabric	Select Frame
	SB11Black LeatherGA10BlackGA42CrimsonGA90Navy	T Black
H 5 7 1 3.	GA10.	Т

VOLT[®] 5720/5730 Series Options

MODEL OPTIONS

H5721





H5723

Task Chair Pneumatic, Swivel, Tilt, Tilt Tension, Tilt Lock

Task Chair Pneumatic, Swivel, Synchro-tilt,

Tilt Tension, Tilt Lock



Task Stool Pneumatic, Swivel, Adjustable Footring





Task Chair (Mesh Back) Pneumatic, Swivel, Synchro-tilt, Tilt Tension, Tilt Lock



Task Stool (Mesh Back)

Pneumatic, Swivel, Adjustable Footring

FRAME	CODE	DESCRIPTION	PRICE
	т	Black	+ \$0

Task Chair (Mesh Back) Pneumatic, Swivel, Tilt, Tilt Tension, Tilt Lock

CASTERS	CODE	DESCRIPTION	PRICE
OB	н	Hard Caster	+\$0
OB)	S	Soft Caster	+ \$30

VOLT[®] 5720/5730 Series Fabric Options

HON BRANDED FABRICS

GRADE 1	GRADE 2	GRADE 3
Attire	Appoint Seating	In Season
Centurion	Clyde	Purl
Compass	Dotty	Silvertex™ Vinyl
Contourette Polyurethane	Rush	
Dapper	Seed	
Hamilton	Spin Seating	
Inertia	Whisper Vinyl	
Optic		

For a complete list of fabrics, including partnership fabrics, go to hon.com/fabricsandfinishes.

Reference Fabric Color Combinations on pages 20-24 for color codes and legend on page 21 for lead times. For additional HON to Supply COM fabric grade pricing, go to **honready.hon.com** and click on the HON to Supply COM link.

Ø For Fire Code model, availability and ordering method, refer to pages 28-31. Available on select models, contact HON Customer Support for availability.

VOLT[®] 5720 Series

ABI

H5721



H5723





TASK CHAIR

TASK STOOL

Adjustable Footring

Functions: A, E

(Function Key on pages 18-19)

Pneumatic

Swivel

TASK CHAIR

Pneumatic

Tilt Tension

Functions: A, E, F, K, L (Function Key on pages 18-19)

Tilt Lock

Swivel

Tilt

DIMENSIONS

DIMENSIONS

253/4

25³/4

40

18³/4

181/2

171⁄4

18³⁄4

Depth:

Width:

Height:

Seat Depth:

Seat Width:

Back Width:

Back Height:

Pneumatic	De
Swivel	W
Synchro-tilt	He
Tilt Tension	Se
Tilt Lock	Se
Functions: A, E, J, K, L 🔘	Ba
(Function Key on pages 18-19)	Ba

	Depth:	253/4
	Width:	253/4
	Height:	40
	Seat Depth:	18 ³ /4
_	Seat Width:	18½
J, K, L 🔿	Back Width:	171⁄4
nages 18-19)	Back Height [,]	18 ³ /4

DIMENSIONS

Depth:

Width:

Height:

Seat Depth:

Seat Width:

Back Width:

Back Height: 18³/₄

Seat to Floor Height:

Usable Seat Depth:

Ship Weight:

Weight Rating:

Cube:

171/4-221/4 183/4 36 **G** 11.3 250 lbs.

1	\$307	8	\$445
2	\$331	9	\$463
3	\$355	10	\$481
4	\$373	11	\$499
5	\$391	12	\$517
6	\$409	L	—
7	\$427		

FABRIC PRICE CODES

8

9

10 \$621

11 \$639

12 \$657

L _

\$585

\$603

\$447

\$471

\$495

\$513

\$531

\$549

\$567

1

2

3

4

5

6

7

FABRIC PRICE CODES

DIMENSION	DIMENSIONS					FABRIC PRICE CODES			
Depth: Width: Height: Seat Depth: Seat Width: Back Width: Back Height:	$\begin{array}{c} 25^{3}\!\!/_{4} \\ 25^{3}\!\!/_{4} \\ 40 \\ 18^{3}\!\!/_{4} \\ 18^{1}\!\!/_{2} \\ 17^{1}\!\!/_{4} \\ 18^{3}\!\!/_{4} \end{array}$	Seat to Floor Height: Usable Seat Depth: Ship Weight: Cube: Weight Rating:	17¼-22¼ 18¾ 38 © 11.3 250 lbs.	1 2 3 4 5 6 7	\$343 \$367 \$391 \$409 \$427 \$445 \$463	8 9 10 11 12 L	\$481 \$499 \$517 \$535 \$553 —		

227/8-323/8

183/4

39 **G**

250 lbs.

11.3

H5725



H5795 **HEIGHT-ADJUSTABLE** DIMENSIONS LIST PRICE ARMS Adjustable Arms Width: 173/8 \$74 Non-upholstered 75/8-105/8 Height from Seat: Ship Weight: 5 **G** Functions: Q 0.6 Cube: (Function Key on pages 18-19) **OPEN MARKET**

29½

491/8

27

20

19

171/4

HON Recommendation: H5723.H.CU__.T with H5795 Arm Pack - List Price \$417

Select Model Number	Select Caster	Select Fabric	Select Frame
	H Hard Caster S Soft Caster (+ \$30)	See page 303	T Black
H 5 7 2 3 .	н.	CU10.	Т



VOLT[®] 5730 Series

8 \$469

12 \$505

9

10 \$487

11

L _

\$478

\$496

H5731

EZ

TASK CHAIR DIMENSIONS **FABRIC PRICE CODES** Mesh Back Depth: 253/4 Seat to Floor Height: 181/4-223/8 1 \$400 Pneumatic Width: 26 Usable Seat Depth: 18 2 \$412 Swivel Height: 383/4 Ship Weight: 29 **G** 3 \$424 Tilt Seat Depth: 18³/4 Cube: 4.8 \$433 4 Tilt Tension 191⁄4 1.5 Seat Width: COM: 5 \$442 Tilt Lock Back Width: 18 Weight Rating: 250 lbs. 6 \$451 Functions: A, E, F, K, L Back Height: 18³/₄ 7 \$460 (Function Key on pages 18-19)

H5733



H5735

	>
) D
EZ ?	

TASK CHAIR	DIMENSION	IS			FA	BRIC PRI	CE CO	DES
Mesh Back	Depth:	25¾	Seat to Floor Height:	173/4-217/8	1	\$437	8	\$506
Pneumatic	Width:	26	Usable Seat Depth:	171/8	2	\$449	9	\$515
Swivel	Height:	381/2	Ship Weight:	32 S	3	\$461	10	\$524
Synchro-tilt	Seat Depth:	18 ³ /4	Cube:	4.8	4	\$470	11	\$533
Tilt Tension	Seat Width:	19¼	COM:	1.5	5	\$479	12	\$542
Tilt Lock	Back Width:	18	Weight Rating:	250 lbs.	6	\$488	L	_
Functions: A, E, J, K, L	Back Height:	18 ³ /4			7	\$497		
(Function Key on pages 18-19)								

TASK STOOL	DIMENSION	IS			FA	BRIC PRI	CE CO	DES
Mesh Back Pneumatic	Depth: Width:	28 26	Seat to Floor Height: Usable Seat Depth:	22 ⁷ /8-32 ³ /8	1	\$544	8	\$613 ¢622
Swivel	Height:	26 49 ⁷ ⁄8	Ship Weight:	18 36 S	2 3	\$556 \$568	9 10	\$622 \$631
Adjustable Footring	Seat Depth:	20	Cube:	5.6	4	\$577	11	\$640
Functions: A, E	Seat Width:	19	COM:	1.5	5	\$586	12	\$649
(Function Key on pages 18-19)	Back Width: Back Height:	18 18½	Weight Rating:	250 lbs.	6 7	\$595 \$604	L	-

H5795	HEIGHT-ADJUSTABLE ARMS	DIMENSIONS		LIST PRICE
$\sim \mathbb{P}$	Non-upholstered	Adjustable Arms Width: Height from Seat:	17 ³ /8 7 ⁵ /8-10 ⁵ /8	\$74
JOG .	Functions: Q (Function Key on pages 18-19)	Ship Weight: Cube:	5 9 0.6	

HON Recommendation: H5733.H.CU__.T with H5795 Arm Pack - List Price \$511

Select Model Number	Select Caster	Select Fabric	Select Frame
	H Hard Caster S Soft Caster (+ \$30)	See page 303	T Black
H 5 7 3 3.	н.	C U 1 0.	т



\$633

PRICE CODE

Leather

HVL701



SIN 711-18

DIMENSIONS

Pneumatic	Depth:	28	Arm Width:	19 ¹ / ₂
Swivel	Width:	27 ¹ / ₂	Seat to Floor Height:	18 ¹ /2-21 ¹ /4
Knee Tilt	Height:	445/8	Usable Seat Depth:	19 ¹ /4
Tilt Tension	Seat Depth:	203/4	Ship Weight:	53 S
Infinite Tilt Lock	Seat Width:	22	Cube:	5.8
Adjustable Lumbar	Back Width:	23	Weight Rating:	250 lbs.
Height-adjustable Arms	Back Height:	233/4		
	0			

Functions: A, E, H, K, L, Q, W

(Function Key on pages 18-19)

HIGH-BACK

NOTES: Comfortable and breathable mesh back. Sturdy textured black frame. HVL701 has a Black leather upholstered seat with side mesh panels. Adjustable lumbar support. HON 5-Year Limited Warranty.

HON Recommendation: HVL701.SB11 - List Price \$633

HVL702	HIGH-BACK	DIMENSIO	IS			PRICE CODE	
	Pneumatic Swivel Synchro-tilt Tilt Tension Tilt Lock Height-adjustable Arms Functions: A, E, J, K, L, Q (Function Key on pages 18-19)	Depth: Width: Height: Seat Depth: Seat Width: Back Width: Back Height:	26½ 26½ 40½ 19¾ 21 19½ 24	Arm Width: Seat to Floor Height: Usable Seat Depth: Ship Weight: Cube: Weight Rating:	19½ 18½-23½ 19¾ 40 © 5.0 250 lbs.	Sandwich Mesh	\$513
OPEN MARKET	NOTES: Black Sandwich Mesh s HON Recommendation:						

HVL705



EXECUTIVE BIG AND TALL DIMENSIONS

EXECUTIVE BIG AND TALL	DIMENSION	IS			PRICE CODE	
Pneumatic Knee Tilt Tilt Tension Tilt Lock Height and Width Adjustable Arms Integrated Lumbar Support	Depth: Width: Height: Seat Depth: Seat Width: Back Width:	25 ⁵ /8 30 ¹ /4 42 ⁷ /8 18 ³ /4 21 ⁵ /8 22 ³ /4	Back Height: Seat to Floor Height: Usable Seat Depth: Ship Weight: Cube: Weight Rating:	28 19¼-22¼ 18¾ 59 © 6.1 450 lbs.	Mesh	\$756

Functions: A, E, H, K, L, S (Function Key on pages 18-19)

NOTES: Large scale model HVL705 will support up to 450 lbs with normal use. Available in Black Mesh fabric VM10. HON 5-Year Limited Warranty.

HON Recommendation: HVL705.VM10 - List Price \$756

HVL712 MID-BACK DIMENSIONS **PRICE CODE** Pneumatic Depth: 28½ Arm Width: 181/8 Sandwich Mesh \$435 Swivel Width: **29**¹/₂ Seat to Floor Height: 18-22¹/₄ Synchro-tilt Height: 413/4 Usable Seat Depth: 18 Tilt Tension Seat Depth: 181/2 39 **G** Ship Weight: Tilt Lock Seat Width: 54 193/4 Cube: Height-adjustable Arms Back Width: 201/2 Weight Rating: 250 lbs. Back Height: 20³/₄ Functions: A, E, J, K, L, Q (Function Key on pages 18-19) SIN 711-18 NOTES: Black Sandwich Mesh seat and mesh back. HON 5-Year Limited Warranty.

HON Recommendation: HVL712.MM10 - List Price \$435

Select Model Number	Select Fabric
	 SB11 Black SofThread™ Leather Specify for model HVL701 only M10 Black Sandwich Mesh Fabric Specify for models HVL702 and HVL712 only V10 Black Mesh Fabric Specify for model HVL705 only
HVL701.	S B 1 1

2400 SERIES



2400 SERIES

Comfort that lasts all day. A sturdy foundation that lasts for years. 2400 Series guest seating combines both to provide an attractive solution for any welcoming or waiting area. The contoured back cushion is designed to offer additional lumbar support and targeted comfort. The solid hardwood frame is available in a variety of rich woodgrain finishes, and the fixed arms provide valuable upper body support. For any number of applications or spaces, your magic number is 2400.



FEATURES

- Contoured back design enhances lumbar support.
- Fully-upholstered outer back.
- Solid hardwood frame is available in one of eight attractive finishes.
- Thick seat and back cushioning deliver exceptional comfort.
- Fixed arms increase upper body support.
- Available in hundreds of quality HON fabrics.
- Warranted for users up to 250 lbs.

2400 SERIES Options

MODEL OPTIONS

H2403



Guest Chair Sled Base, Wood Arms

AVAILABLE FINISHES

2400 Series Seating is available in 7 wood finishes.

WOOD FINISHES
Bourbon Cherry (H)
Cognac (COGN)
Harvest (C)
Mahogany (N)
Mocha (MOCH)
Pinnacle (PINC)
Shaker Cherry (F)

HON BRANDED FABRICS

GRADE 1	GRADE 2	GRADE 3	GRADE L
Attire	Appoint Seating	In Season	Denver Leather
Centurion	Clyde	Purl	
Compass	Dotty	Silvertex [™] Vinyl	
Contourette Polyurethane	Rush		
Dapper	Seed		
Hamilton	Spin Seating		
Inertia	Whisper Vinyl		
Optic			

For a complete list of fabrics, including partnership fabrics, go to hon.com/fabricsandfinishes.

Reference Fabric Color Combinations on pages 20-24 for color codes and legend on page 21 for lead times. COM yardage shown is for Pattern Cut only. Contact Customer Service for Railroaded yardage requirements. For additional HON to Supply COM fabric grade pricing, go to **honready.hon.com** and click on the HON to Supply COM link.

Sor Fire Code model, availability and ordering method, refer to pages 28-31. Available on select models, contact HON Customer Support for availability.



2400 SERIES

H2403

GUEST CHAIR

Sled Base Wood Arms

DIMENSIONS

FABRIC PRICE CODES

HON Recommendation: H2403.MOCH.CU__ - List Price \$572

HOW TO SPECIFY

Select **Model Number**

H 2 4 0 3.

Select Finish See page 308

м

OCH.

Select Fabric
See page 308



6540 SERIES



6540 SERIES

18th century style meets 21st century engineering in the 6540 Series. Classic details create a dignified aesthetic, while modern control mechanisms deliver advanced support and comfort. The highback executive chair and matching guest chair also feature a crested-back design, scalloped seat front with buttons on the seat back, brass nailhead trim and scrolled wood accents. Go back in time, without sacrificing the comforts of today.





FEATURES

- Executive chair features mid-range knee-tilt mechanism to allow for a natural, comfortable recline.
- Fully-upholstered outer back.
- Crested-back design features scalloped seat front, buttons on the seat back, brass nailhead trim and scrolled wood accents.
- Contoured back design enhances lumbar support.
- Coordinating guest chair also available.
- Brass, dual-wheeled, hooded casters roll effortlessly and quietly.
- Solid hardwood in one of eight attractive finishes.
- Warranted for users up to 275 lbs.

6540 SERIES Options

MODEL OPTIONS





Guest Chair

H6545

Executive High-Back

Pneumatic, Swivel, Mid-range Knee Tilt, Tilt Tension, Tilt Lock, Upholstered Arms

HON BRANDED FABRICS

GRADE 1

Centurion Contourette Polyurethane Hamilton GRADE 2 Appoint Seating Dotty Rush Whisper Vinyl **GRADE 3** Silvertex[™] Vinyl

Leg Base, Upholstered Arms

GRADE L Denver Leather

AVAILABLE FINISHES

6540 Series Seating is available in 7 wood finishes.

WOOD FINISHES
Bourbon Cherry (H)
Cognac (COGN)
Harvest (C)
Mahogany (N)
Mocha (MOCH)
Pinnacle (PINC)
Shaker Cherry (F)

For a complete list of fabrics, including partnership fabrics, go to hon.com/fabricsandfinishes.

Reference Fabric Color Combinations on pages 20-24 for color codes and legend on page 21 for lead times. COM yardage shown is for Pattern Cut only. Contact Customer Service for Railroaded yardage requirements. For additional HON to Supply COM fabric grade pricing, go to **honready.hon.com** and click on the HON to Supply COM link.

Ø For Fire Code model, availability and ordering method, refer to pages 28-31. Available on select models, contact HON Customer Support for availability.

GSA SIN 711-18

6540 SERIES

	Į.) ABI
Legend	on r	age 17

FABRIC PRICE CODES

H6541

EXECUTIVE HIGH-BACK

DIMENSIONS

Pneumatic Swivel Mid-range Knee Tilt Tilt Tension Tilt Lock Upholstered Arms Functions: A, E, G, K, L (<i>Function Key on pages 18-19</i>)	Depth: Width: Height: Seat Depth: Seat Width: Back Width: Back Height:	29½ 25¾ 44¾ 19¾ 21½ 21 25½	Arm Width: Seat to Floor Height: Usable Seat Depth: Ship Weight: Cube: COM: Weight Rating:	19 167⁄8-227∕8 19 68 23.7 2.5 250 lbs.	1 2 3 4 5 6 7	\$1082 \$1142 \$1202 \$1247 \$1292 \$1337 \$1382	8 9 10 11 12 L	\$1427 \$1472 \$1517 \$1562 \$1607 \$1582
--	--	--	--	--	---------------------------------	--	-------------------------------	--

H6545

GUEST CHAIR	DIMENSION	FA	FABRIC PRICE CODES					
Leg Base Upholstered Arms	Depth: Width: Height: Seat Depth: Seat Width:	27½ 25 35¾ 18½ 20	Arm Width: Seat to Floor Height: Usable Seat Depth: Ship Weight: Cube:	18½ 19 18½ 40 17.3	1 2 3 4 5	\$826 \$886 \$946 \$991 \$1036	8 9 10 11 12	\$1171 \$1216 \$1261 \$1306 \$1351
	Back Width: Back Height:	22½ 16¾	COM: Weight Rating:	2.5 250 lbs.	6 7	\$1081 \$1126	L	\$1326

HON Recommendation: H6541.MOCH.CU__ - List Price \$1082

Select Model Number	Select Finish	Select Fabric
	See page 311	See page 311
H 6 5 4 1.	MOCH.	C U 1 0

6550 SERIES



6550 SERIES

Classic styling. Contemporary comfort. 6550 Series guest chairs bring the best of both to your visitors and coworkers. Whether on casters or glides, these guest chairs feature select hardwood in one of eight attractive finishes and a full upholstered back. The optional nail trim is hand-applied for an old-world look and feel. Bring a little 18th century style into your 21st century meeting and welcoming spaces with the 6550 Series.





FEATURES

- Optional hand-applied nail trim.
- All exposed wood is select hardwood.
- Solid hardwood in one of eight attractive finishes.
- Fully-upholstered outer back.
- Brass, dual-wheel, hooded casters roll effortlessly and silently.
- Warranted for users up to 250 lbs.

6550 SERIES Options

MODEL OPTIONS





Guest Chair Open-back, Leg Base, Upholstered Arms

Guest Chair Open-back, Leg Base with Casters, Upholstered Arms

NAIL TRIM	CODE	DESCRIPTION	PRICE	AVAILABLE FINISHES
ΠA	Ν	Standard Nail Trim (includes around arm	+\$0	6550 Series Seating is available in 7 wood finishes.
		facings and sides of back)		WOOD FINISHES
				Bourbon Cherry (H)
$\overline{11}$	В	Additional Nail Trim on	+ \$25	Cognac (COGN)
		Seat		Harvest (C)
\mathbb{P}				Mahogany (N)
				Mocha (MOCH)
				Pinnacle (PINC)
				Shaker Cherry (F)

HON BRANDED FABRICS

GRADE1	GRADE 2	GRADE 3
Centurion	Appoint Seating	Silvertex™ Vinyl
Contourette Polyurethane	Dotty	
Hamilton	Rush	
	Whisper Vinyl	

For a complete list of fabrics, including partnership fabrics, go to hon.com/fabricsandfinishes.

Reference Fabric Color Combinations on pages 20-24 for color codes and legend on page 21 for lead times. For additional HON to Supply COM fabric grade pricing, go to **honready.hon.com** and click on the HON to Supply COM link.

For Fire Code model, availability and ordering method, refer to pages 28-31. Available on select models, contact HON Customer Support for availability.





6550 SERIES

H6551	GUEST CHAIR	DIMENSION	IS			FA	BRIC PRI	CE CO	DES
	Open-back	Depth:	25	Arm Width:	181/8	1	\$609	8	\$885
	Leg Base	Width:	24	Seat to Floor Height:	19 ¹ /8	2	\$657	9	\$921
	Upholstered Arms	Height:	30½	Usable Seat Depth:	201/4	3	\$705	10	\$957
		Seat Depth:	201/4	Ship Weight:	33	4	\$741	11	\$993
		Seat Width:	191/2	Cube:	18.5	5	\$777	12	\$1029
		Back Width:	201/8	COM:	2.0	6	\$813	L	_
U ·		Back Height:	121/8	Weight Rating:	250 lbs.	7	\$849		
H6552	GUEST CHAIR	DIMENSION	JC				BRIC PRI		DES
		DIFIENSION	13			FA	DRIC PRI	LECO	DES
	Open-back	Depth:	25	Arm Width:	18 ¹ /8	ГА 1	\$658	8	\$934
				Arm Width: Seat to Floor Height:	18½ 19½	ГА 1 2			
	Open-back	Depth:	25			1	\$658	8	\$934
	Open-back Leg Base with Casters	Depth: Width:	25 24	Seat to Floor Height:	191/8	1 2	\$658 \$706	8 9	\$934 \$970
	Open-back Leg Base with Casters	Depth: Width: Height:	25 24 30 ¹ ⁄ ₂	Seat to Floor Height: Usable Seat Depth:	19½ 20¼	1 2 3	\$658 \$706 \$754	8 9 10	\$934 \$970 \$1006
	Open-back Leg Base with Casters	Depth: Width: Height: Seat Depth:	25 24 30½ 20	Seat to Floor Height: Usable Seat Depth: Ship Weight:	19 ¹ / ₈ 20 ¹ / ₄ 33	1 2 3 4	\$658 \$706 \$754 \$790	8 9 10 11	\$934 \$970 \$1006 \$1042
	Open-back Leg Base with Casters	Depth: Width: Height:	25 24 30 ¹ ⁄ ₂	Seat to Floor Height: Usable Seat Depth:	19½ 20¼	1 2 3	\$658 \$706 \$754	1	8 9 10

HON Recommendation: H6552.B.MOCH.CU__ - List Price \$683

Select Model Number	Select Nail Trim	Select Finish	Select Fabric
	 B Additional Seat Nail Trim (+ \$25) N Standard Nail Trim 	See page 314	See page 314
H 6 5 5 2 .	в.	мосн.	C U 1 0

7800 SERIES



7800 SERIES

Throw a curve at your task seating with the 7800 Series. The deeply contoured seat foam delivers ergonomic support, and the curvilinear back has integrated lumbar support for lower back. The all-adjustable arms can be moved to support a variety of positions. For anyone sitting for long periods of time, the 7800 Series has got their back.





FEATURES

- Deeply contoured foam on seat and back supports the body.
- Height- and width-adjustable arms provide a custom fit.
- Integrated lumbar support delivers long-lasting comfort.
- Model H7808 features an advanced asynchronous control that mimics the body's natural movements.
- One-touch seat height adjustment easily moves the seat up and down.
- Tilt tension controls the rate and ease of recline.
- Tilt lock allows the user to lock out the tilt function.
- 360-degree swivel provides freedom of movement in any direction.
- Control options encourage good posture.
- Fully-upholstered outer back.
- High-back models feature an integral headrest and shoulder height recess to cradle the upper spine.
- Warranted for users up to 275 lbs.

7800 SERIES Options

MODEL OPTIONS







(High-back)

Adjustable Arms

High-Performance Task Chair

Pneumatic, Back Height, Seat

Glide Mechanism, Swivel, Tilt,

Tilt Tension, Asynchronous

Control, Height and Width

Task Chair (High-back)

Pneumatic, Back Height, Swivel, Tilt, Tilt Tension, Tilt Lock, Posture Mechanism, Height and Width Adjustable Arms

H7823



Task Chair (Mid-back)

Pneumatic, Back Height, Swivel, Tilt, Tilt Tension, Tilt Lock, Posture Mechanism, Height and Width Adjustable Arms

Т

H7828



High-Performance Task Chair (Mid-back)

Pneumatic, Back Height, Seat Glide Asynchronous Control, Height and

+ \$0

CASTERS/ GLIDE	CODE	DESCRIPTION	PRICE
() Ĵ	н	Hard Caster	+\$0
() J	S	Soft Caster	+ \$30
8	G	Bell Glide	+ \$25
Å	*G availa	ble for models H7823 and H7828	3 only

Mechanism, Swivel, Tilt, Tilt Tension, Width Adjustable Arms FRAME CODE DESCRIPTION PRICE

Black

7/2018 List Pricer HON. SEATING 317

7800 SERIES Fabric Options

HON BRANDED FABRICS

GRADE 1	GRADE 2	GRADE 3
Attire	Appoint Seating	Purl
Centurion	Clyde	Silvertex [™] Vinyl
Compass	Dotty	
Contourette Polyurethane	Rush	
Dapper	Seed	
Hamilton	Spin Seating	
Inertia	Whisper Vinyl	
Optic		

For a complete list of fabrics, including partnership fabrics, go to hon.com/fabricsandfinishes.

Reference Fabric Color Combinations on pages 20-24 for color codes and legend on page 21 for lead times. COM yardage shown is for Pattern Cut only. Contact Customer Service for Railroaded yardage requirements. For additional HON to Supply COM fabric grade pricing, go to **honready.hon.com** and click on the HON to Supply COM link.

For Fire Code model, availability and ordering method, refer to pages 28-31. Available on select models, contact HON Customer Support for availability.



7800 SERIES

\$1046 \$1082 \$1118 \$1154 \$1190 -

H7803

\bigcap
I.I.

TASK CHAIR	DIMENSION	IS			FA	BRIC PRI	CE CO	DES
High-back Pneumatic Back Height Swivel Tilt Tilt Tension Tilt Lock Posture Mechanism	Depth: Width: Height: Seat Depth: Seat Width: Back Width: Back Height:	39 30½ 46½ 18 21½ 19¾ 25¾	Arm Width: Seat to Floor Height: Usable Seat Depth: Ship Weight: Cube: COM: Weight Rating:	185%-215% 163%-203% 18 62 18.4 2.0 250 lbs.	1 2 3 4 5 6 7	\$770 \$818 \$866 \$902 \$938 \$974 \$1010	8 9 10 11 12 L	\$104 \$108 \$1118 \$1154 \$1190 —
Height and Width Adjustable Arms								

H7808



OPEN MARKET

HIGH-PERFORMANCE	DIMENSION	IS			FA	BRIC PRI	CE CO	DES
TASK CHAIR High-back Pneumatic Back Height Seat Glide Mechanism Swivel Tilt Tilt Tension Asynchronous Control Height and Width Adjustable Arms	Depth: Width: Height: Seat Depth: Seat Width: Back Width: Back Height:	37 30½ 49 18 21½ 19¾ 24¾	Arm Width: Seat to Floor Height: Usable Seat Depth: Ship Weight: Cube: COM: Weight Rating:	185%-215% 18¼-21¾ 17½-19¾ 70 18.4 2.0 250 lbs.	1 2 3 4 5 6 7	\$1004 \$1052 \$1100 \$1136 \$1172 \$1208 \$1244	8 9 10 11 12 L	\$1280 \$1316 \$1352 \$1388 \$1424 —

(Function Key on pages 18-19)

H7895	ADJUSTABLE ARMS	DIMENSIONS		LIST PRICE
	Height and Width Functions: S (Function Key on pages 18-19)	Adjustable Arms Width: Height from Seat: Ship Weight: Cube:	18 ¹ ⁄₂-221⁄₄ 8-11 ³ ∕₅ 9 ⑤ 0.7	\$121

NOTES: Must be ordered with a configurable end product. If ordered separately, not on GSA Contract.

HON Recommendation: H7803.H.CU__.T - List Price \$770

Select Model Number	Select Caster	Select Fabric	Select Frame
	H Hard Caster S Soft Caster (+ \$30)	See page 318	T Black
H 7 8 0 3 .	н.	CU10.	т

7800 Series

TASK CHAIR

Mid-back

Pneumatic

Swivel

Tilt

Back Height

Tilt Tension

Posture Mechanism

Height and Width Adjustable

Functions: A, B, E, F, K, L, M, S (Function Key on pages 18-19)

Tilt Lock

Arms

Icon Legend on page 17

Н	7	8	2	3

D

DIMENSIONS

Depth:	31 ¹ / ₂	Arm Width:	185/8-215/8	1	\$709
Width:	30 ¹ / ₂	Seat to Floor Height:	171/4-221/8	2	\$745
Height:	42	Usable Seat Depth:	18	3	\$781
Seat Depth:	18	Ship Weight:	55	4	\$808
Seat Width:	211/2	Cube:	16.1	5	\$835
Back Width:	193/4	COM:	1.5	6	\$862
Back Height:	231/4	Weight Rating:	250 lbs.	7	\$889

FABRIC PRICE CODES

1	\$709	8	\$916
2	\$745	9	\$943
3	\$781	10	\$970
4	\$808	11	\$997
5	\$835	12	\$1024
6	\$862	L	-
7	\$889		

H78

328	HIGH-PERFORMANCE	DIMENSIONS				FABRIC PRICE CODES			
	TASK CHAIR Mid-back Pneumatic Back Height Seat Glide Mechanism Swivel Tilt Tilt Tension Asynchronous Control Height and Width Adjustable Arms Functions: A, B, D, E, F, K, O, S (Function Key on pages 18-19)	Depth: Width: Height: Seat Depth: Seat Width: Back Width: Back Height:	35 30½ 42 18 21½ 19 ³ ⁄4 21‰-22½	Arm Width: Seat to Floor Height: Usable Seat Depth: Ship Weight: Cube: COM: Weight Rating:	185%-215% 18¼-21¾ 17½-19¾ 63 16.1 1.5 250 lbs.	1 2 3 4 5 6 7	\$948 \$984 \$1020 \$1047 \$1074 \$1101 \$1128	8 9 10 11 12 L	\$1155 \$1182 \$1209 \$1236 \$1263

HON Recommendation: H7823.H.CU__.T - List Price \$709

Select Model Number	Select Caster/Glide	Select Fabric	Select Frame
	H Hard CasterS Soft Caster (+ \$30)G Bell Glide (+ \$25)	See page 318	T Black
H 7 8 2 3.	н.	C U 1 0.	Т



EXECUTIVE CHAIRS

\$390

HVL105



HIGH-BACK	DIMENSIO	IS			PRICE CODE
Pneumatic Swivel Tilt Tilt Tension Tilt Lock Fixed Padded Arms	Depth: Width: Height: Seat Depth: Seat Width: Back Width:	27 ¹ / ₂ 25 45 ³ / ₄ 20 ¹ / ₄ 19 ¹ / ₂ 20 ¹ / ₂	Arm Width: Seat to Floor Height: Usable Seat Depth: Ship Weight: Cube: Weight Rating:	19 17½-20¼ 20¼ 46.0 ⑤ 6.6 250 lbs.	Leather
Functions: A, E, F, K, L (Function Key on pages 18-19)	Back Height:	283/4			

NOTES: Black SofThread[™] Leather. Polished base. Fixed, padded arms. HON 5-Year Limited Warranty.

HON Recommendation: HVL105.SB11 - List Price \$390

HVL131

GR D	
8	

HIGH-BACK	DIMENSIONS			PRICE CODE	
Pneumatic Swivel Tilt Tilt Tension Tilt Lock Fixed Padded Loop Arms Functions: A, E, F, K, L, T <i>(Function Key on pages 18-19)</i>	Depth:40Width:28½Height:45½Seat Depth:18¼Seat Width:20¾Back Width:20¾Back Height:26¾	Usable Seat Depth: Ship Weight: Cube: Weight Rating:	20½ 18½-22 18¼ 42 € 6.3 250 lbs.	Vinyl	\$332

NOTES: Black vinyl with contrasting top stitch. Black frame. Padded loop arms. HON 5-Year Limited Warranty. HON Recommendation: HVL131.EN11 - List Price \$332

HVL151



HIGH-BACK	DIMENSION	IS			PRICE CODE	
Pneumatic Swivel Tilt Tilt Tension Tilt Lock Fixed Padded Loop Arms	Depth: Width: Height: Seat Depth: Seat Width: Back Width:	37 ¹ / ₂ 27 45 ¹ / ₂ 18 ⁵ / ₈ 20 ¹ / ₂ 20 ¹ / ₂	Arm Width: Seat to Floor Height: Usable Seat Depth: Ship Weight: Cube: Weight Rating:	201½ 173⁄4-21½ 185∕8 38 © 5.1 250 lbs.	Leather	\$303
Functions: A, E, F, K, L, T (Function Key on pages 18-19)	Back Height:	271⁄4				

NOTES: Black SofThread™ Leather. Black frame. Padded loop arms. HON 5-Year Limited Warranty. HON Recommendation: HVL151.SB11 - List Price \$303

Select Model Number	Select Fabric		
	 SB11 Black SofThread™ Leather Specify for models HVL105 and HVL151 only EN11 Black Vinyl Specify for model HVL131 only 		
HVL105.	S B 1 1		

\$269

EXECUTIVE CHAIRS

EZ

PRICE CODE

Leather

HVL161



HIGH-BACK

DIMENSIONS

Pneumatic Swivel Tilt Tilt Tension Tilt Lock Fixed Padded Loop Arms Functions: A, E, F, K, L, T (<i>Function Key on pages 18-19</i>)	Depth: Width: Height: Seat Depth: Seat Width: Back Width: Back Height:	39¼ 25⅛ 45 18¾ 19 19 26¾	Arm Width: Seat to Floor Height: Usable Seat Depth: Ship Weight: Cube: Weight Rating:	19 18 ³ ⁄ ₄ -221⁄ ₈ 18 ³ ⁄ ₄ 35 9 4.8 250 lbs.
--	--	--	--	---

NOTES: Black SofThread™ Leather. Black frame. Padded loop arms. HON 5-Year Limited Warranty. HON Recommendation: HVL161.SB11 - List Price \$269

HVL171

MID-BACK	DIMENSION	IS			PRICE CODE	
Pneumatic Swivel Tilt Tilt Tension Tilt Lock Fixed Loop Arms Functions: A. E. F. K. L. T	Depth: Width: Height: Seat Depth: Seat Width: Back Width: Back Height:	341/2 253/8 383/4 173/4 193/8 183/4 213/4	Arm Width: Seat to Floor Height: Usable Seat Depth: Ship Weight: Cube: Weight Rating:	19¾ 16¾-20½ 17¾ 26 © 3.9 250 lbs.	Leather	\$218
(Function Key on pages 18-19)						

NOTES: Black SofThread[™] Leather. Black frame. Loop arms. HON 5-Year Limited Warranty. HON Recommendation: HVL171.SB11 - List Price \$218

HVL402



HIGH-BACK	DIMENSION	IS			PRICE CODE	
Pneumatic Swivel Tilt Tilt Tension Tilt Lock Fixed Padded Loop Arms Functions: A, E, F, K, L, T (Functions: (A, E, F, K, L, T	Depth: Width: Height: Seat Depth: Seat Width: Back Width: Back Height:	28 26 45 ¹ ⁄ ₂ 17 ¹ ⁄ ₂ 19 ¹ ⁄ ₂ 19 24 ¹ ⁄ ₂	Arm Width: Seat to Floor Height: Usable Seat Depth: Ship Weight: Cube: Weight Rating:	19½ 16½-20½ 17½ 44 S 6.1 250 lbs.	Vinyl	\$334

(Function Key on pages 18-19)

NOTES: Available in Black and Brown vinyl with contrasting top stitch. EN11 features silver frame. EN45 features black frame. Padded loop arms. HON 5-Year Limited Warranty.

HON Recommendation: HVL402.EN11 - List Price \$334

Select Model Number	Sele Fabr	
	SB11 EN11 EN45	Black SofThread™ Leather Specify for models HVL161 and HVL171 Black Vinyl Specify for model HVL402 only Brown Vinyl Specify for model HVL402 only
HVL161.	SB	1 1



EXECUTIVE CHAIRS

\$219

\$249

HVL601

A.	

HIGH-BACK DIMENSIONS PRICE CODE Pneumatic Depth: 27 Arm Width: 20½ Fabric Swivel 16³/4-20¹/2 Width: 26½ Seat to Floor Height: Leather Tilt Height: 44 Usable Seat Depth: 17 Tilt Tension Ship Weight: 38 **G** Seat Depth: 17 Tilt Lock Seat Width: 201/2 Cube: 4.1 Loop Arms Back Width: 201/2 Weight Rating: 250 lbs. Functions: A, E, F, K, L, T Back Height: 261/2 (Function Key on pages 18-19)

NOTES: Tailored stitching detail in Black SofThread[™] Leather or Black, Charcoal, Burgundy or Navy fabric. Fixed loop arms. Black frame. **HON 5-Year Limited Warranty.**

HON Recommendation: HVL601.SB11 - List Price \$249

HOW TO SPECIFY

Select Model Number

HVL601

Select Fabric

S B 1 1

SB11Black SofThread™ LeatherVA10Black FabricVA19Charcoal FabricVA62Burgundy FabricVA90Navy Fabric

SEATING 7/2018 List Pricer HOD 323

GUEST CHAIRS

EXPENSION OF THE PROPERTY OF T

HVL443

GUEST CHAIR	DIMENSION	IS			PRICE CODE	
Sled Base Padded Arms	Depth:	25½	Arm Width:	20	Fabric	\$270
Padded Arms	Width:	231/4	Seat to Floor Height:	181/2		
	Height:	3 4½	Usable Seat Depth:	18		
	Seat Depth:	18½	Ship Weight:	35 G		
	Seat Width:	201/2	Cube:	4.1		
	Back Width:	20	Weight Rating:	250 lbs.		
	Back Height:	16				

NOTES: Coordinates in any office environment or reception area. Sturdy, welded metal sled base frame. Sleek fabric covered back and seat cushions. Fabric covered outer back. Padded arm rests. Built-in lumbar support. **HON 5-Year Limited Warranty.**

HON Recommendation: HVL443.VC10 - List Price \$270

HVL653	GUEST CHAIR	DIMENSIONS			PRICE CODE	
	Sled Base Padded Arms	Depth:23Width:22½Height:32Seat Depth:17Seat Width:20½Back Width:18½Back Height:12	Usable Seat Depth: Ship Weight: 4 Cube:	17∛4 175⁄8 16³⁄4 28 € 3.1 250 lbs.	Leather	\$192

NOTES: Black SofThread[™] Leather with tailored stitching detail. Frame features steel tubular construction. Black frame. HON Recommendation: HVL653.SB11 - List Price \$192

Select Model Number	Select Fabric
	VC10 Black Fabric Available on HVL443 only SB1 Black SofThread™ Leather Available on HVL653 only
HVL443.	V C 1 0



MESH CHAIRS

\$249

\$253

HVL521



MID-BACK	DIMENSION	PRICE CODE			
Pneumatic	Depth:	351/4	Arm Width:	181/2	Fabric
Swivel	Width:	261/4	Seat to Floor Height:	171/2-22	
Tilt	Height:	41	Usable Seat Depth:	173/4	
Tilt Tension	Seat Depth:	173/4	Ship Weight:	30 G	
Tilt Lock	Seat Width:	191/2	Cube:	4.1	
Arms	Back Width:	183⁄4	Weight Rating:	250 lbs.	
Functions: A, E, F, K, L (Function Key on pages 18-19)	Back Height:	211/2			

NOTES: Comfortable and breathable mesh back. Black fabric seat. Sturdy textured black frame. Fixed-height arms. HON 5-Year Limited Warranty.

HON Recommendation: HVL521.VA10 - List Price \$249

HVL525



HIGH-BACK	DIMENSIONS						
Pneumatic	Depth:	26	Arm Width:	201/8	Fabric		
Swivel	Width:	26	Seat to Floor Height:	16 ³ /4-21 ¹ /4			
Tilt	Height:	42 ³ /4	Usable Seat Depth:	19			
Tilt Tension	Seat Depth:	19	Ship Weight:	33 G			
Tilt Lock	Seat Width:	19 ³ /4	Cube:	3.8			
Fixed Loop Arms	Back Width:	19 ³ /4	Weight Rating:	250 lbs.			
Functions: A, E, F, K, L, T (Function Key on pages 18-19)	Back Height:	23					

HON Recommendation: HVL525.ES10 - List Price \$253

HVL551



MID-BACK	DIMENSION	NS			PRICE CODE	
Pneumatic Swivel Tilt Tilt Tension Tilt Lock Height-adjustable Arms	Depth: Width: Height: Seat Width: Back Width: Back Height:	29 26 39 ³ / ₄ 19 ³ / ₄ 19 ³ / ₄ 19 ⁷ / ₈	Arm Width: Seat to Floor Height: Usable Seat Depth: Ship Weight: Cube: Weight Rating:	19 18⅓-22¾ 17¼ 34 € 4.8 250 lbs.	Fabric	\$367
Functions: A, E, F, K, L, Q (Function Key on pages 18-19)						

NOTES: Comfortable and breathable mesh back. Black fabric seat. Sturdy black frame. Height-adjustable arms. HON 5-Year Limited Warranty.

HON Recommendation: HVL551.VB10 - List Price \$367

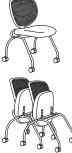
	lect odel N	umbo	er		Select Fabric				
					VB10	Black Fabric Specify for model HVL521 only Black Fabric Specify for model HVL551 only Black Fabric Specify for model HVL525 only			
Н	V L	5 2	1		VA	10			

NESTING CHAIRS

EZ

PRICE CODE

HVL302



MESH BACK Upholstered Seat

Casters

Armless

DIMENSIONS

Depth:	22	Back Height:	17
Width:	21 ¹ / ₂	Seat to Floor Height:	18
Height:	32 ¹ / ₂	Usable Seat Depth:	17
Seat Depth:	173/4	Ship Weight (armless):	43
Seat Width:	191/4	Cube (armless):	7.
Back Width:	183⁄4	Weight Rating:	25

17 18³/4 17³/4 13 **G** .2 250 lbs. Mesh Per Carton Single Unit





HVL303

NOTES: Comfortable and breathable mesh back. Black sandwich fabric seat. Black frame. Ships two per carton. HON 5-Year Limited Warranty.

🚯 Mesh Nesting Chairs are ordered and shipped two (2) chairs per carton. Pricing shown is per carton. Each set of two (one carton), must have the same fabric/frame color. Ordering 2 of any model will result in 2 cartons being shipped, giving you 4 chairs.

HON Recommendation: HVL302.MM10.T - List Price \$589

SANDWICH MESH BACK AND SEAT	DIMENSIO	NS			LIST PRICE
AND SEAT	Depth:	233/4	Back Height:	16	\$233
Upholstered Seat and Back	Width:	233/4	Seat to Floor Height:	191/4	
Casters	Height:	331/2	Usable Seat Depth:	181/2	
Arms	Seat Depth:	181/2	Ship Weight:	27 S	
	Seat Width:	191/2	Cube:	2.1	
	Back Width:	19½	Weight Rating:	250 lbs.	

NOTES: Seat and back upholstered in comfortable and breathable black sandwich mesh. Specify Black (T) or Silver (X) frame. Ships one per carton. HON 5-Year Limited Warranty.

HON Recommendation: HVL303.MM10.T - List Price \$233

Select Model Number	Select Fabric	Select Frame
	MM10 Black Sandwich Mesh Fabric (only)	 T Black X Silver Not specified for model HVL302
H V L 3 0 2.	M M 1 0.	Т



TASK CHAIRS

HVL220

5

TASK MID-BACK

Doumatic

DIMENSIONS

Seat Depth: 16³/₄ Seat Width: 20

Back Width: 201/4

Back Height: 22¹/₂

Depth:

Width:

Height:

PRICE CODE Fabric

Flieumatic
Swivel
Tilt
Tilt Tension
Tilt Lock
Height-adjustable A

el	
ension ock ht-adjustable Arm	s

Functions: A, E, F, K, L, Q

(Function Key on pages 18-19)

Arm Width: Seat to Floor Height: Usable Seat Depth: Ship Weight: Cube: Weight Rating:

173/4 17½-21¼ 163⁄4 35 **G** 3.7 250 lbs.

\$269

NOTES: Black fabric. Sturdy textured black frame. Height-adjustable arms. HON 5-Year Limited Warranty. HON Recommendation: HVL220.VA10 - List Price \$269

34½

41

26³/8

HOW TO SPECIFY

Select **Model Number**

H V L 2 2 0

Select Fabric VA10 Black Fabric

> Α 0

OPEN MARKET

WORKPLACE TOOLS Ergonomic Solutions

EZZ Icon Legend on page 17

HVL981	RECTANGLE WOBBLE	DIMENSIONS				LIST PRICE
	BOARD Anti-Fatigue Mat	Depth: Width: Height:	18 22 ¹ ⁄4 3	Ship Weight: Cube: Weight Rating:	10.0 ⑤ 0.9 250 lbs.	\$223
<i>S</i>	NOTES: HON 5-Year Limited W Available in Black (T) finish SPECIFYING EXAMPLE: HVL98					
HVL982	ROUND WOBBLE BOARD	DIMENSI	ONS			LIST PRICE
	Anti-Fatigue Mat	Depth: Width: Height:	18½ 18½ 2⅓	Ship Weight: Cube: Weight Rating:	5.8 9 0.6 250 lbs.	\$192
	NOTES: HON 5-Year Limited W Available in Black (T) finish SPECIFYING EXAMPLE: HVL98					
HBEAFM1	ANTI-FATIGUE MAT	DIMENSI	ONS			LIST PRICE
65000	Ergonomic	Depth: Width: Height:	25 29 ⁷ /8 2 ³ /4	Ship Weight: Cube:	7.0 1.4	\$178
	NOTES: HON 5-Year Limited W Available in Black ONLY. No SPECIFYING EXAMPLE: HBEAF					
HBAFM2036	ANTI-FATIGUE MAT	DIMENSIONS			LIST PRICE	
	Rectangle	Depth: Width: Height:	20 36 ³ ⁄4	Ship Weight: Cube:	5.4 0.4	\$81
	NOTES: HON 5-Year Limited W Available in Black ONLY. No SPECIFYING EXAMPLE: HBAFM	specification	needed.			
HVL991	FOOTREST DIMENSIONS				LIST PRICE	
	Anti-Slip Cover	Depth: Width: Height:	13¾ 16 5½	Ship Weight: Cube: Weight Rating:	7.0 S 0.9 250 lbs.	\$66
	NOTES: HON 5-Year Limited W Available in Black (T) finish SPECIFYING EXAMPLE: HVL99	ONLY.				

Select Model Number	Select Finish	
HVL981.	T Black	

WORKPLACE TOOLS Chair Mats

DESCRIPTION	MODEL	SHIP WEIGHT	CUBE	LIST PRICE				
Lipped Chair Mat with Studs 60''W x 46''D 48''W x 36''D	HCM4660LS HCM3648LS	13.9 8.8	1.0 0.6	\$118 \$71				
NOTES: Clear finish only. Available in 60"W x 46"D and 48"W x 36"D sizes. Features rectangle and lipped shapes. Available with studs for carpet and without studs for hard-surface floors. Ships rolled. HON 5-Year Limited Warranty. Clear finish only. No specification needed.								
Lipped Chair Mat without Studs 60''W x 46''D 48''W x 36''D	HCM4660LN HCM3648LN	13.2 8.3	0.5 0.3	\$118 \$71				
NOTES: Clear finish only. Available in 60''W x 46''D and 48''W x 36''D sizes. Features rectangle and lipped shapes. Available with studs for carpet and without studs for hard-surface floors. Ships rolled. HON 5-Year Limited Warranty. Clear finish only. No specification needed.								

HOW TO SPECIFY

Select Model Number



CROSS REFERENCE INDEX

MODEL	PAGE	MODEL	PAGE	MODEL	PAGE	MODEL	PAGE
H2071	125	H5795	300, 301, 304, 305	HFLCO1	109	HHCB50	297
H2072	125	H5901	59	HFLCO1DF	110	HHCG11	279
H2073	125	H5902	59	HFLCO1T	109	HHCG11DF	280
H2091	228	H5903	59	HFLCO1TDF	111	HHCG21	279
H2092	228	H5905	60	HFLGANG	95, 99	HHCG21DF	280
H2093	228	H5991	60	HFLMC1	93	HHCG50	279
H2095	228	H5995	60	HFLMC1DF	98	HHCG50DF	281
H2111	167	H6541	312	HFLMC1S	96	HHCGB21	282
H2112	167	H6545	312	HFLMC1SDF	101	HHCGB31	282
H2141	168	H6551	315	HFLML1	93	HHCGBR	284
H2142	168	H6552	315	HFLML1DF	98	HHCGBRCH	284
H2143	168	H7803	319	HFLMR1	93	HHCP1	279
H2144	168	H7808	319	HFLMR1DF	99	HHCP1DF	281
H2145	168	H7823	320	HFLRC1	92	HHCT01	297
H2146	168	H7828	320	HFLRC1DF	97	HHCT02	297
H2164	46	H7895	319	HFLRC1S	96	HHCT020	296
H2165	46	HBAFM2036	328	HFLRC1SDF	101	HHCT024	296
H2191	231	HBEAFM1	222, 328	HFLSC1	92	HHCT048	296
H2192	231	HBMPT4824P	41	HFLSC1DF	97	HHCT12	297
H2194	231	HBMPT4824X	41	HFLSC1S	96	ННСТС	283
H2281	175	HBMPT48MOD	41	HFLSC1SDF	101	HHCTL4	283
H2282	176	HBMPT6024P	41	HFLSO1	95	HHCTRT	283
H2283	175	HBMPT6024X	41	HFLWI45	94	HHCTS	283
H2284	176	HBMPT60MOD	41	HFLWI45DF	100	HI2AAA	157
H2285	177	HBMPT7224P	41	HFLWO45	94	HI2ATA	157
H2403	309	HBMPT7224X	41	HFLWO45DF	100	HI2FHA	157
H4001	262	HBMPT72MOD	41	HFLY01	109	HIAAA	152
H4002	262	HCAT1MM	70	HFLYO1DF	110	HIATA	152
H4003	262	HCG6	52	HFLY01T	109	HIB50	160
H4008	262	HCG6DF	52	HFLY01TDF	111	HICS7	161
H4031	142	HCM3648LN	329	HFSS7	104	HICS7DF	163
H4033	142	HCM3648LS	329	HFSS74L	105	HIEH1	150
H4039	142	HCM4660LN	329	HFSS74LDF	106	HIEH2	150
H4041	206	HCM4660LS	329	HFTB17N	116	HIEH3	150
H4043	206	HCT1MM	69	HFTLA2460	115	HIFHA	84, 152
H4048	206	HCW1	51	HFTLA3372	115	HIGB1	161, 163
H4049	206	HDAA01	65	HFTLA3384	115	HIGCL	159
H4069	214	HDAC01	65	HFTLA3396	115	HIGS6	161
H4071	210	HDAL02	65	HFTLC2460	115	HIGS6DF	162
H4073	210	HFAA01	171	HFTLC3372	115	HIHC	160
H4075	211	HFAFL1	121	HFTLC3384	115	HIL2L	159
H4077	211	HFAL02	171	HFTLC3396	115	HILMBR	157
H4079	214	HFALA1	121	HFTLD26	119	HILTL	159
H4091	212	HFAS03	171	HFTLD30	115	HIPAA	84, 152
H4093	212	HFASH1	121	HFTLD36	115	HISB6	161
H4095	213	HFCG6	105	HFTLR12	119	HISB6DF	162
H4097	213	HFCG6DF	106	HFTLS24	119	HITL1	148
H4099	214	HFCL1	105	HFTLS30	115	HITL2	148
H5001	217	HFCL1DF	106	HFTLS36	115	HITL3	148
H5002	217	HFDB17B	116	HFTLW45	119	HITLM	155
H5003	217	HFDB17N	116	HFTPTL18	118	HITLMKD	156
H5021	221	HFDB29A	116	HFTTAL14	120, 135, 140	HITS5	151
H5022	221	HFDB29AN	116	HFXB17B	116	HITSM	155
H5023	221	HFDB29B	116	HFXB29A	116	HIWM1	149
H5701	300	HFDB42A	117	HFXB29AN	116	HIWM2	149
H5703	300	HFDB42AF	117	HFXB29B	116	HIWM3	149
H5705	300	HFDB42AF72	117	HFXB42A	117	HIWM8	151
H5711	301	HFDB42AF84	117	HFXB42AN	117	HIWMM	155
H5713	301	HFDB42AF96	117	HFXB42B	117	HIWMMKD	156
H5715	301	HFDB42AFN	117	HGDK3-F	257	HLISL	85
H5721	301	HFDB42APN HFDB42AN	117	HGRMTAC	122, 135, 140	HLISE HL2DARM	84
H5723	304	HFDB42AN HFDB42B	117	HGRMTAC HGRMTAC2	122, 135, 140	HL2DARM HL2SL	85
Н5725	304	HFDB42BF	117	HGRMTDATA	122, 135, 140	HL3SL	85
H5731	304	HFL450	95	HGRMTUSB2	122, 135, 140	HL4DARM	84
	305	TIFL4JU	95	I IGRITI USDZ	122, 133, 140		64
H5733	305	HFLCC1	94	HHB02	295	HLEU	79

CROSS REFERENCE INDEX

MODEL	PAGE	MODEL	PAGE	MODEL	PAGE	MODEL	PAGE
HLMSHHR	84	HN1U	203	HSS4L-18B	257	HVL585	73
HLOCC1	86	HN6	203	HSSA-WB1618	257	HVL601	323
HLOCC2	86	HN7	204	HSSCL-14A	258	HVL604	289
HLOCC3	86	HNATA	204	HSSCL-16B	258	HVL605	289
HLTM	81	HNFPA	201	HSSCL-18B	258	HVL606	252
HLTP	81	HPN1	225	HSSST-18B	259	HVL616	252
HLTSM	83	HPN2	225	HSSTK-18B	259	HVL641	53
HLTSP	83	HPWRMOD2UWM	122	HTPWRGROM1	86, 135, 140	HVL643	53
HLTSU	83	HPWRMOD3UWM	122	HUCART	214	HVL653	324
HLTU	81	HQTMM	243	HVL102	288	HVL685	289
HLWM	80	HQTSM	243	HVL102	288	HVL691	55
HLWMBT	82	HRIP	237	HVL105	321	HVL693	55
HLWU	80	HR1S	237	HVL108	74	HVL701	306
HLWUBT	82	HR1W	237	HVL131	321	HVL702	306
HMAGANG	41	HR5P	238	HVL151	321	HVL705	306
HMG1	187	HR5S	238	HVL161	321	HVL712	306
HMG2	187	HR5W	238	HVL171	322	HVL721	88
HMG3	187	HRAAP	238	HVL205	290	HVL844	286
HMG4	188	HREAP	239	HVL205	290	HVL852	286
HMG5	188	HSB50	36	HVL200	290	HVL852	286
HMG7	188	HSB50DF	38	HVL215	290	HVL855	54
HMG7 HMGT1	188	HSCS1	30	HVL215 HVL220	327	HVL872	54
HMGT2	194	HSCSIDF	35	HVL220 HVL281	198	HVL872	54
	43		37	HVL281 HVL282	198		
HMH01	43	HSCS2 HSCS2DF		HVL282 HVL283	198	HVL887 HVL888	71
HMH02 HML1S		HSGANG	38 38	HVL283 HVL289	198	HVL888 HVL891	
HMLISDF	132	HSGS6	38	HVL289 HVL302	326	HVL891 HVL892	127
HML2S	132	HSGS6DF	37	HVL303	326	HVL893	126
HML2SDF	137	HSLV2DAP	274	HVL304	40	HVL894	126
HML2ST	134	HSLV4DAP	274	HVL314	40	HVL895	126
HML2STDF	139	HSLVFAP	274	HVL402	322	HVL951	285
HML3S	133	HSLVLMBR	274	HVL443	324	HVL981	328
HML3SDF	138	HSLVSMM	267	HVL508	164	HVL982	328
HML8851	72	HSLVSMMS	271	HVL511	287	HVL991	222, 328
HML8852	72	HSLVSMR	268	HVL515	287	HVL995	290
HMN1	191	HSLVSMRS	272	HVL518	164	HVLPERCH	222
HMN2	191	HSLVSMU	269	HVL521	325	HVPTO2424L16	218
HMNT1	197	HSLVSMUS	273	HVL525	325	HVPTO2424L21	218
HMNT2	197	HSLVTMM	267	HVL528	164	HVPTO2448L16	218
HMS1	183	HSLVTMMKD	270	HVL530	232	HWGN1	247
HMS2	183	HSLVTMMS	271	HVL531	232	HWGN1B	249
HMSCART	183	HSLVTMR	268	HVL532	232	HWGN2	247
HMSFLTGLD	184	HSLVTMRKD	270	HVL534	233	HWGN2B	249
HMSGANG	184	HSLVTMRS	272	HVL536	233	HWGN3	247
HMSGLD	184	HSLVTMU	269	HVL537	233	HWGN3B	249
HMSSTLGLD	184	HSLVTMUKD	270	HVL538	164	HWGN4	248
HMT1	181	HSLVTMUS	273	HVL539	233	HWGN4B	250
HMT5	181	HSS4L-06A	256	HVL541	87	HWGN5	248
HMTS01	39	HSS4L-12A	256	HVL551	325	HWGN5B	250
HMTS11	39	HSS4L-14A	256	HVL581	73	HWGNC	251
HN1	203	HSS4L-16B	257	HVL582	73	HWGNT	251



NOTES



NOTES

INFORMATION ON ORDERING PARTS

When parts are needed to repair HON products, the following guidelines should be followed to expedite the process.

- 1. Contact the Parts Department at **Consumer Number: 1-800-336-8398.** They will assist you with your order and answer any questions on parts.
- 2. There are no discounts applied to parts. Pricing quoted is the net value. Parts pricing is subject to change without notice.
- 3. The minimum order for a part not covered by warranty is \$7.50 (includes shipping and handling).
- 4. Parts may be paid for with an approved credit card. Approved Cards: MasterCard, VISA and American Express.
- 5. Payment terms for invoiced parts are Net 30 days.
- 6. Due to short lead times on parts, no changes will be accepted after the order has been placed.
- 7. When placing a **warranty** parts order:

If the product is under warranty, the product serial number must be provided. Most finished goods products have a serial number placed on them at the factory. The label containing the serial number is located:

Tables and Stands — underside of the top

Table Trucks - underside of side rail

Seating - underside of the seat

NOTE: Removal of the serial number tag from the product voids the warranty.

An important note regarding Product Serial Numbers:

HON tables and chairs are tagged with a serial number. This number helps us identify *when and where your product was made,* and to identify and correct the root causes for the problem. NEITHER THE DEALER NOR THE CONSUMER SHOULD REMOVE THIS TAG UNDER ANY CIRCUMSTANCES. To do so immediately voids your Warranty coverage for that particular item and prevents us from further identifying it. Instead, please transcribe the number and call your Dealer.