# 2003 Lower Umatilla Basin Groundwater Management Area Synoptic Sampling Event Report



May 10, 2006



## Questions or comments about this document should be directed to:

Phil Richerson Department of Environmental Quality 700 SE Emigrant Street, #330 Pendleton, OR 97801 (541) 278-4604 Richerson.Phil@deq.state.or.us

This document can be found on the Department's web site at:

http://www.deq.state.or.us/wq/groundwa/LUBGWMgmtArea.htm

For printed copies please contact the DEQ Eastern Region Office in Pendleton at (541) 276-4063.

## Table of Contents

ACKNO	DWLEDGMENTS	III
LIST O	F ACRONYMS	III
EXECU	ITIVE SUMMARY	IV
REGIS	TERED PROFESSIONAL GEOLOGIST SEAL	V
1.0 I	NTRODUCTION	
1.1 1.2 1.3 1.4 1.5 1.6 1.7	ESTABLISHMENT OF THE LOWER UMATILLA BASIN GROUNDWATER MANAGEMENT AREA PURPOSE OF THE 2003 SYNOPTIC SAMPLING EVENT ANALYTE LIST PURPOSE OF THIS REPORT SAMPLING PROCEDURES REPORTING OF DATA TO WELL OWNERS SOFTWARE SELECTION	
2.0 M	METHODS	
2.1 2.2 2.3	GENERAL WATER QUALITY EVALUATION METHODS NITRATE EVALUATION METHODS PERCHLORATE EVALUATION METHODS	
3.0 \$	SAMPLE RESULTS	
3.1 3.2 3.3 <u>3.3.1</u> <u>3.3.2</u> 3.4 <u>3.4.1</u> <u>3.4.2</u> <u>3.4.3</u> <u>3.5</u>	Overview	3-1 3-1 3-1 3-2 3-2 3-2 3-2 3-3 3-3 3-3 3-3
4.0 N	NITRATE DATA EVALUATION	
$\begin{array}{r} 4.1 \\ 4.2 \\ 4.3 \\ 4.4 \\ \underline{4.4.1} \\ \underline{4.4.2} \\ \underline{4.4.3} \\ 4.5 \\ 4.5 \\ 4.6 \\ 4.7 \end{array}$	DIRECT COMPARISON OF RESULTS SIGNIFICANT CHANGES IN CONCENTRATION COMPARING TO BI-MONTHLY WELL NETWORK RESULTS LARGEST CHANGES IN NITRATE CONCENTRATION <u>LARGEST INCREASES IN NITRATE CONCENTRATION</u> <u>LARGEST DECREASES IN NITRATE CONCENTRATION</u> <u>OTHER WELLS EXHIBITING SIGNIFICANT CHANGES IN NITRATE CONCENTRATION</u> NITRATE VERSUS DEPTH TO WATER NITRATE VERSUS TOTAL WELL DEPTH SUMMARY OF NITRATE DATA EVALUATION	4-1 4-2 4-4 4-4 4-4 4-5 4-6 4-6 4-6 4-7
5.0 F	PERCHLORATE EVALUATION	5-1
5.1 <u>5.1.1</u> <u>5.1.2</u> <u>5.1.3</u> <u>5.1.4</u> <u>5.2</u> 5.3	Perchlorate Background	
5.4 5.5	PERCHLORATE CORRELATIONS PERCHLORATE VERSUS AQUIFER	

## Table of Contents

5.6		
5.6.1	1 Perchlorate versus Nitrate in Alluvial Wells	5-4
<u>5.6.2</u> 5.7	2 PERCHLORATE VERSUS NITRATE IN BASALT WELLS	
5.7		
5.8	Perchlorate versus Total Well Depth	
5.9	TEMPORAL VARIATION OF PERCHLORATE	5-6
5.10		
5.11		
5.12	2 SUMMARY OF PERCHLORATE DATA EVALUATION	5-7
6.0	CONCLUSIONS AND RECOMMENDATIONS	6-1
6.1	Conclusions	
6.2	RECOMMENDATIONS	6-4
70	REFERENCES	7-1

#### LIST OF FIGURES

Figure 1-1	Location and Boundaries of Lowe	r Umatilla Basin	Groundwater Management Area
------------	---------------------------------	------------------	-----------------------------

- Figure 3-1 Strongest Correlations Between Analytes
- Figure 3-2 Nitrate Results
- Figure 3-3 Strongest Nitrate Correlations
- Figure 4-1 Significant Changes in Nitrate Concentrations from 1992 to 2003
- Figure 4-2 Box Plots Illustrating Seasonality
- Figure 4-3 Timing and Magnitude of Seasonality at 18 Wells
- Figure 4-4 Nitrate vs. Depth to Water in 61 Monitoring Wells
- Figure 4-5 Nitrate vs. Screen Depth in Basalt Wells
- Figure 4-6 Nitrate vs. Total Well Depth
- Figure 5-1 Perchlorate Results
- Figure 5-2 Strongest Perchlorate Correlations
- Figure 5-3 Perchlorate vs. Nitrate in Alluvial Wells
- Figure 5-4 Perchlorate vs. Nitrate in Basalt Wells
- Figure 5-5 Perchlorate vs. Depth to Water in 61 Monitoring Wells
- Figure 5-6 Perchlorate vs. Screen Depth in Basalt Wells
- Figure 5-7 Perchlorate vs. Total Well Depth
- Figure 5-8 Stiff Diagrams

#### LIST OF TABLES

- Table 3-1Summary of Results
- Table 4-1Summary of Trend Evaluation
- Table 5-1Summary of Perchlorate Detections

#### **APPENDICES**

- Appendix 1 Sample Results
- Appendix 2 Sources of Additional Information for Nitrate and Perchlorate

## ACKNOWLEDGMENTS

This report has benefited from both formal comments received from reviewers of draft versions of this document and from informal conversations regarding statistical methods and all issues associated with perchlorate. Valuable input was received from the Oregon Department of Environmental Quality (David Anderson, David Cole, Rick Hill, Sheila Monroe, Paul Seidel, Barbara Sellars, and Mitch Wolgamott), the Oregon Department of Human Services (Katherine Toepel), the United States Environmental Protection Agency (Curt Black, Harry Craig, Christine Kelly, and Eric Winiecki), the United States Geological Survey (Dennis Helsel), and members of the Lower Umatilla Basin Groundwater Management Committee.

In additon to the valuable input to the report, the United States Environmental Protection Agency is also thanked for conducting the sample analyses.

## LIST OF ACRONYMS

ADA	Ammunition Demolition Area
DEQ	Oregon Department of Environmental Quality
DHS	Oregon Department of Human Services
EPA	United States Environmental Protection Agency
GAC	Granular Activated Carbon
GWMA	Groundwater Management Area
LUB GWMA	Lower Umatilla Basin Groundwater Management Area
NAS	National Academy of Science
NSF/ANSI	National Sanitation Foundation / American National Standards Institute
ODA	Oregon Department of Agriculture
ORS	Oregon Revised Statutes
PGE	Portland General Electric
QAPP	Quality Assurance Project Plan
RI/FS	Remedial Investigation / Feasibility Study
RPD	Relative Percent Difference
TDS	Total Dissolved Solids
USGS	United Status Geological Survey
UXO	Unexploded Ordnance

## **EXECUTIVE SUMMARY**

#### Purpose of this Report

The purpose of this report is to document and describe the results of the 2003 Lower Umatilla Basin Groundwater Management Area (LUB GWMA) Synoptic Sampling Event. It focuses on two specific aspects of the data: (1) a comparison of 1992 and 2003 nitrate concentrations, and (2) the occurrence, distribution, and potential relationships of the perchlorate detected during the 2003 Event.

#### Methods

General water quality was evaluated by comparing reported values to applicable "standards", and evaluating potential correlations between the 14 analytes. Changes in nitrate concentrations between the two Synoptic Sampling Events were evaluated by directly comparing the results of the two Events, and by comparing those results to the trends in a subset of more frequently sampled wells. The occurrence and distribution of perchlorate was evaluated by summarizing detections by well type, evaluating potential correlations between other water quality variables and hydrogeologic variables, evaluating temporal variation in concentrations, and evaluating perchlorate detections versus general water quality.

#### Conclusions

Major observations and conclusions from this study regarding nitrate are:

- 1) Nitrate concentrations in the LUB GWMA generally increased between 1992 and 2003.
- 2) There is no systematic geographic pattern to changes in nitrate concentrations between 1992 and 2003.
- 3) More than one third of the 134 samples analyzed exceeded the 10 mg/l nitrate drinking water standard while more than half of the samples exceeded the 7 mg/l trigger level for establishing a GWMA.

Major observations and conclusions from this study regarding perchlorate are:

- 1) Widespread, low-level perchlorate contamination was detected. Perchlorate was detected in almost half of the 133 samples at concentrations ranging from 1.01  $\mu$ g/l to 24.8  $\mu$ g/l, with a median of 1.18  $\mu$ g/l and an average of 2.57  $\mu$ g/l.
- 2) There currently is no federal or Oregon drinking water standard for perchlorate. An NAS report suggests that if 100 percent of a person's perchlorate exposure is through drinking water, 24.5 µg/l perchlorate would be a "safe" level in drinking water. If additional exposures from milk or food are included, the level that would be considered "safe" in drinking water would be lower than 24.5 µg/l. In January 2006, EPA published a Preliminary Remediation Goal for perchlorate in drinking water of 24.5 µg/l.
- 3) Wells with elevated dissolved ion concentrations (including nitrate) are more likely to have detectable perchlorate concentrations.
- 4) The full extent of the area with perchlorate contamination in groundwater is not known.
- 5) Perchlorate concentrations typically decrease with increasing well depth within the basalt aquifer.
- 6) Although not evident on an area-wide basis, perchlorate concentrations typically decrease with increasing well depth at alluvial aquifer well nests.
- 7) The source(s) of perchlorate in the LUB GWMA remains unknown, and may include both naturally occurring and man-made sources. There does not appear to be a single source of all perchlorate detections within the LUB GWMA.

#### Recommendations

Based on the conclusions presented in this report, the following recommendations are made:

- 1) It is recommended that implementation of best management practices be continued, and where possible, expanded to reduce the nitrate loading to the region's groundwater.
- 2) Owners of older wells should have their casings and seals inspected to ensure no leakage from land surface or between aquifers is occurring.
- 3) Prior to choosing a water treatment system to remove nitrate and/or perchlorate from water, homeowners should consult with the various manufacturers and consider re-testing for perchlorate and general water chemistry by a competent and experienced lab. All water treatment systems require routine maintenance to ensure proper treatment.
- 4) Additional research should be conducted into the source(s) of perchlorate in the LUB GWMA.

## REGISTERED PROFESSIONAL GEOLOGIST SEAL

In accordance with Oregon Revised Statutes (ORS) Chapter 672.505 to 672.705, specifically ORS 672.605 which states:

"All drawings, reports, or other geologic papers or documents, involving geologic work as defined in ORS 672.505 to 672.705 which shall have been prepared or approved by a registered geologist or a subordinate employee under the direction of a registered geologist for the use of or for delivery to any person or for public record within this state shall be signed by the registered geologist and impressed with the seal or the seal of a nonresident practicing under the provisions of ORS 672.505 to 672.705, either of which shall indicate responsibility for them.",

I hereby acknowledge that the document cited below was prepared by me.

Document Title:	2003 Lower Umatilla Basin Groundwater Management Area Synoptic Sampling Event Report
Document Author(s):	Phil M. Richerson
Document Date:	May 10, 2006
Name of Oregon RPG:	Phil M. Richerson (G1906)
Signature of Oregon RPG:	Phil Richan
Date of Seal:	5/10/06



## **1.0 INTRODUCTION**

This report documents and describes the results of the 2003 Lower Umatilla Basin Groundwater Management Area (LUB GWMA) Synoptic Sampling Event. It focuses on two specific aspects of the data: (1) a comparison of 1992 and 2003 nitrate<sup>1</sup> concentrations, and (2) the occurrence, distribution, and potential relationships of the perchlorate detected during the 2003 Event.

#### 1.1 Establishment of the Lower Umatilla Basin Groundwater Management Area

Oregon's Groundwater Protection Act of 1989 requires the Oregon Department of Environmental Quality (DEQ) to declare a Groundwater Management Area (GWMA) if area-wide groundwater contamination, caused primarily by nonpoint source pollution, exceeds certain trigger levels. In the case of nitrate, the trigger level is 7 mg/l. Nonpoint source pollution of groundwater results from contaminants coming from diffuse land use practices, rather than from discrete sources such as a pipe or ditch. The contaminants of nonpoint source pollution can be the same as from point source pollution, and can include sediment, nutrients, pesticides, metals, and petroleum products. The sources of nonpoint source pollution can include construction sites, agricultural areas, forests, stream banks, roads, and residential areas.

The Groundwater Protection Act also requires the establishment of a local Groundwater Management Area Committee composed of affected and interested parties. The committee works with and advises the state agencies that are required to develop an action plan that will reduce groundwater contamination in the area.

The DEQ declared the LUB GWMA in 1990 after nitrate contamination was identified in a 352,000-acre area in the northern portions of Umatilla and Morrow counties. Figure 1-1 shows the location and boundaries of the LUB GWMA. Groundwater samples from private wells had nitrate contamination above the federal safe drinking water standard in many samples collected from the area. DEQ, the Oregon Water Resources Department, and the Oregon Health Division conducted a four-year comprehensive study of the area in the early 1990s. This study resulted in a 1995 report titled "Hydrogeology, Groundwater Chemistry, & Land Use in the Lower Umatilla Basin Groundwater Management Area". The study identified five potential sources of nitrate loading to groundwater:

- 1. Confined Animal Feeding Operations (i.e., dairies and feed lots), and
- 2. Irrigated Agriculture
- 3. Land Application of Food Processing Wastewater
- 4. Septic Systems (rural residential areas)
- 5. The Umatilla Chemical Depot Washout Lagoons

DEQ and the Committee finalized the LUB GWMA Action Plan in December 1997. The Action Plan details the activities to be conducted by the various agencies and organizations involved. The Umatilla and Morrow County Soil and Water Conservation Districts are the local agencies leading implementation of the Action Plan. The DEQ and the Oregon Department of Agriculture (ODA) have oversight responsibility. Local governments, private industry, and the US Army are also involved in implementation of the Action Plan.

DEQ and the Committee decided to implement the Action Plan on a voluntary basis recognizing that individuals, businesses, organizations, and governments will, if given adequate information and encouragement, take positive actions to adopt or modify practices and activities to reduce contaminant loading to groundwater.

The Action Plan recommends general activities and specific tasks to be conducted by involved agencies and groups representing the five sources of nitrate loading. The Action Plan also identifies methods and a schedule for evaluating progress in implementing the Action Plan.

<sup>&</sup>lt;sup>1</sup> The federal drinking water standard refers to (and analytical methodologies quantify) nitrate concentrations as "nitrate as nitrogen" or "nitrate-nitrogen". For purposes of this report, the term nitrate is synonymous with nitrate-nitrogen.

#### 1.2 Purpose of the 2003 Synoptic Sampling Event

In 2001, the LUB GWMA Committee identified the need to resample the 207 wells used during the 1992 Synoptic Sampling Event to characterize the regional groundwater chemistry. The purpose of the re-sampling was to provide another "snapshot" of water quality (i.e., determine what kind of groundwater contamination was present in the area, and at what concentration) and, to the extent possible, compare the results of the 1992 and 2003 sampling events. With EPA's support (i.e., they analyzed the samples), DEQ conducted the 2003 Synoptic Sampling Event in September and October 2003. For a variety of reasons, only about two-thirds of the 207 wells could be sampled.

#### 1.3 Analyte List

Each sample was analyzed for a list of chemical constituents called the analyte list. The groundwater samples collected from the 135 wells for this project were analyzed for some common ions (bromide, calcium, chloride, fluoride, iron, magnesium, manganese, potassium, sodium, and sulfate), nutrients (nitrate, ammonia, phosphorus), and perchlorate.

Prior to the 2003 Synoptic Sampling Event, perchlorate had been detected at several locations in the region. The intent of including perchlorate in this regional sampling event was to determine if the perchlorate is confined to specific locations or if it is a more regional issue.

#### 1.4 Purpose of This Report

A brief discussion of the results of the 2003 Synoptic Sampling Event was provided in the 2002 / 2003 Lower Umatilla Basin Groundwater Management Area Progress Report (DEQ, 2004). The purpose of this report is to provide a more thorough documentation and discussion of the results of the Synoptic Sampling Event.

#### 1.5 Sampling Procedures

A Quality Assurance Project Plan (QAPP) developed by EPA Region 10 specifically for this sampling event identified the sampling procedures to be used (EPA, 2003). The QAPP also identified quality assurance and quality control measures, corrective actions for unexpected situations, field documentation and data reporting requirements, health & safety concerns, sampling handling and custody requirements, analytical methods requirements, quality control requirements, instrument calibration and frequency requirements, data management requirements, reporting requirements, and data review, validation, and verification requirements.

The sampling procedures followed during this project were in accordance with the Oregon Department of Environmental Quality's standard operating procedures. These procedures are described in the following documents listed in the reference section: DEQ (1986), DEQ (1991), DEQ (1995), and DEQ (1997).

#### 1.6 Reporting of Data to Well Owners

After reviewing the analytical results, DEQ sent letters to the well owners summarizing and explaining the results from their well(s). A copy of the analytical results for the sample(s) collected from their well(s) was attached to the letter.

#### 1.7 Software Selection

The statistical software used during this evaluation was Minitab version 14 by Minitab, Inc. and macros written by Dr. Dennis Helsel (with the United States Geological Survey (USGS)) and Dr. Edward Gilroy (retired from the USGS). The use of product names is for informational purposes only. DEQ does not advocate the use of any particular software.

## 2.0 METHODS

This section describes the methods used to: (1) evaluate general water quality data, (2) evaluate changes in nitrate concentrations between the two Synoptic Sampling Events, and (3) evaluate the occurrence and distribution of perchlorate.

#### 2.1 General Water Quality Evaluation Methods

The first step in the data evaluation was to "condition" the data for censored data and duplicate samples. Data conditioning of censored data (i.e., those results reported as less than a detection limit) consisted of replacing values reported as below detection limits with ½ the value of the highest detection limit. Data conditioning of both field duplicates (i.e., when two samples were collected in the field from the same well) and laboratory duplicates (i.e., when one sample was analyzed twice) consisted of averaging the values into one value.

Once the data were conditioned, a statistical summary of each analyte was produced. The statistical summary included the number of data points, the percentage of censored data, minimum value, median value, mean value, maximum value, standard deviation, interquartile range, variance, and skewess. Also, the frequency distribution of each analyte was evaluated with the Ryan-Joiner method (using a significance level of 95%) to determine if the analytes were normally distributed or natural log distributed.

The data were evaluated for correlation between the 14 analytes using the correlation coefficient Kendall's tau. The coefficient ranges from -1 to +1. If it is positive, both variables increase. If it is negative, one variable increases as the other decreases. If it is zero, there is no correlation. Helsel and Hirsch (1992) describe the coefficient as follows:

Kendall's Tau measures the strength of the monotonic relationship between x and y. Tau is a rank-based procedure and is, therefore, resistant to the effect of a small number of unusual values. It is well suited for variables that exhibit skewness around the general relationship. Because tau depends only on the ranks of the data and not the values themselves, it can be used even in cases where some of the data are censored, such as concentrations known only as less than the reporting limit. Tau will generally be lower than values of the traditional correlation coefficient r for linear associations of the same strength. "Strong" linear correlations of 0.9 or above correspond to tau values of about 0.7 or above.

Because data censoring was significant for some analytes, more statistically robust methods were used to evaluate some aspects of the data. The methods used are described in Helsel (2005). Specifically, the Kaplan-Meier and Maximum Likelihood methods were used to estimate the mean and median. The Kaplan-Meier method was used for analytes with <50% censoring while the Maximum Likelihood method was used for analytes with 50% to 80% censoring. In addition, an adaptation of Kendall's tau correlation coefficient that uses the Helsel-Turnbull method was used to estimate correlations between analytes with censored data.

#### 2.2 Nitrate Evaluation Methods

As indicated in Section 1.4, one of the purposes of this report is to gain insight into changes in groundwater nitrate concentrations between the June/July 1992 and September/October 2003 LUB GWMA Synoptic Sampling Events. The difference in nitrate concentrations at any particular well between these two events can be attributed to seasonal fluctuations, analytical variability, and/or actual differences in water quality over time (i.e., a trend). The sections below describe the methods used to evaluate each of these possibilities.

#### Changes in Nitrate Concentrations

Changes in nitrate concentrations between the two Synoptic Sampling Events were evaluated by directly comparing the results of the two Events. Wells either exhibited an increase or decrease in nitrate. The data were evaluated three different ways; each of increasing statistical robustness but with a decreasing number of wells. The evaluations included:

- directly comparing the 1992 to 2003 results at the 118 wells with detectable nitrate,
- comparing the 1992 to 2003 results at the 90 wells exhibiting a "significant change in concentration", and

• comparing the implied 1992 to 2003 trend (i.e., the slope of a line drawn through the two data points) to the Seasonal-Kendall trend at the 34 regularly sampled wells that exhibited detectable nitrate during both events.

In addition to these evaluations, the wells exhibiting the largest increases and decreases in nitrate concentrations were evaluated. Finally, the vertical distribution of nitrate concentrations at 6 well nests was evaluated.

#### Seasonality Evaluation

Nitrate concentrations at 38 wells of the bi-monthly network<sup>2</sup> (most of which were also sampled during both Synoptic events) were evaluated in an attempt to identify and quantify seasonal fluctuations in nitrate concentrations in the GWMA. These wells were selected because there is a substantial amount of data from them: they have been sampled approximately 6 times per year since the early 1990s. These wells have been sampled at least 70 times with more than 10 measurements for each month sampled.

The seasonality evaluation consisted of (1) examining box and whisker plots of nitrate concentrations by month to identify the months of high and low nitrate concentrations and (2) using the Kruskal-Wallis test to identify a statistical difference (at a 90% significance level) in monthly nitrate values. The Kruskal-Wallis test evaluates the possibility that the median of one group of data (e.g., a month) is statistically different than the median of any another month (i.e., indicating seasonality). Results of the Kruskal-Wallis test are presented in significance levels (e.g., 90% significance level). A data set was considered to exhibit seasonality if the median of one month differed from any other month at a 90% or higher significance level.

#### Analytical Variability Evaluation

The relative percent difference (RPD) between the two nitrate concentrations was calculated. This value was used to evaluate the potential for analytical variability to account for the observed differences between the two Synoptic Sampling Events. The RPD formula is [(difference between 2 results) / (average of two results)] \*100. The RPD is a measure of how close two values are to each other, and is used to gauge the precision of the analytical results. For example, many water quality monitoring plans require the collection and analysis of a certain percentage (commonly 10 to 15%) of "duplicate" samples. A duplicate sample is one which is collected simultaneously with another sample. If the RPD between the original and duplicate sample is less than  $\pm$  10%, the results are considered acceptable (i.e., they are essentially "the same number").

#### Nitrate versus Depth to Water

Nitrate concentrations were plotted versus the depth to water measured at the time of sample collection. Depth to water was measured in 61 monitoring wells (45% of the wells sampled). 58 of these 61 wells were alluvial aquifer wells; 3 were basalt aquifer wells. Depth to water was not measured in the other wells sampled because they were plumbed into a water delivery system and the well casing was not accessible. A box plot of depth to water measurements was also prepared to aid in the evaluation. Nitrate concentrations versus depth to water at 6 well nests were also evaluated. In addition, correlation coefficients were calculated to gauge potential relationships. The purpose of this evaluation was to gain potential insight into the distribution of nitrate.

#### Nitrate versus Total Well Depth

The potential relationship between nitrate and total well depth was evaluated by calculating correlation coefficients between (1) nitrate concentrations and alluvial well depth, (2) nitrate concentrations and basalt well depth, and (3) nitrate concentrations and all well depths. Nitrate concentrations versus depth to water at 6 well nests were also evaluated. In addition, nitrate concentrations versus basalt well depths were evaluated by plotting nitrate concentrations versus basalt well depth. The purpose of this evaluation was to gauge the potential relationship between basalt well depth and nitrate concentrations with the hope of gaining insight into the distribution of nitrate.

 $<sup>^{2}</sup>$  The bi-monthly network originally consisted of 38 wells sampled every other month for analysis of nitrate. It currently consists of 35 wells.

#### 2.3 Perchlorate Evaluation Methods

As indicated in Section 1.4, one of the purposes of this report is to gain insight into the occurrence, distribution, and significance of perchlorate detected during the 2003 Synoptic Sampling Event. In order to do this, the following types of evaluation were conducted:

#### Detections By Well Type

Perchlorate detections were summarized by the type of well sampled. For each type of well sampled (i.e., monitoring well, domestic well, irrigation well, industrial well, community well, stock watering well) the number and percentage of those wells with perchlorate detections was determined. Minimum, median, average, and maximum perchlorate concentrations were also quantified. The purpose of this evaluation was to be able to answer questions such as "How many irrigation wells were sampled and what was the range of concentrations detected?" Differentiating between well use and perchlorate concentrations can be useful in evaluating and communicating potential risk associated with perchlorate ingestion. However, it is not appropriate to extrapolate the observed concentration ranges to unsampled wells of similar use.

#### Correlation Coefficient

Perchlorate concentrations were evaluated for correlations (using the Kendall's Tau correlation coefficient discussed in Section 2.1) with other analytes including the electrical conductivity measured at the time of sampling and some hydrogeological variables. The purpose of this evaluation was to investigate possible associations with other water quality and hydrogeological variables, which might suggest possible sources of perchlorate and/or influence appropriate methods of treating drinking water that contains perchlorate.

#### Perchlorate Detections versus Aquifer Tapped

Perchlorate occurrence in the alluvial aquifer and basalt aquifer was evaluated. This evaluation involved identifying which aquifer each well tapped, then summarizing the percentage of wells in each aquifer that contained detectable perchlorate. The purpose of this evaluation was to gauge the occurrence of perchlorate in the two aquifers tested with the hope of gaining insight into the source(s) and distribution of perchlorate. This differentiation of perchlorate occurrence by aquifer led to additional evaluations as described below.

#### Perchlorate versus Nitrate in Alluvial and Basalt Wells

Perchlorate and nitrate concentrations in both alluvial and basalt wells tested were plotted on graphs to visually assess potential relationships. In addition, correlation coefficients were calculated to gauge potential relationships. The purpose of this evaluation was to gain potential insight into the source(s) and distribution of perchlorate.

#### Perchlorate versus Depth to Water

Perchlorate concentrations were plotted versus the depth to water measured at the time of sample collection. Depth to water was measured in 61 monitoring wells (45% of the wells sampled) including 6 alluvial aquifer well nests. 58 of these 61 wells were alluvial aquifer wells; 3 were basalt aquifer wells. Depth to water was not measured in the other wells sampled because they were plumbed into a water delivery system and the well casing was not accessible. A box plot of depth to water measurements was also prepared to aid in the evaluation. Perchlorate concentrations versus depth to water at the 6 well nests were also evaluated. In addition, correlation coefficients were calculated to gauge potential relationships. The purpose of this evaluation was to gain potential insight into the source(s) and distribution of perchlorate.

#### Perchlorate versus Total Well Depth

The potential relationship between perchlorate and total well depth was evaluated by calculating correlation coefficients between (1) perchlorate concentrations and alluvial well depth, (2) perchlorate concentrations and basalt well depth, and (3) perchlorate concentrations and all well depths. Perchlorate concentrations versus depth to water at the 6 well nests were also evaluated. In addition, perchlorate concentrations versus basalt well depths were evaluated by plotting perchlorate concentrations versus basalt well depth. The purpose of this

evaluation was to gauge the potential relationship between basalt well depth and perchlorate concentrations with the hope of gaining insight into the source(s) and distribution of perchlorate.

#### Temporal Variation of Perchlorate

Because a relatively small number of wells had previously been tested for perchlorate prior to the 2003 synoptic sampling event, the number of wells that had been sampled multiple times is small. However, the 11 wells that had been sampled multiple times were evaluated for potential temporal variations (i.e., are concentrations changing over time?). It should be noted that additional groundwater sampling has been conducted since the 2003 synoptic sampling event to better characterize the distribution of perchlorate. Data from these additional sampling events was used to better evaluate potential temporal variations in perchlorate concentrations.

#### Perchlorate versus General Water Quality

Stiff diagrams were generated for each of the 135 samples. Stiff diagrams are a system of plotting water quality analyses on a system of four parallel axes extending on each side of one vertical zero axis. Concentrations (in milliequivalents per liter) of four cations are plotted to the left of zero, while four anions are plotted to the right of zero. The resulting points are connected to give an irregular polygonal shape determined by the gross chemistry of the water. Comparing the shapes of Stiff diagrams is then used as an indication of water composition similarities and differences. The width of the pattern is an approximate indication of total ionic content. For this study, the cations plotted on the Stiff diagrams include sodium, calcium + potassium, magnesium + aluminum, and iron + manganese. The anions plotted include phosphate + nitrate, sulfate, chloride, and bromide + fluoride.

In addition to visually assessing the relationship between total dissolved ions and perchlorate concentrations with Stiff diagrams, a statistical evaluation of the relationship was conducted. Ideally, Total Dissolved Solids (TDS) would be used as the measure of total dissolved ions<sup>3</sup>. Since TDS was not quantified during this sampling event, the electrical conductivity<sup>4</sup> of the water was used as a gauge of the level of dissolved ions in the water. The purpose of this evaluation was to gain potential insight into the source(s) and distribution of perchlorate.

<sup>&</sup>lt;sup>3</sup> TDS is a measure of the dissolved ions in a water sample, and consists of inorganic salts, small amounts of organic matter, and small amounts of soluble minerals.

<sup>&</sup>lt;sup>4</sup> The electrical conductivity values used were the values measured in the field at the time of sampling. Electrical conductivity values ranged from 202 to 1,766 microseimens per centimeter ( $\mu$ S/cm) and averaged 740  $\mu$ S/cm.

## 3.0 SAMPLE RESULTS

This section describes the sample results for the 2003 Synoptic Sampling Event. It includes a summary of the test results for common ions, nutrients, and perchlorate.

#### 3.1 Overview

The groundwater samples collected during this study were analyzed for a variety of constituents including common ions, nutrients, and perchlorate. Appendix 1 provides a copy of the results. Table 3-1 is a statistical summary of the data where, for each constituent analyzed, the number of data points, the percentage of censored data, the minimum value observed, the median value, the mean value, the maximum value observed, the standard deviation, the interquartile range, the variance, and skewness is indicated. Table 3-1 also indicates whether the constituent is normally distributed or natural log distributed.

The statistics identified above were calculated using one-half the detection limit for censored data. As indicated in Section 2.1, more statistically robust methods (i.e., Maximum Likelihood Estimation and Kaplan-Meier technique) were used to estimate the median and mean concentration for those analytes with censoring. As indicated in Table 3-1, the robust methods produced mean and median values very similar to those produced using one-half the detection limit.

Finally, concentrations (or concentration ranges) from various sources are presented in Table 3-1 so that comparisons to the observed concentrations can be made. The following section discusses the sources of these comparison values. Subsequent sections present discussions of specific results.

#### 3.2 Comparison Values

The sources of comparison values presented in Table 3-1 include Federal Drinking Water Standards<sup>5</sup>, health advisory guidance levels<sup>6</sup>, and naturally occurring levels<sup>7</sup>. Only the Federal Primary Drinking Water Standards are enforceable by law. However, not all parameters analyzed have federal drinking water standards. The other values are presented so that some evaluation of the detected concentrations can be made.

#### 3.3 Common lons

The occurrence of the common ions and correlation coefficients among all analytes are discussed below.

#### 3.3.1 Common Ion Occurrence

The common ions analyzed include bromide, calcium, chloride, fluoride, iron, magnesium, manganese, potassium, sodium, and sulfate. Fluoride is the only common ion analyzed that has an enforceable drinking water standard (it also has a non-enforceable guideline). None of the samples exceeded the primary drinking water standard or guideline for fluoride (Table 3-1).

Chloride, iron, manganese, and sulfate have secondary drinking water standards (Table 3-1). No samples analyzed exceeded the chloride standard. Approximately 13% of the samples exceeded the iron standard (1 domestic well and 16 monitoring wells). Approximately 15% of the samples exceeded the manganese standard (3 domestic wells, 1 irrigation well, 1 industrial well, and 16 monitoring wells) while approximately 4% of the samples exceeded the lifetime health advisory for manganese (1 domestic well and 5 monitoring wells). One sample (from an irrigation well) exceeded the secondary drinking water standard for sulfate.

Sodium was detected above the 20 mg/l drinking water advisory level for individuals on a 500 mg/day restricted sodium diet in 91% of the samples (47 domestic wells, 1 community well, 13 irrigation wells, 3 industrial wells, 1 stock watering well, and 58 monitoring wells).

<sup>&</sup>lt;sup>5</sup> Either primary or secondary drinking water standards.

<sup>&</sup>lt;sup>6</sup> A Lifetime health advisory is the concentration in drinking water that is not expected to cause any adverse noncarcinogenic effects over a lifetime of exposure, with a margin of safety.

<sup>&</sup>lt;sup>7</sup> Values cited in "Study of the Chemical Characteristics of Natural Water" by J.D. Hem, 1985. USGS Water Supply Paper 2254

Bromide was detected in 26% of the samples analyzed. The concentrations detected are not expected to represent a human health concern because bromide is not a priority pollutant or known carcinogen.

Calcium, magnesium, and potassium were detected in all samples analyzed, typically at concentrations within naturally occurring levels. These common ions are not expected to represent a human health concern because they are not priority pollutants or known carcinogens. Furthermore, some intake of these (and other) nutrients is required for good health.

In summary, no samples exceeded primary drinking water standards while as many as 15% of samples exceeded secondary drinking water standards. The drinking water advisory level for individuals on a restricted sodium diet was exceeded in 91% of the samples. Other common ions were detected at levels not expected to represent a human health concern.

#### 3.3.2 Correlation Coefficient

The data were evaluated for correlation between all 14 analytes using Kendall's tau correlation coefficient. An adaptation of Kendall's tau correlation coefficient that uses the Helsel-Turnbull method was used for analytes with censored data. When rounded to two significant figures, no difference in the correlation coefficients was observed.

There is no "strong"<sup>8</sup> correlation between any of the 14 analytes. As illustrated in Figure 3-1, the strongest correlation between the 14 analytes is between magnesium and calcium (tau = 0.64). Manganese and iron exhibit the next strongest correlation (tau = 0.62) followed by sulfate and chloride (tau = 0.60), nitrate and calcium (tau = 0.58), nitrate and magnesium (tau = 0.57), and sulfate and magnesium (tau = 0.53). Nitrate and perchlorate (discussed in Section 5.4) exhibited the eighth strongest correlation overall (tau = 0.51). Kendall's tau calculated for these analytes using the natural logarithm of the conditioned data produced the same results.

#### 3.4 Nutrients

The nutrients analyzed include ammonia + ammonium, nitrate, and phosphorus. The occurrence of each nutrient is discussed below. In addition, nitrate's distribution and correlation with other analytes is also discussed below.

#### 3.4.1 Nutrient Occurrence

Nitrate is the only nutrient analyzed in this study that has a drinking water standard. Approximately 37% of the samples analyzed exceeded the nitrate standard (14 domestic wells, 10 irrigation wells, and 26 monitoring wells). Approximately 58% of the samples analyzed exceed the 7 mg/l trigger level for establishing a GWMA (27 domestic wells, 1 community well, 1 industrial well, 10 irrigation wells, and 39 monitoring wells). The elevated nitrate concentrations throughout the GWMA represent a human health threat and confirm the need for continued and, where possible, expanded implementation of best management practices to reduce the nitrate loading to the region's groundwater.

Ammonia + ammonium was detected in 24% of the samples at a maximum concentration of 1.23 mg/l. All ammonia + ammonium results are less than the 30 mg/l lifetime health advisory level for ammonia and, thus, are not expected to represent a human health concern.

Phosphorus was detected in 91% of the samples at a maximum concentration of 2.98 mg/l. The concentrations detected are not expected to represent a human health concern because phosphorus is not a priority pollutant or known carcinogen.

<sup>&</sup>lt;sup>8</sup> "Strong" linear correlations (i.e., Pearson's r values) of 0.9 or above correspond to tau values of about 0.7 or above.

#### 3.4.2 Nitrate Distribution

Figure 3-2 is map depicting nitrate results from the sampling event. A color-coded symbol is located at each well location indicating the nitrate concentration at that well. No consistent geographic pattern is evident in the nitrate concentrations. Furthermore, large differences in nitrate concentrations can occur in relatively short distances. For example, nitrate concentrations in the northwest corner of the Umatilla Chemical Depot vary greatly, and range from less than 0.05 mg/l to greater than 20 mg/l in approximately ½ mile.

Possible factors that may influence the variability in nitrate concentrations are the aquifer tapped, well construction details, proximity to and variations in nitrate sources, depth to water, seasonal variations in recharge (through irrigation or precipitation), variations in regional pumping, and proximity to surface water bodies (including unlined canals).

#### 3.4.3 Nitrate Correlations

The data were evaluated for correlation between all 14 analytes. Figure 3-3 illustrates the six strongest correlations between nitrate and the 13 other analytes. There is no "strong" correlation between nitrate and any other analyte. As illustrated in Figure 3-3, the strongest nitrate correlation was with calcium (tau = 0.58). The next strongest nitrate correlations were with magnesium (tau = 0.57), perchlorate (tau = 0.51), chloride (tau = 0.48), sulfate (tau = 0.46), and potassium (tau = 0.26). Kendall's tau calculated for these analytes using the natural logarithm of the conditioned data produced the same results.

Perhaps it should not be surprising that there is no strong correlation between perchlorate and other analytes such as nitrate. Five sources of nitrate have been identified in the LUB GWMA (i.e., irrigated agriculture, densely located septic systems, land application of food processing wastewater, dairies and feedlots, and the Umatilla Chemical Depot bomb washout lagoons). These sources of nitrate contribute different types and/or amounts of other constituents (e.g., chloride) to groundwater.

#### 3.5 Perchlorate

Perchlorate was detected in 46% of the 133 samples analyzed. The maximum concentration detected was 24.8  $\mu g/l$ . The median concentration (i.e., the middle value detected) was 1.18  $\mu g/l$  while the average concentration was 2.57  $\mu g/l$ .

There currently is no federal or Oregon drinking water standard for perchlorate. There is ongoing national debate about what level of perchlorate is safe. A more thorough discussion of perchlorate is provided in Section 5.0.

## 4.0 NITRATE DATA EVALUATION

The purpose of this evaluation is three-fold: (1) to describe the changes in groundwater nitrate concentrations between the two LUB GWMA Synoptic Sampling Events conducted in June/July 1992 and September/October 2003, (2) assess two potential causes of the observed changes (e.g., analytical variability and seasonality), and (3) to determine if the results are consistent with area-wide nitrate trends.

Some basic information for these sampling events is as follows:

- 207 wells were sampled in 1992
- 135 wells were sampled in 2003
- 8 wells were sampled in 2003 but not in 1992
- 2 samples were not analyzed for nitrate in 1992 due to unknown reasons
- 125 wells had samples analyzed in both events
- 1 well had nitrate detected in 2003 but not in 1992
- 3 wells had nitrate detected in 1992 but not in 2003
- 3 wells had nitrate below detection limits in 1992 and 2003
- 118 wells had detectable nitrate in both events

The data were evaluated three different ways; each of increasing statistical robustness but with a decreasing number of wells. The evaluations included:

- directly comparing the 1992 to 2003 results at the 118 wells with detectable nitrate,
- comparing the 1992 to 2003 results at the 90 wells exhibiting a "significant change in concentration", and
- comparing the implied 1992 to 2003 trend (i.e., the slope of a line drawn through the two data points) to the Seasonal-Kendall trend at the 34 regularly sampled wells that exhibited detectable nitrate during both events.

In addition to these evaluations, the wells exhibiting the largest increases and decreases in nitrate concentrations were evaluated. Finally, the relationship between nitrate and depth to water or well depth was evaluated. Results of these evaluations are discussed below.

#### 4.1 Direct Comparison of Results

All 118 wells with detectable nitrate concentrations during both events exhibited different values during the two events. Differences ranged from 0.01 mg/l to 43.41 mg/l. Nitrate concentrations were higher in 2003 than in 1992 at 78 wells (66% of wells with detectable nitrate in both events). Nitrate concentrations were lower in 2003 than in 1992 at 40 wells (34% of wells with detectable nitrate in both events).

The median and mean concentrations of the above-referenced 118 wells increased between 1992 and 2003. Specifically, the median concentration increased by 1.7 mg/l (from 6.3 to 8.0 mg/l) while the mean concentration increased by 2.7 mg/l (from 10.7 to 13.4 mg/l).

The fact that about twice as many wells exhibited increases rather than decreases combined with an increase of the median and mean suggests nitrate concentrations in the GWMA generally increased between 1992 and 2003. However, the difference in nitrate concentrations between these two events may be attributable to analytical variability, seasonal fluctuations, and/or an actual water quality trend. These issues are discussed in the following sections.

#### 4.2 Significant Changes in Concentration

In order to evaluate the potential for analytical variability to account for the observed differences between the two Synoptic Sampling Events, the relative percent difference (RPD) between the two nitrate concentrations was calculated. The RPD between the 118 wells with detectable nitrate during both events is as follows:

- 17 wells had RPD <10% (actual difference ranged from 0.1 to 1.7 mg/l)
- 101 wells had RPD >10% (actual difference ranged from 0.03 to 43.41 mg/l)

As indicated above, some wells with a RPD >10% exhibited a small actual difference in concentration. In order to identify wells with a "significant change in concentration" (defined here as having a RPD >10% and an actual difference of more than 0.5 mg/l), wells exhibiting actual differences of less than 0.5 mg/l were removed from consideration. Removing these 11 wells from consideration leaves 90 wells with detectable nitrate concentrations during both events with the difference between the two events exhibiting a "significant difference in concentration".

Of these 90 wells, 25 wells (28%) exhibited a decrease in nitrate (ranging from 0.52 to 43.41 mg/l) while 65 wells (72%) exhibited an increase in nitrate (ranging from 0.59 to 32.4 mg/l). These observations suggest that nitrate concentrations in the GWMA generally increased between 1992 and 2003.

Figure 4-1 is a map depicting significant changes in nitrate concentrations between the two Synoptic Sampling Events. A color-coded symbol is located at each well location indicating the change in nitrate concentration at that well. As indicated in Figure 4-1 and discussed above, more wells showed a significant increase in nitrate concentration than a significant decrease in nitrate concentration. However, there does not appear to be a systematic geographic correlation with changes in nitrate concentration.

#### 4.3 Comparing to Bi-Monthly Well Network Results

Data from the bi-monthly well network<sup>9</sup> were used in two ways: (1) to evaluate seasonal fluctuations in nitrate concentrations and (2) to provide a statistically robust estimate of the nitrate trend for comparison to the results of the Synoptic Sampling Events.

#### 4.3.1 Seasonality Evaluation

Factors that can cause seasonal fluctuations of nitrate concentrations include seasonal variations in nitrate loading, seasonal variations in recharge (through irrigation or precipitation), variations in regional pumping, and proximity to surface water bodies (including unlined canals). The cause(s) of the observed seasonality were not investigated as part of this study.

Eighteen of the original 38 network wells exhibited a statistically significant level of seasonality. Figure 4-2 is an example of box and whisker plots of nitrate concentrations at two wells (UMA048 and UMA119) that exhibit statistically significant seasonality. Figure 4-2 illustrates that two wells can exhibit seasonality but have different cycles (i.e., nitrate concentrations peak at different times of the year). For example, nitrate concentrations at well UMA048 are highest in winter and lowest in summer while nitrate concentrations at well UMA119 are highest in spring and lowest in fall.

Figure 4-3 illustrates the timing and magnitude of seasonality at the 18 network wells. The following is an example of how to read Figure 4-3: well UMA029 exhibits its highest monthly median nitrate concentration (49.5 mg/l from Figure 4-3b) in January (from Figure 4-3a) and its lowest monthly median nitrate concentration (43.2 from Figure 4-3b) in July (from Figure 4-3b). Nitrate concentrations at well UMA029 fluctuate approximately 6.3 mg/l throughout the year (from Figure 4-3b).

As indicated in Figure 4-3a, the timing of the seasonality was quite variable. The months of highest and lowest median nitrate concentrations are indicated with an "H" or "L", respectively. At least one well exhibited high monthly median concentrations in each of the six months sampled. The most common month in which wells exhibited high monthly medians was March (6 of 18 wells). Similarly, at least one well exhibited low monthly median concentrations in 5 of the 6 months sampled. The most common month in which wells exhibited low monthly medians was July (5 wells).

<sup>&</sup>lt;sup>9</sup> The LUB GWMA bi-monthly network originally consisted of 38 wells sampled every other month for analysis of nitrate. It currently consists of 35 wells.

The magnitude of the seasonality at these 18 wells was also quite variable, as illustrated in Figure 4-3b. Figure 4-3b illustrates the highest and lowest monthly median nitrate concentration at each well. The difference between these monthly extremes is a measure of the seasonal nitrate fluctuation. Seasonal nitrate fluctuations range from 0.3 mg/l (at UMA048) to 12 mg/l (at UMA119) (Figure 4-2 and 4-3b).

In summary, Figure 4-3a illustrates that there is no consistent timing of seasonal fluctuations at the network wells. Figure 4-3b illustrates that there is a high degree of variability in the magnitude of seasonal nitrate fluctuations.

If the well locations are plotted on a map (not included in this report), there does not appear to be any spatially consistent pattern to the seasonal highs and lows. In conclusion, there is no consistent area-wide influence of seasonality on nitrate concentrations. Therefore, it is not possible to account for seasonality when interpreting the change in observed nitrate concentrations between June/July 1992 and September 2003.

#### 4.3.2 Trend Comparison

Thirty-four of the bi-monthly well network wells had detectable nitrate concentrations during both Synoptic Sampling Events. The trend at each of these wells was calculated using the Seasonal Kendall technique, which is widely used in water quality data evaluation. It is the most statistically robust method used in this evaluation. The Seasonal Kendall trend was then compared to the trend implied by calculating the slope between the two Synoptic Sampling Event results. Results of the comparison are discussed below and shown in Table 4-1.

For each of the 34 wells described above, Table 4-1 includes the following information from the two Synoptic Sampling Events: the June/July 1992 and September/October 2003 nitrate concentrations, the concentration change between these sampling events, whether or not there is a "significant difference" in these concentrations, and the 1992 to 2003 trend implied by drawing a line through the two data points. In addition to the Synoptic Sampling Event data, Table 4-1 includes trend analysis results using the Seasonal-Kendall technique. These results include the slope (in milligrams per liter per year (mg/l/yr)) and a significance level (in percent). Significance levels represent the degree of certainty assigned to the straight line drawn through the data. Trends with significance levels below 80% were considered "statistically insignificant" in this evaluation.

As indicated in Table 4-1, the Synoptic Sampling Event results suggest increasing trends at 20 of 34 wells and decreasing trends at 14 of 34 wells. The Seasonal-Kendall results also indicate more increasing than decreasing trends. The number of increasing and decreasing trends would also be 20 and 14, respectively, except that 5 decreasing trends and 1 increasing trend have low significance levels and are considered statistically insignificant. Therefore, the Seasonal-Kendall results indicate 19 increasing trends, 9 decreasing trends, and 6 statistically insignificant trends. It is noteworthy that the <u>number</u> of increasing and decreasing trends identified by these two methods is similar, but these methods do not predict the same trend direction at all locations (e.g., as described below, the Synoptic Sampling Event results suggest the opposite trend direction at some wells).

The two Synoptic Sampling Event results were compared to the Seasonal-Kendall trend direction and magnitude (see last two columns of Table 4-1). As indicated in Table 4-1, the Synoptic Sampling Event results are representative of both long term trend direction and magnitude at 14 of 34 wells. In addition, the Synoptic Sampling Event results are representative of the long term trend direction but not the magnitude at 10 more wells. The Synoptic Sampling Events results are not representative of the long term trend direction at 10 of 34 wells (e.g., the Synoptic Sampling Events results suggest increasing trends at some locations when the long term trend is actually decreasing). Most of these wells (70%) exhibit seasonality, but there is no consistency in the timing of seasonality at these wells. In summary, the Synoptic Sampling Event results are representative of the long term trend direction (if not the magnitude) at 71% (24 of 34) of the wells.

The relatively good agreement between the trends implied by comparing the Synoptic Sampling Event results to the Seasonal-Kendall trend results suggests nitrate concentrations in the GWMA generally increased between

1992 and 2003. However, the comparison of Synoptic Sampling Event results at individual locations can be misleading due to the variable nature of groundwater nitrate concentrations in the GWMA.

#### 4.4 Largest Changes in Nitrate Concentration

Nitrate concentrations at the 10 wells exhibiting the largest increase in concentration and at the 10 wells exhibiting the largest decrease in concentration were examined further. A discussion of this examination is provided below.

#### 4.4.1 Largest Increases in Nitrate Concentration

#### Largest Increase in Nitrate Concentration

When the 1992 and 2003 Synoptic Sampling Event results are compared, the largest increase in nitrate concentration (32.4 mg/l) appears to have occurred at well UMA273. The reported value from the 1992 synoptic sampling event is 0.10 mg/l. The reported value from the 2003 synoptic sampling event is 32.5 mg/l. However, the reported 1992 concentration and therefore the apparent increase in nitrate concentration at well UMA273 is suspect.

This well was sampled by Portland General Electric (PGE) in March and September from 1981 through 1997. Reported average annual nitrate values from well UMA273 are as follows:

Year	1981	1982	1983	1984	1985	1986	1987	1988	1989
Annual Average	12.0		20 5	40.0	24.5	<b>73</b> 0	52.0	51.0	
Nitrate	12.0	37.5	38.5	40.0	34.5	52.0	53.0	51.0	57.0
Concentration									
(mg/l)									
Year	1990	1991	1992	1993	1994	1995	1996	1997	
Annual Average									
Nitrate	42.5	49.6	50.6	43.5	40.0	44.0	42.5	43.0	
Concentration									
(mg/l)									

As indicated above, PGE reported the nitrate concentration from well UMA273 during 1992 to be 50.6 mg/l. This concentration appears to be consistent with the other annual values reported by PGE for this well. The 17 years of PGE data suggest the 0.1 mg/l value reported by DEQ is inaccurate.

The following table illustrates that the nitrate results reported by DEQ and PGE from other PGE wells are similar.

	UMA271	UMA272	UMA273	UMA274	UMA275
June 23, 1992 nitrate			0.10		
concentration reported by DEQ	26.0	< 0.02	Duplicate $= 0.07$	< 0.02	32.0
Average of March and September					
1992 nitrate concentrations	24.7	< 0.1	50.6	< 0.1	37.2
reported by PGE					

As indicated above, the sampling of well UMA273 during the 1992 synoptic sampling event involved collecting a duplicate sample. Nitrate results from these duplicate samples were 0.10 and 0.07 mg/l. The similarity of these results suggests that the reported nitrate values are unlikely to be a transcription error. In addition, other parameters analyzed from these samples show similar comparability. The similarity of nitrate results reported by DEQ and PGE from the other four PGE wells sampled in 1992 suggests UMA273 was not mislabeled as another PGE well. The cause of the discrepancy between nitrate values reported by DEQ and PGE for well UMA273 is unknown. Therefore, the largest apparent increase in nitrate concentrations is suspected to be an error due to an unrealistically low concentration reported by DEQ in 1992.

#### Second Largest Nitrate Increase

When the 1992 and 2003 Synoptic Sampling Event results were compared, the second largest increase in nitrate concentration (28.3 mg/l) occurred at well UMA203. The reported value from 1992 is 0.37 mg/l. The reported value from 2003 is 28.7 mg/l. Well UMA203 is located within the Ammunition Demolition Area of the Umatilla Chemical Depot. A brief contamination assessment history of the area is provided below.

The U.S. Army completed a site-wide Remedial Investigation and Feasibility Study (RI/FS), to determine the nature and extent of contamination, at the Depot in 1992. Seven areas of contamination were identified. The Ammunition Demolition Area (ADA), located along the western boundary of the Depot, has been in use since 1945 for storage, demolition, disposal, and disassembly operations. The ADA was identified during the 1992 Remedial Investigation to have soil contamination consisting of metals (primarily lead, cadmium, and chromium), explosive ordnance chemicals, and unexploded ordnance. Groundwater contamination was not identified at the ADA. Due to the type of historical disposal activities at the ADA, a large degree of variability may be expected from unburned residues.

The EPA Region X web site (current as of November 2005) states "the remedy, selected in July 1994, included excavation, solidification/stabilization, and on-site landfill disposal of 30,000 tons of soil contaminated with metals and explosives, off-site removal of unexploded ordnance (UXO), and implementation of institutional controls to prevent public access to the area. In early 1997, surface clearance of UXO was completed and treatment of soils was completed in 2002. Work to map subsurface UXO and refined cost estimates for clearance of subsurface UXO have also been completed. Subsurface clearance of UXO remains to be completed."

Groundwater nitrate data from the 1980's presented in a 1989 Remedial Investigation indicate some ADA wells exhibited low levels (< 3 mg/l) of nitrate while one well (Well 001) exhibited nitrate concentrations ranging from 2 to 26 mg/l. Due to a lack of groundwater nitrate data available for well UMA203, further evaluation of this apparent increase in nitrate concentration was not possible.

#### Changes at Umatilla Chemical Depot Ammunition Demolition Area Wells

It is interesting to note that the changes in nitrate concentrations at the 11 ADA wells exhibited considerable variability including an approximately equal number of wells exhibiting significant increases, significant decreases, and no significant change. The changes in nitrate concentrations at these 11 wells are as follows:

- 4 of 11 showed no significant change or nitrate was not detected in 2003,
- 3 of 11 showed significant decreases (1.8 mg/l, 2.8 mg/l, and 19.6 mg/l (the third largest decrease)),
- 4 of 11 showed significant increases (0.71, 4.0 mg/l, 8.5 mg/l, and 28.3 mg/l (the second largest increase).

#### 4.4.2 Largest Decreases in Nitrate Concentration

When the 1992 and 2003 Synoptic Sampling Event results were compared, the two largest decreases in nitrate concentration (43.4 mg/l and 39.7 mg/l) occurred at wells located within the Explosives Washout Lagoon Area of the Umatilla Chemical Depot. Nitrate concentrations decreased 43.4 mg/l at well UMA225 (from 52 mg/l in 1992 to 8.59 mg/l in 2003). Similarly, the nitrate concentrations decreased 39.7 mg/l at well UMA224 (from 47 mg/l in 1992 to 7.33 mg/l in 2003). Both wells UMA225 and UMA224 are located within approximately 100 feet of one of the three extraction wells used to remediate the groundwater contaminated with explosives (described below). Additional data were not available to substantiate these apparent dramatic decreases in nitrate concentrations.

In 1994, a method was selected to clean up the Explosives Washout Lagoon Area. It included a groundwater pump and treat system that uses granular activated carbon (GAC) to reduce the level of contamination in a 350-acre explosives-contaminated groundwater plume. The Army finished building and began operating the 1500-gallon per minute system in early 1997. Explosives-laden GAC is treated by off-site thermal regeneration. The

system reinjects clean groundwater at the site, and its operation is estimated to be necessary for 27 years. Work is currently being done to optimize the system.

The pump and treat system is not designed to treat nitrate. In fact, nitrate concentrations in the treatment system influent and effluent are reportedly essentially equal suggesting no significant biological degradation. However, nitrate concentrations in the vicinity of extraction well EW-3 (including at wells UMA224 and UMA225) appear to be decreasing. If the apparent reduction in nitrate concentrations is genuine, it may be attributable to dilution by "cleaner" water entering the area influenced by the pumping well.

#### 4.4.3 Other Wells Exhibiting Significant Changes in Nitrate Concentration

Eight of the ten wells exhibiting the largest increase, and six of the ten wells exhibiting the largest decrease are regularly sampled wells. Five of these wells are part of DEQ's bi-monthly network, and are discussed in Section 4.3.2. Eight of these wells are monitoring wells located at food processor land application sites, and are sampled quarterly. A comparison was made between the two Synoptic Sampling Event results from the food processor land application site wells versus other data collected from these wells. A discussion of this comparison is provided below.

#### Wells Exhibiting The Largest Significant Nitrate Increases

As indicated above, 8 of the 10 wells exhibiting the largest increase in nitrate concentrations are regularly sampled wells. 5 of these 8 are food processor land application site monitoring wells. When the 1992 and 2003 results are compared to the entire data set from these wells, the following observations are made:

- At 4 of the 5 wells, the Synoptic Sampling Event results are representative of both long term trend direction and magnitude.
- The Synoptic Sampling Event results are representative of the long term trend direction but not the magnitude at the remaining well.

Therefore, the Synoptic Sampling Event results are representative of the long term trend direction (if not the magnitude) at all 5 of the wells. These observations indicate the changes in nitrate concentrations between the two Synoptic Sampling Events at wells exhibiting the largest significant nitrate increases are generally consistent with the Seasonal Kendall trend results.

#### Wells Exhibiting The Largest Significant Nitrate Decreases

As indicated above, 6 of the 10 wells exhibiting the largest decrease in nitrate concentrations are regularly sampled wells. 4 of these 6 are food processor land application site monitoring wells. When the 1992 and 2003 results were compared to the entire data set from these wells, the following observations were made:

- At 1 of the 4 wells, the Synoptic Sampling Event results are representative of both long term trend direction and magnitude.
- At 2 of the 4 wells, the Synoptic Sampling Event results are representative of the long term trend direction but not the magnitude.
- The Synoptic Sampling Event results are not representative of the long term trend direction at the remaining well.

Therefore, the Synoptic Sampling Event results are representative of the long term trend direction (if not the magnitude) at 3 of the 4 wells. These observations indicate the changes in nitrate concentrations between the two Synoptic Sampling Events at wells exhibiting the largest significant nitrate decreases are generally consistent with the Seasonal Kendall trend results.

#### 4.5 Nitrate versus Depth to Water

Figure 4-4 is a plot of nitrate concentration versus depth to water. Depth to water was measured in 61 monitoring wells (including 6 alluvial aquifer well nests) that were sampled for nitrate (45% of the wells sampled). 58 of these 61 wells were alluvial aquifer wells; three were basalt aquifer wells. Depth to water was not measured in the other wells sampled because they were plumbed into a water delivery system and the well casings were not accessible. Monitoring wells typically are screened at or near the water table. Therefore, depth to water measurements in monitoring wells are estimates of the thickness of the unsaturated zone.

The box plot of depth to water levels on the right side of Figure 4-4 indicates the water levels ranged from 3.86 to 157 feet below land surface (fbls), averaged about 54 fbls, and half of the measurements were between approximately 20 and 80 fbls.

Depth to water levels and nitrate concentrations at the 6 well nests sampled are also indicated in Figure 4-4. Nitrate was detected in all 12 of these wells. As indicated in Figure 4-4, nitrate concentrations decreased with depth in 5 of the 6 well nests.

Nitrate was detected in 59 of these 61 wells (97% of wells with water levels measured). The scattered pattern of data in Figure 4-4 suggests there is no strong relationship between nitrate concentration and depth to water. The correlation coefficients between nitrate and depth to water are indicated in Figure 4-4 and reiterated below:

- Tau = 0.02 (at 18% significance level) for nitrate vs. depth to water in all 61 wells indicating a statistically insignificant, very weak positive correlation.
- Tau = 0.05 (at 41% significance level) for nitrate vs. depth to water in the 58 alluvial wells indicating a statistically insignificant, very weak positive correlation.
- Tau = 1.0 (at 70% significance level) for nitrate vs. depth to water in the 3 basalt wells indicating a statistically insignificant, very strong positive correlation.

The overall decrease in nitrate concentrations with depth to water at the well nests indicated in Figure 4-4 is not consistent with the area-wide correlation coefficient (which indicated a statistically insignificant very weak positive relationship). Additional discussion of this inconsistency is provided in Section 4.7.

#### 4.6 Nitrate versus Total Well Depth

Figure 4-5 is a plot of nitrate concentration versus basalt well depth. Well depths for the 12 "basalt" wells (i.e., the 7 known basalt wells, 4 presumed basalt wells, and 1 alluvial & basalt well) range from 44 to 565 feet and average 110 feet. One of the twelve "basalt" wells had no detectable perchlorate. This well was also the deepest well tested (565'). Basalt wells with detectable nitrate ranged from 44 to 175 feet deep. For those basalt wells with nitrate detected, there appears to be a relationship between decreasing nitrate concentration with increasing screen (or open hole) depth (Figure 4-5).

Figure 4-6 is a plot of nitrate concentration versus total well depth. Total well depth is known for 130 of the 137 wells tested (118 alluvial wells and 12 basalt wells).

In general, the box plots of total well depth (Figure 4-6) indicate total depth in the basalt wells is deeper than the total depth of alluvial wells. Nitrate was detected in 125 of these 132 wells (95% of wells with known total depths). The scattered pattern of data in Figure 4-6 suggests there is no strong relationship between nitrate concentration and total well depth.

Correlation coefficients suggest different relationships between different groups of wells (Figure 4-6). The correlation coefficient between nitrate concentrations and total depth of all wells is low: Kendall's Tau is low (-0.15) and statistically insignificant. The correlation coefficient of nitrate concentrations and alluvial well depths is also low (0.05) and statistically insignificant. The strongest correlation coefficient is between nitrate concentrations and basalt well depths: Kendall's Tau is moderately strong (-0.58,) and statistically significant (Figure 4-6).

The overall decrease in nitrate concentrations with well depth at the well nests as indicated in Figure 4-6 is not consistent with the area-wide correlation coefficient (which indicated a statistically insignificant very weak positive relationship). Additional discussion of this inconsistency is provided in Section 4.7.

In summary, the information described above shows the following:

- A statistically significant, moderately strong <u>negative</u> correlation exists between nitrate concentrations and total depth of the 12 basalt wells. This statistic corroborates the idea of decreasing nitrate concentrations with increasing basalt well depth suggested by Figure 4-5.
- A statistically insignificant, very weak positive correlation exists between nitrate concentrations and total depth of the 118 alluvial wells. This statistic suggests there is little influence of well depth on nitrate concentrations in the alluvial aquifer.
- The decrease in nitrate concentrations with depth illustrated at 5 of the 6 well nests is consistent with known nitrate sources (i.e., they are all at or near land surface) and may reflect an actual relationship of decreasing nitrate concentrations with increasing depth in the alluvial aquifer.
- A statistically insignificant, very weak negative correlation exists between nitrate concentrations and total depth of all 130 wells. These statistics suggest there is no influence of well depth on nitrate concentrations if aquifer is not taken into consideration.

#### 4.7 Summary of Nitrate Data Evaluation

Based on (1) a direct comparison of Synoptic Sampling Event results, (2) an evaluation of "significant changes" in nitrate concentrations between the two Events, and (3) a comparison of Seasonal-Kendall trend results to Synoptic Sampling Event results, it is concluded that nitrate concentrations in the GWMA generally increased between 1992 and 2003.

There is no consistent timing of seasonal fluctuations at the network wells. In other words, nitrate concentrations do not peak at the same time of year at all wells. There is a high degree of variability in the magnitude of seasonal nitrate fluctuations so it is not possible to account for seasonality when interpreting the change in observed nitrate concentrations between June/July 1992 and September 2003.

The largest verifiable increase in nitrate concentration occurred at a well located in the Umatilla Chemical Depot Ammunition Demolition Area. There was insufficient data to determine the cause of the increase. The largest decreases in nitrate concentrations occurred at two wells within the Explosives Washout Lagoon remediation area at the Umatilla Chemical Depot. While the groundwater remediation system is not designed to treat nitrate, nitrate concentrations in the vicinity of at least one extraction well appear to be decreasing as a side effect of the remediation.

The changes in nitrate concentrations at the Umatilla Chemical Depot Ammunition Demolition Area exhibited considerable variability including an approximately equal number of wells exhibiting significant increases (including the second largest increase), significant decreases (including the third largest decrease), and no significant change.

The most robust nitrate correlations (which were moderately strong) suggest:

- Nitrate increases as conductivity, calcium, magnesium, perchlorate, chloride, or sulfate concentrations increase, and
- Nitrate concentrations decrease as basalt well depth increases.

The correlation coefficients between nitrate and depth to water or well depth in the alluvial aquifer suggest statistically insignificant weak or very weak positive correlations (i.e., concentrations increase with depth). These correlation coefficients quantify the area-wide relationship of nitrate concentration with depth. However, comparing nitrate concentrations at the six alluvial well nests allows a more localized look at changes in nitrate concentrations with depth.

Nitrate <u>decreases</u> as the depth to water or well depth increases in 5 of 6 well nests (nitrate concentrations were essentially equal in the other well nest). Therefore, the overall decrease of nitrate concentrations with depth at the well nests is not consistent with the area-wide correlation coefficient. However, the observed decrease in nitrate concentrations with increasing depth at the well nests is consistent with known nitrate sources and the

groundwater flow system (i.e., nitrate is leached to groundwater from sources at or near land surface where it is then diluted through advection and dispersion) and may reflect an actual relationship of decreasing nitrate concentrations with increasing well depth in the alluvial aquifer. Alluvial aquifer heterogeneity, variable nitrate loading, and variable hydraulic loading likely cause variations in the vertical distribution of nitrate across the area. This variability may be the cause of the weak correlation coefficient which does not reflect the observed decrease in nitrate concentrations at the well nests.

## 5.0 PERCHLORATE EVALUATION

The purpose of this evaluation was to gain insight into the occurrence, distribution, and significance of perchlorate concentrations detected during the 2003 LUB GWMA Synoptic Sampling Event. The evaluation consisted of summarizing perchlorate concentrations by well type, as well as evaluating potential relationships with other groundwater chemistry parameters and hydrogeological aspects such as total depth, depth to water, and aquifer tapped. Results of the evaluation are discussed below.

#### 5.1 Perchlorate Background

The following background information on perchlorate includes a discussion of potential sources of perchlorate, the health risks of perchlorate, perchlorate treatment options, and continuing research topics. Sources of additional information on both nitrate and perchlorate are in Appendix 2.

#### 5.1.1 Sources of Perchlorate

Perchlorate can be a naturally occurring chemical in the environment or it can be manufactured for industrial use. When it is man-made, it is used primarily as an oxidizer in rocket and missile fuels and explosives. It is also used in highway safety flares, air bag inflation systems, fireworks, matches, some paints and enamels, electroplating and medical procedures (ITRC, 2005). It is also found as a manufacturing byproduct and as a breakdown product in other materials. For example, it is a byproduct of the manufacturing of sodium chlorate which is used in some herbicides (ITRC, 2005). It is also a breakdown product of sodium hypochlorite, which is an industrial sanitizing solution at higher strengths (i.e., used for the disinfection of drinking water and sewage effluent) and used as household bleach at lower strengths (MDEP, 2005). Additional potential sources of perchlorate are being identified through ongoing research throughout the world.

Perchlorate can be naturally occurring. The most well known deposit is a caliche deposit in the Atacama desert of Chile. Perchlorate also occurs in geologic deposits from other parts of the world, including Canada and the U.S. It is unknown if perchlorate is found naturally in the caliche deposits of the LUB GWMA. The Chilean caliche also contains nitrate so it has been exported for use as a fertilizer, as saltpeter used in gunpowder, and as a feedstock to making nitric acid, explosives, fireworks, and other products for over 100 years.

Widespread, low levels of perchlorate have been detected in a 56 county study area in Texas and New Mexico. Researchers concluded that no single anthropogenic source could have caused the widespread occurrence of perchlorate. Furthermore, they concluded that "it is the strong opinion of this research team that atmospheric production and/or surface oxidative weathering is the source of the perchlorate" (Jackson, et.al, 2003).

Recent investigations suggest perchlorate may form through natural atmospheric reactions of marine aerosol and ozone, although the exact mechanism is unknown (ITRC, 2005). Another theory suggests that lightning may play a role in the creation of perchlorate in the atmosphere, but this theory has not been confirmed (Dasgupta, et. al., 2005 and Jackson et. al., 2003). One possible explanation for the occurrence of perchlorate in caliche deposits is that precipitation containing trace levels of perchlorate falls to the earth, with some infiltrating the soil. In arid areas with high evaporation rates, the perchlorate ion is concentrated in groundwater and can be incorporated into certain geologic formations such as playa deposits, caliche-containing soils, dry lakebeds, and evaporite deposits (Orris, 2004). The United States Geological Survey (USGS) is studying perchlorate in the environment, determine which geologic materials contain perchlorate, and confirm the rate, concentration, and pervasiveness of perchlorate in precipitation and groundwater (ITRC, 2005). Research also continues into analytical forensic techniques which may permit the fingerprinting of detected perchlorate to determine whether the source is natural or man-made and to what extent each source type is represented (ITRC, 2005).

#### 5.1.2 Health Risk of Perchlorate

Perchlorate disrupts iodine uptake in the thyroid gland and can therefore, interfere with thyroid hormone production. High levels of perchlorate exposure can adversely affect iodide and thyroid hormone levels, which are essential for proper physical and mental development as well as overall metabolism. Fetuses and preterm

newborns constitute the most sensitive populations although infants and developing children are also considered sensitive populations. People who have compromised thyroid function resulting from conditions that reduce thyroid hormone production and people who are iodide-deficient also constitute potentially sensitive populations (NAS, 2005).

There currently is no federal or Oregon drinking water standard for perchlorate. Some states have adopted advisory levels ranging from 1 to 18 micrograms per liter ( $\mu$ g/l). A few states are in the process of setting drinking water standards. There is ongoing national debate about what level of perchlorate is safe. On January 10, 2005, the National Academy of Sciences (NAS) released their report on the health affects of perchlorate exposure. Based on the NAS report, perchlorate in drinking water should not exceed 24.5  $\mu$ g/l if 100 percent of a person's perchlorate exposure is through drinking water. This would be considered the highest concentration of perchlorate in drinking water that is not expected to pose any significant risk to human health. In addition to water, perchlorate has also been found in lettuce, cow milk, human breast milk, cantaloupe, and other crops. Some studies indicate it bioaccumulates in milk and some crops. If the additional exposures from these other sources are included, the level that would be considered "safe" in drinking water would be lower than 24.5  $\mu$ g/l. In January 2006, EPA published a Preliminary Remediation Goal of 24.5  $\mu$ g/l for perchlorate in drinking water. In March 2006, Massachusetts proposed a perchlorate drinking water standard and cleanup standard of 2  $\mu$ g/l.

#### 5.1.3 Treating Drinking Water for Perchlorate

Two types of treatment systems are currently used elsewhere to treat perchlorate in water at the levels found in this geographic area: anion exchange resins and reverse osmosis systems. Information on the full range of treatment systems for perchlorate is available at:

http://www.clu-in.org/contaminantfocus/default.focus/sec/perchlorate/cat/Treatment\_Technologies/

In the reverse osmosis treatment method, water is forced through a semi-permeable polymer membrane, leaving behind dissolved salts that are unable to penetrate the membrane. The concentrate contains rejected dissolved matter, including the perchlorate. Reverse osmosis treatment systems used for removal of perchlorate in water should be certified under the National Sanitation Foundation/American National Standards Institute (NSF/ANSI) Standard 58: Reverse Osmosis Drinking Water Treatment Systems. Information on these systems is available at:

http://www.nsf.org/consumer/drinking\_water/perchlorate\_reduction.asp?program=WaterTre

The National Sanitation Foundation website (<u>www.nsf.org</u>) provides a list of reverse osmosis units that have been independently verified to reduce perchlorate.

With the anion exchange resin technique, perchlorate is replaced by an innocuous anion, usually chloride in the water. Different types of resins can be targeted specifically for the removal of perchlorate and nitrates from water. General water chemistry is useful to know, as other common ions present in water, such as sulfate, may affect the longevity of the resins. Information on this treatment method is available at: <a href="http://purolite.biz/POU\_POE\_Perchlorate\_Removal.pdf">http://purolite.biz/POU\_POE\_Perchlorate\_Removal.pdf</a>

Any water treatment system requires routine maintenance and testing to ensure that they are working properly.

#### 5.1.4 Continuing Research

The wide spread, low level detection of perchlorate during the 2003 LUB GWMA sampling event spurred additional investigations into the extent of the affected area and potential effects on agriculture. Additional information on these topics is discussed below.

#### 5.1.4.1 Extent of Affected Area

The 2003 sampling event was not designed to delineate the full extent of perchlorate occurrence. Instead, perchlorate was added to the area-wide analysis as a first screen to determine if perchlorate was generally present in the GWMA. Perchlorate was found to be present in approximately half of the samples tested. Subsequent sampling events of more limited geographic scope have been conducted to fill in some of the data

gaps, and to evaluate temporal variability in perchlorate concentrations. The full extent of the affected area is not currently known. Additional sampling outside the GWMA would be needed to determine the full extent of the affected area.

#### 5.1.4.2 Effect on Agriculture

The effect on irrigated agriculture is an emerging research area and the meaning of the limited results collected to date is being debated. DEQ, EPA, the Oregon Department of Human Services (DHS), the Oregon Department of Agriculture, and Oregon State University are working together to help answer questions about perchlorate effects on agriculture. DHS has conducted limited sampling of milk and crops in the area but results were not available at the time of publication of this document.

#### 5.2 Perchlorate Detections

Table 5-1 summarizes the perchlorate detections in the wells sampled. The detection limit for these samples was  $1.0 \ \mu g/l$ . Censored data (i.e., those results reported as less than  $1.0 \ \mu g/l$ ) are not included in Table 5-1. Part (a) is a table that summarizes the perchlorate detections by well type. Part (b) is a box plot that summarizes all the perchlorate detections. As indicated in Table 5-1, perchlorate was detected at 72 wells, and was not detected at 61 wells. The minimum perchlorate concentration detected was  $1.01 \ \mu g/l$ . The maximum perchlorate concentrations exceeded  $8 \ \mu g/l$ . Half of the detections were between 1.61 and 4.91  $\mu g/l$ . The median concentration was  $2.56 \ \mu g/l$ . The average concentration was  $3.87 \ \mu g/l$ .

It is interesting to note that each well type that had perchlorate detections exhibited very similar median perchlorate concentrations. This is despite the fact that the seven highest nitrate concentrations, and sixteen of the twenty highest perchlorate concentrations were from monitoring wells (the remaining four were from domestic wells). This may be due, in part, to the fact that monitoring wells were the most frequently sampled well type (46% of all wells). However, domestic wells were also a large percentage (40%) of wells sampled. Perhaps a larger contributing factor is that monitoring wells are typically designed to screen the shallowest portion of the water table, most often within the alluvial aquifer. These wells are also frequently low yielding wells. Other types of wells (especially irrigation wells) are commonly drilled to a depth sufficient to produce a desired quantity of water. In this area, large yielding wells are often drilled into the deeper basalt aquifer. The fact that monitoring wells exhibited the highest perchlorate concentrations would be consistent with a perchlorate source that is close to land surface, and/or associated with the alluvial rather than basalt aquifer. Alternatively, monitoring wells may be exhibiting the highest perchlorate concentrations because their screens are close to the evaporative surface of the water table.

#### 5.3 Perchlorate Distribution

Figure 5-1 is map depicting perchlorate results from the sampling event. A color-coded symbol is located at each well location indicating the perchlorate concentration at that well. As indicated in Figure 5-1, there does not appear to be a classic "contaminant plume" emanating from a particular source. Instead, perchlorate concentrations are, for the most part, scattered throughout the study area. It is, however, interesting to note that perchlorate concentrations were generally not detected in wells located within the flood plains of the Umatilla River and Butter Creek while 23 of the 25 highest concentrations were in wells outside the flood plains. This suggests that perchlorate concentrations may be diluted by the higher volume of water moving through flood plain sediments versus other portions of the alluvial aquifer.

#### 5.4 Perchlorate Correlations

The data were evaluated for correlation between all 14 analytes. Figure 5-2 illustrates the 6 strongest correlations between perchlorate and some other analyte.

There is no "strong" correlation between perchlorate and any other analyte. There are, however, moderately strong correlations. As illustrated in Figure 5-2, the strongest perchlorate correlations were with nitrate and chloride (tau = 0.51). The next strongest perchlorate correlations were with bromide (tau = 0.47), magnesium (tau = 0.44), sulfate (tau = 0.40), and calcium (tau = 0.35).

Perhaps it should not be surprising that there is no strong correlation between perchlorate and other analytes such as nitrate. Five sources of nitrate have been identified in the LUB GWMA (i.e., irrigated agriculture, densely located septic systems, land application of food processing wastewater, dairies and feedlots, and the Umatilla Chemical Depot bomb washout lagoons). These sources of nitrate contribute different types and/or amounts of other constituents (e.g., chloride) to groundwater. The source(s) of perchlorate in the LUB GWMA have not been confirmed.

#### 5.5 Perchlorate versus Aquifer

Perchlorate occurrence in the alluvial and basalt aquifers was evaluated. The aquifer tapped by most wells sampled is known from well logs. The aquifer tapped by some wells is presumed from well depth and location. The aquifer tapped by one well sampled is unknown.

Approximately 120 alluvial aquifer wells were sampled while approximately 12 basalt aquifer wells were sampled. Perchlorate was detected in these wells as follows:

- perchlorate was detected in 64 of 119 (54%) of known alluvial aquifer wells
- perchlorate was detected in the 1 well presumed to tap the alluvial aquifer
- perchlorate was detected in 4 of 7 (57%) known basalt aquifer wells
- perchlorate was detected in 2 of 4 (50%) presumed basalt aquifer wells
- perchlorate was not detected in the 1 well known to tap both the alluvial and basalt aquifers
- perchlorate was detected in the 1 well of unknown aquifer

In summary, perchlorate was detected in about half of the 120 alluvial wells and half of the 12 basalt wells sampled.

#### 5.6 Perchlorate versus Nitrate

The relationship between perchlorate and nitrate concentrations in the alluvial and basalt aquifers was evaluated in two ways: plotting perchlorate versus nitrate concentrations by aquifer, and calculating correlation coefficients on these variables. Results of these evaluations are discussed below.

#### 5.6.1 Perchlorate versus Nitrate in Alluvial Wells

Figure 5-3 is a plot of perchlorate concentration versus nitrate concentration in the 119 alluvial wells analyzed for both perchlorate and nitrate. The correlation coefficient between perchlorate and nitrate in alluvial wells (0.45) is shown in Figure 5-3 and indicates there is a statistically significant, moderately strong positive correlation. The lack of a "strong" correlation is not surprising because (as indicated in Section 5.4) there are multiple nitrate sources and an unknown number of perchlorate sources in the LUB GWMA. It is interesting to note that no alluvial groundwater samples with less than 3 mg/l nitrate had detectable perchlorate (Figure 5-3). These observations suggest that alluvial wells with elevated nitrate concentrations are more likely to have detectable perchlorate concentrations. It is worth noting that poorly constructed wells and older wells with deteriorating seals can allow shallower (sometimes poorer quality) water to enter a well presumably tapping a deeper (sometimes better quality) portion of the aquifer system.

#### 5.6.2 Perchlorate versus Nitrate in Basalt Wells

Figure 5-4 is a plot of perchlorate concentration versus nitrate concentration in the 12 basalt wells. The correlation coefficient between perchlorate and nitrate in basalt wells (0.63) is included in Figure 5-4 and indicate there is a statistically significant, moderately strong positive correlation. With one exception (well UMA047), perchlorate was only detected in basalt wells with > 30 mg/l nitrate (Figure 5-4). UMA047 also plots differently than other basalt wells on a Piper diagram indicating its general chemistry signature is different from other basalt wells. Wells with nitrate concentrations in excess of 30 mg/l are very likely influenced by land surface activities. This observation is consistent with a perchlorate source and a nitrate source that are close to land surface, and/or associated with the alluvial rather than basalt aquifer. This observation also suggests that basalt wells with elevated nitrate concentrations are more likely to have detectable perchlorate

concentrations. Again, it is worth noting that poorly constructed wells and older wells with deteriorating seals can allow shallower (sometimes poorer quality) water to enter a well presumably tapping a deeper (sometimes better quality) portion of the aquifer system.

#### 5.7 Perchlorate versus Depth to Water

Figure 5-5 is a plot of perchlorate concentration versus depth to water. Depth to water was measured in 61 monitoring wells that were sampled for perchlorate (45% of the wells sampled). 58 of these 61 wells were alluvial aquifer wells; three were basalt aquifer wells. Depth to water was not measured in the other wells sampled because they were plumbed into a water delivery system and the well casings were not accessible. Monitoring wells typically are screened at or near the water table. Therefore, depth to water measurements in monitoring wells are estimates of the thickness of the unsaturated zone.

The box plot of depth to water levels on the right side of Figure 5-5 indicates the water levels ranged from 3.86 to 157 feet below land surface (fbls), averaged about 54 fbls, and half of the measurements were between approximately 20 and 80 fbls.

Perchlorate was detected in 36 of these 60 wells (60% of wells with water levels measured). The scattered pattern of data in Figure 5-5 suggests there is no strong relationship between perchlorate concentration and depth to water. The correlation coefficients between perchlorate and depth to water are indicated in Figure 5-5 and reiterated below:

- Tau = 0.19 (at 96% significance level) for perchlorate vs. depth to water in all 61 wells indicating a statistically significant, weak positive correlation.
- Tau = 0.21 (at 97% significance level) for perchlorate vs. depth to water in the 58 alluvial wells indicating a statistically significant, weak positive correlation.
- Tau = 0.33 (at 0% significance level) for perchlorate vs. depth to water in the 3 basalt wells indicating a statistically insignificant, moderately strong positive correlation.

The overall decrease in perchlorate concentrations with increasing depth at the well nests is not consistent with the area-wide correlation coefficient (which indicates a statistically significant, weak positive correlation). Additional discussion of this inconsistency is provided in Section 5.12.

#### 5.8 Perchlorate versus Total Well Depth

Figure 5-6 is a plot of perchlorate concentration versus basalt well depth. Well depths for the 12 "basalt" wells (i.e., the 7 known basalt wells, 4 presumed basalt wells, and 1 alluvial & basalt well) range from 44 to 565 feet and average 110 feet. Six of the twelve "basalt" wells had no detectable perchlorate. These include 6 of the 8 deepest wells (including the 3 deepest). Basalt wells with detectable perchlorate ranged from 44 to 145 feet deep. For those basalt wells with perchlorate detected, there appears to be a relationship between decreasing perchlorate concentration with increasing screen depth (Figure 5-6).

Figure 5-7 is a plot of perchlorate concentration versus total well depth. Total well depth is known for 130 of the 137 wells tested (118 alluvial wells and 12 basalt wells). The perchlorate concentrations at the 6 well nests are also indicated in Figure 5-7. Perchlorate concentrations decrease with depth at 3 of the 4 well nests with detectable perchlorate.

In general, the box plots of total well depth (Figure 5-7) indicate total depth in the basalt wells is deeper than the total depth of alluvial wells. Perchlorate was detected in 69 of these 130 wells (53% of wells with known total depths). The scattered pattern of data in Figure 5-7 suggests there is no strong relationship between perchlorate concentration and total well depth.

Correlation coefficients suggest different relationships between different groups of wells (Figure 5-7). The correlation coefficient between perchlorate concentrations and total depth of all wells is lowest: Kendall's tau is very weak (0.10) and statistically insignificant. The correlation coefficient of perchlorate concentrations and

alluvial well depths is stronger and has a higher significance levels: Kendall's tau is weak (0.15) and statistically significant. The strongest correlation coefficient is between perchlorate concentrations and basalt well depths: Kendall's tau is moderately strong (-0.50,) and statistically significant (Figure 5-7).

The overall decrease in perchlorate concentrations with increasing depth at the well nests is not consistent with the area-wide correlation coefficient (which indicates a statistically significant, weak positive correlation). Additional discussion of this inconsistency is provided in Section 5.12.

#### 5.9 Temporal Variation of Perchlorate

Based on the limited data set of perchlorate results up through September 2003, there appears to be little or no temporal variability of perchlorate concentrations in groundwater.

For example, the Port of Morrow well MW-15 was sampled in June 2003 and also in September 2003. The June 2003 sample had a reported value of  $4.1 \mu g/l$ . The September 2003 sample had a reported value of  $4.12 \mu g/l$ .

The 10 wells at the Umatilla Chemical Depot Ammunition Demolition area exhibited similar results, although the detection limits between the two sampling events was significantly different (the detection limit was 5  $\mu$ g/l in August 2001 and 1  $\mu$ g/l in September 2003). A comparison of perchlorate results from these two sampling events indicates:

- 4 wells had undetectable perchlorate concentrations both times,
- 3 wells exhibited  $< 5 \mu g/l$  in 2001, then between 1 and  $2 \mu g/l$  in 2003,
- 3 wells exhibited detectable perchlorate both times with the difference ranging 0.02 to 1.24  $\mu$ g/l and the relative percent difference ranging from <1% to 22%.

As indicated in Section 5.1.4.1, additional groundwater sampling has been conducted since the 2003 Synoptic Sampling Event to better characterize the distribution of perchlorate. As of September 2005, 80 wells had been sampled multiple times with the following results:

- 31 wells had non-detectable perchlorate concentrations for each sampling event (frequently at various detection limits),
- 10 wells had both non-detectable and detectable concentrations (the change in "detectability" at 8 of these 10 wells was due to variable detection limits; e.g., <2.0 and 1.17)
- 39 wells had detectable perchlorate each sampling event.
  - o 24 of these 39 had a relative percent difference of  $\leq 20\%$
  - o 33 of these 39 had a range of  $\leq 2 \mu g/l$
  - 17 of these 39 increased in concentration
  - o 16 of these 39 decreased in concentration
  - 4 of these 39 fluctuated in concentration
  - o 2 of these 39 showed no change in concentration

These additional data suggest there is no consistent temporal pattern of perchlorate concentrations.

#### 5.10 General Water Quality versus Perchlorate Occurrence

Wells at 135 locations were sampled for major ions. Stiff diagrams were constructed with the sampling results. Stiff diagrams plot major ion concentrations on a system of four parallel axes extending to each side of a vertical zero axis. Concentrations (in milliequivalents per liter) of four cations are plotted to the left of zero, while four anions are plotted to the right of zero. A line is drawn to connect the points producing an irregular polygonal shape determined by the gross chemistry of the water. The shape of the Stiff diagram is then used as an indication of general water composition. The width of the pattern is an approximate indication of total ionic content (i.e., total dissolved solids). For this study, the cations plotted on the Stiff diagrams include sodium, calcium + potassium, magnesium + aluminum, and iron + manganese. The anions plotted include phosphate + nitrate, sulfate, chloride, and bromide + fluoride.

Figure 5-8 presents the Stiff diagrams of the 20 samples with the highest perchlorate concentrations as well as a selection of Stiff diagrams of samples without detectable levels of perchlorate. As indicated in Figure 5-8, wells with perchlorate detections have wider (or "fat") Stiff diagrams (i.e., higher levels of dissolved anions and cations) while those without perchlorate detections have thinner (or "skinny") Stiff diagrams. There are a few sample locations that are exceptions to this generalization.

The Kendall's Tau correlation coefficient between the electrical conductivity of the water and the perchlorate concentration is 0.40, and is statistically significant at a 99% significance level.

These observations suggests that wells with generally low levels of dissolved ions are more likely to have undetectable amounts of perchlorate, and that wells with elevated levels of dissolved ions are more likely to have detectable perchlorate concentrations.

#### 5.11 Sources of Perchlorate in the LUB GWMA

The source(s) of the widespread, low-level occurrence of perchlorate in the LUB GWMA remains unknown. It is possible that both naturally occurring and man-made sources of perchlorate are contributors. Possible sources of the perchlorate detected in the LUB GWMA include:

- naturally occurring geologic deposits (e.g., caliche),
- atmospheric deposition,
- the historical use of Chilean caliche as source of nitrate fertilizer,
- incomplete combustion of ordnance in Umatilla Chemical Depot's Ammunition Demolition Area,
- activities conducted at the Boardman Bombing Range,
- activities at the Cold Springs Bombing Range (located just southeast of Cold Springs Reservoir),
- activities conducted at the Boeing Jet Engine Test Facility (located approximately 3 miles northwest of Carty Reservoir),
- the use of sodium hypochlorite as an industrial sanitizing solution, growth inhibitor in drip irrigation systems, and/or
- the use of household bleach to "shock treat" wells for bacteria

Based on current data, there does not appear to be a single source for all perchlorate detections within the LUB GWMA. Additional research is needed to identify the perchlorate source(s) in the LUB GWMA.

#### 5.12 Summary of Perchlorate Data Evaluation

Widespread, low-level perchlorate contamination was detected in the LUB GWMA. Perchlorate was detected in almost half of the 133 samples at concentrations ranging from 1.01  $\mu$ g/l to 24.8  $\mu$ g/l, with a median of 1.18  $\mu$ g/l and an average of 2.57  $\mu$ g/l. The full extent of the affected area is not currently known. The source(s) of perchlorate in the LUB GWMA remains unknown, and may include both naturally occurring and man-made sources. However, there does not appear to be a single source of all perchlorate detections in the LUB GWMA. Available data suggest there is no consistent temporal pattern of perchlorate concentrations. Water samples with higher levels of dissolved anions and cations (indicated by higher electrical conductivity and "fat" Stiff diagrams) are more likely to have detectable perchlorate concentrations.

The most robust perchlorate correlations (which were moderately strong) suggest:

- Perchlorate increases as conductivity, calcium, magnesium, nitrate, chloride, bromide, or sulfate concentrations increase, and
- Perchlorate concentrations decrease as basalt well depth increases.

The correlation coefficients between perchlorate and depth to water or well depth in the alluvial aquifer suggest statistically significant weak positive correlations (i.e., concentrations increase with depth). These correlation coefficients quantify the area-wide relationship of perchlorate concentration with depth. However, comparing perchlorate concentrations at the six alluvial well nests allows a more localized look at changes in perchlorate concentrations with depth.

Perchlorate <u>decreases</u> as the depth to water or well depth increases in 3 of the 4 well nests with detectable perchlorate. Perchlorate was not detected at two well nests and increased with depth at the remaining well nest. Therefore, the overall decrease of perchlorate concentrations with depth at the well nests is not consistent with the area-wide correlation coefficient. However, the observed decrease in perchlorate concentrations with increasing depth at the well nests is consistent with suspected perchlorate sources and the groundwater flow system (i.e., perchlorate is leached to groundwater from sources at or near land surface where it is then diluted through advection and dispersion) and may reflect an actual relationship of decreasing perchlorate concentrations with increasing well depth in the alluvial aquifer.

Alluvial aquifer heterogeneity, variable perchlorate loading, and variable hydraulic loading likely cause variations in the vertical distribution of perchlorate across the area. This variability may be the cause of the weak correlation coefficient which does not reflect the observed decrease in perchlorate concentrations at the well nests.

## 6.0 CONCLUSIONS AND RECOMMENDATIONS

#### 6.1 Conclusions

The following conclusions are based on the sampling results and data evaluation of the 2003 Synoptic Sampling Event. These conclusions are grouped according to topic.

Common Ions (Br, Ca, Cl, Fl, Fe, Mg, Mn, K, Na, SO<sub>4</sub>)

- No samples exceeded primary drinking water standards. Fifteen percent of samples exceeded secondary drinking water standards.
- Ninety-one percent of the samples exceeded the 20 mg/l drinking water advisory level for individuals on a restricted sodium diet.
- Other common ions were detected below levels expected to represent a human health concern.

#### **Correlation**

- There is no strong correlation between any of the 14 analytes.
- The strongest correlation is between magnesium and calcium.
- Nitrate and perchlorate exhibited the eighth strongest correlation.

Nutrients (other than nitrate)

- Ammonia + ammonium was detected in 24% of the samples. The maximum concentration was 1.23 mg/l. All ammonia + ammonium concentrations are less than the 30 mg/l lifetime health advisory level for ammonia, and thus, are not expected to represent a human health concern.
- Phosphorus was detected in 91% of the samples. The maximum concentration was 2.98 mg/l. At the concentrations detected, phosphorus is not expected to represent a human health concern because it is not a priority pollutant or known carcinogen.

#### <u>Nitrate</u>

Nitrate Occurrence and Distribution

- Approximately 37% of the samples analyzed exceeded the 10 mg/l nitrate standard while 58% of the samples exceeded the 7 mg/l trigger level for establishing a GWMA. The elevated nitrate concentrations throughout the GWMA represent a human health threat and confirm the need for continued and, where possible, expanded implementation of best management practices to reduce the nitrate loading to the region's groundwater.
- There is no consistent geographic pattern evident in the nitrate concentrations.
- Large differences in nitrate concentrations occur in relatively short distances (e.g., 20 mg/l in approximately ½ mile).

Nitrate Relationships to General Water Quality

- Nitrate does not show a "strong" correlation with any other analyte.
- The strongest nitrate correlation was with calcium. The next strongest nitrate correlations were with magnesium, perchlorate, chloride, sulfate, and potassium.

Nitrate Seasonality

- Nitrate concentrations do not show consistent timing of seasonal fluctuations throughout the network wells.
- Nitrate concentrations show a high degree of variability in the magnitude of seasonal fluctuations.
- It is not possible to account for seasonality when interpreting the change in observed nitrate concentrations between June/July 1992 and September 2003.

#### Changes in Nitrate Concentrations

- Based on (1) a direct comparison of results from the two Synoptic Sampling Events, (2) an evaluation of "significant changes" in nitrate concentrations between the two Events, and (3) a comparison of Seasonal-Kendall trend results to Synoptic Sampling Event results, it is concluded that nitrate concentrations in the GWMA generally increased between 1992 and 2003.
- There is no systematic geographic pattern to changes in nitrate concentrations between 1992 and 2003.
- The largest verifiable increase in nitrate concentration occurred at a well located in the Ammunition Demolition Area of the Umatilla Chemical Depot.
- The largest decreases in nitrate concentrations occurred at two wells within the Explosives Washout Lagoon remediation area at the Umatilla Chemical Depot.
- While the groundwater remediation system is not designed to treat nitrate, nitrate concentrations in the vicinity of at least one extraction well appear to be decreasing as a side effect of the remediation.
- The changes in nitrate concentrations at the Umatilla Chemical Depot Ammunition Demolition Area exhibited considerable variability including an approximately equal number of wells exhibiting significant increases (including the second largest increase), significant decreases (including the third largest decrease), and no significant change.

#### Nitrate Relationships to Hydrogeologic Variables

- There are statistically insignificant correlations between nitrate concentrations and depth to water suggesting there is little influence of depth to water (i.e., unsaturated zone thickness) on nitrate concentrations when considered on an area-wide basis. However, nitrate concentrations decrease with depth at 5 of 6 well nests tested. This decrease in concentration with depth is consistent with known nitrate sources and the groundwater flow system, and may reflect an actual relationship of decreasing nitrate concentrations with increasing well depth in the alluvial aquifer.
- A statistically insignificant, very weak positive correlation exists between nitrate concentrations and total depth of the 118 alluvial wells. This statistic suggests there is little influence of well depth on nitrate concentrations in the alluvial aquifer. However, nitrate concentrations decrease with depth at 5 of 6 well nests tested. This decrease in concentration with depth is consistent with known nitrate sources and the groundwater flow system, and may reflect an actual relationship of decreasing nitrate concentrations with increasing well depth in the alluvial aquifer.
- A statistically significant, moderately strong <u>negative</u> correlation exists between nitrate concentrations and total depth of the 12 basalt wells indicating decreasing nitrate concentrations with increasing basalt well depth.

#### Perchlorate

#### Perchlorate Occurrence and Distribution

- Perchlorate was detected in 46% of the 133 samples analyzed. Concentrations ranged from 1.01 to 24.8 µg/l, with a median concentration of 1.18 µg/l and an average of 2.57 µg/l.
- Perchlorate was detected in about half of the alluvial wells and half of the basalt wells sampled.
- There does not appear to be a classic "contaminant plume" emanating from a particular source. Instead, perchlorate concentrations are, for the most part, scattered throughout the study area.
- Perchlorate was generally not detected in wells located within the flood plains of the Umatilla River and Butter Creek while 23 of the 25 highest concentrations were in wells outside the flood plains. This suggests that perchlorate concentrations may be diluted by the higher volume of water moving through flood plain sediments versus other portions of the alluvial aquifer.
- Monitoring wells exhibited the highest perchlorate concentrations, which would be consistent with a perchlorate source that is close to land surface, and/or associated with the alluvial rather than basalt

aquifer. Alternatively, monitoring wells may be exhibiting the highest perchlorate concentrations because their screens are close to the evaporative surface of the water table.

- The full extent of the perchlorate affected area is not known.
- There is no consistent temporal variability in perchlorate concentrations.

#### Relationships to General Water Quality

- There is no "strong" correlation between perchlorate and any other analyte. There are moderately strong correlations of perchlorate with analytes such as nitrate and chloride.
- The lack of a "strong" correlation is not surprising because there are multiple nitrate sources and an unknown number of perchlorate sources in the LUB GWMA. However, this observation does suggest that wells with elevated nitrate concentrations are more likely to have detectable perchlorate concentrations.
- In general, water samples with higher levels of dissolved anions and cations (indicated by higher electrical conductivity and "fat" Stiff diagrams) are more likely to have detectable perchlorate concentrations. This conclusion is based on the observations that wells with perchlorate detections have "fat" Stiff diagrams (i.e., higher levels of dissolved anions and cations) while those without perchlorate detections have "skinny" Stiff diagrams, and the correlation coefficient between perchlorate and electrical conductivity is moderately strong.

#### Perchlorate Relationships to Hydrogeologic Variables

- There are weak correlations positive (some statistically significant) between perchlorate concentrations and depth to water or total well depth in the alluvial aquifer. However, perchlorate concentrations decrease with depth at 3 of 4 well nests with detectable perchlorate. This decrease in concentration with depth is consistent with suspected perchlorate sources and the groundwater flow system, and may reflect an actual relationship of decreasing perchlorate concentrations with increasing well depth in the alluvial aquifer.
- A statistically significant, moderately strong <u>negative</u> correlation exists between perchlorate concentrations and total depth of the 12 basalt wells indicating decreasing perchlorate concentrations with increasing basalt well depth.

#### Perchlorate Sources

- The source(s) of perchlorate in the LUB GWMA remains unknown.
- It is possible that both naturally occurring and man-made sources of perchlorate are contributors.
- Possible sources of the perchlorate detected in the LUB GWMA include:
  - o naturally occurring geologic deposits (e.g., caliche),
  - o atmospheric deposition,
  - o the historical use of Chilean caliche as source of nitrate fertilizer,
  - o demolition of ordnance in Umatilla Chemical Depot's Ammunition Demolition Area,
  - o activities conducted at the Boardman Bombing Range,
  - activities conducted at the Boeing Jet Engine Test Facility (located approximately 3 miles northwest of Carty Reservoir),
  - o activities at the Cold Springs Bombing Range (located southeast of Cold Springs Reservoir),
  - the use of sodium hypochlorite as an industrial sanitizing solution, growth inhibitor in drip irrigation, and/or
  - o the use of household bleach to "shock treat" wells for bacteria
  - There does not appear to be one single source of all perchlorate detections within the LUB GWMA.
- Additional research is needed to identify the perchlorate source(s) in the LUB GWMA.

## 2003 LUB GWMA Synoptic Sampling Event Report

Health Risk of Perchlorate

- Perchlorate disrupts iodine uptake in the thyroid gland and can therefore interfere with thyroid hormone production. Fetuses, preterm newborns, infants, and developing children are considered to be populations most sensitive to the effects of perchlorate.
- There currently is no federal or Oregon drinking water standard for perchlorate. An NAS report suggests that if 100 percent of a person's perchlorate exposure is through drinking water, 24.5 µg/l perchlorate would be a "safe" level in drinking water. If additional exposures from milk or food are included, the level that would be considered "safe" in drinking water would be lower than 24.5 µg/l. In January 2006, EPA published a preliminary remediation goal of 24.5 µg/l for perchlorate in drinking water.

Perchlorate Treatment

• Anion exchange resins and reverse osmosis systems are currently used elsewhere to treat perchlorate in water at the levels found in the LUB GWMA.

### 6.2 Recommendations

Based on the conclusions stated above, the following recommendations are made:

- It is recommended that implementation of best management practices be continued, and where possible, expanded to reduce the nitrate loading to the region's groundwater.
- Owners of older wells should have their well casings and seals inspected to ensure that no leakage from land surface or leakage between aquifers is occurring. Properly constructed wells may aid in reducing exposure to nitrate and perchlorate.
- Prior to choosing a water treatment system to remove nitrate and/or perchlorate from water, it is recommended that homeowners consult with the various manufacturers and consider re-testing for perchlorate and general water chemistry by a competent and experienced lab. All water treatment systems require routine maintenance to ensure proper treatment.
- Additional research should be conducted into the source(s) of perchlorate in the LUB GWMA.

## 2003 LUB GWMA Synoptic Sampling Event Report

## 7.0 REFERENCES

Dasgupta, P.K., P.J. Nartukekabgim, W.A. Jackson, T.A. Anderson, K. Tian, R.W. Tock, and S. Rajogopalan. 2005. "The Origin of Naturally Occurring Perchlorate: The Role of Atmospheric Processes," Environmental Science and Technology Vol. 39, No. 6, pgs 1569-1575.

DEQ, 1986. Oregon Department of Environmental Quality, Monitoring Section, Laboratory Division, Mode of Operations Manual, 1986.

DEQ, 1991. Oregon Department of Environmental Quality, Quality Assurance Section, Laboratory Division, Field Sampling Reference Guide, June 20, 1991.

DEQ, 1995. Oregon Department of Environmental Quality, 1995. Groundwater Sampling Procedures.

DEQ, 1997. Oregon Department of Environmental Quality, 1997. DEQ Laboratory Field Sampling Reference Guide, Revision 5.0.

DEQ, 2004. 2002/2003 Progress Report for the Lower Umatilla Basin Groundwater Management Area. 33 pgs. Available at <u>http://www.deq.state.or.us/wq/groundwa/LUBGWMgmtArea02\_03ProgRpt.pdf</u>

EPA, 2003. Quality Assurance Project Plan for Lower Umatilla Basin Groundwater Management Area Synoptic Sampling Event 2003. Prepared by U.S. EPA Region 10. 14 pgs.

Helsel, D.R. and R.M. Hirsch, 1992. Statistical Methods in Water Resources. Studies in Environmental Science 49, Elsevier Science B.V. Amsterdam. 529 pgs.

Helsel, D.R., 2005. Nondetects And Data Analysis: Statistics for Censored Environmental Data. John Wiley & Sons, Inc. Hoboken, New Jersey. 250 pgs.

Hem, J.D, 1985. Study and Interpretation of the Chemical Characteristics of Natural Water. USGS Water-Supply Paper 2254. 263 pgs.

Interstate Technology Regulatory Council, 2005. Perchlorate: Overview of Issues, Status, and Remedial Options. September 2005.

Jackson, W.A., K.A. Rainwater, T. Anderson, T.M. Lehman, Tock, R. Hollgagen, and M. Ridley. 2003. "Distribution and Potential Sources of Perchlorate in the High Plains Region of Texas: Final Report Phase 1." Water Resources Center, Texas Tech University

Jackson, W.A., J. Preethi, P. Laxman, K. Tan, P.N. Smith, L. Yu, and T.A. Anderson. 2005. "Perchlorate Accumulation in Forage and Edible Vegetation," Journal of Agricultural Food Chemistry. Vol. 53 pgs. 369-373.

MDEP, 2005. The Occurrence and Sources of Perchlorate in Massachusetts. Draft Report by the Massachusetts Department of Environmental Protection. August 2005.

NAS, 2005. Health Implications of Perchlorate Ingestion. The National Academies Press. Washington, D.C. pgs. 26-27.

Orris, G.J. 2004. "Perchlorate in Natural Minerals and Materials," USGS Quarterly Report (April)

### Table 3-1 Summary of Results 2003 LUB GWMA Synoptic Sampling Event Report

					20		SWINA Sy	ioptic Samp	bling Event Re	pon					
Statistical Method Used on Censored Data	Parameter	Ammonia + Ammonium	Bromide	Calcium	Chloride	Fluoride	Iron	Magnesium	Manganese	Nitrate- Nitrogen	Perchlorate	Phosphorus	Potassium	Sodium	Sulfate
	Units	mg/l	mg/l	mg/l	mg/l	mg/l	mg/l	mg/l	mg/l	mg/l	µg/l	mg/l	mg/l	mg/l	mg/l
	# samples (1)	134	133	135	133	133	135	135	135	134	133	135	135	135	133
	% nondetectable	76%	74%	0%	0%	0%	42%	0%	61%	4%	46%	9%	0%	0%	0%
Ħ	Minimum	0.05	0.1	11.1	3.68	0.0802	0.005	5.6	0.001	0.025	0.5	0.005	2.59	6.5	0.667
<u>.</u>	Median	0.05	0.1	64.6	27	0.269	0.017	23.3	0.001	7.77	1.14	0.0532	6.7	40.8	36.8
u	Mean	0.09	0.24	70.12	46.64	0.32	0.27	26.63	0.039	12.97	2.33	0.11	7.07	48.87	54.63
acti	Maximum	1.23	2.09	227	229	1.48	6.52	84.9	0.950	51.1	24.8	2.98	14.6	239	253
Substitution of one-half the detection limit	Standard Deviation	0.12	0.35	39.8	46.3	0.19	0.95	15.4	0.136	13.2	3.29	0.30	2.67	35.2	49.8
e-half t	Inter Quartile Range	0.02	0.10	47.8	47.0	0.17	0.07	16.8	0.008	15.3	2.25	0.08	3.93	34.2	48.9
ũ	Variance	6.79	0.13	1580	2145	0.04	0.89	237	0.02	174	10.8	0.09	7.12	1236	2484
of	Skewness	57.77	3.23	1.09	1.92	2.62	5.42	1.37	5.05	1.25	3.75	7.81	0.71	2.67	1.87
titution	Normal Distribution? (2)	No	No	No	No	No	No	No	No	No	No	No	No	No	No
Subs	Natural Log Distribution? (2)	No	No	Yes	Yes	Yes	Yes	Yes	No	No	Yes	No	Yes	Yes	No
MLE or K-M (9)	Median	0.05	0.07				0.017		0.0009	7.66	1.18	0.05			
₹°¥	Mean	0.08	0.23				0.27		0.126	12.95	2.57	0.11			
	Federal Primary Drinking Water Standard (3)					4.0				10					
	Federal Secondary Drinking Water Standard (4)				250	2.0	0.3		0.05						250
	Other Comparison Values	30 (5)		approx. 300 mg/l in alluvial aquifers (6)				generally <40 (6)	0.3 (5)		1 to 24.5 ppb (7)	total phosphate generally < 10 (6)	up to 50 (6)	20 mg/l (for those on a 500 mg/day restricted sodium diet) (8)	500 (5)
	Any Problems Identified?	Probably not; less than lifetime health advisory	Probably not; not a priority pollutant or carcinogen	Probably not; within naturally occurring levels; some intake of this nutrient is required for good health	No; less than standard	No; less than standard	Yes; 1 domestic and 16 monitoring wells exceed standard; some intake of this nutrient is required for good health	Probably not; not a priority pollutant or carcinogen; some intake of this nutrient is required for good health	Yes; 3 domestic, 1 irrigation, 1 industrial, and 16 monitoring wells exceed secondary standard. 1 domestic and 5 monitoring wells exceed the lifetime health advisory; some intake of this nutrient is required for good health	Yes; 14 domestic, 26 monitoring, and 10 irrigation wells exceed standard	Perhaps; depending on how much perchlorate is in milk and food, and what the eventual standard is. See footnote (7)	Probably not; not a priority pollutant or carcinogen	Probably not; not a priority pollutant or carcinogen; some intake of this nutrient is required for good health	community, and 75 other wells exceed advisory level; some intake of	Probably not; only 1 well (an irrigation well) exceeded the 250 mg/l standard

#### Notes:

(1) 135 wells were sampled but 2 bottles opended during transit so the number of samples analyzed ranged from 133 to 135, depending on the analyte.

(2) Data distributions were evaluated using the Ryan-Joiner method with a confidence level of 95%.

(3) Primary Drinking Water Standards are legally enforceable standards that apply to public water systems for specific contaminants that can adversely affect public health.

(4) Secondary Drinking Water Standards are non-enforceable guidelines regulating contaminants that may cause cosmetic effects or aesthetic effets in drinking water.

(5) A Lifetime Health Advisory is the concentration in drinking water that is not expected to cause any adverse noncarcinogenic effects over a lifetime of exposure, with a margin of safety.

(6) Value cited in "Study and Interpretation of the Chemical Characteristics of Natural Water" by J.D. Hem, 1985. USGS Water Supply Paper 2254.

(7) There is no national or Oregon standard for perchlorate. Individual states have set their own guidance concentrations which range from 1 ug/l to 18.5 ug/l. On 1/26/06, EPA published an assessment guidance with a preliminary remediation goal of 24.5 ug/l for perchlorate in drinking water. This would be considered a "safe" level and the highest concentration of perchlorate in drinking water that is not expected to pose any significant risk to human health. In addition to perchlorate being found in water, it may also accumulate in food (including milk). If the additional exposures from these other sources are included, the level that would be considered safe in drinking water would be lower than 24.5 ug/l.

(8) A Drinking Water Advisory is a nonregulatory concentration of a contaminant in water that is likely to be without adverse effects on both health and aesthetics.

(9) Maximum Likelihood Estimation (MLE) was used on data sets with 50% to 80% censoring. The Kaplan-Meier (K-M) method was used on data sets with <50% censoring.

## Table 4-1Summary of Trend Evaluation2003 LUB GWMA Synoptic Sampling Event Report

· · · · · · · · · · · · · · · · · · ·	1					· · · · ·	-			
	June/July	Sept/Oct			Is there a	Slope between		al-Kendall nd (3)	Are Synoptic Event results	Are Synoptic Event results
Well ID (1)	1992	2003	1992 to 20	03 Change	"significant	two Synoptic			representative of	representative of
	Nitrate	Nitrate	1002 10 20	oo onange	difference" in	Sampling Events	Slope	Significance	S-K trend	S-K trend
	(mg/l)	(mg/l)			concentration? (2)	(mg/l/yr)	(mg/l/yr)	Level	DIRECTION?	MAGNITUDE?
									DIRECTION	MIX CONTINUE :
UMA028	2.40	5.88	Increased by	3.48 mg/l	Yes	0.310	0.634	99%	Yes	no
UMA029	24.0	45.9	Increased by	21.90 mg/l	Yes	1.951	0.269	80%	Yes	no
UMA033	7.70	7.09	Decreased by	0.61 mg/l	no	-0.054	-0.036	<80%	Yes	Yes
UMA034	2.40	2.00	Decreased by	0.40 mg/l	no	-0.035	0.034	85%	no	
UMA038	2.90	2.40	Decreased by	0.50 mg/l	no	-0.045	-0.066	90%	Yes	Yes
UMA046	0.48	1.96	Increased by	1.48 mg/l	Yes	0.130	-0.007	80%	no	
UMA047	2.60	3.50	Increased by	0.90 mg/l	Yes	0.080	0.072	100%	Yes	Yes
UMA048	1.50	1.65	Increased by	0.15 mg/l	no	0.013	0.030	100%	Yes	Yes
UMA056	6.30	6.46	Increased by	0.16 mg/l	no	0.014	-0.050	99%	no	
UMA058	23.0	9.21	Decreased by	13.80 mg/l	Yes	-1.227	-0.581	99%	Yes	Yes
UMA084	6.90	11.4	Increased by	4.50 mg/l	Yes	0.400	-0.416	99%	no	
UMA085	24.0	35.6	Increased by	11.60 mg/l	Yes	1.033	1.390	99%	Yes	Yes
UMA094	11.0	7.50	Decreased by	3.50 mg/l	Yes	-0.312	-0.255	99%	Yes	Yes
UMA096	31.0	19.6	Decreased by	11.40 mg/l	Yes	-1.016	-0.214	99%	Yes	no
UMA103	24.0	22.9	Decreased by	1.10 mg/l	no	-0.090	0.117	<80%	no	
UMA106	0.70	0.93	Increased by	0.23 mg/l	no	0.020	-0.001	<80%	no	
UMA109	2.30	3.19	Increased by	0.89 mg/l	Yes	0.079	0.245	99%	Yes	no
UMA110	5.40	5.28	Decreased by	0.12 mg/l	no	-0.011	-0.131	<80%	Yes	Yes
UMA112	5.10	3.84	Decreased by	1.26 mg/l	Yes	-0.112	-0.020	<80%	Yes	no
UMA116	3.30	3.26	Decreased by	0.04 mg/l	no	-0.004	0.140	99%	no	
UMA119	9.20	8.24	Decreased by	0.96 mg/l	Yes	-0.085	0.271	99%	no	
UMA122	12.0	28.4	Increased by	16.40 mg/l	Yes	1.460	1.618	99%	Yes	Yes
UMA133	18.0	13.3	Decreased by	4.70 mg/l	Yes	-0.419	-0.135	<80%	Yes	no
UMA144	2.10	9.36	Increased by	7.26 mg/l	Yes	0.647	-0.399	99%	no	
UMA156	7.90	10.8	Increased by	2.90 mg/l	Yes	0.258	0.463	99%	Yes	Yes
UMA160	0.02	18.6	Increased by	18.58 mg/l	Yes	1.654	0.007	99%	Yes	no
UMA164	3.0	4.02	Increased by	1.02 mg/l	Yes	0.091	0.166	99%	Yes	Yes
UMA168	3.80	3.28	Decreased by	0.52 mg/l	Yes	-0.046	-0.128	99%	Yes	no
UMA180	0.70	3.98	Increased by	3.28 mg/l	Yes	0.292	0.398	99%	Yes	Yes
UMA185	0.13	0.16	Increased by	0.03 mg/l	no	0.003	0.002	99%	Yes	Yes
UMA190	0.63	1.45	Increased by	0.82 mg/l	Yes	0.073	0.125	99%	Yes	Yes
UMA191	1.10	0.25	Decreased by	0.85 mg/l	Yes	-0.076	0.041	99%	no	
UMA198	9.0	31.2	Increased by	22.20 mg/l	Yes	1.977	0.967	99%	Yes	no
UMA201	12.0	16.0	Increased by	4.00 mg/l	Yes	0.356	1.124	99%	Yes	no
					minimum =	-1.227	-0.581			
					median =	0.014	0.030		Synoptic event result	ts are representative
					average =	0.209	0.162		of BOTH long term	
					arelage	0.200	00_			

of BOTH long term trend direction and magnitude at 14 wells.

1.618

19

9

6

34

1.977

20

14

---

34

of long term trend direction BUT NOT magnitude at 10 wells.

Synoptic event results ARE NOT representative of long term trend direction at 10 wells.

Notes:

(1) Wells included in this table are the bi-monthy network wells which exhibited detectable nitrate concentrations during both the 1992 and 2003 Synoptic Sampling Events.

maximum = # of Increasing Trends =

TOTAL =

# of Decreasing Trends =

# of Statistically Insignificant Trends =

(2) A "Significant difference" between the two Synoptic Sampling Events is defined as a relative percent difference of >10% AND an absolute difference of >0.5 mg/l.

(3) The Seasonal-Kendall trend was calculated using all data available from each well; typically from late 1991 through 2004.

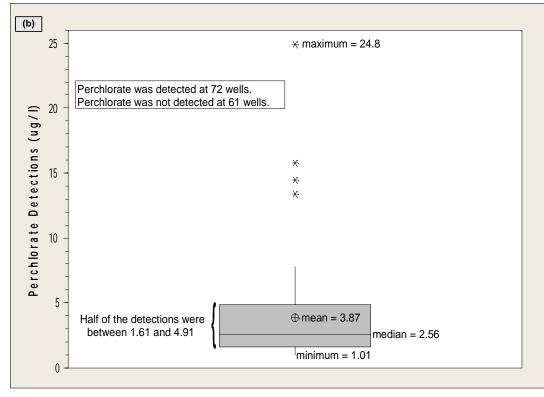
E:\LUB\Second Synoptic Event\[Results.xls]bimonthly wells

# Table 5-1Summary of Perchlorate Detections2003 LUB GWMA Synoptic Sampling Event Report

(4)											
Well Type	# Wells Sampled	% of Wells Sampled	# Wells with perchlorate analyzed (1)	# Wells with perchlorate detected (2)	% Wells with perchlorate detected	# Wells with perchlorate NOT detected	% Wells with perchlorate NOT detected	Minimum perchlorate detection	Median perchlorate detection	Average perchlorate detection	Maximum perchlorate detection
Monitoring well	62	46%	61	37	61%	24	39%	1.10	2.89	4.97	24.8
Domestic well	54	40%	54	25	46%	29	54%	1.06	2.17	2.95	6.92
Irrigation well	14	10%	13	9	69%	4	31%	1.01	2.04	2.24	4.23
Industrial well	3	2%	3	0	0%	3	100%				
Community well	1	1%	1	1	100%	0	0%	1.14			1.14
Stock Watering well	1	1%	1	0	0%	1	100%				
TOTAL	135	100%	133	72	54%	61	46%	1.01	2.56	3.87	24.8

(1) = Samples from 1 monitoring well and 1 irrigation well were not analyzed for perchlorate because the bottle lid came off during transit.

(2) = Perchlorate values in this table represent "conditioned" data (i.e., duplicate samples have been averaged into one value). Censored data (values reported below the detection limit) are not included in this table.



### Boxplot Explanation:

The lower limit of the box is the 25th percentile (i.e., 25% of the data is less than this value). The upper limit of the box is the 75th percentile. The height of the box is the interquartile range (IQR) and includes half of the data. The median value is labeled and indicated by a line across the box. A plus inside a circle denotes the mean value. Heights of the two box halves depict the skewness (e.g., if the top half is larger the data is positively skewed). Vertical lines are drawn from the top and bottom of the box to the farthest data points within 1.5 times the IQR. Any data points beyond this distance are plotted individually with an asterisk.

E:\LUB\Second Synoptic Event\[Results.xls]Perchlorate Hit Summary

(a)

Figure 1-1 Location and Boundaries of Lower Umatilla Basin Groundwater Management Area 2003 LUB GWMA Synoptic Sampling Event Report

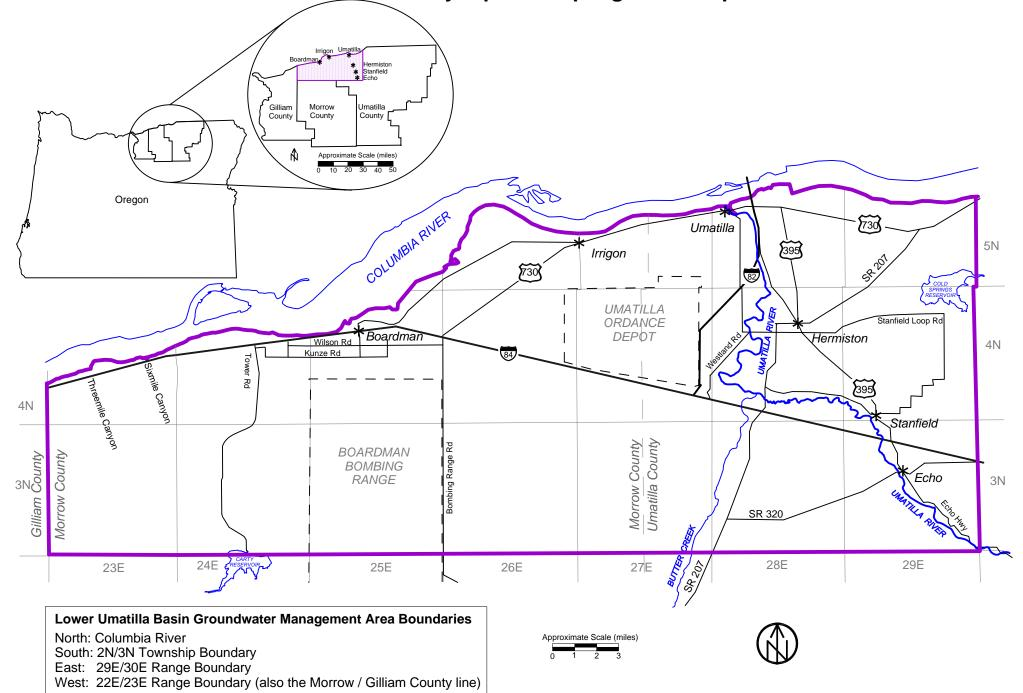


Figure 3-1 Strongest Correlations Between Analytes 2003 LUB GWMA Synoptic Sampling Event Report

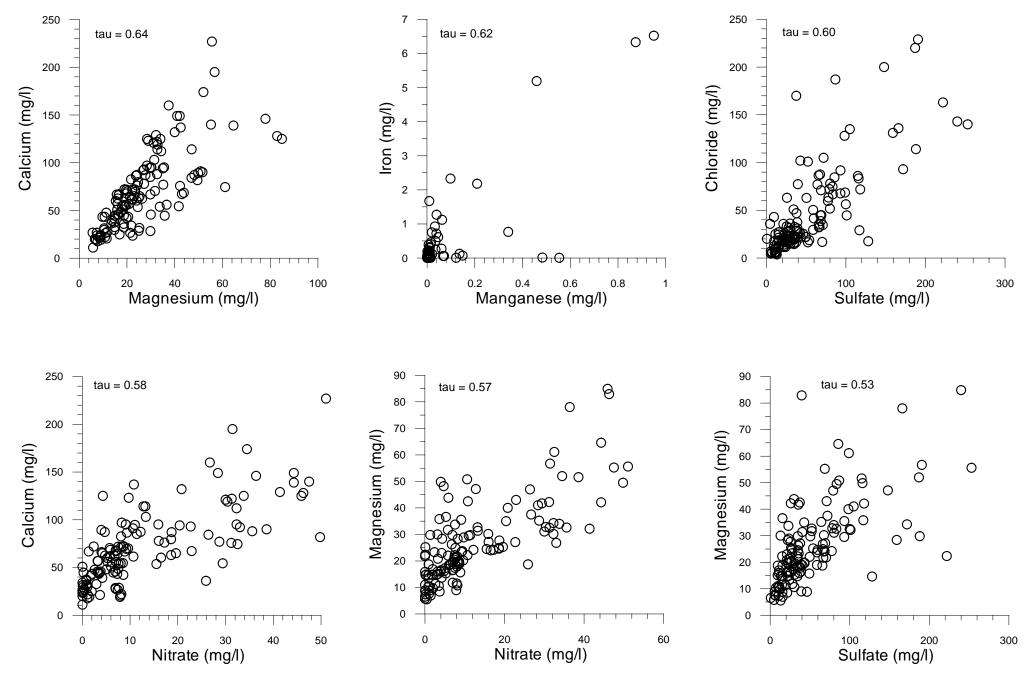
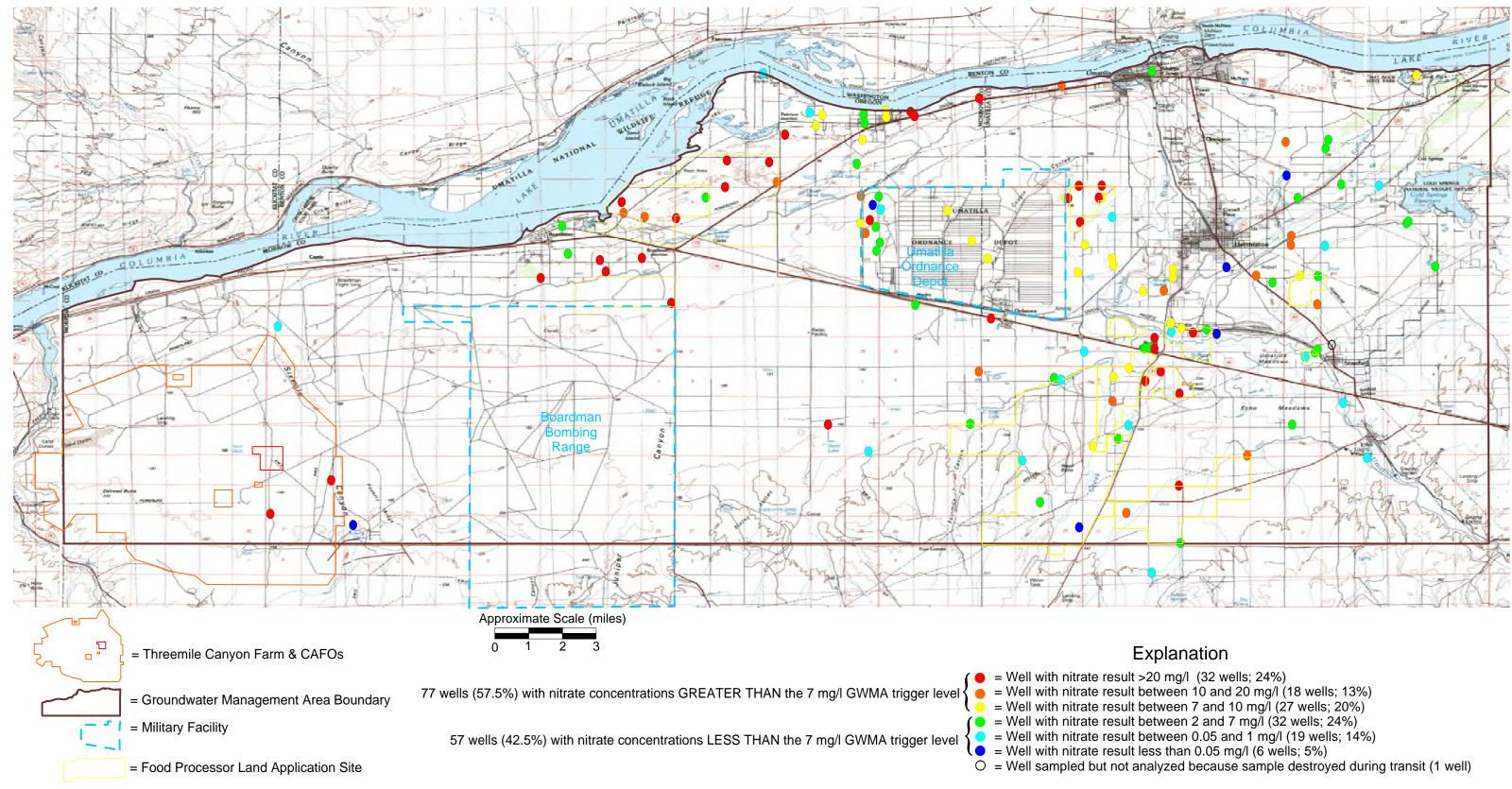


Figure 3-2 Nitrate Results 2003 LUB GWMA Synoptic Sampling Event Report



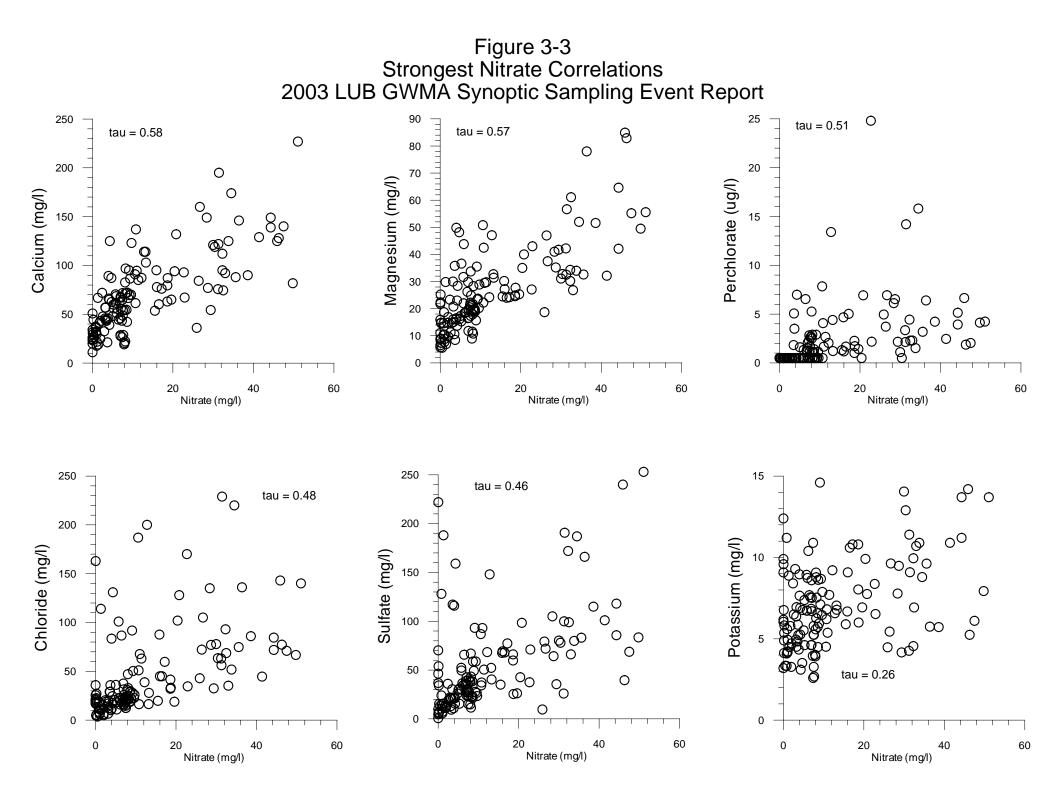


Figure 4-1 Significant Changes in Nitrate Concentrations from 1992 to 2003 2003 LUB GWMA Synoptic Sampling Event Report

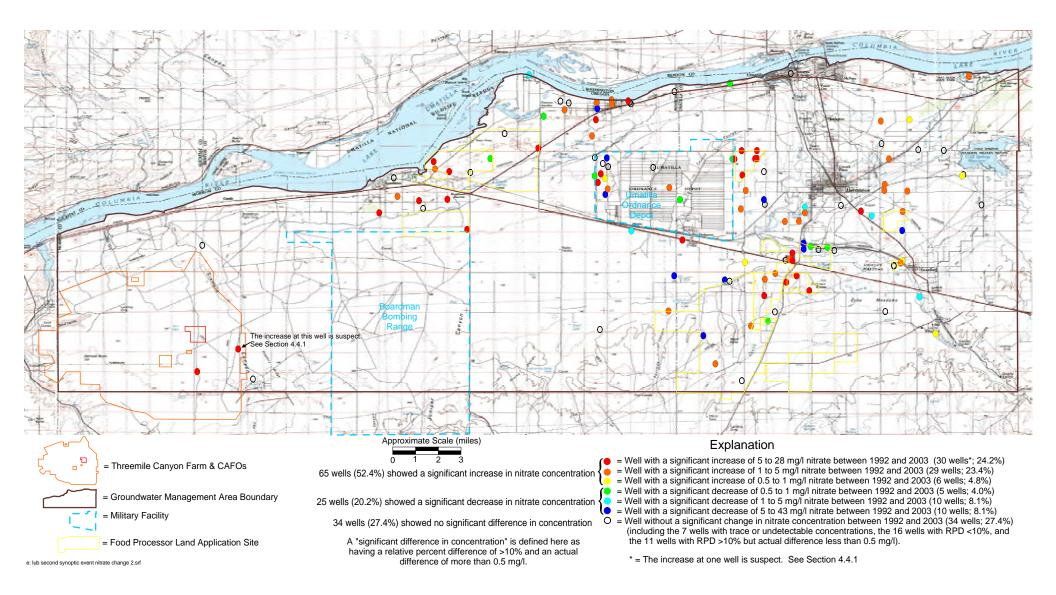
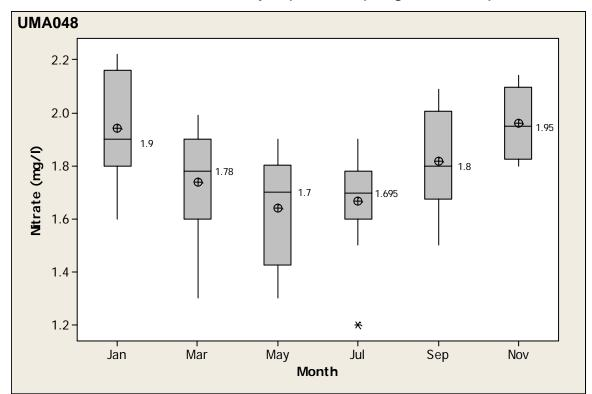
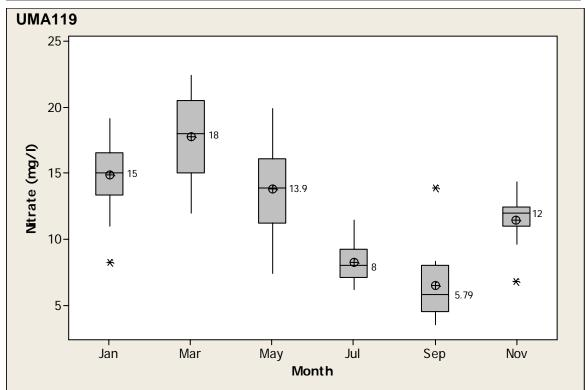


Figure 4-2 Box Plots Illustrating Seasonality 2003 LUB GWMA Synoptic Sampling Event Report



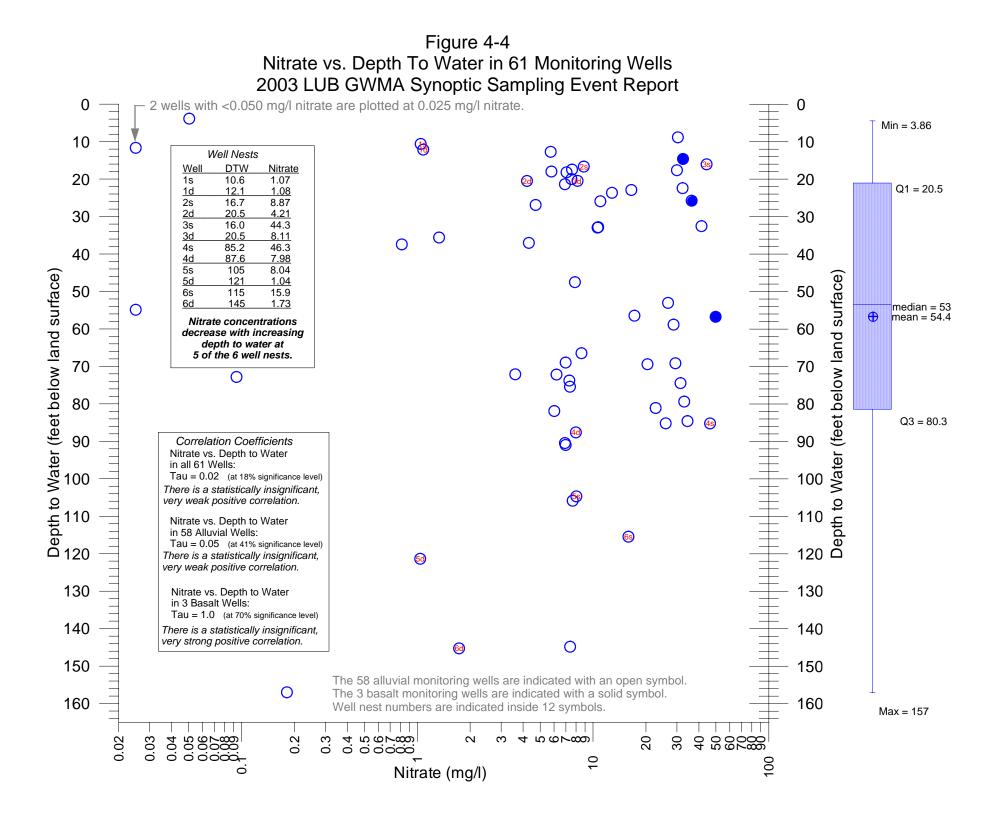


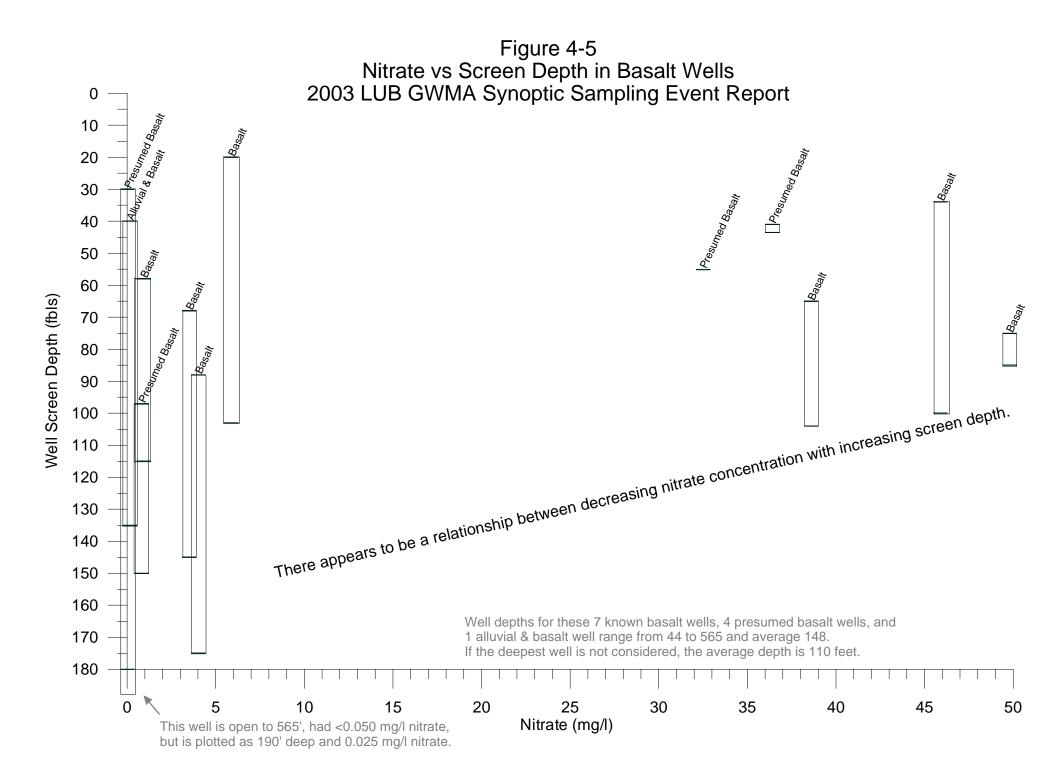
### Boxplot Explanation:

The lower limit of the box is the 25th percentile (i.e., 25% of the data is less than this value).

The upper limit of the box is the 75th percentile. The height of the box is the interquartile range (IQR). The median value is labeled and indicated by a line across the box. A plus inside a circle denotes the mean value. Heights of the two box halves depict the skewness (e.g., if the top half is larger the data is positively skewed). Vertical lines are drawn from the top and bottom of the box to the farthest data points within 1.5 times the IQR. Any data points beyond this distance are plotted individually with an asterisk.

Figure 4-3 Timing and Magnitude of Seasonality at 18 Wells 2003 LUB GWMA Synoptic Sampling Event Report 50 Nov ╘┣ Н Highest Monthly Median Nitrate Concentration Difference Between Highest and Lowest Monthly Medians 45 Month of Highest and Lowest Median Nitrate Concentrations Lowest Monthly Median Nitrate Concentration HH Sep 40 35 Nitrate Concentration (mg/l) Jul L LL Н 30 8.4 25 May Н Н н 20 11 9.0 LH HH Mar LH Н Н 2.1 15 10 12 5.8 .8 10 Н Jan н 1.6 3.3 5 2.0 1.2 Month of Highest Median Nitrate Concentration Н 0.3 <u>0.5</u> 0 0.5 Month of Lowest Median Nitrate Concentration 0 (MA088 - UMA096 - UMA106 UMA066 UMA046 **UMA048 UMA088** UMA156 UMA190 = = 0.0008 = 0.0006 = 0.0006 0.000106 **UMA084** UMA191 **UMA110** UMA119 **UMA058 UMA110** UMA119 **UMA122** UMA191 JMA029 **UMA034 UMA058 UMA122 UMA144 UMA168 JMA029 JMA034** JMA046 JMA048 **UMA066 UMA144 UMA156 UMA168 UMA190 UMA084** a **b** 





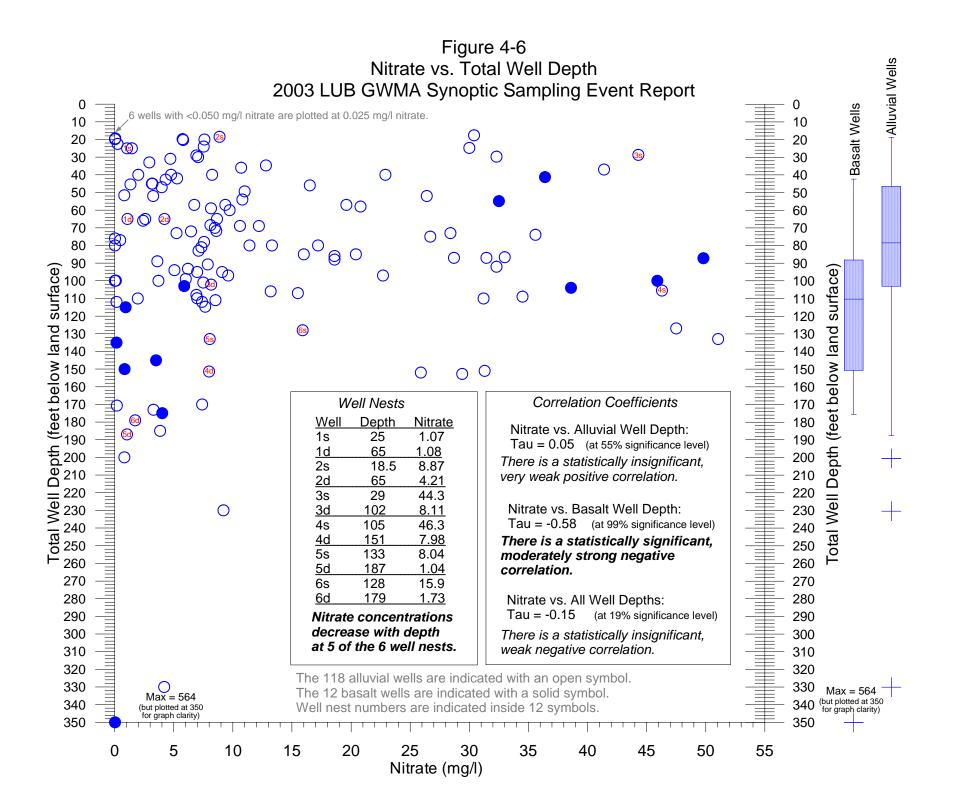
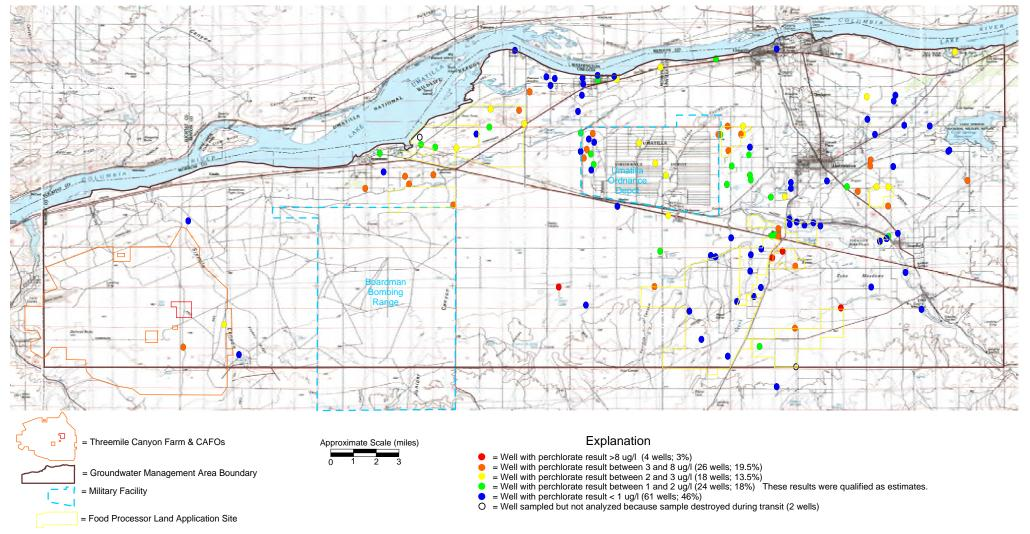
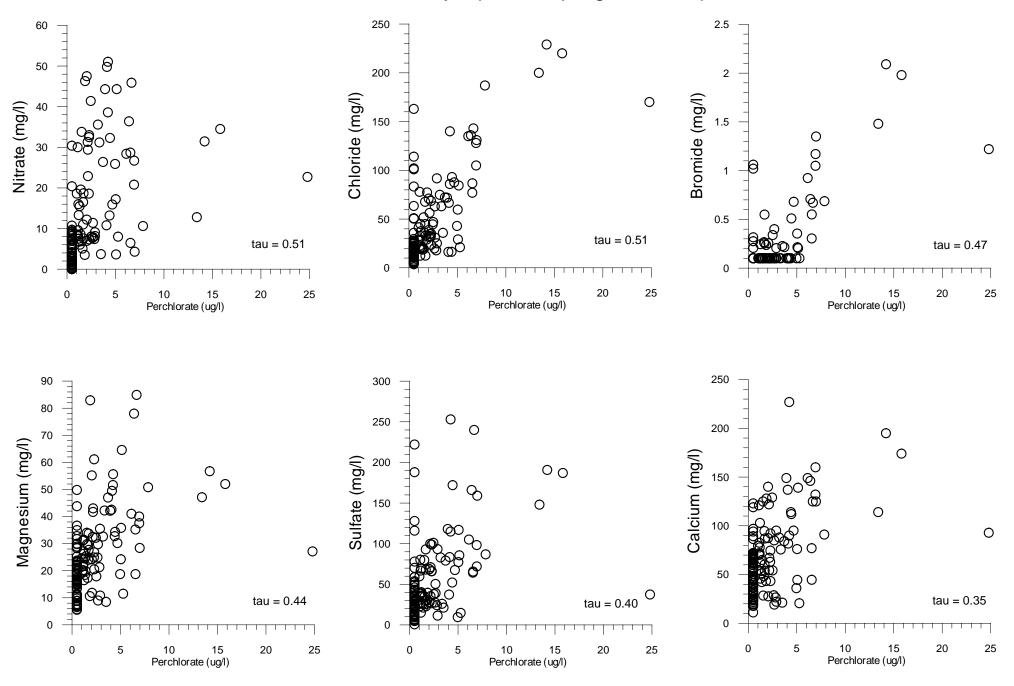


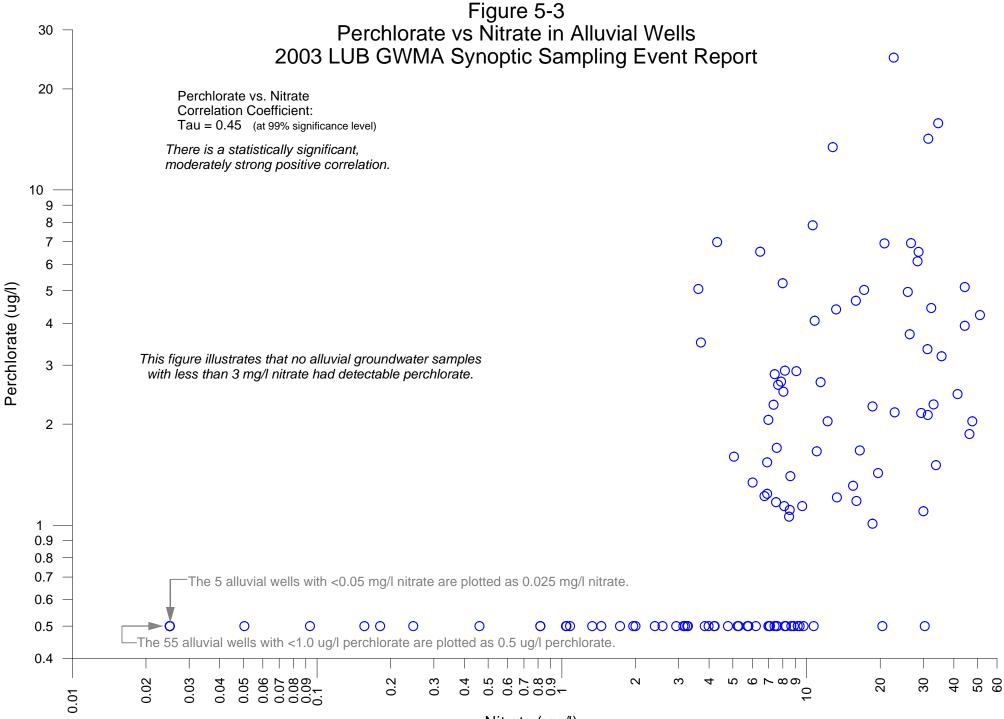
Figure 5-1 Perchlorate Results 2003 LUB GWMA Synoptic Sampling Event Report



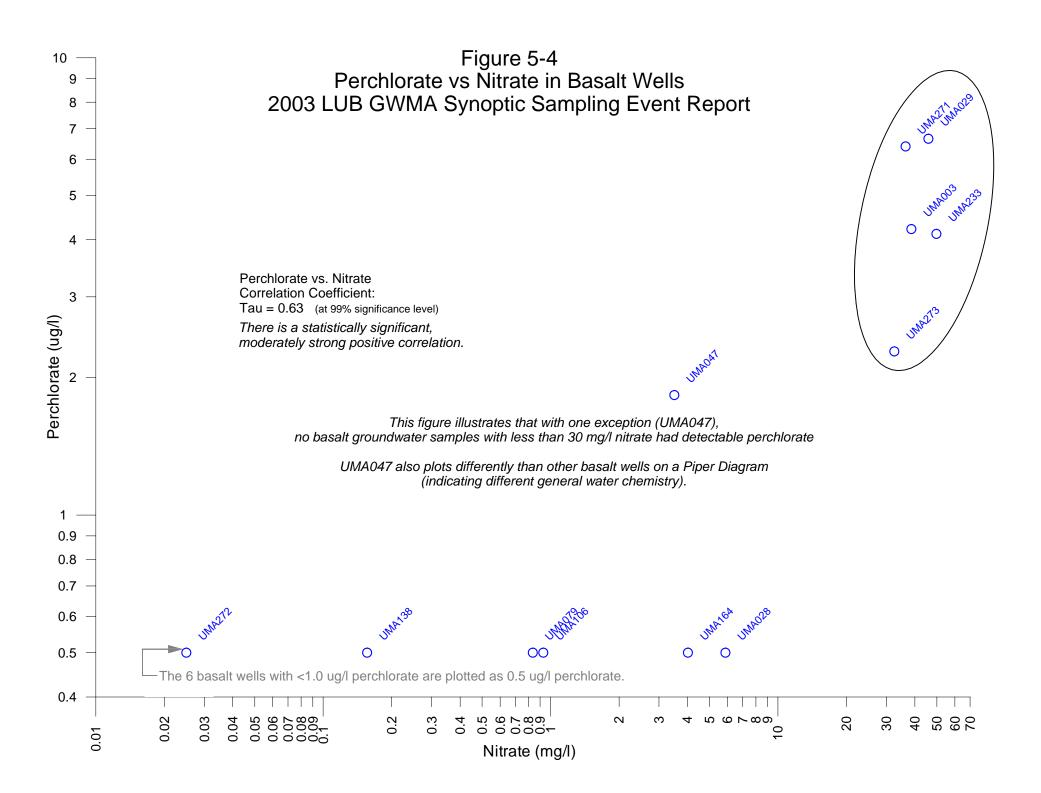
e: lub second synoptic event perchlorate results.srf

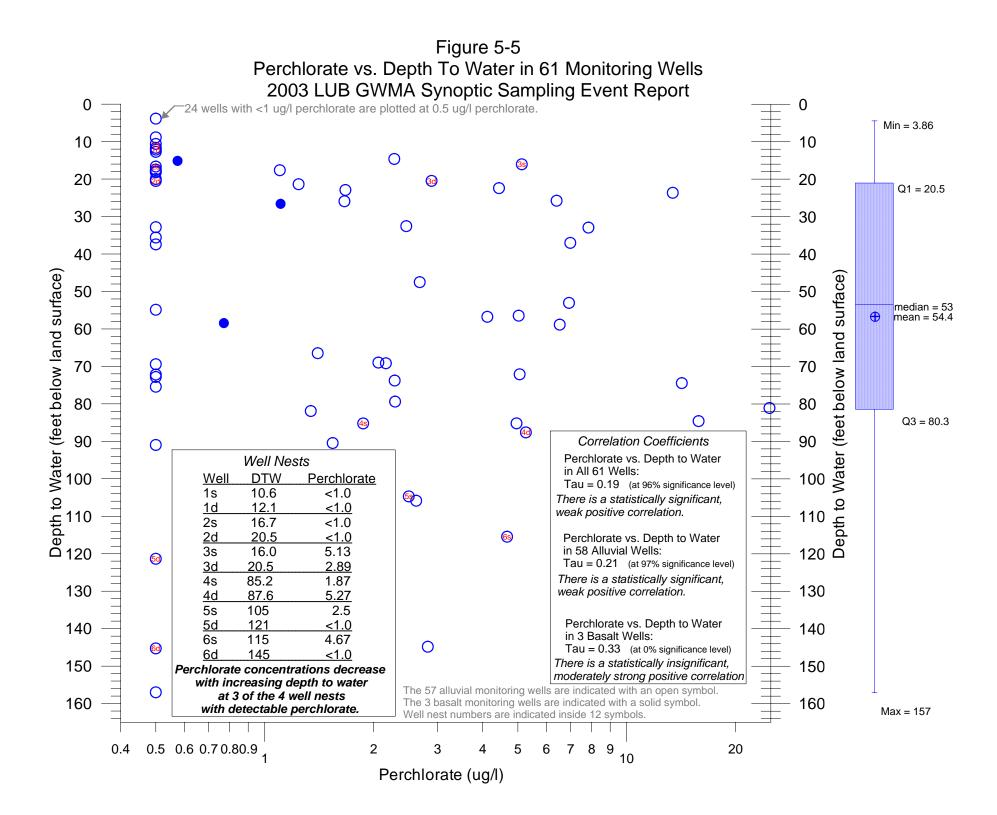
Figure 5-2 Strongest Perchlorate Correlations 2003 LUB GWMA Synoptic Sampling Event Report

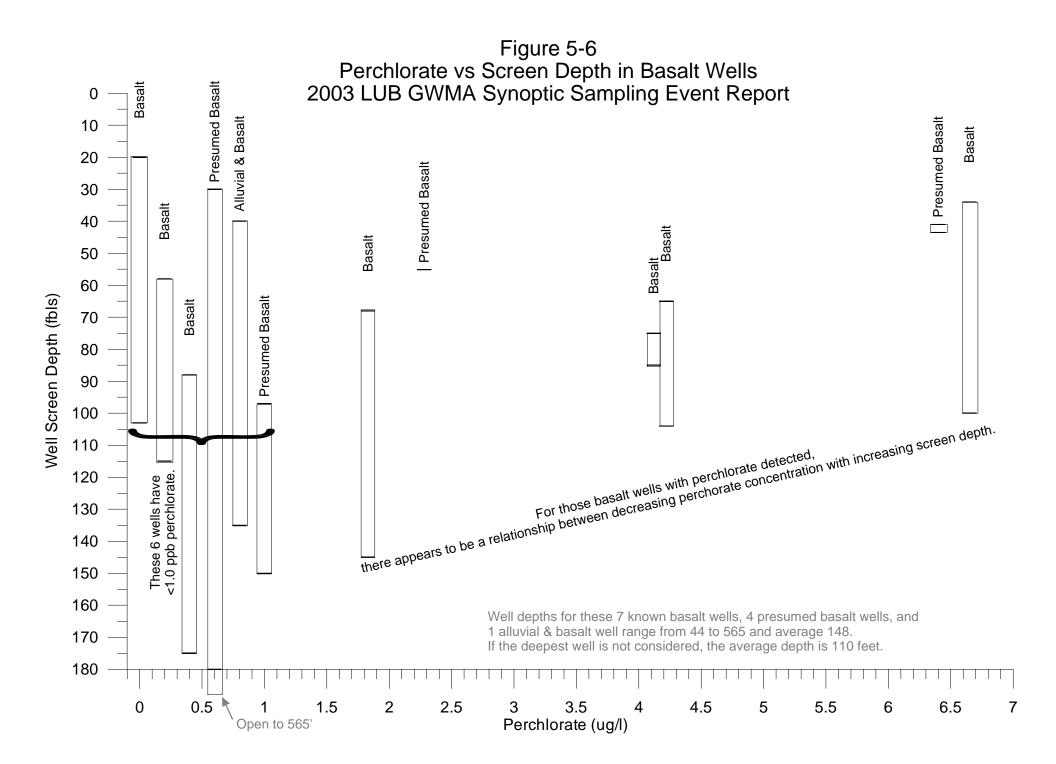


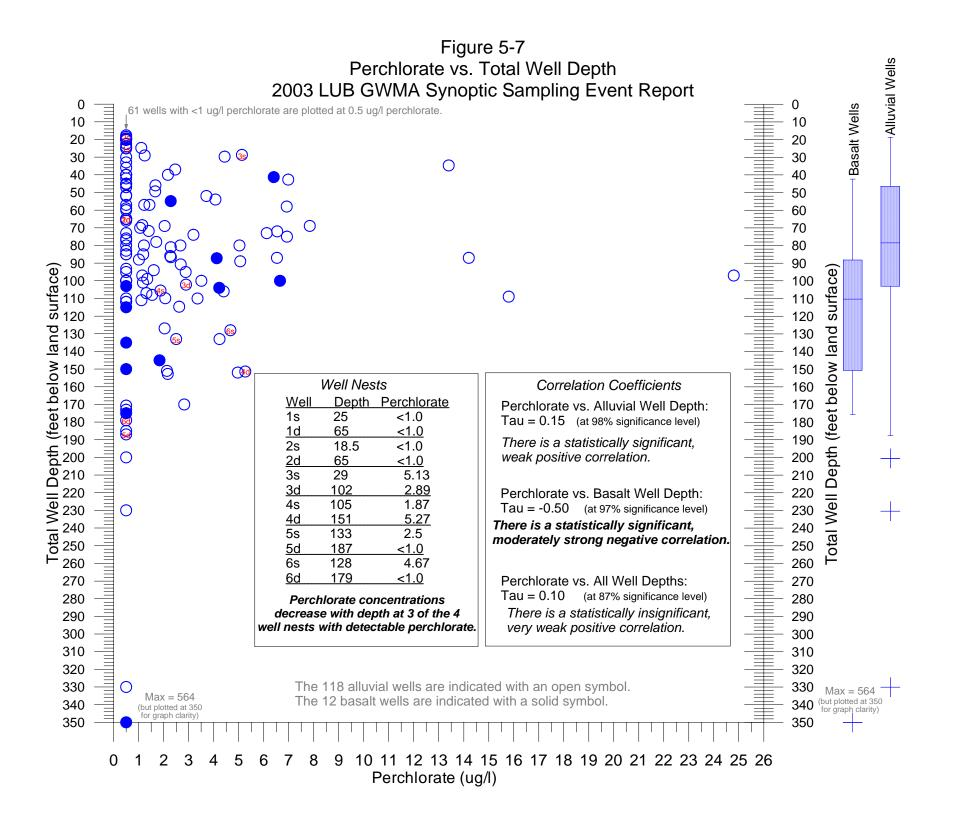


Nitrate (mg/l)

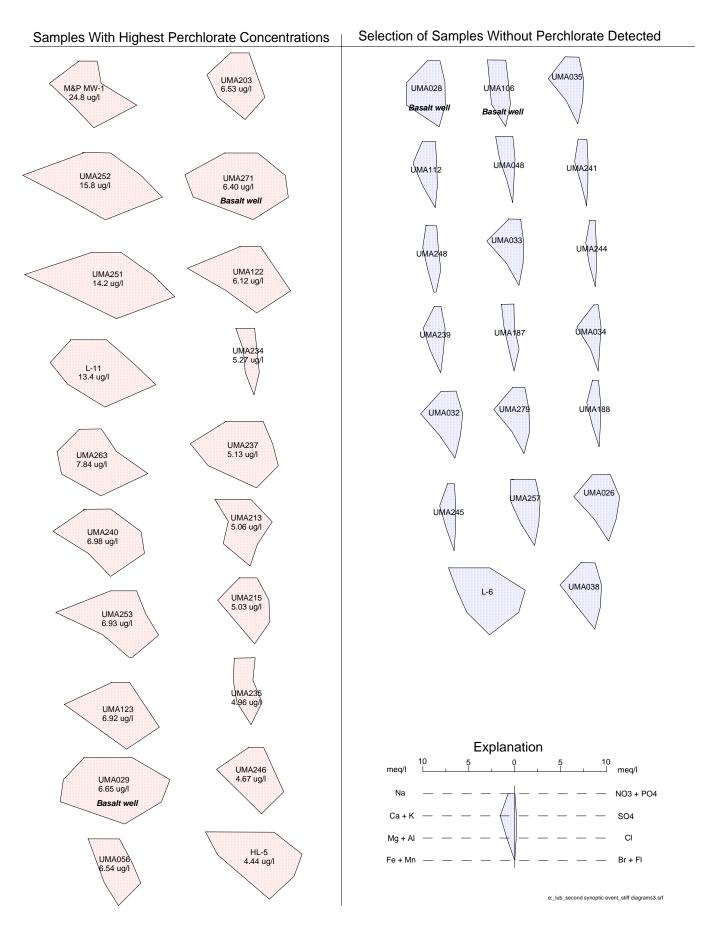








## Figure 5-8 Stiff Diagrams 2003 LUB GWMA Synoptic Sampling Event Report



	Appendi	x 1			
S	ample Re	esult	S		
2003 LUB GWMA S	ynoptic \$	Samp	oling Event	Report	

		2003 LUB	GWMA S	ynoptic	Sam	pling Event		
Well ID	EPA Sample ID	Analyte Name	Qualifier	Result	Unit	Date	Sample Type	Sample Description
	-	-				Collected	Description	
M&P DAIRY MW-1	3404204	Ammonia (NH3+NH4) as N	U	0.1	mg/L	9/30/2003	Regular Sample	M&P DAIRY MW-1
M&P DAIRY MW-1 M&P DAIRY MW-1	3404204 3404204	Bromide Calcium		1.22 92,900	mg/L	9/30/2003 9/30/2003	Regular Sample Regular Sample	M&P DAIRY MW-1 M&P DAIRY MW-1
M&P DAIRY MW-1	3404204	Chloride	-	92,900	ug/L mg/L	9/30/2003	Regular Sample	M&P DAIRY MW-1 M&P DAIRY MW-1
M&P DAIRY MW-1	3404204	Fluoride		0.31	mg/L	9/30/2003	Regular Sample	M&P DAIRY MW-1
M&P DAIRY MW-1	3404204	Iron		320	ug/L	9/30/2003	Regular Sample	M&P DAIRY MW-1
M&P DAIRY MW-1	3404204	Magnesium		27,100	ug/L	9/30/2003	Regular Sample	M&P DAIRY MW-1
M&P DAIRY MW-1	3404204	Manganese		9.4	ug/L	9/30/2003	Regular Sample	M&P DAIRY MW-1
M&P DAIRY MW-1	3404204	Nitrate+Nitrite as N		22.7	mg/L	9/30/2003	Regular Sample	M&P DAIRY MW-1
M&P DAIRY MW-1	3404204	Perchlorate		24.7	ug/L	0/00/0000	Duplicate	M&P DAIRY MW-1
M&P DAIRY MW-1	3404204	Perchlorate		24.9 0.0341	ug/L	9/30/2003	Regular Sample	M&P DAIRY MW-1
M&P DAIRY MW-1 M&P DAIRY MW-1	3404204 3404204	Phosphorus, total Potassium		8,370	mg/L ug/L	9/30/2003 9/30/2003	Regular Sample Regular Sample	M&P DAIRY MW-1 M&P DAIRY MW-1
M&P DAIRY MW-1	3404204	Sodium		39,400	ug/L ug/L	9/30/2003	Regular Sample	M&P DAIRY MW-1
M&P DAIRY MW-1	3404204	Sulfate		37.5	mg/L	9/30/2003	Regular Sample	M&P DAIRY MW-1
UMA002	3394090	Ammonia (NH3+NH4) as N	U	0.1	mg/L	9/25/2003	Regular Sample	71202 WILSON RD UMA 002
UMA002	3394090	Bromide		0.215	mg/L	9/25/2003	Regular Sample	71202 WILSON RD UMA 002
UMA002	3394090	Calcium		84,300	ug/L	9/25/2003	Regular Sample	71202 WILSON RD UMA 002
UMA002	3394090	Chloride		72.2	mg/L	9/25/2003	Regular Sample	71202 WILSON RD UMA 002
UMA002	3394090	Fluoride		0.344	mg/L	9/25/2003	Regular Sample	71202 WILSON RD UMA 002
UMA002 UMA002	3394090 3394090	Iron Magnesium	U	10 47,000	ug/L	9/25/2003 9/25/2003	Regular Sample Regular Sample	71202 WILSON RD UMA 002 71202 WILSON RD UMA 002
UMA002	3394090	Magnesium	U	47,000	ug/L ug/L	9/25/2003	Regular Sample	71202 WILSON RD UMA 002 71202 WILSON RD UMA 002
UMA002	3394090	Nitrate+Nitrite as N	0	26.4	mg/L	9/25/2003	Regular Sample	71202 WILSON RD UMA 002
UMA002	3394090	Perchlorate		3.71	ug/L	9/25/2003	Regular Sample	71202 WILSON RD UMA 002
UMA002	3394090	Phosphorus, total		0.0204	mg/L	9/25/2003	Regular Sample	71202 WILSON RD UMA 002
UMA002	3394090	Potassium		5,440	ug/L	9/25/2003	Regular Sample	71202 WILSON RD UMA 002
UMA002	3394090	Sodium		51,200	ug/L	9/25/2003	Regular Sample	71202 WILSON RD UMA 002
UMA002	3394090	Sulfate		79.2	mg/L	9/25/2003	Regular Sample	71202 WILSON RD UMA 002
UMA003	3384351	Ammonia (NH3+NH4) as N	U	0.1	mg/L	9/15/2003	Regular Sample	78648 EASTGARD RD UMA003
UMA003 UMA003	3384351 3384351	Bromide Calcium	U	0.2 90,000	mg/L ug/L	9/15/2003 9/15/2003	Regular Sample Regular Sample	78648 EASTGARD RD UMA003 78648 EASTGARD RD UMA003
UMA003	3384351	Chloride		86	mg/L	9/15/2003	Regular Sample	78648 EASTGARD RD UMA003 78648 EASTGARD RD UMA003
UMA003	3384351	Fluoride		0.523	mg/L	9/15/2003	Regular Sample	78648 EASTGARD RD UMA003
UMA003	3384351	Iron	U	10	ug/L	9/15/2003	Regular Sample	78648 EASTGARD RD UMA003
UMA003	3384351	Magnesium		51,600	ug/L	9/15/2003	Regular Sample	78648 EASTGARD RD UMA003
UMA003	3384351	Manganese	U	1	ug/L	9/15/2003	Regular Sample	78648 EASTGARD RD UMA003
UMA003	3384351	Nitrate+Nitrite as N		38.6	mg/L	9/15/2003	Regular Sample	78648 EASTGARD RD UMA003
UMA003 UMA003	3384351	Perchlorate		4.22	ug/L	9/15/2003	Regular Sample	78648 EASTGARD RD UMA003
UMA003 UMA003	3384351 3384351	Phosphorus, total Potassium		0.0161 5,720	mg/L ug/L	9/15/2003 9/15/2003	Regular Sample Regular Sample	78648 EASTGARD RD UMA003 78648 EASTGARD RD UMA003
UMA003	3384351	Sodium		49,000	ug/L	9/15/2003	Regular Sample	78648 EASTGARD RD UMA003
UMA003	3384351	Sulfate		115	mg/L	9/15/2003	Regular Sample	78648 EASTGARD RD UMA003
UMA026	3394089	Ammonia (NH3+NH4) as N	U	0.1	mg/L	9/25/2003	Regular Sample	430 NS 7TH UMA 026
UMA026	3394089	Bromide	U	0.2	mg/L	9/25/2003	Regular Sample	430 NS 7TH UMA 026
UMA026	3394089	Calcium		71,200	ug/L	9/25/2003	Regular Sample	430 NS 7TH UMA 026
UMA026	3394089	Calcium		73,200	ug/L		Duplicate	430 NS 7TH UMA 026
UMA026	3394089	Chloride		29.5	mg/L	9/25/2003	Regular Sample	430 NS 7TH UMA 026
UMA026	3394089 3394089	Fluoride		0.268	mg/L	9/25/2003 9/25/2003	Regular Sample	430 NS 7TH UMA 026
UMA026 UMA026	3394089	Iron Iron	-	33.9 34.4	ug/L ug/L	9/25/2003	Regular Sample Duplicate	430 NS 7TH UMA 026 430 NS 7TH UMA 026
UMA026	3394089	Magnesium		18,800	ug/L	9/25/2003	Regular Sample	430 NS 7TH UMA 026
UMA026	3394089	Magnesium		19,100	ug/L	0/20/2000	Duplicate	430 NS 7TH UMA 026
UMA026	3394089	Manganese	U	1	ug/L		Duplicate	430 NS 7TH UMA 026
UMA026	3394089	Manganese	U	1	ug/L	9/25/2003	Regular Sample	430 NS 7TH UMA 026
UMA026	3394089	Nitrate+Nitrite as N		8.66	mg/L	9/25/2003	Regular Sample	430 NS 7TH UMA 026
UMA026	3394089	Perchlorate	U	1	ug/L	9/25/2003	Regular Sample	430 NS 7TH UMA 026
UMA026	3394089	Phosphorus, total		0.111	mg/L	9/25/2003	Regular Sample	430 NS 7TH UMA 026 430 NS 7TH UMA 026
UMA026 UMA026	3394089 3394089	Potassium Potassium		8,580 8,660	ug/L ug/L	9/25/2003	Duplicate Regular Sample	430 NS 7TH UMA 026 430 NS 7TH UMA 026
UMA026	3394089	Sodium		40,400	ug/L ug/L	3/23/2003	Duplicate	430 NS 7TH UMA 026 430 NS 7TH UMA 026
UMA026	3394089	Sodium		40,900	ug/L	9/25/2003	Regular Sample	430 NS 7TH UMA 026
UMA026	3394089	Sulfate		58.8	mg/L	9/25/2003	Regular Sample	430 NS 7TH UMA 026
UMA028	3384302	Ammonia (NH3+NH4) as N		0.209	mg/L	9/15/2003	Regular Sample	UMA 028 70696 QUAIL LN
UMA028	3384302	Calcium		68,500	ug/L	9/15/2003	Regular Sample	UMA 028 70696 QUAIL LN
UMA028	3384302	Iron	U	10	ug/L	9/15/2003	Regular Sample	UMA 028 70696 QUAIL LN
UMA028	3384302	Magnesium		43,800	ug/L	9/15/2003	Regular Sample	UMA 028 70696 QUAIL LN
UMA028 UMA028	3384302 3384302	Manganese Nitrate+Nitrite as N	U	1 5.88	ug/L	9/15/2003 9/15/2003	Regular Sample Regular Sample	UMA 028 70696 QUAIL LN UMA 028 70696 QUAIL LN
UMA028 UMA028	3384302	Phosphorus, total		5.88 0.024	mg/L mg/L	9/15/2003	Regular Sample	UMA 028 70696 QUAIL LN UMA 028 70696 QUAIL LN
UMA028	3384302	Potassium		6,720	ug/L	9/15/2003	Regular Sample	UMA 028 70696 QUAIL LN
UMA028	3384302	Sodium		30,000	ug/L	9/15/2003	Regular Sample	UMA 028 70696 QUAIL LN
UMA028	3394052	Bromide	U	0.2	mg/L	9/22/2003	Regular Sample	70696 QUAIL UMA 028
UMA028	3394052	Chloride		22.8	mg/L	9/22/2003	Regular Sample	70696 QUAIL UMA 028
UMA028	3394052	Fluoride		0.193	mg/L	9/22/2003	Regular Sample	70696 QUAIL UMA 028
UMA028	3394052	Perchlorate	U	1	ug/L	9/22/2003	Regular Sample	70696 QUAIL UMA 028
UMA028	3394052	Sulfate	U	29.9	mg/L	9/22/2003	Regular Sample	70696 QUAIL UMA 028
UMA029 UMA029	3384301 3384301	Ammonia (NH3+NH4) as N Calcium	U	0.1 125,000	mg/L ug/L	9/15/2003 9/15/2003	Regular Sample Regular Sample	UMA 029 #3 MTN VIEW DR UMA 029 #3 MTN VIEW DR
UMA029 UMA029	3384301	Iron	U	125,000	ug/L ug/L	9/15/2003	Regular Sample	UMA 029 #3 MTN VIEW DR UMA 029 #3 MTN VIEW DR
UMA029	3384301	Magnesium		84,900	ug/L ug/L	9/15/2003	Regular Sample	UMA 029 #3 MTN VIEW DR
UMA029	3384301	Manganese	U	1.4	ug/L	9/15/2003	Regular Sample	UMA 029 #3 MTN VIEW DR
UMA029	3384301	Nitrate+Nitrite as N		45.9	mg/L	9/15/2003	Regular Sample	UMA 029 #3 MTN VIEW DR
UMA029	3384301	Phosphorus, total	U	0.01	mg/L	9/15/2003	Regular Sample	UMA 029 #3 MTN VIEW DR
UMA029	3384301	Potassium		14,200	ug/L	9/15/2003	Regular Sample	UMA 029 #3 MTN VIEW DR
UMA029	3384301	Sodium		101,000	ug/L	9/15/2003	Regular Sample	UMA 029 #3 MTN VIEW DR
UMA029	3394051	Bromide		0.671	mg/L	9/22/2003	Regular Sample	#3 MTN VIEW UMA 029
UMA029	3394051	Chloride		143	mg/L	9/22/2003	Regular Sample	#3 MTN VIEW UMA 029
UMA029 UMA029	3394051 3394051	Fluoride Perchlorate		0.506 6.65	mg/L	9/22/2003 9/22/2003	Regular Sample Regular Sample	#3 MTN VIEW UMA 029 #3 MTN VIEW UMA 029
UMA029 UMA029			-		ug/L mg/l			
Ι ΜΔ029	3394051	Sulfate		240	mg/L	9/22/2003	Regular Sample	#3 MTN VIEW UMA 029

	Appendix	x 1			
S	ample Re	sults	5		
2003 LUB GWMA S	ynoptic S	Samp	ling Event	Report	

		2003 LUB	GWMA S	ynoptic	Samp	pling Event	Report	
Well ID	EPA Sample ID	Analyte Name	Qualifier	Result	Unit	Date	Sample Type	Sample Description
	-	Analyte Name	Quaimer		onne	Collected	Description	
UMA032	3384353	Ammonia (NH3+NH4) as N	U	0.1	mg/L		Duplicate	81329 W 8TH UMA032
UMA032	3384353	Ammonia (NH3+NH4) as N	U	0.1	mg/L	9/16/2003	Regular Sample	81329 W 8TH UMA032
UMA032	3384353	Bromide	U	0.2	mg/L	9/16/2003	Regular Sample	81329 W 8TH UMA032
UMA032	3384353	Calcium		71,400	ug/L	9/16/2003	Regular Sample	81329 W 8TH UMA032
UMA032	3384353	Chloride		21.3	mg/L	9/16/2003	Regular Sample	81329 W 8TH UMA032
UMA032	3384353	Fluoride		0.343	mg/L	9/16/2003	Regular Sample	81329 W 8TH UMA032
UMA032	3384353	Iron		21.8	ug/L	9/16/2003	Regular Sample	81329 W 8TH UMA032
UMA032	3384353	Magnesium		19,700	ug/L	9/16/2003	Regular Sample	81329 W 8TH UMA032
UMA032	3384353	Manganese	U	1	ug/L	9/16/2003	Regular Sample	81329 W 8TH UMA032
UMA032	3384353	Nitrate+Nitrite as N		8.15	mg/L	9/16/2003	Regular Sample	81329 W 8TH UMA032
UMA032	3384353	Perchlorate	U	1	ug/L	9/16/2003	Regular Sample	81329 W 8TH UMA032
UMA032	3384353	Phosphorus, total		0.0451	mg/L	9/16/2003	Regular Sample	81329 W 8TH UMA032
UMA032	3384353	Phosphorus, total		0.0471	mg/L	9/16/2003	Duplicate	81329 W 8TH UMA032
UMA032	3384353	Potassium		8,780	ug/L		Regular Sample	81329 W 8TH UMA032
UMA032 UMA032	3384353 3384353	Sodium		33,800 43.3	ug/L	9/16/2003	Regular Sample	81329 W 8TH UMA032
		Sulfate Ammonia (NH3+NH4) as N			mg/L	9/16/2003	Regular Sample	81329 W 8TH UMA032
UMA033 UMA033	3384305 3384305			0.105	mg/L	9/16/2003	Regular Sample	UMA 033 81481 W SEVENTH
UMA033	3384305	Calcium Iron		67,100 25.2	ug/L	9/16/2003 9/16/2003	Regular Sample Regular Sample	UMA 033 81481 W SEVENTH UMA 033 81481 W SEVENTH
UMA033	3384305	Magnesium		16,600	ug/L ug/L	9/16/2003	Regular Sample	UMA 033 81481 W SEVENTH
UMA033	3384305	Manganese	U	10,000	ug/L ug/L	9/16/2003	Regular Sample	UMA 033 81481 W SEVENTH UMA 033 81481 W SEVENTH
UMA033	3384305	Nitrate+Nitrite as N	0	7.09	mg/L	9/16/2003	Regular Sample	UMA 033 81481 W SEVENTH
UMA033	3384305	Phosphorus, total		0.0271	mg/L	9/16/2003	Regular Sample	UMA 033 81481 W SEVENTH
UMA033	3384305	Potassium		7,510	ug/L	9/16/2003	Regular Sample	UMA 033 81481 W SEVENTH
UMA033	3384305	Sodium		26,700	ug/L	9/16/2003	Regular Sample	UMA 033 81481 W SEVENTH
UMA033	3394055	Bromide	U	0.2	mg/L	9/22/2003	Regular Sample	81481 W SEVENTH UMA 033
UMA033	3394055	Chloride	i – –	16.4	mg/L	9/22/2003	Regular Sample	81481 W SEVENTH UMA 033
UMA033	3394055	Fluoride	1	0.178	mg/L	9/22/2003	Regular Sample	81481 W SEVENTH UMA 033
UMA033	3394055	Perchlorate	U	1	ug/L	9/22/2003	Regular Sample	81481 W SEVENTH UMA 033
UMA033	3394055	Sulfate	-	23.9	mg/L	9/22/2003	Regular Sample	81481 W SEVENTH UMA 033
UMA034	3384306	Ammonia (NH3+NH4) as N	1	0.116	mg/L	9/16/2003	Regular Sample	UMA 034 74503 FROBERG
UMA034	3384306	Calcium	İ	43,300	ug/L	9/16/2003	Regular Sample	UMA 034 74503 FROBERG
UMA034	3384306	Iron	U	10	ug/L	9/16/2003	Regular Sample	UMA 034 74503 FROBERG
UMA034	3384306	Magnesium	-	9,710	ug/L	9/16/2003	Regular Sample	UMA 034 74503 FROBERG
UMA034	3384306	Manganese	U	1	ug/L	9/16/2003	Regular Sample	UMA 034 74503 FROBERG
UMA034	3384306	Nitrate+Nitrite as N		2	mg/L	9/16/2003	Regular Sample	UMA 034 74503 FROBERG
UMA034	3384306	Phosphorus, total		0.0956	mg/L	9/16/2003	Regular Sample	UMA 034 74503 FROBERG
UMA034	3384306	Potassium		4,720	ug/L	9/16/2003	Regular Sample	UMA 034 74503 FROBERG
UMA034	3384306	Sodium		10,700	ug/L	9/16/2003	Regular Sample	UMA 034 74503 FROBERG
UMA034	3394056	Bromide	U	0.2	mg/L	9/22/2003	Regular Sample	74503 FROBERG UMA 034
UMA034	3394056	Chloride		4.93	mg/L	9/22/2003	Regular Sample	74503 FROBERG UMA 034
UMA034	3394056	Fluoride		0.321	mg/L	9/22/2003	Regular Sample	74503 FROBERG UMA 034
UMA034	3394056	Perchlorate	U	1	ug/L	9/22/2003	Regular Sample	74503 FROBERG UMA 034
UMA034	3394056	Sulfate		12.3	mg/L	9/22/2003	Regular Sample	74503 FROBERG UMA 034
UMA036	3394088	Ammonia (NH3+NH4) as N	U	0.1	mg/L	9/25/2003	Regular Sample	RT. 2 BOX 435 UMA 036
UMA036	3394088	Bromide	U	0.2	mg/L	9/25/2003	Regular Sample	RT. 2 BOX 435 UMA 036
UMA036	3394088	Calcium		59,900	ug/L	9/25/2003	Regular Sample	RT. 2 BOX 435 UMA 036
UMA036	3394088	Chloride		18.2	mg/L	9/25/2003	Regular Sample	RT. 2 BOX 435 UMA 036
UMA036	3394088	Fluoride		0.235	mg/L	9/25/2003	Regular Sample	RT. 2 BOX 435 UMA 036
UMA036	3394088	Iron	U	10	ug/L	9/25/2003	Regular Sample	RT. 2 BOX 435 UMA 036
UMA036	3394088	Magnesium		15,300	ug/L	9/25/2003	Regular Sample	RT. 2 BOX 435 UMA 036
UMA036 UMA036	3394088 3394088	Manganese Nitrate+Nitrite as N	U	1 5.23	ug/L	9/25/2003 9/25/2003	Regular Sample Regular Sample	RT. 2 BOX 435 UMA 036 RT. 2 BOX 435 UMA 036
UMA036	3394088	Perchlorate	U	1	mg/L ug/L	9/25/2003	Regular Sample	RT. 2 BOX 435 UMA 036
UMA036	3394088	Phosphorus, total	0	0.059	mg/L	9/25/2003	Regular Sample	RT. 2 BOX 435 UMA 036
UMA036	3394088	Potassium		7,380	ug/L	9/25/2003	Regular Sample	RT. 2 BOX 435 UMA 036
UMA036	3394088	Sodium		30,800	ug/L	9/25/2003	Regular Sample	RT. 2 BOX 435 UMA 036
UMA036	3394088	Sulfate		30.9	mg/L	9/25/2003	Regular Sample	RT. 2 BOX 435 UMA 036
UMA038	3384313	Ammonia (NH3+NH4) as N	U	0.1	mg/L	9/16/2003	Regular Sample	UMA 038 1800 CHERRY ST
UMA038	3384313	Calcium		72,000	ug/L	9/16/2003	Regular Sample	UMA 038 1800 CHERRY ST UMA 038 1800 CHERRY ST
UMA038	3384313	Iron		104	ug/L ug/L	9/16/2003	Regular Sample	UMA 038 1800 CHERRY ST UMA 038 1800 CHERRY ST
UMA038	3384313	Magnesium		23,300	ug/L	9/16/2003	Regular Sample	UMA 038 1800 CHERRY ST
UMA038	3384313	Magnesium	1	8.6	ug/L	9/16/2003	Regular Sample	UMA 038 1800 CHERRY ST
UMA038	3384313	Nitrate+Nitrite as N	İ	2.4	mg/L	9/16/2003	Regular Sample	UMA 038 1800 CHERRY ST
UMA038	3384313	Phosphorus, total	l	0.0471	mg/L	9/16/2003	Regular Sample	UMA 038 1800 CHERRY ST
UMA038	3384313	Potassium	l	8,400	ug/L	9/16/2003	Regular Sample	UMA 038 1800 CHERRY ST
UMA038	3384313	Sodium		34,200	ug/L	9/16/2003	Regular Sample	UMA 038 1800 CHERRY ST
UMA038	3394062	Bromide	U	0.2	mg/L	9/22/2003	Regular Sample	1800 CHERRY UMA 038
UMA038	3394062	Chloride		20.4	mg/L	9/22/2003	Regular Sample	1800 CHERRY UMA 038
UMA038	3394062	Fluoride		0.312	mg/L	9/22/2003	Regular Sample	1800 CHERRY UMA 038
UMA038	3394062	Perchlorate	U	1	ug/L	9/22/2003	Regular Sample	1800 CHERRY UMA 038
UMA038	3394062	Sulfate		35.9	mg/L	9/22/2003	Regular Sample	1800 CHERRY UMA 038
UMA040	3384356	Ammonia (NH3+NH4) as N		1.23	mg/L	9/16/2003	Regular Sample	80576 N OTTRD UMA040
UMA040	3384356	Bromide	U	0.2	mg/L	9/16/2003	Regular Sample	80576 N OTTRD UMA040
UMA040	3384356	Calcium		50,800	ug/L	9/16/2003	Regular Sample	80576 N OTTRD UMA040
UMA040	3384356	Chloride		21.3	mg/L	9/16/2003	Regular Sample	80576 N OTTRD UMA040
UMA040	3384356	Fluoride		0.402	mg/L	9/16/2003	Regular Sample	80576 N OTTRD UMA040
UMA040	3384356	Iron		766	ug/L	9/16/2003	Regular Sample	80576 N OTTRD UMA040
UMA040	3384356	Magnesium		15,900	ug/L	9/16/2003	Regular Sample	80576 N OTTRD UMA040
UMA040	3384356	Manganese		340	ug/L	9/16/2003	Regular Sample	80576 N OTTRD UMA040
UMA040	3384356	Nitrate+Nitrite as N	U	0.02	mg/L	9/16/2003	Regular Sample	80576 N OTTRD UMA040
UMA040	3384356	Perchlorate	U	1	ug/L	9/16/2003	Regular Sample	80576 N OTTRD UMA040
UMA040	3384356	Phosphorus, total		0.313	mg/L	9/16/2003	Regular Sample	80576 N OTTRD UMA040
UMA040	3384356	Potassium		9,900	ug/L	9/16/2003	Regular Sample	80576 N OTTRD UMA040
UMA040	3384356	Sodium		25,600	ug/L	9/16/2003	Regular Sample	80576 N OTTRD UMA040
UMA040	3384356	Sulfate		36.8	mg/L	9/16/2003	Regular Sample	80576 N OTTRD UMA040
UMA041	3384355	Ammonia (NH3+NH4) as N	U	0.1	mg/L	9/16/2003	Regular Sample	32154 DIAGONAL RD UMA041
UMA041	3384355	Bromide	U	0.2	mg/L	9/16/2003	Regular Sample	32154 DIAGONAL RD UMA041
UMA041	3384355	Calcium		47,700	ug/L	9/16/2003	Regular Sample	32154 DIAGONAL RD UMA041
						9/16/2003	Regular Sample	
UMA041 UMA041	3384355 3384355	Chloride Fluoride		18.9 0.229	mg/L mg/L	9/16/2003	Regular Sample	32154 DIAGONAL RD UMA041 32154 DIAGONAL RD UMA041

Appendix 1
Sample Results
2003 LUB GWMA Synoptic Sampling Event Report

		2003 LUB	B GWMA S	ynoptic	Sam	pling Event		
Well ID	EPA Sample ID	Analyte Name	Qualifier	Result	Unit	Date	Sample Type	Sample Description
		-				Collected	Description	•
UMA041 UMA041	3384355 3384355	Iron Magnesium	U	10 11,300	ug/L ug/L	9/16/2003 9/16/2003	Regular Sample Regular Sample	32154 DIAGONAL RD UMA041 32154 DIAGONAL RD UMA041
UMA041	3384355	Magnesium Manganese	U	11,300	ug/L ug/L	9/16/2003	Regular Sample	32154 DIAGONAL RD UMA041 32154 DIAGONAL RD UMA041
UMA041	3384355	Nitrate+Nitrite as N	0	2.58	mg/L	9/16/2003	Regular Sample	32154 DIAGONAL RD UMA041
UMA041	3384355	Perchlorate	U	1	ug/L	9/16/2003	Regular Sample	32154 DIAGONAL RD UMA041
UMA041	3384355	Phosphorus, total		0.101	mg/L	9/16/2003	Regular Sample	32154 DIAGONAL RD UMA041
UMA041	3384355	Potassium		6,490	ug/L	9/16/2003	Regular Sample	32154 DIAGONAL RD UMA041
UMA041	3384355	Sodium		23,200	ug/L	9/16/2003	Regular Sample	32154 DIAGONAL RD UMA041
UMA041	3384355	Sulfate		19.2	mg/L	9/16/2003	Regular Sample	32154 DIAGONAL RD UMA041
UMA042 UMA042	3384354 3384354	Ammonia (NH3+NH4) as N Bromide	UU	0.1 0.2	mg/L mg/L	9/16/2003 9/16/2003	Regular Sample Regular Sample	32292 E LOOP RD UMA042 32292 E LOOP RD UMA042
UMA042	3384354	Calcium	0	114,000	ug/L	9/16/2003	Regular Sample	32292 E LOOP RD UMA042
UMA042	3384354	Chloride		16.4	mg/L	9/16/2003	Regular Sample	32292 E LOOP RD UMA042
UMA042	3384354	Fluoride		0.345	mg/L	9/16/2003	Regular Sample	32292 E LOOP RD UMA042
UMA042	3384354	Iron		38.2	ug/L	9/16/2003	Regular Sample	32292 E LOOP RD UMA042
UMA042	3384354	Magnesium		32,700	ug/L	9/16/2003	Regular Sample	32292 E LOOP RD UMA042
UMA042	3384354	Manganese	U	1	ug/L	9/16/2003	Regular Sample	32292 E LOOP RD UMA042
UMA042 UMA042	3384354	Nitrate+Nitrite as N		13.2	mg/L	9/16/2003	Regular Sample	32292 E LOOP RD UMA042
UMA042 UMA042	3384354 3384354	Perchlorate Perchlorate		4.34 4.46	ug/L ug/L	9/16/2003	Regular Sample Duplicate	32292 E LOOP RD UMA042 32292 E LOOP RD UMA042
UMA042	3384354	Phosphorus, total		0.0522	mg/L	9/16/2003	Regular Sample	32292 E LOOP RD UMA042 32292 E LOOP RD UMA042
UMA042	3384354	Potassium		7,040	ug/L	9/16/2003	Regular Sample	32292 E LOOP RD UMA042
UMA042	3384354	Sodium		49,900	ug/L	9/16/2003	Regular Sample	32292 E LOOP RD UMA042
UMA042	3384354	Sulfate		52.2	mg/L	9/16/2003	Regular Sample	32292 E LOOP RD UMA042
UMA045	3384357	Ammonia (NH3+NH4) as N	U	0.1	mg/L	9/16/2003	Regular Sample	34070 E LOOP RD UMA045
UMA045	3384357	Bromide	U	0.2	mg/L	9/16/2003	Regular Sample	34070 E LOOP RD UMA045
UMA045	3384357	Calcium		45,700	ug/L	9/16/2003	Regular Sample	34070 E LOOP RD UMA045
UMA045	3384357	Chloride		6.57 0.782	mg/L	9/16/2003	Regular Sample	34070 E LOOP RD UMA045
UMA045 UMA045	3384357 3384357	Fluoride Iron	U	0.782 10	mg/L ug/L	9/16/2003 9/16/2003	Regular Sample Regular Sample	34070 E LOOP RD UMA045 34070 E LOOP RD UMA045
UMA045	3384357	Magnesium	0	30,000	ug/L ug/L	9/16/2003	Regular Sample	34070 E LOOP RD UMA045 34070 E LOOP RD UMA045
UMA045	3384357	Magnesian	U	1	ug/L	9/16/2003	Regular Sample	34070 E LOOP RD UMA045
UMA045	3384357	Nitrate+Nitrite as N	Ì	3.14	mg/L	9/16/2003	Regular Sample	34070 E LOOP RD UMA045
UMA045	3384357	Perchlorate	U	1	ug/L	9/16/2003	Regular Sample	34070 E LOOP RD UMA045
UMA045	3384357	Phosphorus, total	U	0.01	mg/L	9/16/2003	Regular Sample	34070 E LOOP RD UMA045
UMA045	3384357	Potassium		4,950	ug/L	9/16/2003	Regular Sample	34070 E LOOP RD UMA045
UMA045	3384357	Sodium		21,100	ug/L	9/16/2003	Regular Sample	34070 E LOOP RD UMA045 34070 E LOOP RD UMA045
UMA045 UMA046	3384357 3384325	Sulfate Ammonia (NH3+NH4) as N	U	13 0.1	mg/L mg/L	9/16/2003 9/17/2003	Regular Sample Regular Sample	UMA 046 32654 E HIGHLAND EXT
UMA046	3384325	Calcium	0	24,900	ug/L	9/17/2003	Regular Sample	UMA 046 32654 E HIGHLAND EXT
UMA046	3384325	Iron		27	ug/L	9/17/2003	Regular Sample	UMA 046 32654 E HIGHLAND EXT
UMA046	3384325	Magnesium		16,900	ug/L	9/17/2003	Regular Sample	UMA 046 32654 E HIGHLAND EXT
UMA046	3384325	Manganese	U	1	ug/L	9/17/2003	Regular Sample	UMA 046 32654 E HIGHLAND EXT
UMA046	3384325	Nitrate+Nitrite as N		1.96	mg/L	9/17/2003	Regular Sample	UMA 046 32654 E HIGHLAND EXT
UMA046	3384325	Phosphorus, total	U	0.01	mg/L	9/17/2003	Regular Sample	UMA 046 32654 E HIGHLAND EXT
UMA046	3384325	Potassium		3,270	ug/L	9/17/2003	Regular Sample	UMA 046 32654 E HIGHLAND EXT
UMA046 UMA046	3384325 3394074	Sodium Bromide	U	13,500 0.2	ug/L mg/L	9/17/2003 9/23/2003	Regular Sample Regular Sample	UMA 046 32654 E HIGHLAND EXT 32654 E HIGHLAND UMA 046
UMA046	3394074	Chloride	0	5.96	mg/L	9/23/2003	Regular Sample	32654 E HIGHLAND UMA 046
UMA046	3394074	Fluoride		0.257	mg/L	9/23/2003	Regular Sample	32654 E HIGHLAND UMA 046
UMA046	3394074	Perchlorate	U	1	ug/L	9/23/2003	Regular Sample	32654 E HIGHLAND UMA 046
UMA046	3394074	Sulfate		11	mg/L	9/23/2003	Regular Sample	32654 E HIGHLAND UMA 046
UMA047	3384333	Ammonia (NH3+NH4) as N	U	0.1	mg/L	9/18/2003	Regular Sample	UMA 047 555 OLD HINKLE RD
UMA047	3384333	Calcium		43,300	ug/L	9/18/2003	Regular Sample	UMA 047 555 OLD HINKLE RD
UMA047	3384333	Iron	U	10	ug/L	9/18/2003	Regular Sample	UMA 047 555 OLD HINKLE RD
UMA047 UMA047	3384333 3384333	Magnesium Manganese	U	<b>10,600</b> 1	ug/L ug/L	9/18/2003 9/18/2003	Regular Sample Regular Sample	UMA 047 555 OLD HINKLE RD UMA 047 555 OLD HINKLE RD
UMA047	3384333	Nitrate+Nitrite as N	0	3.5	mg/L	9/18/2003	Regular Sample	UMA 047 555 OLD HINKLE RD
UMA047	3384333	Phosphorus, total		0.0309	mg/L	9/18/2003	Regular Sample	UMA 047 555 OLD HINKLE RD
UMA047	3384333	Potassium		4,830	ug/L	9/18/2003	Regular Sample	UMA 047 555 OLD HINKLE RD
UMA047	3384333	Sodium		35,500	ug/L	9/18/2003	Regular Sample	UMA 047 555 OLD HINKLE RD
UMA047	3394082	Bromide		0.237	mg/L	9/24/2003	Regular Sample	550 OLD HINKLE UMA 047
UMA047	3394082	Chloride		28.9	mg/L	9/24/2003	Regular Sample	550 OLD HINKLE UMA 047
UMA047	3394082	Fluoride		0.279	mg/L	9/24/2003	Regular Sample	550 OLD HINKLE UMA 047
UMA047 UMA047	3394082 3394082	Perchlorate Sulfate	J	1.83 30.4	ug/L	9/24/2003	Regular Sample	550 OLD HINKLE UMA 047 550 OLD HINKLE UMA 047
UMA047 UMA048	3394082 3384332	Sulfate Ammonia (NH3+NH4) as N	NA	30.4	mg/L	9/24/2003 9/18/2003	Regular Sample Regular Sample	UMA 048 OTZENBERGER
UMA048	3384332	Calcium	AN	26,600	ug/L	9/18/2003	Regular Sample	UMA 048 OTZENBERGER
UMA048	3384332	Iron	U	10	ug/L	9/18/2003	Regular Sample	UMA 048 OTZENBERGER
UMA048	3384332	Magnesium		7,320	ug/L	9/18/2003	Regular Sample	UMA 048 OTZENBERGER
UMA048	3384332	Manganese	U	1	ug/L	9/18/2003	Regular Sample	UMA 048 OTZENBERGER
UMA048	3384332	Nitrate+Nitrite as N	NA			9/18/2003	Regular Sample	UMA 048 OTZENBERGER
UMA048	3384332	Phosphorus, total	NA			9/18/2003	Regular Sample	UMA 048 OTZENBERGER
UMA048	3384332	Potassium		3,440	ug/L	9/18/2003	Regular Sample	
UMA048 UMA048	3384332 3394081	Sodium Bromide	U	40,800 0.2	ug/L mg/L	9/18/2003	Regular Sample Duplicate	UMA 048 OTZENBERGER OTZENBERGER UMA 048
UMA048 UMA048	3394081	Bromide	U	0.2	mg/L mg/L	9/24/2003	Regular Sample	OTZENBERGER UMA 048 OTZENBERGER UMA 048
UMA048	3394081	Chloride	5	5.78	mg/L	5/27/2005	Duplicate	OTZENBERGER UMA 048
UMA048	3394081	Chloride	İ	5.84	mg/L	9/24/2003	Regular Sample	OTZENBERGER UMA 048
UMA048	3394081	Fluoride		0.57	mg/L	9/24/2003	Regular Sample	OTZENBERGER UMA 048
UMA048	3394081	Fluoride		0.594	mg/L		Duplicate	OTZENBERGER UMA 048
UMA048	3394081	Perchlorate	U	1	ug/L	9/24/2003	Regular Sample	OTZENBERGER UMA 048
UMA048	3394081	Sulfate		10.3	mg/L	9/24/2003	Regular Sample	OTZENBERGER UMA 048
UMA048	3394081 3384326	Sulfate		10.7	mg/L	0/47/0000	Duplicate	OTZENBERGER UMA 048
UMA056		Ammonia (NH3+NH4) as N	l	0.17	mg/L ug/L	9/17/2003 9/17/2003	Regular Sample Regular Sample	UMA 056 78904 N LOOP RD UMA 056 78904 N LOOP RD
LINAVEC								
UMA056	3384326	Calcium	11	44,600 10				
UMA056	3384326 3384326	Calcium Iron	U	10	ug/L	9/17/2003	Regular Sample	UMA 056 78904 N LOOP RD
UMA056 UMA056	3384326 3384326 3384326	Calcium Iron Magnesium			ug/L ug/L	9/17/2003 9/17/2003	Regular Sample Regular Sample	UMA 056 78904 N LOOP RD UMA 056 78904 N LOOP RD
UMA056	3384326 3384326	Calcium Iron	UUU	10 <b>18,700</b>	ug/L	9/17/2003	Regular Sample	UMA 056 78904 N LOOP RD

Appendix 1
Sample Results
2003 LUB GWMA Synoptic Sampling Event Report

Image         Difference         Contract         Description         Description           0000000         3330000         Basking         (7.8)         (7.8)         (7.8)         (7.8)         (7.8)         (7.8)         (7.8)         (7.8)         (7.8)         (7.8)         (7.8)         (7.8)         (7.8)         (7.8)         (7.8)         (7.8)         (7.8)         (7.8)         (7.8)         (7.8)         (7.8)         (7.8)         (7.8)         (7.8)         (7.8)         (7.8)         (7.8)         (7.8)         (7.8)         (7.8)         (7.8)         (7.8)         (7.8)         (7.8)         (7.8)         (7.8)         (7.8)         (7.8)         (7.8)         (7.8)         (7.8)         (7.8)         (7.8)         (7.8)         (7.8)         (7.8)         (7.8)         (7.8)         (7.8)         (7.8)         (7.8)         (7.8)         (7.8)         (7.8)         (7.8)         (7.8)         (7.8)         (7.8)         (7.8)         (7.8)         (7.8)         (7.8)         (7.8)         (7.8)         (7.8)         (7.8)         (7.8)         (7.8)         (7.8)         (7.8)         (7.8)         (7.8)         (7.8)         (7.8)         (7.8)         (7.8)         (7.8)         (7.8)			2003 LUB	GWMA S	ynoptic	Sam	oling Event		
JUM0000         JUM0000         JUM0000         JUM0000         JUM0000         JUM00000         JUM00000         JUM00000         JUM00000         JUM00000         JUM00000         JUM00000         JUM000000         JUM000000000000000000000000000000000000	Well ID	EPA Sample ID	Analyte Name	Qualifier	Result	Unit	Date	Sample Type	Sample Description
Biologie         Status         Ph.39         style         Style         UNLASS         Style          UMAD         Style									
UDUX06         378417         Bernet         6.5         mod.         8202         District Sector         Project Sector         <									
UNDER         33007         Observation         65.0         model         50.000         register servation         model in the internation           UNDER         33007         Perchance         6.5         model         model internation         model internatintern									
UNDOR         338077         Perclosent         6.53         upb         922000         Physics are interested         7000 H 100 0000           UNDOR         338077         Amrona Perclosent         0.1         55         0.1         7000 H 100 0000           UNDOR         344013         Decata         0         1.0         700 H 100 0000         700 H 100 0000           UNDOR         344013         Decata         0         3.0         1.0         1.0         1.0         1.0         1.0         1.0         1.0         1.0         1.0         1.0         1.0         1.0         1.0         1.0         1.0         1.0         1.0         1.0         1.0         1.0         1.0         1.0         1.0         1.0         1.0         1.0         1.0         1.0         1.0         1.0         1.0         1.0         1.0         1.0         1.0         1.0         1.0         1.0         1.0         1.0         1.0         1.0         1.0         1.0         1.0         1.0         1.0         1.0         1.0         1.0         1.0         1.0         1.0         1.0         1.0         1.0         1.0         1.0         1.0         1.0         1.0         1.0 <td></td> <td></td> <td></td> <td></td> <td></td> <td></td> <td></td> <td></td> <td>78904 N LOOP UMA 056</td>									78904 N LOOP UMA 056
Biologie         Biologie         Biologie         Biologie         Biologie         Biologie         Biologie         Biologie         Biologie         Biologie         Biologie         Biologie         Biologie         Biologie         Biologie         Biologie         Biologie         Biologie         Biologie         Biologie         Biologie         Biologie         Biologie         Biologie         Biologie         Biologie         Biologie         Biologie         Biologie         Biologie         Biologie         Biologie         Biologie         Biologie         Biologie         Biologie         Biologie         Biologie         Biologie         Biologie         Biologie         Biologie         Biologie         Biologie         Biologie         Biologie         Biologie         Biologie         Biologie         Biologie         Biologie         Biologie         Biologie         Biologie         Biologie         Biologie         Biologie         Biologie         Biologie         Biologie         Biologie         Biologie         Biologie         Biologie         Biologie         Biologie         Biologie         Biologie         Biologie         Biologie         Biologie         Biologie         Biologie         Biologie         Biologie         Biologie         Biologie         Biologie									
UNADAGE         SIGNED         Signal							9/23/2003		
UB007         342600         Ammen BP1-NH1 an N         U         0.0         0.0         100/0200         Regular Sample         UB007         1148 100 F1161 00 F1061 0							0/22/2002		
Lib.AD7         Houstan         U         1.2         mp1         THERDING         Houstan         Houstan           UMAD7         142500         Calcium         PA         30.000         Pasture         DAA 27 strate R C Houstee           UMAD7         142500         Calcium         Pasture         Pasture         DAA 27 strate R C Houstee           UMAD7         142500         Pasture         Pasture         Pasture         DAA 27 strate R C Houstee           UMAD7         142500         Pasture         Pasture         DAA 27 strate R C Houstee         DAA 27 strate R C Houstee           UMAD7         142500         Pasture         DAA 27 strate R C Houstee         DAA 27 strate R C Houstee         DAA 27 strate R C Houstee           UMAD7         142500         Namer R R R R R R R R R R R R R R R R R R R								-	
Disk         Disk         Disk         Disk         Disk         Disk         Disk         Disk         Disk         Disk         Disk         Disk         Disk         Disk         Disk         Disk         Disk         Disk         Disk         Disk         Disk         Disk         Disk         Disk         Disk         Disk         Disk         Disk         Disk         Disk         Disk         Disk         Disk         Disk         Disk         Disk         Disk         Disk         Disk         Disk         Disk         Disk         Disk         Disk         Disk         Disk         Disk         Disk         Disk         Disk         Disk         Disk         Disk         Disk         Disk         Disk         Disk         Disk         Disk         Disk         Disk         Disk         Disk         Disk         Disk         Disk         Disk         Disk         Disk         Disk         Disk         Disk         Disk         Disk         Disk         Disk         Disk         Disk         Disk         Disk         Disk         Disk         Disk         Disk         Disk         Disk         Disk         Disk         Disk <thdisk< th="">         Disk         Disk         <thd< td=""><td></td><td></td><td></td><td></td><td></td><td></td><td></td><td></td><td></td></thd<></thdisk<>									
UNADOP         Sectors         Registry         Registry <t< td=""><td></td><td></td><td></td><td>0</td><td></td><td></td><td></td><td></td><td></td></t<>				0					
UBARDY         Laboration         U         0         0         0         0         0         Regular Sergio         UBARDY Sergio         UBARDY Sergio         UBARDY Sergio         UBARDY Sergio         UBARDY Sergio         UBARDY Sergio         UBARDY Sergio         UBARDY Sergio         UBARDY Sergio         UBARDY Sergio         UBARDY Sergio         UBARDY Sergio         UBARDY Sergio         UBARDY Sergio         UBARDY Sergio         UBARDY Sergio         UBARDY Sergio         UBARDY Sergio         UBARDY Sergio         UBARDY Sergio         UBARDY Sergio         UBARDY Sergio         UBARDY Sergio         UBARDY Sergio         UBARDY Sergio         UBARDY Sergio         UBARDY Sergio         UBARDY Sergio         UBARDY Sergio         UBARDY Sergio         UBARDY Sergio         UBARDY Sergio         UBARDY Sergio         UBARDY Sergio         UBARDY Sergio         UBARDY Sergio         UBARDY Sergio         UBARDY Sergio         UBARDY Sergio         UBARDY Sergio         UBARDY Sergio         UBARDY Sergio         UBARDY Sergio         UBARDY Sergio         UBARDY Sergio         UBARDY Sergio         UBARDY Sergio         UBARDY Sergio         UBARDY Sergio         UBARDY Sergio         UBARDY Sergio         UBARDY Sergio         UBARDY Sergio         UBARDY Sergio         UBARDY Sergio         UBARDY Sergio         UBARDY Sergio         UBARDY SERGIO         UBARDY SERGIO									UMA 057 81166 N OH RD HERMISTON
UHA007         SeyLetti Sarphi         UP (1012000         Regular Sarphi         UHA 077 still fit is hor is DERUST           UHA027         SEGL00         Magazines         U         100         Total         Regular Sarphi         UHA 077 still fit is hor is DERUST           UHA027         SEGL00         Percelorate         2.04         Total         Regular Sarphi         UHA 077 still fit is hor is DERUST           UHA027         SEGL00         Percelorate         2.04         Total         Regular Sarphi         UHA027 still fit is hor is DERUST           UHA027         SEGL00         Percelorate         2.04         Regular Sarphi         UHA027 still fit is hor is DERUST           UHA027         SEGL00         Percelorate         0.04         Regular Sarphi         UHA027 still fit is hor is DERUST           UHA027         SEGL00         Percelorate         0.04         0.04         Regular Sarphi         UHA027 still fit is hor is DERUST           UHA028         SEGL00         Percelorate         0.04         0.04         Regular Sarphi         UHA027 still fit is hor is DERUST           UHA028         SEGL00         Percelorate         0.04         0.04         Regular Sarphi         UHA028 still fit is hor is DERUST           UHA028         SEGL00         Percelorate						mg/L			UMA 057 81166 N OH RD HERMISTON
UNADOR         199/007         Register Serging         Man OT \$118 R0 FK B0 FK B0 FK B0 FK B0 FK B0 FK B0 FK B0 FK B0 FK B0 FK B0 FK B0 FK B0 FK B0 FK B0 FK B0 FK B0 FK B0 FK B0 FK B0 FK B0 FK B0 FK B0 FK B0 FK B0 FK B0 FK B0 FK B0 FK B0 FK B0 FK B0 FK B0 FK B0 FK B0 FK B0 FK B0 FK B0 FK B0 FK B0 FK B0 FK B0 FK B0 FK B0 FK B0 FK B0 FK B0 FK B0 FK B0 FK B0 FK B0 FK B0 FK B0 FK B0 FK B0 FK B0 FK B0 FK B0 FK B0 FK B0 FK B0 FK B0 FK B0 FK B0 FK B0 FK B0 FK B0 FK B0 FK B0 FK B0 FK B0 FK B0 FK B0 FK B0 FK B0 FK B0 FK B0 FK B0 FK B0 FK B0 FK B0 FK B0 FK B0 FK B0 FK B0 FK B0 FK B0 FK B0 FK B0 FK B0 FK B0 FK B0 FK B0 FK B0 FK B0 FK B0 FK B0 FK B0 FK B0 FK B0 FK B0 FK B0 FK B0 FK B0 FK B0 FK B0 FK B0 FK B0 FK B0 FK B0 FK B0 FK B0 FK B0 FK B0 FK B0 FK B0 FK B0 FK B0 FK B0 FK B0 FK B0 FK B0 FK B0 FK B0 FK B0 FK B0 FK B0 FK B0 FK B0 FK B0 FK B0 FK B0 FK B0 FK B0 FK B0 FK B0 FK B0 FK B0 FK B0 FK B0 FK B0 FK B0 FK B0 FK B0 FK B0 FK B0 FK B0 FK B0 FK B0 FK B0 FK B0 FK B0 FK B0 FK B0 FK B0 FK B0 FK B0 FK B0 FK B0 FK B0 FK B0 FK B0 FK B0 FK B0 FK B0 FK B0 FK B0 FK B0 FK B0 FK B0 FK B0 FK B0 FK B0 FK B0 FK B0 FK B0 FK B0 FK B0 FK B0 FK B0 FK B0 FK B0 FK B0 FK B0 FK B0 FK B0 FK B0 FK B0 FK B0 FK B0 FK B0 FK B0 FK B0 FK B0 FK B0 FK B0 FK B0 FK B0 FK B0 FK B0 FK B0 FK B0 FK B0 FK B0 FK B0 FK B0 FK B0 FK B0 FK B0 FK B0 FK B0 FK B0 FK B0 FK B0 FK B0 FK B0 FK B0 FK B0 FK B0 FK B0 FK B0 FK B0 FK B0 FK B0 FK B0 FK B0 FK B0 FK B0 FK B0 FK B0 FK B0 FK B0 FK B0 FK B0 FK B0 FK B0 FK B0 FK B0 FK B0 FK B0 FK B0 FK B0 FK B0 FK B0 FK B0 FK B0 FK B0 FK B0 FK B0 FK B0 FK B0 FK B0 FK B0 FK B0 FK B0 FK B0 FK B0 FK B0 FK B0 FK B0 FK B0 FK B0 FK B0 FK B0 FK B0 FK B0 FK B0 FK B0 FK B0 FK B0 FK B0 FK B0 FK B0 FK B0 FK B0 FK B0 FK B0 FK B0 FK B0 FK B0 FK B0 FK B0 FK B0 FK B0 FK B0 FK B0 FK B0 FK B0 FK B0 FK B0 FK B0 FK B0 FK B0 FK B0 FK B0 FK B0 FK B0 FK B0 FK B0 FK B0 FK B0 FK B0 FK B0 FK B0 FK B0 FK B0 FK B0 FK B0 FK B0 FK B0 FK B0 FK B0 FK B0 FK B0 FK B0 FK B0 FK B0 FK B0 FK B0 FK B0 FK B0 FK B0 FK B0				U					
LBA027         3324003         Nitract-Rivite as N         12.2         mpl.         014/0007         Regular Sample         UAA 07 21 (dit N.D.R. DIT REGULAR           UAA067         3324003         Perstakent         6.210         014.101/0000         Regular Sample         UAA 057 1108 A DIT RIVE A DIT RIVE A DIT RIVE A DIT RIVE A DIT RIVE A DIT RIVE A DIT RIVE A DIT RIVE A DIT RIVE A DIT RIVE A DIT RIVE A DIT RIVE A DIT RIVE A DIT RIVE A DIT RIVE A DIT RIVE A DIT RIVE A DIT RIVE A DIT RIVE A DIT RIVE A DIT RIVE A DIT RIVE A DIT RIVE A DIT RIVE A DIT RIVE A DIT RIVE A DIT RIVE A DIT RIVE A DIT RIVE A DIT RIVE A DIT RIVE A DIT RIVE A DIT RIVE A DIT RIVE A DIT RIVE A DIT RIVE A DIT RIVE A DIT RIVE A DIT RIVE A DIT RIVE A DIT RIVE A DIT RIVE A DIT RIVE A DIT RIVE A DIT RIVE A DIT RIVE A DIT RIVE A DIT RIVE A DIT RIVE A DIT RIVE A DIT RIVE A DIT RIVE A DIT RIVE A DIT RIVE A DIT RIVE A DIT RIVE A DIT RIVE A DIT RIVE A DIT RIVE A DIT RIVE A DIT RIVE A DIT RIVE A DIT RIVE A DIT RIVE A DIT RIVE A DIT RIVE A DIT RIVE A DIT RIVE A DIT RIVE A DIT RIVE A DIT RIVE A DIT RIVE A DIT RIVE A DIT RIVE A DIT RIVE A DIT RIVE A DIT RIVE A DIT RIVE A DIT RIVE A DIT RIVE A DIT RIVE A DIT RIVE A DIT RIVE A DIT RIVE A DIT RIVE A DIT RIVE A DIT RIVE A DIT RIVE A DIT RIVE A DIT RIVE A DIT RIVE A DIT RIVE A DIT RIVE A DIT RIVE A DIT RIVE A DIT RIVE A DIT RIVE A DIT RIVE A DIT RIVE A DIT RIVE A DIT RIVE A DIT RIVE A DIT RIVE A DIT RIVE A DIT RIVE A DIT RIVE A DIT RIVE A DIT RIVE A DIT RIVE A DIT RIVE A DIT RIVE A DIT RIVE A DIT RIVE A DIT RIVE A DIT RIVE A DIT RIVE A DIT RIVE A DIT RIVE A DIT RIVE A DIT RIVE A DIT RIVE A DIT RIVE A DIT RIVE A DIT RIVE A DIT RIVE A DIT RIVE A DIT RIVE A DIT RIVE A DIT RIVE A DIT RIVE A DIT RIVE A DIT RIVE A DIT RIVE A DIT RIVE A DIT RIVE A DIT RIVE A DIT RIVE A DIT RIVE A DIT RIVE A DIT RIVE A DIT RIVE A DIT RIVE A DIT RIVE A DIT RIVE A DIT					24,200				
UMAG2         342503         Precisions         2.04         up.1         014002         211011         015000         Regult Sarge         UMAG2 711011         0150000         Regult Sarge         UMAG 711011         0150000         Regult Sarge         UMAG 711011         01500000         Regult Sarge         UMAG 711011         01500000000         Regult Sarge         UMAG 711011         01500000000000000000000000000000000000				U	12.2				
UDARGY         3542033         Programmer         UDARGY         State         State         UDARGY         State         State         UDARGY         State         State         <									
UBAG7         3842403         Bodian         52,800         upl.         10112003         Regular Sampa         UBAG7 21158, NO 18 701 68 701 68 701 68 701 68 701 68 701 68 701 68 701 68 701 68 701 68 701 68 701 68 701 68 701 68 701 68 701 68 701 68 701 68 701 68 701 68 701 68 701 68 701 68 701 68 701 68 701 68 701 68 701 68 701 68 701 68 701 68 701 68 701 68 701 68 701 68 701 68 701 68 701 68 701 68 701 68 701 68 701 68 701 68 701 68 701 68 701 68 701 68 701 68 701 68 701 68 701 68 701 68 701 68 701 68 701 68 701 68 701 68 701 68 701 68 701 68 701 68 701 68 701 68 701 68 701 68 701 68 701 68 701 68 701 68 701 68 701 68 701 68 701 68 701 68 701 68 701 68 701 68 701 68 701 68 701 68 701 68 701 68 701 68 701 68 701 68 701 68 701 68 701 68 701 68 701 68 701 68 701 68 701 68 701 68 701 68 701 68 701 68 701 68 701 68 701 68 701 68 701 68 701 68 701 68 701 68 701 68 701 68 701 68 701 68 701 68 701 68 701 68 701 68 701 68 701 68 701 68 701 68 701 68 701 68 701 68 701 68 701 68 701 68 701 68 701 68 701 68 701 68 701 68 701 68 701 68 701 68 701 68 701 68 701 68 701 68 701 68 701 68 701 68 701 68 701 68 701 68 701 68 701 68 701 68 701 68 701 68 701 68 701 68 701 68 701 68 701 68 701 68 701 68 701 68 701 68 701 68 701 68 701 68 701 68 701 68 701 68 701 68 701 68 701 68 701 68 701 68 701 68 701 68 701 68 701 68 701 68 701 68 701 68 701 68 701 68 701 68 701 68 701 68 701 68 701 68 701 68 701 68 701 68 701 68 701 68 701 68 701 68 701 68 701 68 701 68 701 68 701 68 701 68 701 68 701 68 701 68 701 68 701 68 701 68 701 68 701 68 701 68 701 68 701 68 701 68 701 68 701 68 701 68 701 68 701 68 701 68 701 68 701 68 701 68 701 68 701 68 701 68 701 68 701 68 701 68 701 68 701 68 701 68 701 68 701 68 701 68 701 68 701 68 701 68 701 68 701 68 701 68 701 68 701 68 701 68 701 68 701 68 701 68 701 68 701 68 701 68 701 68 701 68 701 68 701 68 701 68 701 68 701 68 701 68 701 68 701 68 701 68 701 700 78 7016 700 78 7016 700000 70000 7000 7000 7000 700000000									UMA 057 81166 N OH RD HERMISTON
URA067         Solface         64.4         mpl, mpl, mpl, mpl, mpl, mpl, mpl, mpl,			Potassium						UMA 057 81166 N OH RD HERMISTON
UMAG6         338/319         Amman (MIS-NN) as N         0.15         mpL         Str2003         Regular Sample         UMAG8 SIMPLOT VIEL as No. 008 SIMPLOT VIEL as No. 008 SIMPLOT VIEL as No. 008 SIMPLOT VIEL as No. 008 SIMPLOT VIEL as No. 008 SIMPLOT VIEL as No. 008 SIMPLOT VIEL as No. 008 SIMPLOT VIEL as No. 008 SIMPLOT VIEL as No. 008 SIMPLOT VIEL as No. 008 SIMPLOT VIEL as No. 008 SIMPLOT VIEL as No. 008 SIMPLOT VIEL as No. 008 SIMPLOT VIEL as No. 008 SIMPLOT VIEL as No. 008 SIMPLOT VIEL as No. 008 SIMPLOT VIEL as No. 008 SIMPLOT VIEL as No. 008 SIMPLOT VIEL as No. 008 SIMPLOT VIEL as No. 008 SIMPLOT VIEL as No. 008 SIMPLOT VIEL as No. 008 SIMPLOT VIEL as No. 008 SIMPLOT VIEL as No. 008 SIMPLOT VIEL as No. 008 SIMPLOT VIEL as No. 008 SIMPLOT VIEL as No. 008 SIMPLOT VIEL as No. 008 SIMPLOT VIEL as No. 008 SIMPLOT VIEL as No. 008 SIMPLOT VIEL as No. 008 SIMPLOT VIEL as No. 008 SIMPLOT VIEL as No. 008 SIMPLOT VIEL as No. 008 SIMPLOT VIEL as No. 008 SIMPLOT VIEL as No. 008 SIMPLOT VIEL as No. 008 SIMPLOT VIEL as No. 008 SIMPLOT VIEL as No. 008 SIMPLOT VIEL as No. 008 SIMPLOT VIEL as No. 008 SIMPLOT VIEL as No. 008 SIMPLOT VIEL as No. 008 SIMPLOT VIEL as No. 008 SIMPLOT VIEL as No. 008 SIMPLOT VIEL as No. 008 SIMPLOT VIEL as No. 008 SIMPLOT VIEL as No. 008 SIMPLOT VIEL as No. 008 SIMPLOT VIEL as No. 008 SIMPLOT VIEL as No. 008 SIMPLOT VIEL as No. 008 SIMPLOT VIEL as No. 008 SIMPLOT VIEL as No. 008 SIMPLOT VIEL as No. 008 SIMPLOT VIEL as No. 008 SIMPLOT VIEL as NO. 008 SIMPLOT VIEL as No. 008 SIMPLOT VIEL as No. 008 SIMPLOT VIEL as NO. 008 SIMPLOT VIEL as NO. 008 SIMPLOT VIEL as NO. 008 SIMPLOT VIEL as NO. 008 SIMPLOT VIEL as NO. 008 SIMPLOT VIEL as NO. 008 SIMPLOT VIEL as NO. 008 SIMPLOT VIEL as NO. 008 SIMPLOT VIEL as NO. 008 SIMPLOT VIEL as NO. 008 SIMPLOT VIEL as NO. 008 SIMPLOT VIEL as NO. 008 SIMPLOT VIEL as NO. 008 SIMPLOT VIEL as NO. 008 SIMPLOT VIEL as NO. 008 SIMPLOT VIEL AS NO. 008 SIMPLOT VIEL AS NO. 008 SIMPLOT									UMA 057 81166 N OH RD HERMISTON
UBA005         358/316         Calcium         69:00         U.L.         N*12003         Regular Smrph         UBA005 SIMPLOT VELL 5           UBA005         338/318         Mangaresa         U         21         00L         017/2003         Regular Smrph         UBA005 SIMPLOT VELL 5           UBA0051         338/318         Mangaresa         U         21         00L         017/2003         Regular Smrph         UBA005 SIMPLOT VELL 5           UBA0053         338/318         Mangaresa         U         21         00L         017/2003         Regular Smrph         UBA005 SIMPLOT VELL 5         00L           UBA0053         338/319         Prosphora, total         0.11         01/2         01/2/2003         Regular Smrph         UBA005 SIMPLOT VELL 5         0.04           UBA0053         338/319         Amronin (M-5H-H4) in N         U         0.1         01/2/2003         Regular Smrph         UBA005 SIMPLOT VELL 5         0.04           UBA0053         338/319         Amronin (M-5H-H4) in N         U         0.1         mpl.         017/2003         Regular Smrph         UBA0058 SIMPLOT VELL 5         0.04           UBA0053         338/319         Amronin (M-5H-H4) in N         U         10         u.0         10/2003         Regular Smrph </td <td></td> <td></td> <td></td> <td></td> <td></td> <td></td> <td></td> <td></td> <td></td>									
UMAG8         3384316         Iron         U         10         upL         Physiol         Regular Simple         UMAG8 SIMPLOT VELL 50           UMAG8         3384318         Migresium         U         23,00         0,01         9172003         Regular Simple         UMAG8 SIMPLOT VELL 50           UMAG8         3384318         Phosphone, total         0,116         9172003         Regular Simple         UMAG8 SIMPLOT VELL 51           UMAG8         3384318         Phosphone, total         0,116         9172003         Regular Simple         UMAG8 SIMPLOT VELL 53           UMAG8         3384319         Phosphone, total         71.00         0,11         9172003         Regular Simple         UMAG8 SIMPLOT VELL 53           UMAG8         3384319         Font         1         0,11         9172003         Regular Simple         UMAG8 SIMPLOT VELL 53           UMAG8         3384319         Font         1         0,11         9172003         Regular Simple         UMAG8 SIMPLOT VELL 53           UMAG8         3384319         Fontphone, total         1         0,11         9172003         Regular Simple         UMAG8 SIMPLOT VELL 53           UMAG8         3384319         Fontphone, total         7,110         0,12         9172003									
UBA063         3384310         Magnetant         P2.300         GL, B. 177033         Regular Sample         UBA0.68 SBMP.OT VELL B           UBA063         3384310         Prosphora, total         0.11         0.14, 0.9172033         Regular Sample         UBA0.68 SBMP.OT VELL B           UBA063         3384310         Prosphora, total         0.11         0.14, 0.9172033         Regular Sample         UBA0.68 SBMP.OT VELL B           UBA063         3384310         Prosphora, total         0.12, 0.172033         Regular Sample         UBA0.68 SBMP.OT VELL B           UBA063         3384310         Softam         0.2, 0.01, 0.127033         Regular Sample         UBA0.68 SBMP.OT VELL B           UBA063         3384310         Annoua Clicking J as N         0.2, 0.01, 0.172033         Regular Sample         UBA0.68 SBMP.OT VELL B         0.00, 0.03, 0.03, 0.03, 0.03, 0.03, 0.03, 0.03, 0.03, 0.03, 0.03, 0.03, 0.03, 0.03, 0.03, 0.03, 0.03, 0.03, 0.03, 0.03, 0.03, 0.03, 0.03, 0.03, 0.03, 0.03, 0.03, 0.03, 0.03, 0.03, 0.03, 0.03, 0.03, 0.03, 0.03, 0.03, 0.03, 0.03, 0.03, 0.03, 0.03, 0.03, 0.03, 0.03, 0.03, 0.03, 0.03, 0.03, 0.03, 0.03, 0.03, 0.03, 0.03, 0.03, 0.03, 0.03, 0.03, 0.03, 0.03, 0.03, 0.03, 0.03, 0.03, 0.03, 0.03, 0.03, 0.03, 0.03, 0.03, 0.03, 0.03, 0.03, 0.03, 0.03, 0.03, 0.03, 0.03, 0.03, 0.03, 0.03, 0.03, 0.03, 0.03, 0.03, 0.03, 0.03, 0.03, 0.03, 0.03, 0.03, 0.03, 0.03, 0.03, 0.03, 0.03, 0.03, 0.03, 0.03, 0.03, 0.03, 0.03, 0.03, 0.03, 0.03, 0.03, 0.03, 0.03, 0.03, 0.03, 0.03, 0.03, 0.03, 0.03, 0.03, 0.03, 0.03, 0.03, 0.03, 0.03, 0.03, 0.03, 0.03, 0.03,									
UAA056         S384318         Miniganese         U         1         UpL         8177000         Regular Sample         UAA068 SMPC17 WELL as           UAA058         S384313         Preshors, total         6         720         Regular Sample         UAA068 SMPC17 WELL as           UAA058         S384313         Preshors, total         6         710         mod         Regular Sample         UAA068 SMPC17 WELL as           UAA058         S384319         Amoria (M13-H14) as N         U         1         mgl         Pri7000         Regular Sample         UAA068 SMPC17 WELL as           UAA058         S384319         Cadum         7         Cadu         Regular Sample         UAA068 SMPC17 WELL as         CA           UAA058         S384319         Magnesium         U         23.500         GQL         Pri70003         Regular Sample         UAA068 SMPC17 WELL as         CA           UAA058         S384319         Magnesium         U         10         Pri70003         Regular Sample         UAA068 SMPC17 WELL as         CA           UAA058         S384319         Marrate-Nitrite as         N         8.11         mgl         Pri70003         Regular Sample         UAA068 SMPC17 WELL as         CA           UAA058         S384519<				U					
UMAC68         SSI4316         Private-Nerrie as N         9.22         mp1, 6177000         Regular Sample         UMA 005 SMPLCT WELL as UMA 005 SMPLCT WELL as UMA 005 SMPLCT WELL as UMA 005 SMPLCT WELL as UMA 005 SMPLCT WELL as UMA 005 SMPLCT WELL as UMA 005 SMPLCT WELL as UMA 005 SMPLCT WELL as UMA 005 SMPLCT WELL as UMA 005 SMPLCT WELL as UMA 005 SMPLCT WELL as UMA 005 SMPLCT WELL as UMA 005 SMPLCT WELL as UMA 005 SMPLCT WELL as UMA 005 SMPLCT WELL as UMA 005 SMPLCT WELL as UMA 005 SMPLCT WELL as UMA 005 SMPLCT WELL as UMA 005 SMPLCT WELL as UMA 005 SMPLCT WELL as UMA 005 SMPLCT WELL as UMA 005 SMPLCT WELL as UMA 005 SMPLCT WELL as UMA 005 SMPLCT WELL as UMA 005 SMPLCT WELL as UMA 005 SMPLCT WELL as UMA 005 SMPLCT WELL as UMA 005 SMPLCT WELL as UMA 005 SMPLCT WELL as UMA 005 SMPLCT WELL as UMA 005 SMPLCT WELL as UMA 005 SMPLCT WELL as UMA 005 SMPLCT WELL as UMA 005 SMPLCT WELL as UMA 005 SMPLCT WELL as UMA 005 SMPLCT WELL as UMA 005 SMPLCT WELL as UMA 005 SMPLCT WELL as UMA 005 SMPLCT WELL as UMA 005 SMPLCT WELL as UMA 005 SMPLCT WELL as UMA 005 SMPLCT WELL as UMA 005 SMPLCT WELL as UMA 005 SMPLCT WELL as UMA 005 SMPLCT WELL as UMA 005 SMPLCT WELL as UMA 005 SMPLCT WELL AS UMA 005 SMPLCT WELL AS UMA 005 SMPLCT WELL AS UMA 005 SMPLCT WELL AS UMA 005 SMPLCT WELL AS UMA 005 SMPLCT WELL AS UMA 005 SMPLCT WELL AS UMA 005 SMPLCT WELL AS UMA 005 SMPLCT WELL AS UMA 005 SMPLCT WELL AS UMA 005 SMPLCT WELL AS UMA 005 SMPLCT WELL AS UMA 005 SMPLCT WELL AS UMA 005 SMPLCT WELL AS UMA 005 SMPLCT WELL AS UMA 005 SMPLCT WELL AS UMA 005 SMPLCT WELL AS UMA 005 SMPLCT WELL AS UMA 005 SMPLCT WELL AS UMA 005 SMPLCT WELL AS UMA 005 SMPLCT WELL AS UMA 005 SMPLCT WELL AS UMA 005 SMPLCT WELL AS UMA 005 SMPLCT WELL AS UMA 005 SMPLCT WELL AS UMA 005 SMPLCT WELL AS UMA 005 SMPLCT WELL AS UMA 005 SMPLCT WELL AS UMA 005 SMPLCT WELL AS UMA 005 SMPLCT WELL AS UMA 005 SMPLCT WELL AS UMA 005 SMPLCT WELL AS UMA 005 SMPLCT WELL AS UMA 005 SMPLCT WELL AS UMA 005 SMPLC				U					
UAA056         SS4316         Prosphorus, total         0.116         mpl, 0.177000         Regular Sample         UAA068 SAMPC TVELL e1           UAA058         SS43119         Amore SS43119         Amore SS43119         Amore SS43119         Amore SS43119         Amore SS43119         Amore SS43119         Amore SS43119         Amore SS43119         Amore SS43119         Amore SS43119         Amore SS43119         Amore SS43119         Amore SS43119         Amore SS43119         Amore SS43119         Amore SS43119         Amore SS43119         Amore SS43119         Amore SS43119         Amore SS43119         Amore SS43119         Amore SS43119         Amore SS43119         Amore SS43119         Amore SS43119         Amore SS43119         Amore SS43119         Amore SS43119         Amore SS43119         Amore SS43119         Amore SS43119         Amore SS43119         Amore SS43119         Amore SS43119         Amore SS43119         Amore SS43119         Amore SS43119         Amore SS43119         Amore SS43119         Amore SS43119         Amore SS43119         Amore SS43119         Amore SS43119         Amore SS43119         Amore SS43119         Amore SS43119         Amore SS43119         Amore SS43119         Amore SS43119         Amore SS43119         Amore SS43119         Amore SS43119         Amore SS43119         Amore SS43119         Amore SS43119         Amore SS43119         Amore SS431									UMA 058 SIMPLOT WELL #3
UBAA666         SB4316         Sodum         T7200         UpL         8172000         Regular Sample         UMA 068 SMPLOT VELL # 30.           UBA666         SB4319         Armonia (N-44H4) at N         U         0.1         0.0         Regular Sample         UMA 068 SMPLOT VELL # 30.           UBA668         SB4319         Moreal         U         0.0         Regular Sample         UMA 068 SMPLOT VELL # 30.           UBA668         SB4319         Marganese         U         1         upL         9177000         Regular Sample         UMA 068 SMPLOT VELL # 30.           UBA668         SB4319         Marganese         U         1         upL         9177000         Regular Sample         UMA 068 SMPLOT VELL # 30.           UBA668         SB44319         Proteinas.         0.1         mpL         9177000         Regular Sample         UMA 068 SMPLOT VELL # 30.           UBA663         SB44319         Proteinas.         0.1         mpL         9177000         Regular Sample         UMA 068 SMPLOT VELL # 30.           UBA663         SB44358         Armonia (N+3+444 as N         U         0.1         mpL         9177000         Regular Sample         2000 BR100E RD UMA 069           UBA663         SB44358         Armonia (N+3+444 as N         U <td>UMA058</td> <td></td> <td></td> <td></td> <td></td> <td>mg/L</td> <td>9/17/2003</td> <td>Regular Sample</td> <td>UMA 058 SIMPLOT WELL #3</td>	UMA058					mg/L	9/17/2003	Regular Sample	UMA 058 SIMPLOT WELL #3
UHAGSB         3384319         Amronal (bits)-Hild as N         U         0.1         mpt, 0         9172003         Regular Sample         UHAGSB SIMPLOT VIELL 83 (AA           UHAGSB         3384319         Tron         U         10         001, 9172003         Regular Sample         UHAG GB SIMPLOT VIELL 83 (AA           UHAGSB         3384319         Tron         U         10         001, 9172003         Regular Sample         UHAG GB SIMPLOT VIELL 83 (AA           UHAGSB         3384319         Nitrate-Nitrite as N         9.10         001, 9172003         Regular Sample         UHAG GB SIMPLOT VIELL 83 (AA           UHAGSB         3384319         Nitrate-Nitrite as N         9.10         9172003         Regular Sample         UHAG GB SIMPLOT VIELL 83 (AA           UHAGSB         3384359         Amrona risk1-HH4 as N         1         0.1         61         9172003         Regular Sample         UHAG GB SIMPLOT VIELL 83 (AA           UHAGGS         3384458         Amrona risk1-HH4 as N         1         0.2         regular Sample         UHAG GB SIMPLOT VIELL 83 (AA           UHAGGS         3384458         Chichim         1.2         regular Sample         28600 BRIDGF RD UHA AS           UHAGGS         3384458         Chichim         1.2         regular Sample <t< td=""><td></td><td></td><td></td><td></td><td></td><td></td><td></td><td></td><td></td></t<>									
UMAG58         3384319         Calcium         P7.200         phy.         917/2003         Regular Sample         UMA 058 SMPLOT VIELLS (DA)           UMA058         3384419         Magnesium         23,60         04,         917/2003         Regular Sample         UMA 058 SMPLOT VIELLS (DA)           UMA058         3384419         Magnesium         0         1         917/2003         Regular Sample         UMA 058 SMPLOT VIELLS (DA)           UMA058         3384419         Phosphorn, total         0.116         917/2003         Regular Sample         UMA 058 SMPLOT VIELLS (DA)           UMA058         3384419         Phosphorn, total         0.116         917/2003         Regular Sample         UMA 058 SMPLOT VIELLS (DA)           UMA058         3384459         Annonion HerzhH4J an V         0         0.1         917/2003         Regular Sample         UMA 058 SMPLOT VIELLS (DA)           UMA053         3384581         Cholroid         12.3         917/2003         Regular Sample         28800 BRIDGE RD UMA 053           UMA053         3384581         Cholroid         12.3         917/2003         Regular Sample         28800 BRIDGE RD UMA 053           UMA053         3384581         Flooride         12.3         917/2003         Regular Sample         28800 BRIDGE RD U									
UMA058         3384319         Iron         U         10         log L         9172003         Regular Sample         UMA058 SIMPLOT WELLS (DA)           UMA058         3384310         Marganese         U         1         040         9172003         Regular Sample         UMA058 SIMPLOT WELLS (DA)           UMA058         3384310         Notavina Simple         0.11         040         9172003         Regular Sample         UMA058 SIMPLOT WELLS (DA)           UMA058         3384310         Notavina Simple         7.110         041         9172003         Regular Sample         UMA058 SIMPLOT WELLS (DA)           UMA058         3384351         Notavina Simple         7.110         041         9172003         Regular Sample         UMA058 SIMPLOT WELLS (DA)           UMA058         3384564         Bronde         0.20         mgl         9172003         Regular Sample         UMA058 SIMPLOT WELLS (DA)           UMA063         3384564         Bronde         5.390         041         9172003         Regular Sample         2860 BRIDGE RD UMA 058 UMA050           UMA063         3384564         Fluxinis         5.390         041         9172003         Regular Sample         2860 BRIDGE RD UMA 058 UMA050           UMA063         3384565         Fluxinis				U					
UMA058         3384319         Magnesie         U         1         9772003         Regular Sample         UMA058         SMMLCT VIELLS (0.A)           UMA058         3384319         Mirrate-Nitrite as N         0.10         mgL         9772003         Regular Sample         UMA 058 SIM/CT VIELLS (0.A)           UMA058         3384319         Phosphorts, total         0.118         mgL         9772003         Regular Sample         UMA 058 SIM/CT VIELLS (0.A)           UMA056         3384319         Samium         772409         mgL         9772003         Regular Sample         UMA 058 SIM/CT VIELLS (0.A)           UMA056         3384358         Armona MPL+HH4 as N         U         0.1         mgL         9772003         Regular Sample         28820 BRIOGE RD UMA 053           UMA063         3384458         Catclum         5.900         upL         9772003         Regular Sample         28820 BRIOGE RD UMA 053           UMA053         338458         Catclum         5.2700         upL         9772003         Regular Sample         28820 BRIOGE RD UMA 053           UMA053         338458         Phorde         1.2.5         mgL         977203         Regular Sample         28820 BRIOGE RD UMA 053           UMA063         3384585         Marate-Nitrite as N				11					
UMA058         3384319         Manganese         U         1         upil         917/2003         Regular Sample         UMA058 SIMPLOT WELL #3 (AA           UMA058         3384319         Prosphorus, Iotal         6.118         mgl. 917/2003         Regular Sample         UMA058 SIMPLOT WELL #3 (AA           UMA058         3384319         Prosphorus, Iotal         6.118         mgl. 917/2003         Regular Sample         UMA 058 SIMPLOT WELL #3 (AD           UMA053         3384358         Ammonia (NH3-NH4) as N         U         7.2         mgl. 917/2003         Regular Sample         28820 BINDER RO UMA 053           UMA063         3384358         Calcium         53,960         upil. 917/2003         Regular Sample         28800 BINDER RO UMA 053           UMA063         3384358         Calcium         53,960         upil. 917/2003         Regular Sample         28800 BINDER RO UMA 053           UMA063         3384358         Manganese         U         1.0         upil. 917/2003         Regular Sample         28800 BINDER RO UMA 053           UMA063         3384358         Manganese         U         1.0         upil. 917/2003         Regular Sample         28800 BINDER RO UMA 053           UMA063         3384358         Manganese         U         1.0         upil. 9				0					
UMA068         3384319         Phosphorus, total         0.118         mg/L         9/172003         Rogular Sample         UMA088 SMH-DT WELL#3 (AA)           UMA058         3384319         Sodium         72.800         ugl, 9/172003         Rogular Sample         UMA 058 SMH-DT WELL#3 (AA)           UMA058         3384358         Armonic M143-N41, AB         U         1         mg/L         9/172003         Regular Sample         28802         BHODE RD UMA 055           UMA058         3384358         Bounde         U         2.0         mg/L         9/172003         Regular Sample         28802         BHODE RD UMA 055           UMA053         3384358         Floride         0.24         mg/L         9/172003         Regular Sample         28802         BHODE RD UMA 055           UMA063         3384358         Floride         0.24         mg/L         9/172003         Regular Sample         28802         BHDOE RD UMA 055           UMA063         3384358         Magnestum         3,700         ug/L         9/172003         Regular Sample         28802         BHDOE RD UMA 055           UMA063         3384358         Potessium         3,270         ug/L         9/172003         Regular Sample         28802         BHDOE RD UMA 055				U	1				
UMA068         3384319         Potassum         7,110         up2         9/172003         Regular Sample         UMA085 SMR-CT YPELL#3 (AA)           UMA063         3384458         Ammonia (NH3-NH4) as N         U         0.1         mg1         9/172003         Regular Sample         28800 BRIDGE RD UMA 055           UMA063         3384458         Calcium         53.90         up1         9/172003         Regular Sample         28800 BRIDGE RD UMA 055           UMA063         3384458         Calcium         53.90         up1         9/172003         Regular Sample         28800 BRIDGE RD UMA 055           UMA063         3384458         Finorie         1.2         1.0         1.0         1.0         1.0         1.0         1.0         1.0         1.0         1.0         1.0         1.0         1.0         1.0         1.0         1.0         1.0         1.0         1.0         1.0         1.0         1.0         1.0         1.0         1.0         1.0         1.0         1.0         1.0         1.0         1.0         1.0         1.0         1.0         1.0         1.0         1.0         1.0         1.0         1.0         1.0         1.0         1.0         1.0         1.0         1.0         1.0									
UMA068         3384319         Sodium         72,800         upl.         01772003         Regular Sample         UMA068 SIMPLOT WELL 83 (DA)           UMA063         3384358         Gradum         0.1         mgL.         01772003         Regular Sample         28020 SINDCE RD UMA 063           UMA063         3384358         Gradum         5.900         upl.         01772003         Regular Sample         28020 SINDCE RD UMA 063           UMA063         3384358         Fluoride         0.24         mgL.         01772003         Regular Sample         28020 SINDCE RD UMA 053           UMA063         3384358         Fluoride         0.24         mgL.         01772003         Regular Sample         28020 SINDCE RD UMA 053           UMA063         3384358         Marganesium         3370         upl.         01772003         Regular Sample         28020 SINDCE RD UMA 053           UMA063         3384358         Prochotato         J         1.7         upl.         01772003         Regular Sample         28020 SINDCE RD UMA 053           UMA063         3384358         Procassum         3.270         upl.         01772003         Regular Sample         28020 SINDCE RD UMA 053           UMA063         33844358         Sodiata         2.21         mgL.<									
UMA063         3384358         Ammonia (NH3-MH4) as N         U         0.1         mg/L         0172003         Regular Sample         28802 BRIDGE RD UMA 063           UMA063         3384358         Galcium         53,900         upL         0172003         Regular Sample         28802 BRIDGE RD UMA 063           UMA063         3384358         Galcium         53,900         upL         0172003         Regular Sample         28802 BRIDGE RD UMA 063           UMA063         3384358         Fluoride         0.24         mg/L         0172003         Regular Sample         28802 BRIDGE RD UMA 053           UMA063         3384358         Humreh         3.700         upL         0172003         Regular Sample         28802 BRIDGE RD UMA 053           UMA063         3384358         Mangenese         U         1         upL         0172003         Regular Sample         28802 BRIDGE RD UMA 053           UMA063         3384358         Perchorate         J         1.7         upL         0172003         Regular Sample         28802 BRIDGE RD UMA 053           UMA063         3384358         Perchorate         J         1.7         upL         0172003         Regular Sample         28802 BRIDGE RD UMA 053           UMA063         33844951         P									
UMAQ63         3384358         Etomide         U         0.2         mgL         01772003         Regular Sample         28820 BRIDGE RD UMA 063           UMAQ63         3384358         Chloride         12.5         mgL         01772003         Regular Sample         28820 BRIDGE RD UMA 063           UMAQ63         3384358         Fluoride         0.244         mgL         01772003         Regular Sample         28820 BRIDGE RD UMA 063           UMAQ63         3384358         fluoride         0.244         mgL         01772003         Regular Sample         28820 BRIDGE RD UMA 063           UMAQ63         3384358         fluorine         U         10         mgL         01772003         Regular Sample         28820 BRIDGE RD UMA 063           UMAQ63         3384358         Phethorem         J         17         mgL         01772003         Regular Sample         28820 BRIDGE RD UMA 063           UMAQ63         3384358         Phosphorus, total         0.419         01772003         Regular Sample         28820 BRIDGE RD UMA 063           UMAQ63         3384358         Solitite         2.29         mgL         01772003         Regular Sample         28820 BRIDGE RD UMA 063           UMAQ63         33844358         Solitite         2.29									
UMAABS         3384358         Calcium         53,900         upL         Marrols         Regular Sample         28820 BRIDGE RD UMA 053           UMAADS         3384358         Fluoride         0.284         rmgL         917/2003         Regular Sample         28820 BRIDGE RD UMA 053           UMAADS         3384358         Fluoride         0.284         rmgL         917/2003         Regular Sample         28820 BRIDGE RD UMA 053           UMAADS         3384358         Manganese         U         1         91/2         917/2003         Regular Sample         28820 BRIDGE RD UMA 053           UMAADS         3384358         Manganese         U         1         91/2         917/2003         Regular Sample         28820 BRIDGE RD UMA 053           UMAADS         3384358         Phosphorus rol         0.91         91/2         917/2003         Regular Sample         28820 BRIDGE RD UMA 053           UMAADS         3384358         Phosphorus rol         2.4000         10/1         91/2         917/2003         Regular Sample         28820 BRIDGE RD UMA 053           UMAADS         3384358         Softim         2.4000         1         91/2         91/2/2003         Regular Sample         28820 BRIDGE RD UMA 053           UMAADS         3384358									
UMAQ63         3384358         Fluoride         12.5         rmg/L         synth         Synth         28920 BRIDGE RD UMA 053           UMAQ63         3384358         Huon         U         10         upL         917/2003         Regular Sample         28920 BRIDGE RD UMA 053           UMAQ63         3384358         Huon         U         10         upL         917/2003         Regular Sample         28920 BRIDGE RD UMA 053           UMAQ63         3384358         Magnesine         1         upL         917/2003         Regular Sample         28920 BRIDGE RD UMA 053           UMAQ63         3384358         Premiorate         J         1.7         upL         917/2003         Regular Sample         28920 BRIDGE RD UMA 053           UMAQ63         3384358         Premptorus, total         0.010         91         917/2003         Regular Sample         28920 BRIDGE RD UMA 053           UMAQ63         3384358         Potestium         3.00         92         917/2003         Regular Sample         28920 BRIDGE RD UMA 053           UMAQ63         33844358         Suntiate         2.23         91         917/2003         Regular Sample         28920 BRIDGE RD UMA 053           UMAQ65         3394087         Ammonit (H143NH4) as N         U </td <td></td> <td></td> <td></td> <td>0</td> <td></td> <td></td> <td></td> <td></td> <td></td>				0					
UMA063         3384388         Iron         U         10         upL         91/72003         Regular Sample         2820 BNIDGE FD UMA 063           UMA063         3384388         Magnesium         33,700         upL         91/72003         Regular Sample         2820 BNIDGE FD UMA 063           UMA063         3384358         Mirate+Mirite as N         7.56         mpL         91/72003         Regular Sample         2820 BNIDGE FD UMA 063           UMA063         3384358         Perchlorate         J         1.7         rupL         91/72003         Regular Sample         2820 BNIDGE FD UMA 063           UMA063         3384358         Perceptorus, total         0.019         mpL         91/72003         Regular Sample         2820 BNIDGE FD UMA 063           UMA063         3384388         Sodium         24,900         upL         91/72003         Regular Sample         2820 BNIDGE FD UMA 063           UMA063         3384387         Ammonia UMA 063         3384087         Choirde         918         91,42         92/42003         Regular Sample         34099 BEACH SHOPE DR UMA 063 </td <td></td> <td>3384358</td> <td>Chloride</td> <td></td> <td>12.5</td> <td></td> <td></td> <td></td> <td></td>		3384358	Chloride		12.5				
UMA063         3384388         Manganese         U         1         UpL         97/72003         Regular Sample         28920         BRIDGE RD UMA 063           UMA063         3384358         Nitrate-Nitrite as N         7.56         mpL         97/72003         Regular Sample         28920         BRIDGE RD UMA 063           UMA063         3384358         Perchlorate         J         1,7         upL         97/72003         Regular Sample         28920         BRIDGE RD UMA 063           UMA063         3384358         Potasium         3,270         upL         97/72003         Regular Sample         28920         BRIDGE RD UMA 063           UMA063         3384358         Sodium         2,29         UpL         97/72003         Regular Sample         28920         BRIDGE RD UMA 063           UMA065         3394067         Ammonia (M3+NH4) as N         U         0.1         mpL         97/42003         Regular Sample         34099         BEACH SHORE ND. UMA 063           UMA065         3394067         Chioride         91.8         mpL         97/42003         Regular Sample         34099         BEACH SHORE ND. UMA 063           UMA065         3394067         Chioride         91.8         10.1         mpL         97/42003									
UMA063         3384358         Manganese         U         1         upL         9/172003         Regular Sample         2820 BRIDGE RD UMA 063           UMA063         3384358         Perchlorate         J         1.7         upL         9/172003         Regular Sample         2820 BRIDGE RD UMA 063           UMA063         3384358         Persphorus, total         0.019         mpL         9/172003         Regular Sample         2820 BRIDGE RD UMA 063           UMA063         3384358         Sodium         24,900         WgL         9/172003         Regular Sample         2820 BRIDGE RD UMA 063           UMA063         3384358         Sodium         24,900         WgL         9/172003         Regular Sample         28920 BRIDGE RD UMA 063           UMA063         3384087         Ammoin (NH3-NH4) as N         U         0.1         mgL         9/242003         Regular Sample         34099 BEACH SNORE NC NE NUA 063           UMA065         3394087         Choirde         91,8         mgL         9/242003         Regular Sample         34099 BEACH SNORE NC NUA 063           UMA065         3394087         Fluoride         0.197         mgL         9/242003         Regular Sample         34099 BEACH SNORE NC NUA 063           UMA065         3394087				U					
UMAQ63         3384356         Nitrate-Nitrite as N         7.56         mpL         9/17/2003         Regular Sample         28820 BRIDGE RD UMA Q63           UMAQ63         3384358         Phosphorus, total         0.019         mpL         9/17/2003         Regular Sample         28820 BRIDGE RD UMA Q63           UMAQ63         3384358         Phosphorus, total         0.019         mpL         9/17/2003         Regular Sample         28820 BRIDGE RD UMA Q63           UMAQ63         3384358         Sodium         22.9         mpL         9/17/2003         Regular Sample         28820 BRIDGE RD UMA Q63           UMAQ65         3384057         Ammonia (M13-NH4) as N         0         0.1         mpL         9/17/2003         Regular Sample         34099 BEACH SHORE DR UMA Q63           UMAQ65         3384087         Chioride         95.100         ugL         9/42/2003         Regular Sample         34099 BEACH SHORE DR UMA Q63           UMAQ65         3384087         Fluoride         0.197         mpL         9/42/2003         Regular Sample         34099 BEACH SHORE DR UMA Q63           UMAQ65         3384087         Fluoride         0.197         mpL         9/42/2003         Regular Sample         34099 BEACH SHORE DR UMA Q63           UMAQ65         3384087									
UMA063         3384356         Perchiorate         J         1.7         upL         9772003         Regular Sample         28820 BRIDGE RD UMA 063           UMA063         3384358         Potasaium         3.270         upL         9772003         Regular Sample         28820 BRIDGE RD UMA 063           UMA063         3384358         Sodium         24,900         upL         9772003         Regular Sample         28820 BRIDGE RD UMA 063           UMA063         3384358         Sulfate         22.9         mpL         9772003         Regular Sample         28920 BRIDGE RD UMA 063           UMA065         3394067         Ammonia (NH3+NH4) as N         U         0.1         mpL         9742003         Regular Sample         34099 BEACH SHORE DR. UMA 063           UMA065         3394067         Choride         91.8         mpL         9742003         Regular Sample         34099 BEACH SHORE DR. UMA 063           UMA065         3394067         Fluoride         0.197         mpL         9742003         Regular Sample         34099 BEACH SHORE DR. UMA 063           UMA065         3394067         Magnesium         0.10         upL         9742003         Regular Sample         34099 BEACH SHORE DR. UMA 063           UMA065         3394067         Magneseium				0					
UMA063         3384358         Phosphorus, total         0.019         mg/L         9/17/2003         Regular Sample         28920         BRIDGE RD UMA 063           UMA063         3384358         Socium         24,900         uplL         9/17/2003         Regular Sample         28920         BRIDGE RD UMA 063           UMA063         3384358         Suffate         22,9         mg/L         9/17/2003         Regular Sample         28920         BRIDGE RD UMA 063           UMA065         3394087         Ammonia (MH3+HH4) as N         U         0.1         mg/L         9/27/2003         Regular Sample         34098 BEACH SHORE DR. UMA 063           UMA065         3394087         Calcium         95,100         uplL         9/24/2003         Regular Sample         34098 BEACH SHORE DR. UMA 063           UMA065         3394087         Chioride         917         mg/L         9/24/2003         Regular Sample         34098 BEACH SHORE DR. UMA 063           UMA065         3394087         Magnesium         35,500         uplL         9/24/2003         Regular Sample         34098 BEACH SHORE DR. UMA 063           UMA065         3394087         Magnesium         35,500         uplL         9/24/2003         Regular Sample         34098 BEACH SHORE DR. UMA 063				J					
UMA063         3384358         Sodium         24,900         qu(L         9/17/2003         Regular Sample         28920 BRIDGE RD UMA 063           UMA065         3394087         Ammonia (NH3+NH4) as N         U         0.1         mg/L         9/17/2003         Regular Sample         24099 BEACH SHORE DR. UMA 063           UMA065         3394087         Calcium         95,100         qu/L         9/24/2003         Regular Sample         34099 BEACH SHORE DR. UMA 063           UMA065         3394087         Calcium         95,100         qu/L         9/24/2003         Regular Sample         34099 BEACH SHORE DR. UMA 063           UMA065         3394087         Fluoride         0.197         mg/L         9/24/2003         Regular Sample         34099 BEACH SHORE DR. UMA 063           UMA065         3394087         Iron         U         10         qu/L         9/24/2003         Regular Sample         34099 BEACH SHORE DR. UMA 063           UMA065         3394087         Manganese         U         1         qu/L         9/24/2003         Regular Sample         34099 BEACH SHORE DR. UMA 063           UMA065         3394087         Prechorate         2.88         qu/L         9/24/2003         Regular Sample         34099 BEACH SHORE DR. UMA 063           UMA065 <td></td> <td></td> <td></td> <td></td> <td></td> <td></td> <td></td> <td></td> <td></td>									
UMA063         3384358         Sulfate         22.9         mg/L         9/17/2003         Regular Sample         28920 BRIDGE RD UMA 063           UMA065         3384087         Rmmoin (NH3-NH4) as N         U         0.1         mg/L         9/24/2003         Regular Sample         34099 BEACH SHORE DR. UMA 06           UMA065         3384087         Calcium         95,100         up/L         9/24/2003         Regular Sample         34099 BEACH SHORE DR. UMA 06           UMA065         3384087         Chloride         917         mg/L         9/24/2003         Regular Sample         34099 BEACH SHORE DR. UMA 06           UMA065         3384087         Fluoride         0.197         mg/L         9/24/2003         Regular Sample         34099 BEACH SHORE DR. UMA 06           UMA065         3384087         Manganesiam         0.90         mg/L         9/24/2003         Regular Sample         34099 BEACH SHORE DR. UMA 06           UMA065         3384087         Manganesia         0.90         mg/L         9/24/2003         Regular Sample         34099 BEACH SHORE DR. UMA 06           UMA065         3394087         Presphoras, total         0.90         mg/L         9/24/2003         Regular Sample         34099 BEACH SHORE DR. UMA 06           UMA065         3394087									
UMA065         3394087         Ammonia (HH3-NH4) as N         U         0.1         mg/L         9/24/2003         Regular Sample         34099 BEACH SHORE DR. UMA 06           UMA065         3394087         Cateium         95,100         ug/L         9/24/2003         Regular Sample         34099 BEACH SHORE DR. UMA 06           UMA065         3394087         Chioride         91.8         mg/L         9/24/2003         Regular Sample         34099 BEACH SHORE DR. UMA 06           UMA065         3394087         Fluoride         0.197         mg/L         9/24/2003         Regular Sample         34099 BEACH SHORE DR. UMA 06           UMA065         3394087         Magnessium         35,500         ug/L         9/24/2003         Regular Sample         34099 BEACH SHORE DR. UMA 06           UMA065         3394087         Marganese         U         1         ug/L         9/24/2003         Regular Sample         34099 BEACH SHORE DR. UMA 06           UMA065         3394087         Marganese         U         1         ug/L         9/24/2003         Regular Sample         34099 BEACH SHORE DR. UMA 06           UMA065         3394087         Perchiorate         2.88         ug/L         9/24/2003         Regular Sample         34099 BEACH SHORE DR. UMA 06           UMA0									
UMA065         3394087         Bromide         0.205         mg/L         9/24/2003         Regular Sample         34099 BEACH SHORE DR. UMA 06           UMA065         3394087         Chloride         91.6         mg/L         9/24/2003         Regular Sample         34099 BEACH SHORE DR. UMA 06           UMA065         3394087         Fluoride         0.197         mg/L         9/24/2003         Regular Sample         34099 BEACH SHORE DR. UMA 06           UMA065         3394087         Iron         U         10         ug/L         9/24/2003         Regular Sample         34099 BEACH SHORE DR. UMA 06           UMA065         3394087         Magnesium         35,900         ug/L         9/24/2003         Regular Sample         34099 BEACH SHORE DR. UMA 06           UMA065         3394087         Magnesium         36,900         ug/L         9/24/2003         Regular Sample         34099 BEACH SHORE DR. UMA 06           UMA065         3394087         Prosphorus, total         0.0176         mg/L         9/24/2003         Regular Sample         34099 BEACH SHORE DR. UMA 06           UMA065         3394087         Posphorus, total         0.0176         mg/L         9/24/2003         Regular Sample         34099 BEACH SHORE DR. UMA 06           UMA065         3394087									
UMA065         3394087         Calcium         99,100         up/L         29/24/2003         Regular Sample         34098 BEACH SHORE DR. UMA 06           UMA065         3394087         Fluoride         91.8         mg/L         29/24/2003         Regular Sample         34098 BEACH SHORE DR. UMA 06           UMA065         3394087         Iron         U         10         ug/L         29/24/2003         Regular Sample         34098 BEACH SHORE DR. UMA 06           UMA065         3394087         Magnesium         35.600         ug/L         29/24/2003         Regular Sample         34098 BEACH SHORE DR. UMA 06           UMA065         3394087         Magnesium         35.600         ug/L         29/24/2003         Regular Sample         34098 BEACH SHORE DR. UMA 06           UMA065         3394087         Nitrate+Nitrite as N         9.09         mg/L         29/24/2003         Regular Sample         34098 BEACH SHORE DR. UMA 06           UMA065         3394087         Prosphorus, total         0.0176         mg/L         29/24/2003         Regular Sample         34098 BEACH SHORE DR. UMA 06           UMA065         3394087         Prosphorus, total         0.0176         mg/L         29/24/2003         Regular Sample         34098 BEACH SHORE DR. UMA 07           UMA065				U					
UMA065         3394087         Chioride         91.8         mg/L         92/42003         Regular Sample         34099 BEACH SHORE DR. UMA 06           UMA065         3394087         Fluoride         0.197         mg/L         92/42003         Regular Sample         34099 BEACH SHORE DR. UMA 06           UMA065         3394087         Magnesium         35,500         ug/L         92/42003         Regular Sample         34099 BEACH SHORE DR. UMA 06           UMA065         3394087         Magnesium         35,500         ug/L         92/42003         Regular Sample         34099 BEACH SHORE DR. UMA 06           UMA065         3394087         Nitrater-Mitrite as N         9.09         mg/L         92/42003         Regular Sample         34098 BEACH SHORE DR. UMA 06           UMA065         3394087         Potosphorus, total         0.0176         mg/L         92/42003         Regular Sample         34098 BEACH SHORE DR. UMA 06           UMA065         3394087         Potosphorus, total         0.0176         mg/L         92/42003         Regular Sample         34098 BEACH SHORE DR. UMA 06           UMA065         3394087         Sodium         85,300         ug/L         92/42003         Regular Sample         34098 BEACH SHORE DR. UMA 07           UMA073         3384382									
UMA065         3394087         Fluoride         0.17         ng/L         9/24/2003         Regular Sample         34099 BEACH SHORE DR. UMA 06           UMA065         3394087         Magnesium         35,500         ug/L         9/24/2003         Regular Sample         34099 BEACH SHORE DR. UMA 06           UMA065         3394087         Manganese         U         1         ug/L         9/24/2003         Regular Sample         34099 BEACH SHORE DR. UMA 06           UMA065         3394087         Nirate-Nirite as N         9.09         mg/L         9/24/2003         Regular Sample         34099 BEACH SHORE DR. UMA 06           UMA065         3394087         Perchiorate         2.88         ug/L         9/24/2003         Regular Sample         34099 BEACH SHORE DR. UMA 06           UMA065         3394087         Ptosshorus, total         0.0176         mg/L         9/24/2003         Regular Sample         34099 BEACH SHORE DR. UMA 06           UMA065         3394087         Softam         14,600         ug/L         9/24/2003         Regular Sample         34099 BEACH SHORE DR. UMA 073           UMA065         3394087         Softam         8334082         Regular Sample         34099 BEACH SHORE DR. UMA 073           UMA073         3384362         Ammonia (NH3+NH4) as N									34099 BEACH SHORE DR. UMA 065
UMA065         3394087         Magnesium         335,00         ug/L         9/24/2003         Regular Sample         34099         BEACH SHORE DR. UMA 06           UMA065         3394087         Nitrate+Nitrite as N         9.09         mg/L         9/24/2003         Regular Sample         34099         BEACH SHORE DR. UMA 06           UMA065         3394087         Perchlorate         2.88         ug/L         9/24/2003         Regular Sample         34099         BEACH SHORE DR. UMA 06           UMA065         3394087         Perchlorate         2.88         ug/L         9/24/2003         Regular Sample         34099         BEACH SHORE DR. UMA 06           UMA065         3394087         Potassium         14,660         ug/L         9/24/2003         Regular Sample         34099         BEACH SHORE DR. UMA 06           UMA065         3394087         Suffate         93.2         mg/L         9/24/2003         Regular Sample         34099         BEACH SHORE DR. UMA 07           UMA073         3384382         Armonia (MH3+NH4) as N         U         0.1         mg/L         9/18/2003         Regular Sample         78554 ECHOLS RD UMA 073           UMA073         3384362         Calcium         54,600         ug/L         9/18/2003         Regular Sample	UMA065	3394087	Fluoride		0.197	mg/L	9/24/2003	Regular Sample	34099 BEACH SHORE DR. UMA 065
UMA065         3394087         Manganese         U         1         ugL         9/24/2003         Regular Sample         34099 BEACH SHORE DR. UMA 06           UMA065         3394087         Perchlorate         2.88         ugL         9/24/2003         Regular Sample         34099 BEACH SHORE DR. UMA 06           UMA065         3394087         Phosphorus, total         0.0176         mgL         9/24/2003         Regular Sample         34099 BEACH SHORE DR. UMA 06           UMA065         3394087         Phosphorus, total         0.0176         mgL         9/24/2003         Regular Sample         34099 BEACH SHORE DR. UMA 06           UMA065         3394087         Sodium         85,300         ugL         9/24/2003         Regular Sample         34099 BEACH SHORE DR. UMA 06           UMA065         3394087         Sodium         85,300         ugL         9/24/2003         Regular Sample         34099 BEACH SHORE DR. UMA 073           UMA073         3384362         Ammonia (NH3+NH4) as N         U         0.1         mgL         9/18/2003         Regular Sample         7854 ECHOLS RD UMA 073           UMA073         3384362         Bromide         U         0.2         mgL         9/18/2003         Regular Sample         78554 ECHOLS RD UMA 073           UMA073				U					34099 BEACH SHORE DR. UMA 065
UMA065         3394087         Nitrate+Nitrite as N         9.09         mpL         9/24/2003         Regular Sample         34099 BEACH SHORE DR. UMA 06           UMA065         3394087         Phosphorus, total         0.0176         9/24/2003         Regular Sample         34099 BEACH SHORE DR. UMA 06           UMA065         3394087         Phosphorus, total         0.0176         mpL         9/24/2003         Regular Sample         34099 BEACH SHORE DR. UMA 06           UMA065         3394087         Sodium         85,300         ugL         9/24/2003         Regular Sample         34099 BEACH SHORE DR. UMA 06           UMA065         3394087         Suffate         93.2         mpL         9/24/2003         Regular Sample         34099 BEACH SHORE DR. UMA 06           UMA073         3384362         Ammonia (NH3+NH4) as N         U         0.1         mgL         9/18/2003         Regular Sample         78554 ECHOLS RD UMA 073           UMA073         3384362         Calcium         54,600         ugL         9/18/2003         Regular Sample         78554 ECHOLS RD UMA 073           UMA073         3384362         Fluoride         0.234         mgL         9/18/2003         Regular Sample         7854 ECHOLS RD UMA 073           UMA073         3384362         Inon <td></td> <td></td> <td></td> <td></td> <td></td> <td></td> <td></td> <td></td> <td>34099 BEACH SHORE DR. UMA 065</td>									34099 BEACH SHORE DR. UMA 065
UMA065         3394087         Perchorate         2.88         ug/L         9/2/4/2003         Regular Sample         34099 BEACH SHORE DR. UMA 06           UMA065         3394087         Phosphorus, total         0.0176         mg/L         9/2/4/2003         Regular Sample         34099 BEACH SHORE DR. UMA 06           UMA065         3394087         Sodium         85,300         ug/L         9/2/4/2003         Regular Sample         34099 BEACH SHORE DR. UMA 06           UMA065         3394087         Suffate         93.2         mg/L         9/2/4/2003         Regular Sample         34099 BEACH SHORE DR. UMA 06           UMA073         3384362         Ammonia (NH3+NH4) as N         U         0.1         mg/L         9/18/2003         Regular Sample         78554 ECHOLS RD UMA 073           UMA073         3384362         Bromide         U         0.2         mg/L         9/18/2003         Regular Sample         78554 ECHOLS RD UMA 073           UMA073         3384362         Choride         28.7         mg/L         9/18/2003         Regular Sample         78554 ECHOLS RD UMA 073           UMA073         3384362         Iron         139         ug/L         9/18/2003         Regular Sample         78554 ECHOLS RD UMA 073           UMA073         3384362				U					
UMA065         3394087         Phosphorus, total         0.0176         mg/L         9/24/2003         Regular Sample         34099         BEACH SHORE DR. UMA 06           UMA065         3394087         Potassium         14,600         ug/L         9/24/2003         Regular Sample         34099         BEACH SHORE DR. UMA 06           UMA065         3394087         Sudium         85,300         ug/L         9/24/2003         Regular Sample         34099         BEACH SHORE DR. UMA 06           UMA065         3394087         Sudiate         93.2         mg/L         9/24/2003         Regular Sample         34099         BEACH SHORE DR. UMA 07           UMA073         3384362         Ammonia (NH3+NH4) as N         U         0.1         mg/L         9/18/2003         Regular Sample         78554 ECHOLS RD UMA 073           UMA073         3384362         Chloride         28.7         mg/L         9/18/2003         Regular Sample         78554 ECHOLS RD UMA 073           UMA073         3384362         Fluoride         0.234         mg/L         9/18/2003         Regular Sample         78554 ECHOLS RD UMA 073           UMA073         3384362         Magnesium         19,200         ug/L         9/18/2003         Regular Sample         78554 ECHOLS RD UMA 073									
UMA065         3394087         Potassium         14,600         ug/L         9/24/2003         Regular Sample         34099 BEACH SHORE DR. UMA 06           UMA065         3394087         Sodium         85,300         ug/L         9/24/2003         Regular Sample         34099 BEACH SHORE DR. UMA 06           UMA065         3394087         Suffate         93.2         mg/L         9/24/2003         Regular Sample         34099 BEACH SHORE DR. UMA 073           UMA073         3384362         Ammonia (NH3+NH4) as N         U         0.1         mg/L         9/18/2003         Regular Sample         78554 ECHOLS RD UMA 073           UMA073         3384362         Calcium         54,600         ug/L         9/18/2003         Regular Sample         78554 ECHOLS RD UMA 073           UMA073         3384362         Chloride         02.7         mg/L         9/18/2003         Regular Sample         78554 ECHOLS RD UMA 073           UMA073         3384362         Iron         139         ug/L         9/18/2003         Regular Sample         78554 ECHOLS RD UMA 073           UMA073         3384362         Magnesium         19,200         ug/L         9/18/2003         Regular Sample         78554 ECHOLS RD UMA 073           UMA073         3384362         Magnesium		0004007				11	0/01/0000		34099 BEACH SHORE DR. UMA 005
UMA065         3394087         Sodium         85,300         ug/L         9/24/2003         Regular Sample         34099 BEACH SHORE DR. UMA 06           UMA073         3384362         Ammonia (MH3+NH4) as N         U         0.1         mg/L         9/24/2003         Regular Sample         78554 ECHOLs RD UMA 073           UMA073         3384362         Bromide         U         0.2         mg/L         9/18/2003         Regular Sample         78554 ECHOLs RD UMA 073           UMA073         3384362         Calcium         54,600         ug/L         9/18/2003         Regular Sample         78554 ECHOLs RD UMA 073           UMA073         3384362         Chloride         28.7         mg/L         9/18/2003         Regular Sample         78554 ECHOLs RD UMA 073           UMA073         3384362         Fluoride         0.234         mg/L         9/18/2003         Regular Sample         78554 ECHOLs RD UMA 073           UMA073         3384362         Iron         139         ug/L         9/18/2003         Regular Sample         78554 ECHOLs RD UMA 073           UMA073         3384362         Magnesium         19,200         ug/L         9/18/2003         Regular Sample         78554 ECHOLs RD UMA 073           UMA073         3384362         Ntrate+Nitrite a				İ					34099 BEACH SHORE DR. UMA 065
UMA073         3384362         Ammonia (NH3+NH4) as N         U         0.1         mg/L         9/18/2003         Regular Sample         78554 ECHOLS RD UMA 073           UMA073         3384362         Bromide         U         0.2         mg/L         9/18/2003         Regular Sample         78554 ECHOLS RD UMA 073           UMA073         3384362         Calcium         54,600         ug/L         9/18/2003         Regular Sample         78554 ECHOLS RD UMA 073           UMA073         3384362         Chloride         28.7         mg/L         9/18/2003         Regular Sample         78554 ECHOLS RD UMA 073           UMA073         3384362         Fluoride         0.234         mg/L         9/18/2003         Regular Sample         78554 ECHOLS RD UMA 073           UMA073         3384362         Magnesium         19,200         ug/L         9/18/2003         Regular Sample         78554 ECHOLS RD UMA 073           UMA073         3384362         Magnese         1.8         ug/L         9/18/2003         Regular Sample         78554 ECHOLS RD UMA 073           UMA073         3384362         Perchlorate         J         1.06         ug/L         9/18/2003         Regular Sample         78554 ECHOLS RD UMA 073           UMA073         3384362		3394087	Sodium		85,300	ug/L	9/24/2003	Regular Sample	34099 BEACH SHORE DR. UMA 065
UMA073         3384362         Bromide         U         0.2         mg/L         9/18/2003         Regular Sample         78554 ECHOLS RD UMA 073           UMA073         3384362         Calcium         54,600         ug/L         9/18/2003         Regular Sample         78554 ECHOLS RD UMA 073           UMA073         3384362         Chloride         28.7         mg/L         9/18/2003         Regular Sample         78554 ECHOLS RD UMA 073           UMA073         3384362         Fluoride         0.234         mg/L         9/18/2003         Regular Sample         78554 ECHOLS RD UMA 073           UMA073         3384362         Iron         139         ug/L         9/18/2003         Regular Sample         78554 ECHOLS RD UMA 073           UMA073         3384362         Magnesium         19,200         ug/L         9/18/2003         Regular Sample         78554 ECHOLS RD UMA 073           UMA073         3384362         Manganese         1.8         ug/L         9/18/2003         Regular Sample         78554 ECHOLS RD UMA 073           UMA073         3384362         Perchiorate         J         1.06         ug/L         9/18/2003         Regular Sample         78554 ECHOLS RD UMA 073           UMA073         3384362         Potassium         6,57									34099 BEACH SHORE DR. UMA 065
UMA073         3384362         Calcium         54,600         ug/L         9/18/2003         Regular Sample         78554 ECHOLS RD UMA 073           UMA073         3384362         Chloride         28.7         mg/L         9/18/2003         Regular Sample         78554 ECHOLS RD UMA 073           UMA073         3384362         Fluoride         0.234         mg/L         9/18/2003         Regular Sample         78554 ECHOLS RD UMA 073           UMA073         3384362         Iron         139         ug/L         9/18/2003         Regular Sample         78554 ECHOLS RD UMA 073           UMA073         3384362         Magnesium         19,200         ug/L         9/18/2003         Regular Sample         78554 ECHOLS RD UMA 073           UMA073         3384362         Manganese         1.8         ug/L         9/18/2003         Regular Sample         78554 ECHOLS RD UMA 073           UMA073         3384362         Perchlorate         J         1.06         ug/L         9/18/2003         Regular Sample         78554 ECHOLS RD UMA 073           UMA073         3384362         Potassium         6,570         ug/L         9/18/2003         Regular Sample         78554 ECHOLS RD UMA 073           UMA073         3384362         Suffate         0.977 <t< td=""><td></td><td></td><td></td><td></td><td></td><td></td><td></td><td></td><td></td></t<>									
UMA073         3384362         Chloride         28.7         mg/L         9/18/2003         Regular Sample         78554 ECHOLS RD UMA 073           UMA073         3384362         Fluoride         0.234         mg/L         9/18/2003         Regular Sample         78554 ECHOLS RD UMA 073           UMA073         3384362         Iron         139         ug/L         9/18/2003         Regular Sample         78554 ECHOLS RD UMA 073           UMA073         3384362         Magnesium         19,200         ug/L         9/18/2003         Regular Sample         78554 ECHOLS RD UMA 073           UMA073         3384362         Magnese         1.8         ug/L         9/18/2003         Regular Sample         78554 ECHOLS RD UMA 073           UMA073         3384362         Maranese         1.8         ug/L         9/18/2003         Regular Sample         78554 ECHOLS RD UMA 073           UMA073         3384362         Perchlorate         J         1.06         ug/L         9/18/2003         Regular Sample         78554 ECHOLS RD UMA 073           UMA073         3384362         Potassium         6,570         ug/L         9/18/2003         Regular Sample         78554 ECHOLS RD UMA 073           UMA073         3384362         Sodium         43,100         ug				U					
UMA073         3384362         Fluoride         0.234         mg/L         9/18/2003         Regular Sample         78554 ECHOLS RD UMA 073           UMA073         3384362         Iron         139         ug/L         9/18/2003         Regular Sample         78554 ECHOLS RD UMA 073           UMA073         3384362         Magnesium         19,200         ug/L         9/18/2003         Regular Sample         78554 ECHOLS RD UMA 073           UMA073         3384362         Manganese         1.8         ug/L         9/18/2003         Regular Sample         78554 ECHOLS RD UMA 073           UMA073         3384362         Nitrate+Nitrite as N         8.48         mg/L         9/18/2003         Regular Sample         78554 ECHOLS RD UMA 073           UMA073         3384362         Perchlorate         J         1.06         ug/L         9/18/2003         Regular Sample         78554 ECHOLS RD UMA 073           UMA073         3384362         Potassium         6,570         ug/L         9/18/2003         Regular Sample         78554 ECHOLS RD UMA 073           UMA073         3384362         Sodium         43,100         ug/L         9/18/2003         Regular Sample         78554 ECHOLS RD UMA 073           UMA073         3384362         Suffate         38.5									
UMA073         3384362         Iron         139         ug/L         9/18/2003         Regular Sample         78554 ECHOLS RD UMA 073           UMA073         3384362         Magnesium         19,200         ug/L         9/18/2003         Regular Sample         78554 ECHOLS RD UMA 073           UMA073         3384362         Manganese         1.8         ug/L         9/18/2003         Regular Sample         78554 ECHOLS RD UMA 073           UMA073         3384362         Nitrate+Nitrite as N         8.48         mg/L         9/18/2003         Regular Sample         78554 ECHOLS RD UMA 073           UMA073         3384362         Perchlorate         J         1.06         ug/L         9/18/2003         Regular Sample         78554 ECHOLS RD UMA 073           UMA073         3384362         Phosphorus, total         0.0974         mg/L         9/18/2003         Regular Sample         78554 ECHOLS RD UMA 073           UMA073         3384362         Potassium         6,570         ug/L         9/18/2003         Regular Sample         78554 ECHOLS RD UMA 073           UMA073         3384362         Stiffate         38,5         mg/L         9/18/2003         Regular Sample         78554 ECHOLS RD UMA 073           UMA078         3384359         Ammonia (NH3+NH4) as N <td></td> <td></td> <td></td> <td>1</td> <td></td> <td></td> <td></td> <td></td> <td></td>				1					
UMA073         3384362         Magnesium         19,200         ug/L         9/18/2003         Regular Sample         78554 ECHOLS RD UMA 073           UMA073         3384362         Manganese         1.8         ug/L         9/18/2003         Regular Sample         78554 ECHOLS RD UMA 073           UMA073         3384362         Mitrate-Nitrite as N         8.48         mg/L         9/18/2003         Regular Sample         78554 ECHOLS RD UMA 073           UMA073         3384362         Perchlorate         J         1.06         ug/L         9/18/2003         Regular Sample         78554 ECHOLS RD UMA 073           UMA073         3384362         Perchlorate         J         1.06         ug/L         9/18/2003         Regular Sample         78554 ECHOLS RD UMA 073           UMA073         3384362         Potassium         6,570         ug/L         9/18/2003         Regular Sample         78554 ECHOLS RD UMA 073           UMA073         3384362         Sodium         43,100         ug/L         9/18/2003         Regular Sample         78554 ECHOLS RD UMA 073           UMA073         3384359         Sulfate         38.5         mg/L         9/18/2003         Regular Sample         78554 ECHOLS RD UMA 073           UMA078         3384359         Sulfate <td></td> <td></td> <td></td> <td></td> <td></td> <td></td> <td></td> <td></td> <td>78554 ECHOLS RD UMA 073</td>									78554 ECHOLS RD UMA 073
UMA073         3384362         Nitrate+Nitrite as N         8.48         mg/L         9/18/2003         Regular Sample         78554 ECHOLS RD UMA 073           UMA073         3384362         Perchlorate         J         1.06         ug/L         9/18/2003         Regular Sample         78554 ECHOLS RD UMA 073           UMA073         3384362         Phosphorus, total         0.0974         mg/L         9/18/2003         Regular Sample         78554 ECHOLS RD UMA 073           UMA073         3384362         Potassium         6,570         ug/L         9/18/2003         Regular Sample         78554 ECHOLS RD UMA 073           UMA073         3384362         Sodium         43,100         ug/L         9/18/2003         Regular Sample         78554 ECHOLS RD UMA 073           UMA073         3384362         Sulfate         38.5         mg/L         9/18/2003         Regular Sample         78554 ECHOLS RD UMA 073           UMA078         3384359         Ammonia (NH3+NH4) as N         U         0.1         mg/L         9/17/2003         Regular Sample         78853 AGNEW RD UMA 073           UMA078         3384359         Ammonia (NH3+NH4) as N         U         0.1         mg/L         9/17/2003         Regular Sample         78853 AGNEW RD UMA 078           UMA078		3384362				ug/L		Regular Sample	78554 ECHOLS RD UMA 073
UMA073         3384362         Perchlorate         J         1.06         ug/L         9/18/2003         Regular Sample         78554 ECHOLS RD UMA 073           UMA073         3384362         Phosphorus, total         0.0974         mg/L         9/18/2003         Regular Sample         78554 ECHOLS RD UMA 073           UMA073         3384362         Potassium         6,570         ug/L         9/18/2003         Regular Sample         78554 ECHOLS RD UMA 073           UMA073         3384362         Sodium         43,100         ug/L         9/18/2003         Regular Sample         78554 ECHOLS RD UMA 073           UMA073         3384362         Sodium         43,100         ug/L         9/18/2003         Regular Sample         78554 ECHOLS RD UMA 073           UMA073         3384359         Suffate         38.5         mg/L         9/18/2003         Regular Sample         78554 ECHOLS RD UMA 073           UMA078         3384359         Suffate         38.5         mg/L         9/18/2003         Regular Sample         78554 ECHOLS RD UMA 073           UMA078         3384359         Bromide         U         0.1         mg/L         9/17/2003         Regular Sample         78853 AGNEW RD UMA 078           UMA078         3384359         Chloride									
UMA073         3384362         Phosphorus, total         0.0974         mg/L         9/18/2003         Regular Sample         78554 ECHOLS RD UMA 073           UMA073         3384362         Potassium         6,570         ug/L         9/18/2003         Regular Sample         78554 ECHOLS RD UMA 073           UMA073         3384362         Sodium         43,100         ug/L         9/18/2003         Regular Sample         78554 ECHOLS RD UMA 073           UMA073         3384362         Sulfate         385.5         mg/L         9/18/2003         Regular Sample         78554 ECHOLS RD UMA 073           UMA078         3384359         Ammonia (NH3+NH4) as N         U         0.1         mg/L         9/17/2003         Regular Sample         78553 AGNEW RD UMA 078           UMA078         3384359         Ammonia (NH3+NH4) as N         U         0.1         mg/L         9/17/2003         Regular Sample         78853 AGNEW RD UMA 078           UMA078         3384359         Calcium         70,100         ug/L         9/17/2003         Regular Sample         78853 AGNEW RD UMA 078           UMA078         3384359         Chloride         22.7         mg/L         9/17/2003         Regular Sample         78853 AGNEW RD UMA 078           UMA078         3384359									
UMA073         3384362         Potassium         6,570         ug/L         9/18/2003         Regular Sample         78554 ECHOLS RD UMA 073           UMA073         3384362         Sodium         43,100         ug/L         9/18/2003         Regular Sample         78554 ECHOLS RD UMA 073           UMA073         3384362         Sulfate         38.5         mg/L         9/18/2003         Regular Sample         78554 ECHOLS RD UMA 073           UMA078         3384359         Ammonia (NH3+NH4) as N         U         0.1         mg/L         9/17/2003         Regular Sample         78554 ECHOLS RD UMA 073           UMA078         3384359         Ammonia (NH3+NH4) as N         U         0.1         mg/L         9/17/2003         Regular Sample         78853 AGNEW RD UMA 078           UMA078         3384359         Bromide         U         0.2         mg/L         9/17/2003         Regular Sample         78853 AGNEW RD UMA 078           UMA078         3384359         Chloride         22.7         mg/L         9/17/2003         Regular Sample         78853 AGNEW RD UMA 078           UMA078         3384359         Fluoride         0.155         mg/L         9/17/2003         Regular Sample         78853 AGNEW RD UMA 078           UMA078         3384359				J					
UMA073         3384362         Sodium         43,100         ug/L         9/18/2003         Regular Sample         78554 ECHOLS RD UMA 073           UMA073         3384362         Sulfate         38.5         mg/L         9/18/2003         Regular Sample         78554 ECHOLS RD UMA 073           UMA073         3384359         Ammonia (MH3+NH4) as N         U         0.1         mg/L         9/18/2003         Regular Sample         78853 AGNEW RD UMA 073           UMA078         3384359         Ammonia (MH3+NH4) as N         U         0.1         mg/L         9/17/2003         Regular Sample         78853 AGNEW RD UMA 078           UMA078         3384359         Bromide         U         0.2         mg/L         9/17/2003         Regular Sample         78853 AGNEW RD UMA 078           UMA078         3384359         Chloride         22.7         mg/L         9/17/2003         Regular Sample         78853 AGNEW RD UMA 078           UMA078         3384359         Fluoride         0.155         mg/L         9/17/2003         Regular Sample         78853 AGNEW RD UMA 078           UMA078         3384359         Iron         U         10         ug/L         9/17/2003         Regular Sample         78853 AGNEW RD UMA 078           UMA078         3384359									
UMA073         3384362         Sulfate         38.5         mg/L         9/18/2003         Regular Sample         78554 ECHOLS RD UMA 073           UMA078         3384359         Ammonia (NH3+NH4) as N         U         0.1         mg/L         9/17/2003         Regular Sample         78654 ECHOLS RD UMA 078           UMA078         3384359         Bromide         U         0.2         mg/L         9/17/2003         Regular Sample         78853 AGNEW RD UMA 078           UMA078         3384359         Calcium         70.100         ug/L         9/17/2003         Regular Sample         78853 AGNEW RD UMA 078           UMA078         3384359         Calcium         70.100         ug/L         9/17/2003         Regular Sample         78853 AGNEW RD UMA 078           UMA078         3384359         Chloride         22.7         mg/L         9/17/2003         Regular Sample         78853 AGNEW RD UMA 078           UMA078         3384359         Fluoride         0.155         mg/L         9/17/2003         Regular Sample         78853 AGNEW RD UMA 078           UMA078         3384359         Iron         U         10         ug/L         9/17/2003         Regular Sample         78853 AGNEW RD UMA 078           UMA078         3384359         Magnesium <td></td> <td></td> <td></td> <td></td> <td></td> <td></td> <td></td> <td></td> <td></td>									
UMA078         3384359         Ammonia (NH3+NH4) as N         U         0.1         mg/L         9/17/2003         Regular Sample         78853 AGNEW RD UMA 078           UMA078         3384359         Bromide         U         0.2         mg/L         9/17/2003         Regular Sample         78853 AGNEW RD UMA 078           UMA078         3384359         Calcium         70,100         ug/L         9/17/2003         Regular Sample         78853 AGNEW RD UMA 078           UMA078         3384359         Chloride         22.7         mg/L         9/17/2003         Regular Sample         78853 AGNEW RD UMA 078           UMA078         3384359         Fluoride         0.155         mg/L         9/17/2003         Regular Sample         78853 AGNEW RD UMA 078           UMA078         3384359         Fluoride         0.155         mg/L         9/17/2003         Regular Sample         78853 AGNEW RD UMA 078           UMA078         3384359         Iron         U         10         ug/L         9/17/2003         Regular Sample         78853 AGNEW RD UMA 078           UMA078         3384359         Magnesium         20,200         ug/L         9/17/2003         Regular Sample         78853 AGNEW RD UMA 078           UMA078         3384359         Manganese<			Sulfate						
UMA078         3384359         Calcium         70,100         ug/L         9/17/2003         Regular Sample         78853 AGNEW RD UMA 078           UMA078         3384359         Chloride         22.7         mg/L         9/17/2003         Regular Sample         78853 AGNEW RD UMA 078           UMA078         3384359         Fluoride         0.155         mg/L         9/17/2003         Regular Sample         78853 AGNEW RD UMA 078           UMA078         3384359         Iron         U         10         ug/L         9/17/2003         Regular Sample         78853 AGNEW RD UMA 078           UMA078         3384359         Iron         U         10         ug/L         9/17/2003         Regular Sample         78853 AGNEW RD UMA 078           UMA078         3384359         Magnesium         20,200         ug/L         9/17/2003         Regular Sample         78853 AGNEW RD UMA 078           UMA078         3384359         Manganese         U         1         ug/L         9/17/2003         Regular Sample         78853 AGNEW RD UMA 078						mg/L		Regular Sample	
UMA078         3384359         Chloride         22.7         mg/L         9/17/2003         Regular Sample         78853 AGNEW RD UMA 078           UMA078         3384359         Fluoride         0.155         mg/L         9/17/2003         Regular Sample         78853 AGNEW RD UMA 078           UMA078         3384359         Iron         U         10         ug/L         9/17/2003         Regular Sample         78853 AGNEW RD UMA 078           UMA078         3384359         Iron         U         10         ug/L         9/17/2003         Regular Sample         78853 AGNEW RD UMA 078           UMA078         3384359         Magnesium         20,200         ug/L         9/17/2003         Regular Sample         78853 AGNEW RD UMA 078           UMA078         3384359         Magnese         U         1         ug/L         9/17/2003         Regular Sample         78853 AGNEW RD UMA 078				U					
UMA078         3384359         Fluoride         0.155         mg/L         9/17/2003         Regular Sample         78853 AGNEW RD UMA 078           UMA078         3384359         Iron         U         10         ug/L         9/17/2003         Regular Sample         78853 AGNEW RD UMA 078           UMA078         3384359         Magnesium         20,200         ug/L         9/17/2003         Regular Sample         78853 AGNEW RD UMA 078           UMA078         3384359         Magnesium         20,200         ug/L         9/17/2003         Regular Sample         78853 AGNEW RD UMA 078           UMA078         3384359         Manganese         U         1         ug/L         9/17/2003         Regular Sample         78853 AGNEW RD UMA 078									
UMA078         3384359         Iron         U         10         ug/L         9/17/2003         Regular Sample         78853 AGNEW RD UMA 078           UMA078         3384359         Magnesium         20,200         ug/L         9/17/2003         Regular Sample         78853 AGNEW RD UMA 078           UMA078         3384359         Magnese         U         1         ug/L         9/17/2003         Regular Sample         78853 AGNEW RD UMA 078									
UMA078         3384359         Magnesium         20,200         ug/L         9/17/2003         Regular Sample         78853 AGNEW RD UMA 078           UMA078         3384359         Manganese         U         1         ug/L         9/17/2003         Regular Sample         78853 AGNEW RD UMA 078				11					
UMA078 3384359 Manganese U 1 ug/L 9/17/2003 Regular Sample 78853 AGNEW RD UMA 078				5					
				U					
UMAU78 3384359 Nitrate+Nitrite as N 9.6 mg/L 9/17/2003 Regular Sample 78853 AGNEW RD UMA 078	UMA078	3384359	Nitrate+Nitrite as N		9.6	mg/L	9/17/2003	Regular Sample	78853 AGNEW RD UMA 078

Appendix 1
Sample Results
2003 LUB GWMA Synoptic Sampling Event Report

		2003 LUE	<u> GWMA S</u>	ynoptic	Sam	oling Event		
Well ID	EPA Sample ID	Analyte Name	Qualifier	Result	Unit	Date	Sample Type	Sample Description
UMA078	3384359	Perchlorate	J	1.14		9/17/2003	Description	78853 AGNEW RD UMA 078
UMA078 UMA078	3384359 3384359	Perchiorate Phosphorus, total	J	1.14 0.071	ug/L mg/L	9/17/2003	Regular Sample Regular Sample	78853 AGNEW RD UMA 078 78853 AGNEW RD UMA 078
UMA078	3384359	Potassium		6,460	ug/L	9/17/2003	Regular Sample	78853 AGNEW RD UMA 078
UMA078	3384359	Sodium		24,700	ug/L	9/17/2003	Regular Sample	78853 AGNEW RD UMA 078
UMA078	3384359	Sulfate		26.6	mg/L	9/17/2003	Regular Sample	78853 AGNEW RD UMA 078
UMA079	3384360	Ammonia (NH3+NH4) as N	U	0.1	mg/L	9/18/2003	Regular Sample	29206 NOBLE RD UMA 079
UMA079	3384360	Bromide	U	0.2	mg/L		Duplicate	29206 NOBLE RD UMA 079
UMA079	3384360	Bromide	U	0.2	mg/L	9/18/2003	Regular Sample	29206 NOBLE RD UMA 079
UMA079	3384360	Calcium		31,300	ug/L	9/18/2003	Regular Sample	29206 NOBLE RD UMA 079
UMA079 UMA079	3384360 3384360	Chloride Chloride		8.34 8.59	mg/L mg/L	9/18/2003	Regular Sample Duplicate	29206 NOBLE RD UMA 079 29206 NOBLE RD UMA 079
UMA079	3384360	Fluoride		0.223	mg/L	9/18/2003	Regular Sample	29206 NOBLE RD UMA 079
UMA079	3384360	Fluoride		0.228	mg/L	0/10/2000	Duplicate	29206 NOBLE RD UMA 079
UMA079	3384360	Iron	U	10	ug/L	9/18/2003	Regular Sample	29206 NOBLE RD UMA 079
UMA079	3384360	Magnesium		10,400	ug/L	9/18/2003	Regular Sample	29206 NOBLE RD UMA 079
UMA079	3384360	Manganese		10.9	ug/L	9/18/2003	Regular Sample	29206 NOBLE RD UMA 079
UMA079	3384360	Nitrate+Nitrite as N		0.835	mg/L	9/18/2003	Regular Sample	29206 NOBLE RD UMA 079
UMA079	3384360	Perchlorate	U	1 0.01	ug/L	9/18/2003	Regular Sample	29206 NOBLE RD UMA 079
UMA079 UMA079	3384360 3384360	Phosphorus, total Potassium	U	4,090	mg/L ug/L	9/18/2003 9/18/2003	Regular Sample Regular Sample	29206 NOBLE RD UMA 079 29206 NOBLE RD UMA 079
UMA079	3384360	Sodium		15,900	ug/L	9/18/2003	Regular Sample	29206 NOBLE RD UMA 079 29206 NOBLE RD UMA 079
UMA079	3384360	Sulfate		10.2	mg/L	3/10/2000	Duplicate	29206 NOBLE RD UMA 079
UMA079	3384360	Sulfate		10.5	mg/L	9/18/2003	Regular Sample	29206 NOBLE RD UMA 079
UMA080	3384365	Ammonia (NH3+NH4) as N	U	0.1	mg/L	9/18/2003	Regular Sample	29893 BUFFALO LAN UMA 080
UMA080	3384365	Bromide		0.266	mg/L	9/18/2003	Regular Sample	29893 BUFFALO LAN UMA 080
UMA080	3384365	Calcium		48,100	ug/L	9/18/2003	Regular Sample	29893 BUFFALO LAN UMA 080
UMA080	3384365	Chloride		36.1	mg/L	9/18/2003	Regular Sample	29893 BUFFALO LAN UMA 080
UMA080	3384365 3384365	Fluoride		0.19	mg/L	9/18/2003	Regular Sample Regular Sample	29893 BUFFALO LAN UMA 080
UMA080 UMA080	3384365 3384365	Iron Magnesium	1	10 17,300	ug/L ug/L	9/18/2003 9/18/2003	Regular Sample Regular Sample	29893 BUFFALO LAN UMA 080 29893 BUFFALO LAN UMA 080
UMA080 UMA080	3384365	Magnesium Manganese	U	17,300	ug/L ug/L	9/18/2003	Regular Sample	29893 BUFFALO LAN UMA 080 29893 BUFFALO LAN UMA 080
UMA080	3384365	Nitrate+Nitrite as N		5.05	mg/L	9/18/2003	Regular Sample	29893 BUFFALO LAN UMA 080
UMA080	3384365	Perchlorate	J	1.6	ug/L	9/18/2003	Regular Sample	29893 BUFFALO LAN UMA 080
UMA080	3384365	Phosphorus, total		0.0578	mg/L	9/18/2003	Regular Sample	29893 BUFFALO LAN UMA 080
UMA080	3384365	Potassium		5,520	ug/L	9/18/2003	Regular Sample	29893 BUFFALO LAN UMA 080
UMA080	3384365	Sodium		22,800	ug/L	9/18/2003	Regular Sample	29893 BUFFALO LAN UMA 080
UMA080	3384365	Sulfate		29.7	mg/L	9/18/2003	Regular Sample	29893 BUFFALO LAN UMA 080
UMA082	3384363 3384363	Ammonia (NH3+NH4) as N Bromide	U	0.1	mg/L	9/18/2003 9/18/2003	Regular Sample	260 W GETTMAN RD UMA 082 260 W GETTMAN RD UMA 082
UMA082 UMA082	3384363	Calcium	0	23,500	mg/L ug/L	9/18/2003	Regular Sample Regular Sample	260 W GETTMAN RD UMA 082 260 W GETTMAN RD UMA 082
UMA082	3384363	Chloride		26.1	mg/L	9/18/2003	Regular Sample	260 W GETTMAN RD UMA 082
UMA082	3384363	Fluoride		0.472	mg/L	9/18/2003	Regular Sample	260 W GETTMAN RD UMA 082
UMA082	3384363	Iron		25.2	ug/L	9/18/2003	Regular Sample	260 W GETTMAN RD UMA 082
UMA082	3384363	Magnesium		8,860	ug/L	9/18/2003	Regular Sample	260 W GETTMAN RD UMA 082
UMA082	3384363	Manganese		12.5	ug/L	9/18/2003	Regular Sample	260 W GETTMAN RD UMA 082
UMA082	3384363	Nitrate+Nitrite as N	U	0.02	mg/L	9/18/2003	Regular Sample	260 W GETTMAN RD UMA 082
UMA082 UMA082	3384363 3384363	Perchlorate Phosphorus, total	U	1 0.0101	ug/L	9/18/2003 9/18/2003	Regular Sample	260 W GETTMAN RD UMA 082 260 W GETTMAN RD UMA 082
UMA082	3384363	Potassium		9,190	mg/L ug/L	9/18/2003	Regular Sample Regular Sample	260 W GETTMAN RD UMA 082
UMA082	3384363	Sodium		57,300	ug/L	9/18/2003	Regular Sample	260 W GETTMAN RD UMA 082
UMA082	3384363	Sulfate		46.2	mg/L	9/18/2003	Regular Sample	260 W GETTMAN RD UMA 082
UMA082	3384364	Ammonia (NH3+NH4) as N	U	0.1	mg/L	9/18/2003	Regular Sample	260 W GETTMAN RD UMA 082 (DUPLICATE)
UMA082	3384364	Bromide	U	0.2	mg/L	9/18/2003	Regular Sample	260 W GETTMAN RD UMA 082 (DUPLICATE)
UMA082	3384364	Calcium		23,400	ug/L	9/18/2003	Regular Sample	260 W GETTMAN RD UMA 082 (DUPLICATE)
UMA082	3384364	Chloride		24.8	mg/L	9/18/2003	Regular Sample	260 W GETTMAN RD UMA 082 (DUPLICATE)
UMA082	3384364	Fluoride		0.483	mg/L	9/18/2003	Regular Sample	260 W GETTMAN RD UMA 082 (DUPLICATE)
UMA082 UMA082	3384364 3384364	Iron Magnesium		28.4 8,820	ug/L ug/L	9/18/2003 9/18/2003	Regular Sample Regular Sample	260 W GETTMAN RD UMA 082 (DUPLICATE) 260 W GETTMAN RD UMA 082 (DUPLICATE)
UMA082	3384364	Magnesium		13.1	ug/L	9/18/2003	Regular Sample	260 W GETTMAN RD UMA 082 (DUPLICATE)
UMA082	3384364	Nitrate+Nitrite as N	U	0.02	mg/L	9/18/2003	Regular Sample	260 W GETTMAN RD UMA 082 (DUPLICATE)
UMA082	3384364	Perchlorate	Ŭ	1	ug/L	9/18/2003	Regular Sample	260 W GETTMAN RD UMA 082 (DUPLICATE)
UMA082	3384364	Phosphorus, total	U	0.01	mg/L	9/18/2003	Regular Sample	260 W GETTMAN RD UMA 082 (DUPLICATE)
UMA082	3384364	Potassium		8,960	ug/L	9/18/2003	Regular Sample	260 W GETTMAN RD UMA 082 (DUPLICATE)
UMA082	3384364	Sodium		57,000	ug/L	9/18/2003	Regular Sample	260 W GETTMAN RD UMA 082 (DUPLICATE)
UMA082	3384364	Sulfate		46.3	mg/L	9/18/2003	Regular Sample	260 W GETTMAN RD UMA 082 (DUPLICATE)
UMA084 UMA084	3384320 3384320	Ammonia (NH3+NH4) as N Ammonia (NH3+NH4) as N	UU	0.1	mg/L	9/17/2003	Duplicate Regular Sample	UMA 084, 78485 LLOYD RD UMA 084, 78485 LLOYD RD
UMA084	3384320	Calcium	0	84,500	mg/L ug/L	9/17/2003	Regular Sample	UMA 084, 78485 LLOYD RD UMA 084, 78485 LLOYD RD
UMA084	3384320	Calcium		85,600	ug/L	0,11,2000	Duplicate	UMA 084, 78485 LLOYD RD
UMA084	3384320	Iron	U	10	ug/L		Duplicate	UMA 084, 78485 LLOYD RD
UMA084	3384320	Iron	Ŭ	10	ug/L	9/17/2003	Regular Sample	UMA 084, 78485 LLOYD RD
UMA084	3384320	Magnesium		29,600	ug/L	9/17/2003	Regular Sample	UMA 084, 78485 LLOYD RD
UMA084	3384320	Magnesium		29,900	ug/L		Duplicate	UMA 084, 78485 LLOYD RD
UMA084	3384320	Manganese	U	1	ug/L	0/47/0000	Duplicate	UMA 084, 78485 LLOYD RD
UMA084 UMA084	3384320 3384320	Manganese Nitrate+Nitrite as N	U	1 11.4	ug/L mg/L	9/17/2003 9/17/2003	Regular Sample Regular Sample	UMA 084, 78485 LLOYD RD UMA 084, 78485 LLOYD RD
UMA084 UMA084	3384320	Phosphorus, total		0.0797	mg/L	3/11/2003	Duplicate	UMA 084, 78485 LLOYD RD
UMA084	3384320	Phosphorus, total		0.0797	mg/L	9/17/2003	Regular Sample	UMA 084, 78485 LLOYD RD
UMA084	3384320	Potassium	1	7,560	ug/L	9/17/2003	Regular Sample	UMA 084, 78485 LLOYD RD
UMA084	3384320	Potassium		7,830	ug/L		Duplicate	UMA 084, 78485 LLOYD RD
UMA084	3384320	Sodium		42,800	ug/L	9/17/2003	Regular Sample	UMA 084, 78485 LLOYD RD
UMA084	3384320	Sodium		44,200	ug/L		Duplicate	UMA 084, 78485 LLOYD RD
UMA084	3394069	Bromide		0.4	mg/L	9/23/2003	Regular Sample	78485 LLOYD RD UMA 084
UMA084	3394069	Chloride		63	mg/L	9/23/2003	Regular Sample	78485 LLOYD RD UMA 084
UMA084 UMA084	3394069 3394069	Fluoride		0.136	mg/L	9/23/2003 9/23/2003	Regular Sample Regular Sample	78485 LLOYD RD UMA 084 78485 LLOYD RD UMA 084
UMA084 UMA084	3394069	Perchlorate Sulfate		2.67 50.5	ug/L mg/L	9/23/2003	Regular Sample	78485 LLOYD RD UMA 084 78485 LLOYD RD UMA 084
UMA085	3384303	Ammonia (NH3+NH4) as N		0.104	mg/L	9/16/2003	Regular Sample	UMA 085 78953 ROOT RD
UMA085	3384303	Calcium	1	88,000	ug/L	9/16/2003	Regular Sample	UMA 085 78953 ROOT RD
UMA085	3384303	Iron	İ	42.6	ug/L	9/16/2003	Regular Sample	UMA 085 78953 ROOT RD
UMA085	3384303	Magnesium		32,600	ug/L	9/16/2003	Regular Sample	UMA 085 78953 ROOT RD

Appendix 1
Sample Results
2003 LUB GWMA Synoptic Sampling Event Report

		2003 LUE	GWINA 3	ynoptic	Sam	oling Event		
Well ID	EPA Sample ID	Analyte Name	Qualifier	Result	Unit	Date Collected	Sample Type Description	Sample Description
UMA085	3384303	Manganese		2	ug/L	9/16/2003	Regular Sample	UMA 085 78953 ROOT RD
UMA085	3384303	Nitrate+Nitrite as N		35.6	mg/L	9/16/2003	Regular Sample	UMA 085 78953 ROOT RD
UMA085	3384303	Phosphorus, total		0.0408	mg/L	9/16/2003	Regular Sample	UMA 085 78953 ROOT RD
UMA085	3384303	Potassium		9,620	ug/L	9/16/2003	Regular Sample	UMA 085 78953 ROOT RD
UMA085	3384303	Sodium		58,800	ug/L	9/16/2003	Regular Sample	UMA 085 78953 ROOT RD
UMA085 UMA085	3394053 3394053	Bromide Chloride	U	0.2 74.8	mg/L mg/L	9/22/2003 9/22/2003	Regular Sample Regular Sample	78953 ROOT LN UMA 085 78953 ROOT LN UMA 085
UMA085	3394053	Fluoride		0.374	mg/L	9/22/2003	Regular Sample	78953 ROOT LN UMA 085
UMA085	3394053	Perchlorate		3.19	ug/L	9/22/2003	Regular Sample	78953 ROOT LN UMA 085
UMA085	3394053	Sulfate		83.1	mg/L	9/22/2003	Regular Sample	78953 ROOT LN UMA 085
UMA086	3384352	Ammonia (NH3+NH4) as N	U	0.1	mg/L	9/16/2003	Regular Sample	491 COLUMBIA UMA086
UMA086	3384352	Bromide	U	0.2	mg/L	9/16/2003	Regular Sample	491 COLUMBIA UMA086
UMA086	3384352	Calcium		61,800	ug/L		Duplicate	491 COLUMBIA UMA086
UMA086	3384352	Calcium		62,700	ug/L	9/16/2003	Regular Sample	491 COLUMBIA UMA086
UMA086	3384352	Chloride		21.4	mg/L	9/16/2003	Regular Sample	491 COLUMBIA UMA086
UMA086 UMA086	3384352 3384352	Fluoride Iron		0.457 35.9	mg/L ug/L	9/16/2003	Regular Sample Duplicate	491 COLUMBIA UMA086 491 COLUMBIA UMA086
UMA086	3384352	Iron		36	ug/L	9/16/2003	Regular Sample	491 COLUMBIA UMA080
UMA086	3384352	Magnesium		26,200	ug/L	0/10/2000	Duplicate	491 COLUMBIA UMA086
UMA086	3384352	Magnesium		26,300	ug/L	9/16/2003	Regular Sample	491 COLUMBIA UMA086
UMA086	3384352	Manganese	U	1	ug/L		Duplicate	491 COLUMBIA UMA086
UMA086	3384352	Manganese	U	1	ug/L	9/16/2003	Regular Sample	491 COLUMBIA UMA086
UMA086	3384352	Nitrate+Nitrite as N		6.73	mg/L	9/16/2003	Regular Sample	491 COLUMBIA UMA086
UMA086	3384352	Perchlorate	J	1.22	ug/L	9/16/2003	Regular Sample	491 COLUMBIA UMA086
UMA086 UMA086	3384352 3384352	Phosphorus, total Potassium		0.029 7,540	mg/L ug/L	9/16/2003 9/16/2003	Regular Sample Regular Sample	491 COLUMBIA UMA086 491 COLUMBIA UMA086
UMA086 UMA086	3384352 3384352	Potassium		7,540	ug/L ug/L	3/10/2003	Duplicate	491 COLUMBIA UMA086 491 COLUMBIA UMA086
UMA086	3384352	Sodium		35,300	ug/L	9/16/2003	Regular Sample	491 COLUMBIA UMA086
UMA086	3384352	Sodium	İ	35,700	ug/L		Duplicate	491 COLUMBIA UMA086
UMA086	3384352	Sulfate		35.2	mg/L	9/16/2003	Regular Sample	491 COLUMBIA UMA086
UMA089	3404206	Ammonia (NH3+NH4) as N	U	0.1	mg/L	9/30/2003	Regular Sample	UMA 089 78671 RUDDER LN
UMA089	3404206	Bromide	U	0.2	mg/L	9/30/2003	Regular Sample	UMA 089 78671 RUDDER LN
UMA089	3404206	Calcium		123,000	ug/L	9/30/2003	Regular Sample	UMA 089 78671 RUDDER LN
UMA089	3404206	Chloride		25.9	mg/L	9/30/2003	Regular Sample	UMA 089 78671 RUDDER LN
UMA089 UMA089	3404206 3404206	Fluoride Iron		0.107 198	mg/L ug/L	9/30/2003 9/30/2003	Regular Sample Regular Sample	UMA 089 78671 RUDDER LN UMA 089 78671 RUDDER LN
UMA089	3404206	Magnesium		28,900	ug/L	9/30/2003	Regular Sample	UMA 089 78671 RUDDER LN
UMA089	3404206	Manganese		1.8	ug/L	9/30/2003	Regular Sample	UMA 089 78671 RUDDER LN
UMA089	3404206	Nitrate+Nitrite as N		9.72	mg/L	9/30/2003	Regular Sample	UMA 089 78671 RUDDER LN
UMA089	3404206	Perchlorate	U	1	ug/L	9/30/2003	Regular Sample	UMA 089 78671 RUDDER LN
UMA089	3404206	Phosphorus, total		0.0573	mg/L	9/30/2003	Regular Sample	UMA 089 78671 RUDDER LN
UMA089	3404206	Potassium		7,880	ug/L	9/30/2003	Regular Sample	UMA 089 78671 RUDDER LN
UMA089	3404206	Sodium		22,400	ug/L	9/30/2003	Regular Sample	UMA 089 78671 RUDDER LN
UMA089 UMA094	3404206 3384322	Sulfate Ammonia (NH3+NH4) as N		23.4 0.101	mg/L mg/L	9/30/2003 9/17/2003	Regular Sample Regular Sample	UMA 089 78671 RUDDER LN UMA 094 79028 AGNEW RD
UMA094	3384322	Calcium		71,700	ug/L	9/17/2003	Regular Sample	UMA 094 79028 AGNEW RD
UMA094	3384322	Iron	U	10	ug/L	9/17/2003	Regular Sample	UMA 094 79028 AGNEW RD
UMA094	3384322	Magnesium		22,200	ug/L	9/17/2003	Regular Sample	UMA 094 79028 AGNEW RD
UMA094	3384322	Manganese	U	1	ug/L	9/17/2003	Regular Sample	UMA 094 79028 AGNEW RD
UMA094	3384322	Nitrate+Nitrite as N		7.5	mg/L	9/17/2003	Regular Sample	UMA 094 79028 AGNEW RD
UMA094	3384322	Phosphorus, total		0.0827	mg/L	9/17/2003	Regular Sample	UMA 094 79028 AGNEW RD
UMA094 UMA094	3384322 3384322	Potassium Sodium		5,250 17,700	ug/L ug/L	9/17/2003 9/17/2003	Regular Sample Regular Sample	UMA 094 79028 AGNEW RD UMA 094 79028 AGNEW RD
UMA094	3394071	Bromide	U	0.2	mg/L	9/23/2003	Regular Sample	79028 AGNEW UMA 094
UMA094	3394071	Chloride	0	12.4	mg/L	9/23/2003	Regular Sample	79028 AGNEW UMA 094
UMA094	3394071	Fluoride		0.153	mg/L	9/23/2003	Regular Sample	79028 AGNEW UMA 094
UMA094	3394071	Perchlorate	J	1.17	ug/L	9/23/2003	Regular Sample	79028 AGNEW UMA 094
UMA094	3394071	Sulfate		15.1	mg/L	9/23/2003	Regular Sample	79028 AGNEW UMA 094
UMA096	3384312	Ammonia (NH3+NH4) as N		0.135	mg/L	9/16/2003	Regular Sample	UMA 096 28435 SOUTHSHORE DR
UMA096	3384312	Calcium		65,000	ug/L	9/16/2003	Regular Sample	UMA 096 28435 SOUTHSHORE DR
UMA096	3384312	Iron		49.6	ug/L	9/16/2003	Regular Sample	UMA 096 28435 SOUTHSHORE DR
UMA096 UMA096	3384312 3384312	Magnesium Manganese		25,300 1.6	ug/L ug/L	9/16/2003 9/16/2003	Regular Sample Regular Sample	UMA 096 28435 SOUTHSHORE DR UMA 096 28435 SOUTHSHORE DR
UMA096	3384312	Nitrate+Nitrite as N		1.6	mg/L	9/16/2003	Regular Sample	UMA 096 28435 SOUTHSHORE DR
UMA096	3384312	Phosphorus, total	1	0.0368	mg/L	9/16/2003	Regular Sample	UMA 096 28435 SOUTHSHORE DR
UMA096	3384312	Potassium	İ	6,930	ug/L	9/16/2003	Regular Sample	UMA 096 28435 SOUTHSHORE DR
UMA096	3384312	Sodium		36,800	ug/L	9/16/2003	Regular Sample	UMA 096 28435 SOUTHSHORE DR
UMA096	3394061	Bromide	U	0.2	mg/L	9/22/2003	Regular Sample	28435 SOUTHSHORE DR
UMA096	3394061	Chloride		18.9	mg/L	9/22/2003	Regular Sample	28435 SOUTHSHORE DR
UMA096	3394061	Fluoride		0.257	mg/L	9/22/2003	Regular Sample	28435 SOUTHSHORE DR
UMA096 UMA096	3394061 3394061	Perchlorate Sulfate	J	1.43 26.2	ug/L mg/L	9/22/2003 9/22/2003	Regular Sample Regular Sample	28435 SOUTHSHORE DR 28435 SOUTHSHORE DR
UMA101	3394061	Ammonia (NH3+NH4) as N	U	0.1	mg/L	9/22/2003	Regular Sample	28433 SOUTHSHORE DR 2280 SE 19TH ( UMA 101)
UMA101	3394135	Bromide	5	0.1	mg/L	9/24/2003	Regular Sample	2280 SE 191H ( UMA 101) 2280 SE 19TH ( UMA 101)
UMA101	3394135	Calcium	1	21,200	ug/L	9/24/2003	Regular Sample	2280 SE 19TH ( UMA 101)
UMA101	3394135	Chloride	l .	35.8	mg/L	9/24/2003	Regular Sample	2280 SE 19TH ( UMA 101)
UMA101	3394135	Fluoride		0.307	mg/L	9/24/2003	Regular Sample	2280 SE 19TH ( UMA 101)
UMA101	3394135	Iron		14	ug/L	9/24/2003	Regular Sample	2280 SE 19TH ( UMA 101)
UMA101	3394135	Magnesium		8,460	ug/L	9/24/2003	Regular Sample	2280 SE 19TH ( UMA 101)
UMA101	3394135	Manganese	U	1	ug/L	9/24/2003	Regular Sample	2280 SE 19TH ( UMA 101)
UMA101	3394135	Nitrate+Nitrite as N		3.7	mg/L	9/24/2003	Regular Sample	2280 SE 19TH ( UMA 101)
UMA101 UMA101	3394135 3394135	Perchlorate Perchlorate		3.47 3.54	ug/L ug/L	9/24/2003	Regular Sample Duplicate	2280 SE 19TH ( UMA 101) 2280 SE 19TH ( UMA 101)
UMA101 UMA101	3394135	Phosphorus, total	U	0.01	mg/L	9/24/2003	Regular Sample	2280 SE 19TH ( UMA 101) 2280 SE 19TH ( UMA 101)
UMA101	3394135	Priosphorus, total Potassium	5	5,220	ug/L	9/24/2003	Regular Sample	2280 SE 191H ( UMA 101) 2280 SE 19TH ( UMA 101)
UMA101	3394135	Sodium	1	56,000	ug/L	9/24/2003	Regular Sample	2280 SE 19TH ( UMA 101)
UMA101	3394135	Sulfate		21.3	mg/L	9/24/2003	Regular Sample	2280 SE 19TH ( UMA 101)
UMA103	3384311	Ammonia (NH3+NH4) as N	U	0.1	mg/L	9/16/2003	Regular Sample	UMA 103 81855 RAND RD
UMA103	3384311	Calcium		67,200	ug/L	9/16/2003	Regular Sample	UMA 103 81855 RAND RD
UMA103	3384311	Iron	U	10	ug/L	9/16/2003	Regular Sample	UMA 103 81855 RAND RD
UMA103	3384311	Magnesium		43,000	ug/L	9/16/2003	Regular Sample	UMA 103 81855 RAND RD

Appendix 1
Sample Results
2003 LUB GWMA Synoptic Sampling Event Report

We								Report	
	ell ID	EPA Sample ID	Analyte Name	Qualifier	Result	Unit	Date	Sample Type	Sample Description
		-	Analyte Name		Result	Unit	Collected	Description	
	1A103	3384311	Manganese	U	1	ug/L	9/16/2003	Regular Sample	UMA 103 81855 RAND RD
	1A103	3384311	Nitrate+Nitrite as N		22.9	mg/L	9/16/2003	Regular Sample	UMA 103 81855 RAND RD
	1A103	3384311	Phosphorus, total		0.011	mg/L	9/16/2003	Regular Sample	UMA 103 81855 RAND RD
	1A103	3384311	Potassium		6,520	ug/L	9/16/2003	Regular Sample	UMA 103 81855 RAND RD
	IA103	3384311	Sodium		37,500	ug/L	9/16/2003	Regular Sample	UMA 103 81855 RAND RD
	IA103	3394060	Bromide	U	0.2	mg/L		Duplicate	81855 RAND RD UMA 103
	IA103	3394060	Bromide	U	0.2	mg/L	9/22/2003	Regular Sample	81855 RAND RD UMA 103
	IA103	3394060	Chloride		33.2	mg/L	9/22/2003	Regular Sample	81855 RAND RD UMA 103
	IA103	3394060	Chloride		35.9	mg/L	0/00/0000	Duplicate	81855 RAND RD UMA 103
	IA103	3394060	Fluoride		0.412	mg/L	9/22/2003	Regular Sample	81855 RAND RD UMA 103
	IA103	3394060 3394060	Fluoride		0.436	mg/L	9/22/2003	Duplicate	81855 RAND RD UMA 103 81855 RAND RD UMA 103
	1A103 1A103	3394060	Perchlorate Sulfate		69.5	ug/L mg/L	9/22/2003	Regular Sample	81855 RAND RD UMA 103 81855 RAND RD UMA 103
	IA103	3394060	Sulfate		72.5	mg/L	9/22/2003	Regular Sample Duplicate	81855 RAND RD UMA 103
-	IA105	3384328	Ammonia (NH3+NH4) as N	U	0.1	mg/L	9/17/2003	Regular Sample	UMA 106 33352 E PUNKIN CTR
	IA100	3384328	Calcium	0	32,200	ug/L	9/17/2003	Regular Sample	UMA 106 33352 E PUNKIN CTR
	IA106	3384328	Iron	U	10	ug/L	9/17/2003	Regular Sample	UMA 106 33352 E PUNKIN CTR
	IA106	3384328	Magnesium	0	18,700	ug/L	9/17/2003	Regular Sample	UMA 106 33352 E PUNKIN CTR
	1A106	3384328	Manganese	U	1	ug/L	9/17/2003	Regular Sample	UMA 106 33352 E PUNKIN CTR
	IA106	3384328	Nitrate+Nitrite as N		0.929	mg/L	9/17/2003	Regular Sample	UMA 106 33352 E PUNKIN CTR
	1A106	3384328	Phosphorus, total		0.0475	mg/L	9/17/2003	Regular Sample	UMA 106 33352 E PUNKIN CTR
	1A106	3384328	Potassium		5,590	ug/L	9/17/2003	Regular Sample	UMA 106 33352 E PUNKIN CTR
	1A106	3384328	Sodium		44,500	ug/L	9/17/2003	Regular Sample	UMA 106 33352 E PUNKIN CTR
	1A106	3394077	Bromide	U	0.2	mg/L	9/23/2003	Regular Sample	33352 E PUNKIN CTR UMA 106
UM	1A106	3394077	Chloride		18.6	mg/L	9/23/2003	Regular Sample	33352 E PUNKIN CTR UMA 106
UM	1A106	3394077	Fluoride		0.375	mg/L	9/23/2003	Regular Sample	33352 E PUNKIN CTR UMA 106
	IA106	3394077	Perchlorate	U	1	ug/L		Duplicate	33352 E PUNKIN CTR UMA 106
	IA106	3394077	Perchlorate	U	1	ug/L	9/23/2003	Regular Sample	33352 E PUNKIN CTR UMA 106
	1A106	3394077	Sulfate		15.3	mg/L	9/23/2003	Regular Sample	33352 E PUNKIN CTR UMA 106
	IA109	3384331	Ammonia (NH3+NH4) as N	U	0.1	mg/L	9/17/2003	Regular Sample	UMA 109 81232 VETTER
	IA109	3384331	Calcium		56,900	ug/L	9/17/2003	Regular Sample	UMA 109 81232 VETTER
	1A109	3384331	Iron	U	10	ug/L	9/17/2003	Regular Sample	UMA 109 81232 VETTER
-	1A109	3384331	Magnesium		16,000	ug/L	9/17/2003	Regular Sample	UMA 109 81232 VETTER
	IA109	3384331	Manganese	U	1	ug/L	9/17/2003	Regular Sample	UMA 109 81232 VETTER
	1A109	3384331	Nitrate+Nitrite as N		3.19	mg/L	9/17/2003	Regular Sample	UMA 109 81232 VETTER
	1A109	3384331	Phosphorus, total		0.0792	mg/L	9/17/2003	Regular Sample	UMA 109 81232 VETTER
	IA109	3384331	Potassium		6,370	ug/L	9/17/2003	Regular Sample	UMA 109 81232 VETTER
	IA109	3384331	Sodium		24,500	ug/L	9/17/2003	Regular Sample	UMA 109 81232 VETTER
	IA109	3394080	Bromide	U	0.2	mg/L	9/23/2003	Regular Sample	81232 VETTER UMA 109
	IA109	3394080	Chloride		17	mg/L	9/23/2003	Regular Sample	81232 VETTER UMA 109
	IA109	3394080	Fluoride		0.174	mg/L	9/23/2003	Regular Sample	81232 VETTER UMA 109
	1A109	3394080	Perchlorate	U	1 21.4	ug/L	9/23/2003	Regular Sample	81232 VETTER UMA 109
	IA109	3394080	Sulfate			mg/L	9/23/2003	Regular Sample	81232 VETTER UMA 109
	IA110	3384327	Ammonia (NH3+NH4) as N	U	0.1	mg/L	9/17/2003	Regular Sample	UMA 110 34139 E LOOP RD
	IA110 IA110	3384327 3384327	Calcium Iron	U	<b>56,000</b> 10	ug/L	9/17/2003 9/17/2003	Regular Sample Regular Sample	UMA 110 34139 E LOOP RD UMA 110 34139 E LOOP RD
	IA110 IA110	3384327	Magnesium	0	36,600	ug/L ug/L	9/17/2003	Regular Sample	UMA 110 34139 E LOOP RD UMA 110 34139 E LOOP RD
	IA110	3384327	Magnese	U	1	ug/L	9/17/2003	Regular Sample	UMA 110 34139 E LOOP RD
	IA110	3384327	Nitrate+Nitrite as N	0	5.28	mg/L	9/17/2003	Regular Sample	UMA 110 34139 E LOOP RD
	IA110	3384327	Phosphorus, total	U	0.01	mg/L	9/17/2003	Regular Sample	UMA 110 34139 E LOOP RD
	IA110	3384327	Potassium	0	4,610	ug/L	9/17/2003	Regular Sample	UMA 110 34139 E LOOP RD
	1A110	3384327	Sodium		23,500	ug/L	9/17/2003	Regular Sample	UMA 110 34139 E LOOP RD
	1A110	3394076	Bromide	U	0.2	mg/L	9/23/2003	Regular Sample	34139 E LOOP RD UMA 110
	1A110	3394076	Chloride		10.9	mg/L	9/23/2003	Regular Sample	34139 E LOOP RD UMA 110
	1A110	3394076	Fluoride		0.494	mg/L	9/23/2003	Regular Sample	34139 E LOOP RD UMA 110
	1A110	3394076	Perchlorate	U	1	ug/L	9/23/2003	Regular Sample	34139 E LOOP RD UMA 110
UM	1A110	3394076	Sulfate		15.5	mg/L	9/23/2003	Regular Sample	34139 E LOOP RD UMA 110
UM	1A112	3384316	Ammonia (NH3+NH4) as N		0.105	mg/L	9/16/2003	Regular Sample	UMA 112 76676 COL JORDAN RD
	IA112	3384316	Calcium		45,700	ug/L	9/16/2003	Regular Sample	UMA 112 76676 COL JORDAN RD
	IA112	3384316	Iron		22.9	ug/L	9/16/2003	Regular Sample	UMA 112 76676 COL JORDAN RD
	IA112	3384316	Magnesium		16,000	ug/L	9/16/2003	Regular Sample	UMA 112 76676 COL JORDAN RD
	IA112	3384316	Manganese	U	1	ug/L	9/16/2003	Regular Sample	UMA 112 76676 COL JORDAN RD
	1A112	3384316	Nitrate+Nitrite as N		3.84	mg/L	9/16/2003	Regular Sample	UMA 112 76676 COL JORDAN RD
	IA112	3384316	Phosphorus, total		0.0169	mg/L	9/16/2003	Regular Sample	UMA 112 76676 COL JORDAN RD
	IA112	3384316	Potassium		4,340	ug/L	9/16/2003	Regular Sample	UMA 112 76676 COL JORDAN RD
	IA112	3384316	Sodium		30,800	ug/L	9/16/2003	Regular Sample	UMA 112 76676 COL JORDAN RD
	IA112	3394065	Bromide	U	0.2	mg/L	9/23/2003	Regular Sample	76676 COL JORDAN RD UMA 112
	IA112	3394065	Chloride		10.1	mg/L	9/23/2003	Regular Sample	76676 COL JORDAN RD UMA 112
	IA112	3394065	Fluoride		0.238	mg/L	9/23/2003	Regular Sample	76676 COL JORDAN RD UMA 112
	IA112	3394065	Perchlorate	U	1	ug/L	9/23/2003	Regular Sample	76676 COL JORDAN RD UMA 112
	IA112	3394065	Sulfate		10.8	mg/L	9/23/2003	Regular Sample	76676 COL JORDAN RD UMA 112
	IA116	3384329	Ammonia (NH3+NH4) as N		0.107	mg/L	9/17/2003	Regular Sample	UMA 116 32915 E PUNKIN CTR
	IA116	3384329	Calcium		57,500	ug/L	9/17/2003	Regular Sample	UMA 116 32915 E PUNKIN CTR
	IA116	3384329	Iron	U	10	ug/L	9/17/2003	Regular Sample	UMA 116 32915 E PUNKIN CTR
	IA116	3384329	Magnesium		21,000	ug/L	9/17/2003 9/17/2003	Regular Sample	UMA 116 32915 E PUNKIN CTR UMA 116 32915 E PUNKIN CTR
	IA116	3384329	Manganese Nitrate+Nitrite as N	U	245	ug/L	9/17/2003	Regular Sample	
	IA116 IA116	3384329 3384329	Nitrate+Nitrite as N Nitrate+Nitrite as N		3.15 3.29	mg/L	9/17/2003	Duplicate Regular Sample	UMA 116 32915 E PUNKIN CTR UMA 116 32915 E PUNKIN CTR
	IA116 IA116	3384329 3384329	Phosphorus, total		0.0733	mg/L	9/17/2003	Regular Sample Regular Sample	UMA 116 32915 E PUNKIN CTR UMA 116 32915 E PUNKIN CTR
	IA116 IA116	3384329 3384329	Phosphorus, total Potassium	ł	6,960	mg/L	9/17/2003	Regular Sample	UMA 116 32915 E PUNKIN CTR UMA 116 32915 E PUNKIN CTR
	IA116 IA116	3384329 3384329	Sodium	ł	30,200	ug/L ug/L	9/17/2003	Regular Sample	UMA 116 32915 E PUNKIN CTR UMA 116 32915 E PUNKIN CTR
	IA116 IA116			U	0.1				UMA 116 32915 E PUNKIN CTR UMA 116 32915 E PUNKIN CTR (DUPLICATE)
	IA116	3384330 3384330	Ammonia (NH3+NH4) as N Calcium	U	55,900	mg/L ug/L	9/17/2003 9/17/2003	Regular Sample Regular Sample	UMA 116 32915 E PUNKIN CTR (DUPLICATE) UMA 116 32915 E PUNKIN CTR (DUPLICATE)
	IA116	3384330	Iron	U	10	ug/L ug/L	9/17/2003	Regular Sample	UMA 116 32915 E PUNKIN CTR (DUPLICATE)
	IA116 IA116	3384330	Magnesium	5	20,600	ug/L ug/L	9/17/2003	Regular Sample	UMA 116 32915 E PUNKIN CTR (DUPLICATE)
	IA116	3384330	Magnesium Manganese	U	20,600	ug/L ug/L	9/17/2003	Regular Sample	UMA 116 32915 E PUNKIN CTR (DUPLICATE)
		3384330	Nitrate+Nitrite as N	5	3.33	mg/L	9/17/2003	Regular Sample	UMA 116 32915 E PUNKIN CTR (DUPLICATE)
UM									
UM UM			Phosphorus total		0.0684	ma/l	9/17/2003	Requiar Sample	UMA 116 32915 E PUNKIN CTR (DUPLICATE)
UM UM UM	1A116	3384330	Phosphorus, total Potassium		0.0684 6.930	mg/L ug/L	9/17/2003 9/17/2003	Regular Sample Regular Sample	UMA 116 32915 E PUNKIN CTR (DUPLICATE) UMA 116 32915 E PUNKIN CTR (DUPLICATE)
			Phosphorus, total Potassium Sodium		0.0684 6,930 30,200	ug/L ug/L ug/L	9/17/2003 9/17/2003 9/17/2003	Regular Sample Regular Sample Regular Sample	UMA 116 32915 E PUNKIN CTR (DUPLICATE) UMA 116 32915 E PUNKIN CTR (DUPLICATE) UMA 116 32915 E PUNKIN CTR (DUPLICATE)

Appendix 1						
Sample Results						
2003 LUB GWMA Synoptic Sampling Event Report						

		2003 LUB	GWMA S	ynoptic	Sam	oling Event		
Well ID	EPA Sample ID	Analyte Name	Qualifier	Result	Unit	Date Collected	Sample Type Description	Sample Description
UMA116	3394078	Chloride		19.7	mg/L	9/23/2003	Regular Sample	32915 E PUNKIN CTR UMA 116
UMA116	3394078	Fluoride		0.29	mg/L	9/23/2003	Regular Sample	32915 E PUNKIN CTR UMA 116
UMA116	3394078	Perchlorate	U	1	ug/L	9/23/2003	Regular Sample	32915 E PUNKIN CTR UMA 116
UMA116	3394078	Sulfate		18	mg/L	9/23/2003	Regular Sample	32915 E PUNKIN CTR UMA 116
UMA116 UMA116	3394079 3394079	Bromide Chloride	U	0.2 18.9	mg/L	9/23/2003 9/23/2003	Regular Sample	32915 E PUNKIN CTR UMA 116 (DUPLICATE) 32915 E PUNKIN CTR UMA 116 (DUPLICATE)
UMA116	3394079	Fluoride		0.352	mg/L mg/L	9/23/2003	Regular Sample Regular Sample	32915 E PUNKIN CTR UMA 116 (DUPLICATE) 32915 E PUNKIN CTR UMA 116 (DUPLICATE)
UMA116	3394079	Perchlorate	U	1	ug/L	9/23/2003	Regular Sample	32915 E PUNKIN CTR UMA 116 (DUPLICATE)
UMA116	3394079	Sulfate	U	23.8	mg/L	9/23/2003	Regular Sample	32915 E PUNKIN CTR UMA 116 (DUPLICATE)
UMA119	3384321	Ammonia (NH3+NH4) as N		0.141	mg/L	9/17/2003	Regular Sample	UMA 119 1335 LEMMON LN
UMA119	3384321	Calcium		96,900	ug/L	9/17/2003	Regular Sample	UMA 119 1335 LEMMON LN
UMA119	3384321	Iron	U	10	ug/L	9/17/2003	Regular Sample	UMA 119 1335 LEMMON LN
UMA119	3384321	Magnesium		28,300	ug/L	9/17/2003	Regular Sample	UMA 119 1335 LEMMON LN
UMA119	3384321	Manganese	U	1	ug/L	9/17/2003 9/17/2003	Regular Sample	UMA 119 1335 LEMMON LN
UMA119 UMA119	3384321 3384321	Nitrate+Nitrite as N Phosphorus, total	-	8.24 0.107	mg/L mg/L	9/17/2003	Regular Sample Regular Sample	UMA 119 1335 LEMMON LN UMA 119 1335 LEMMON LN
UMA119	3384321	Potassium		7,530	ug/L	9/17/2003	Regular Sample	UMA 119 1335 LEMMON LN
UMA119	3384321	Sodium		28,300	ug/L	9/17/2003	Regular Sample	UMA 119 1335 LEMMON LN
UMA119	3394070	Bromide	U	0.2	mg/L	9/23/2003	Regular Sample	1335 LEMMON LN UMA 119
UMA119	3394070	Chloride		21.5	mg/L	9/23/2003	Regular Sample	1335 LEMMON LN UMA 119
UMA119	3394070	Fluoride		0.164	mg/L	9/23/2003	Regular Sample	1335 LEMMON LN UMA 119
UMA119	3394070	Perchlorate	U	1	ug/L	9/23/2003	Regular Sample	1335 LEMMON LN UMA 119
UMA119	3394070	Sulfate		22.1	mg/L	9/23/2003	Regular Sample	1335 LEMMON LN UMA 119
UMA122 UMA122	3384317 3384317	Ammonia (NH3+NH4) as N Calcium		0.132 149,000	mg/L ug/L	9/16/2003 9/16/2003	Regular Sample Regular Sample	UMA 122 29752 STARFIELD MEADOWS UMA 122 29752 STARFIELD MEADOWS
UMA122	3384317	Iron		223	ug/L	9/16/2003	Regular Sample	UMA 122 29752 STARFIELD MEADOWS
UMA122	3384317	Magnesium		41,000	ug/L	9/16/2003	Regular Sample	UMA 122 29752 STARFIELD MEADOWS
UMA122	3384317	Manganese		8.1	ug/L	9/16/2003	Regular Sample	UMA 122 29752 STARFIELD MEADOWS
UMA122	3384317	Nitrate+Nitrite as N		28.4	mg/L	9/16/2003	Regular Sample	UMA 122 29752 STARFIELD MEADOWS
UMA122	3384317	Phosphorus, total		0.0965	mg/L	9/16/2003	Regular Sample	UMA 122 29752 STARFIELD MEADOWS
UMA122	3384317	Potassium		7,780	ug/L	9/16/2003	Regular Sample	UMA 122 29752 STARFIELD MEADOWS
UMA122 UMA122	3384317 3394066	Sodium Bromide		40,800 0.924	ug/L	9/16/2003 9/23/2003	Regular Sample Regular Sample	UMA 122 29752 STARFIELD MEADOWS 29752 STANFIELD MEADOWS UMA 122
UMA122	3394066	Chloride		135	mg/L mg/L	9/23/2003	Regular Sample	29752 STANFIELD MEADOWS UMA 122 29752 STANFIELD MEADOWS UMA 122
UMA122	3394066	Fluoride		0.279	mg/L	9/23/2003	Regular Sample	29752 STANFIELD MEADOWS UMA 122
UMA122	3394066	Perchlorate		6.12	ug/L	9/23/2003	Regular Sample	29752 STANFIELD MEADOWS UMA 122
UMA122	3394066	Sulfate		105	mg/L	9/23/2003	Regular Sample	29752 STANFIELD MEADOWS UMA 122
UMA123	3384361	Ammonia (NH3+NH4) as N	U	0.1	mg/L	9/18/2003	Regular Sample	29976 STANFIELD MEADOWS RD UMA 123
UMA123	3384361	Bromide		1.05	mg/L	9/18/2003	Regular Sample	29976 STANFIELD MEADOWS RD UMA 123
UMA123	3384361	Calcium		132,000	ug/L	9/18/2003	Regular Sample	29976 STANFIELD MEADOWS RD UMA 123
UMA123	3384361	Chloride		128	mg/L	9/18/2003	Regular Sample	29976 STANFIELD MEADOWS RD UMA 123
UMA123 UMA123	3384361 3384361	Fluoride		0.234	mg/L ug/L	9/18/2003 9/18/2003	Regular Sample Regular Sample	29976 STANFIELD MEADOWS RD UMA 123 29976 STANFIELD MEADOWS RD UMA 123
UMA123	3384361	Magnesium		40,000	ug/L	9/18/2003	Regular Sample	29976 STANFIELD MEADOWS RD UMA 123
UMA123	3384361	Manganese	U	1	ug/L	9/18/2003	Regular Sample	29976 STANFIELD MEADOWS RD UMA 123
UMA123	3384361	Nitrate+Nitrite as N		20.3	mg/L		Duplicate	29976 STANFIELD MEADOWS RD UMA 123
UMA123	3384361	Nitrate+Nitrite as N		21.3	mg/L	9/18/2003	Regular Sample	29976 STANFIELD MEADOWS RD UMA 123
UMA123	3384361	Perchlorate		6.8	ug/L		Duplicate	29976 STANFIELD MEADOWS RD UMA 123
UMA123	3384361	Perchlorate		7.04	ug/L	9/18/2003	Regular Sample	29976 STANFIELD MEADOWS RD UMA 123
UMA123 UMA123	3384361 3384361	Phosphorus, total Potassium		0.071 7,750	mg/L ug/L	9/18/2003 9/18/2003	Regular Sample Regular Sample	29976 STANFIELD MEADOWS RD UMA 123 29976 STANFIELD MEADOWS RD UMA 123
UMA123	3384361	Sodium		36,400	ug/L	9/18/2003	Regular Sample	29976 STANFIELD MEADOWS RD UMA 123
UMA123	3384361	Sulfate		98.3	mg/L	9/18/2003	Regular Sample	29976 STANFIELD MEADOWS RD UMA 123
UMA124	3404207	Ammonia (NH3+NH4) as N	U	0.1	mg/L	9/30/2003	Regular Sample	UMA 124 1200 E AIRPORT RD
UMA124	3404207	Bromide	U	0.2	mg/L	9/30/2003	Regular Sample	UMA 124 1200 E AIRPORT RD
UMA124	3404207	Calcium		53,600	ug/L	9/30/2003	Regular Sample	UMA 124 1200 E AIRPORT RD
UMA124	3404207	Chloride		19.8	mg/L	9/30/2003	Regular Sample	UMA 124 1200 E AIRPORT RD
UMA124 UMA124	3404207 3404207	Fluoride	U	0.218 10	mg/L	9/30/2003 9/30/2003	Regular Sample Regular Sample	UMA 124 1200 E AIRPORT RD UMA 124 1200 E AIRPORT RD
UMA124 UMA124	3404207	Iron Magnesium	U	24,500	ug/L ug/L	9/30/2003	Regular Sample	UMA 124 1200 E AIRPORT RD UMA 124 1200 E AIRPORT RD
UMA124	3404207	Manganese	U	1	ug/L	9/30/2003	Regular Sample	UMA 124 1200 E AIRFORT RD
UMA124	3404207	Nitrate+Nitrite as N		15.5	mg/L	9/30/2003	Regular Sample	UMA 124 1200 E AIRPORT RD
UMA124	3404207	Perchlorate	J	1.31	ug/L	9/30/2003	Regular Sample	UMA 124 1200 E AIRPORT RD
UMA124	3404207	Phosphorus, total	U	0.01	mg/L	9/30/2003	Regular Sample	UMA 124 1200 E AIRPORT RD
UMA124	3404207	Potassium		5,890	ug/L	9/30/2003	Regular Sample	UMA 124 1200 E AIRPORT RD
UMA124 UMA124	3404207 3404207	Sodium Sulfate		49,200 35	ug/L mg/L	9/30/2003 9/30/2003	Regular Sample Regular Sample	UMA 124 1200 E AIRPORT RD UMA 124 1200 E AIRPORT RD
UMA132	3394137	Ammonia (NH3+NH4) as N	U	0.1	mg/L	9/24/2003	Regular Sample	79554 AGNEW RD
UMA132	3394137	Bromide	U	0.1	mg/L	9/24/2003	Regular Sample	79554 AGNEW RD
UMA132	3394137	Calcium		87,000	ug/L	9/24/2003	Regular Sample	79554 AGNEW RD
UMA132	3394137	Chloride		33.1	mg/L	9/24/2003	Regular Sample	79554 AGNEW RD
UMA132	3394137	Fluoride		0.191	mg/L	9/24/2003	Regular Sample	79554 AGNEW RD
UMA132	3394137	Iron		11	ug/L	9/24/2003	Regular Sample	79554 AGNEW RD
UMA132	3394137	Magnesium		27,700	ug/L	9/24/2003	Regular Sample	79554 AGNEW RD
UMA132 UMA132	3394137 3394137	Manganese Nitrate+Nitrite as N	U	1 18.7	ug/L mg/L	9/24/2003 9/24/2003	Regular Sample Regular Sample	79554 AGNEW RD 79554 AGNEW RD
UMA132	3394137	Perchlorate	,I	1.71	ug/L	9/24/2003	Regular Sample	79554 AGNEW RD 79554 AGNEW RD
UMA132	3394137	Phosphorus, total		0.112	mg/L	9/24/2003	Regular Sample	79554 AGNEW RD
UMA132	3394137	Potassium		6,000	ug/L	9/24/2003	Regular Sample	79554 AGNEW RD
UMA132	3394137	Sodium		29,900	ug/L	9/24/2003	Regular Sample	79554 AGNEW RD
UMA132	3394137	Sulfate		25.5	mg/L	9/24/2003	Regular Sample	79554 AGNEW RD
UMA133	3384315	Ammonia (NH3+NH4) as N		0.102	mg/L	9/16/2003	Regular Sample	UMA 133 76992 COUNTY LINE RD
UMA133	3384315	Calcium		103,000	ug/L	9/16/2003	Regular Sample	UMA 133 76992 COUNTY LINE RD
UMA133	3384315	Iron Magnesium	U	10	ug/L	9/16/2003	Regular Sample	UMA 133 76992 COUNTY LINE RD
UMA133 UMA133	3384315 3384315	Magnesium Manganese	U	<b>31,400</b> 1	ug/L ug/L	9/16/2003 9/16/2003	Regular Sample Regular Sample	UMA 133 76992 COUNTY LINE RD UMA 133 76992 COUNTY LINE RD
UMA133	3384315	Nitrate+Nitrite as N	0	13.3	mg/L	9/16/2003	Regular Sample	UMA 133 76992 COUNTY LINE RD
UMA133	3384315	Phosphorus, total		0.0224	mg/L	9/16/2003	Regular Sample	UMA 133 76992 COUNTY LINE RD
UMA133	3384315	Potassium		6,780	ug/L	9/16/2003	Regular Sample	UMA 133 76992 COUNTY LINE RD
		Co.dium.				9/16/2003	Regular Sample	UMA 133 76992 COUNTY LINE RD
UMA133 UMA133	3384315 3394064	Sodium Bromide	U	58,900 0.2	ug/L	9/23/2003	Regular Sample	76992 COUNTY LINE RD UMA 133

Appendix 1
Sample Results
2003 LUB GWMA Synoptic Sampling Event Report

		2003 LUB	GWMA S	ynoptic	Sam	oling Event		
Well ID	EPA Sample ID	Analyte Name	Qualifier	Result	Unit	Date	Sample Type	Sample Description
UMA133	3394064	Chloride		27.8	mg/L	9/23/2003	Description Regular Sample	76992 COUNTY LINE RD UMA 133
UMA133	3394064	Fluoride		0.0941	mg/L	9/23/2003	Regular Sample	76992 COUNTY LINE RD UMA 133
UMA133	3394064	Perchlorate	J	1.21	ug/L	9/23/2003	Regular Sample	76992 COUNTY LINE RD UMA 133
UMA133	3394064	Sulfate		40.3	mg/L	9/23/2003	Regular Sample	76992 COUNTY LINE RD UMA 133
UMA136	3404205	Ammonia (NH3+NH4) as N	U	0.1	mg/L	9/30/2003	Regular Sample	UMA 136 78638 WALKER RD
UMA136	3404205	Bromide	U	0.2	mg/L	9/30/2003	Regular Sample	UMA 136 78638 WALKER RD
UMA136	3404205	Calcium		71,900	ug/L	9/30/2003	Regular Sample	UMA 136 78638 WALKER RD
UMA136 UMA136	3404205 3404205	Chloride Fluoride		19.3 0.191	mg/L mg/L	9/30/2003 9/30/2003	Regular Sample Regular Sample	UMA 136 78638 WALKER RD UMA 136 78638 WALKER RD
UMA136	3404205	Iron	U	10	ug/L	9/30/2003	Regular Sample	UMA 136 78638 WALKER RD
UMA136	3404205	Magnesium	0	19,700	ug/L	9/30/2003	Regular Sample	UMA 136 78638 WALKER RD
UMA136	3404205	Manganese	U	1	ug/L	9/30/2003	Regular Sample	UMA 136 78638 WALKER RD
UMA136	3404205	Nitrate+Nitrite as N		8.53	mg/L	9/30/2003	Regular Sample	UMA 136 78638 WALKER RD
UMA136	3404205	Perchlorate	J	1.11	ug/L	9/30/2003	Regular Sample	UMA 136 78638 WALKER RD
UMA136	3404205	Phosphorus, total		0.0754	mg/L	9/30/2003	Regular Sample	UMA 136 78638 WALKER RD
UMA136 UMA136	3404205 3404205	Phosphorus, total Potassium		0.0759 5,730	mg/L ug/L	9/30/2003	Duplicate Regular Sample	UMA 136 78638 WALKER RD UMA 136 78638 WALKER RD
UMA136	3404205	Sodium		22,800	ug/L	9/30/2003	Regular Sample	UMA 136 78638 WALKER RD
UMA136	3404205	Sulfate		23.2	mg/L	9/30/2003	Regular Sample	UMA 136 78638 WALKER RD
UMA138	3394138	Ammonia (NH3+NH4) as N	U	0.1	mg/L	9/24/2003	Regular Sample	79786 AGNEW RD (UMA 138)
UMA138	3394138	Bromide	U	0.2	mg/L	9/24/2003	Regular Sample	79786 AGNEW RD (UMA 138)
UMA138	3394138	Calcium		29,600	ug/L	9/24/2003	Regular Sample	79786 AGNEW RD (UMA 138)
UMA138	3394138	Chloride		22.4	mg/L	9/24/2003	Regular Sample	79786 AGNEW RD (UMA 138)
UMA138	3394138	Fluoride		0.401	mg/L	9/24/2003	Regular Sample	79786 AGNEW RD (UMA 138)
UMA138 UMA138	3394138 3394138	Iron Magnesium		60.5 14,700	ug/L ug/L	9/24/2003 9/24/2003	Regular Sample Regular Sample	79786 AGNEW RD (UMA 138) 79786 AGNEW RD (UMA 138)
UMA138	3394138	Manganese		70.9	ug/L ug/L	9/24/2003	Regular Sample	79786 AGNEW RD (UMA 138)
UMA138	3394138	Nitrate+Nitrite as N		0.156	mg/L	9/24/2003	Regular Sample	79786 AGNEW RD (UMA 138)
UMA138	3394138	Perchlorate	U	1	ug/L	9/24/2003	Regular Sample	79786 AGNEW RD (UMA 138)
UMA138	3394138	Phosphorus, total		0.0182	mg/L	9/24/2003	Regular Sample	79786 AGNEW RD (UMA 138)
UMA138	3394138	Potassium		4,900	ug/L	9/24/2003	Regular Sample	79786 AGNEW RD (UMA 138)
UMA138	3394138	Sodium		50,300	ug/L	9/24/2003	Regular Sample	79786 AGNEW RD (UMA 138)
UMA138	3394138	Sulfate		34.2	mg/L	9/24/2003	Regular Sample Regular Sample	79786 AGNEW RD (UMA 138)
UMA144 UMA144	3384308 3384308	Ammonia (NH3+NH4) as N		0.259	mg/L	9/16/2003 9/16/2003	Regular Sample Regular Sample	UMA 144 215 W WYOMING UMA 144 215 W WYOMING
UMA144 UMA144	3384308	Calcium Iron	-	86,500 17	ug/L ug/L	9/16/2003	Regular Sample	UMA 144 215 W WYOMING UMA 144 215 W WYOMING
UMA144	3384308	Magnesium		23,700	ug/L	9/16/2003	Regular Sample	UMA 144 215 W WYOMING
UMA144	3384308	Manganese	U	1	ug/L	9/16/2003	Regular Sample	UMA 144 215 W WYOMING
UMA144	3384308	Nitrate+Nitrite as N		9.36	mg/L	9/16/2003	Regular Sample	UMA 144 215 W WYOMING
UMA144	3384308	Phosphorus, total		0.103	mg/L	9/16/2003	Regular Sample	UMA 144 215 W WYOMING
UMA144	3384308	Potassium		8,680	ug/L	9/16/2003	Regular Sample	UMA 144 215 W WYOMING
UMA144	3384308	Sodium		47,600	ug/L	9/16/2003	Regular Sample	UMA 144 215 W WYOMING
UMA144 UMA144	3394058 3394058	Bromide Chloride	U	0.2 50.4	mg/L	9/22/2003 9/22/2003	Regular Sample Regular Sample	215 W WYOMING UMA 144 215 W WYOMING UMA 144
UMA144 UMA144	3394058	Fluoride	-	0.257	mg/L mg/L	9/22/2003	Regular Sample	215 W WYOMING UMA 144 215 W WYOMING UMA 144
UMA144	3394058	Perchlorate	U	1	ug/L	9/22/2003	Regular Sample	215 W WYOMING UMA 144 215 W WYOMING UMA 144
UMA144	3394058	Sulfate		58.8	mg/L	9/22/2003	Regular Sample	215 W WYOMING UMA 144
UMA156	3384324	Ammonia (NH3+NH4) as N		0.139	mg/L	9/17/2003	Regular Sample	UMA 156 32201 E HIGHLAND EXT
UMA156	3384324	Calcium		137,000	ug/L	9/17/2003	Regular Sample	UMA 156 32201 E HIGHLAND EXT
UMA156	3384324	Iron	U	10	ug/L	9/17/2003	Regular Sample	UMA 156 32201 E HIGHLAND EXT
UMA156	3384324	Magnesium		42,500	ug/L	9/17/2003	Regular Sample	UMA 156 32201 E HIGHLAND EXT
UMA156 UMA156	3384324 3384324	Manganese Nitrate+Nitrite as N	U	1 10.8	ug/L mg/L	9/17/2003 9/17/2003	Regular Sample Regular Sample	UMA 156 32201 E HIGHLAND EXT UMA 156 32201 E HIGHLAND EXT
UMA156	3384324	Phosphorus, total		0.0334	mg/L	9/17/2003	Regular Sample	UMA 156 32201 E HIGHLAND EXT
UMA156	3384324	Potassium		6,810	ug/L	9/17/2003	Regular Sample	UMA 156 32201 E HIGHLAND EXT
UMA156	3384324	Sodium		28,200	ug/L	9/17/2003	Regular Sample	UMA 156 32201 E HIGHLAND EXT
UMA156	3394073	Bromide	U	0.2	mg/L	9/23/2003	Regular Sample	32201 E HIGHLAND EXT UMA 156
UMA156	3394073	Chloride		16.3	mg/L	9/23/2003	Regular Sample	32201 E HIGHLAND EXT UMA 156
UMA156 UMA156	3394073 3394073	Fluoride		0.119 4.07	mg/L	9/23/2003 9/23/2003	Regular Sample Regular Sample	32201 E HIGHLAND EXT UMA 156 32201 E HIGHLAND EXT UMA 156
UMA156	3394073	Perchlorate Sulfate	-	37.3	ug/L mg/L	9/23/2003	Regular Sample	32201 E HIGHLAND EXT UMA 156
UMA160	3384304	Ammonia (NH3+NH4) as N		0.164	mg/L	9/16/2003	Regular Sample	UMA 160 WESTERN EMPIRE @ SCALES
UMA160	3384304	Calcium		63,100	ug/L	9/16/2003	Regular Sample	UMA 160 WESTERN EMPIRE @ SCALES
UMA160	3384304	Iron		57.5	ug/L	9/16/2003	Regular Sample	UMA 160 WESTERN EMPIRE @ SCALES
UMA160	3384304	Magnesium		24,900	ug/L	9/16/2003	Regular Sample	UMA 160 WESTERN EMPIRE @ SCALES
UMA160	3384304	Manganese		13.3	ug/L	9/16/2003	Regular Sample	UMA 160 WESTERN EMPIRE @ SCALES
UMA160	3384304	Nitrate+Nitrite as N		18.6	mg/L	9/16/2003	Regular Sample	UMA 160 WESTERN EMPIRE @ SCALES
UMA160	3384304	Phosphorus, total		0.0104	mg/L	9/16/2003	Regular Sample	UMA 160 WESTERN EMPIRE @ SCALES
UMA160 UMA160	3384304 3384304	Potassium Sodium		10,800 61,000	ug/L ug/L	9/16/2003 9/16/2003	Regular Sample Regular Sample	UMA 160 WESTERN EMPIRE @ SCALES UMA 160 WESTERN EMPIRE @ SCALES
UMA160	3394054	Bromide	U	0.2	mg/L	9/22/2003	Regular Sample	WESTERN EMPIRE UMA 160
UMA160	3394054	Chloride		32.2	mg/L	9/22/2003	Regular Sample	WESTERN EMPIRE UMA 160
UMA160	3394054	Fluoride		0.711	mg/L	9/22/2003	Regular Sample	WESTERN EMPIRE UMA 160
UMA160	3394054	Perchlorate		2.26	ug/L	9/22/2003	Regular Sample	WESTERN EMPIRE UMA 160
UMA160	3394054	Sulfate		66.1	mg/L	9/22/2003	Regular Sample	WESTERN EMPIRE UMA 160
UMA161	3414250	Ammonia (NH3+NH4) as N	U	0.1	mg/L	10/8/2003	Regular Sample	UMA 161 WESTERN EMPIRE CIRCLE #8 WELL
UMA161	3414250	Bromide	U	0.2	mg/L	10/8/2003	Regular Sample	UMA 161 WESTERN EMPIRE CIRCLE #8 WELL
UMA161 UMA161	3414250 3414250	Calcium Chloride		227,000 140	ug/L	10/8/2003	Regular Sample	UMA 161 WESTERN EMPIRE CIRCLE #8 WELL UMA 161 WESTERN EMPIRE CIRCLE #8 WELL
UMA161 UMA161	3414250	Fluoride		0.222	mg/L mg/L	10/8/2003 10/8/2003	Regular Sample Regular Sample	UMA 161 WESTERN EMPIRE CIRCLE #8 WELL UMA 161 WESTERN EMPIRE CIRCLE #8 WELL
UMA161	3414250	Iron	U	10	ug/L	10/8/2003	Regular Sample	UMA 161 WESTERN EMPIRE CIRCLE #8 WELL
		Magnesium		55,600	ug/L	10/8/2003	Regular Sample	UMA 161 WESTERN EMPIRE CIRCLE #8 WELL
UMA161	3414250		U	1	ug/L	10/8/2003	Regular Sample	UMA 161 WESTERN EMPIRE CIRCLE #8 WELL
UMA161 UMA161	3414250 3414250	Manganese	0				Duplicate	
UMA161 UMA161	3414250 3414250	Manganese Nitrate+Nitrite as N		51	mg/L			UMA 161 WESTERN EMPIRE CIRCLE #8 WELL
UMA161 UMA161 UMA161	3414250 3414250 3414250	Manganese Nitrate+Nitrite as N Nitrate+Nitrite as N		51.1	mg/L	10/8/2003	Regular Sample	UMA 161 WESTERN EMPIRE CIRCLE #8 WELL
UMA161 UMA161 UMA161 UMA161	3414250 3414250 3414250 3414250 3414250	Manganese Nitrate+Nitrite as N Nitrate+Nitrite as N Perchlorate		51.1 4.23	mg/L ug/L	10/8/2003	Regular Sample Regular Sample	UMA 161 WESTERN EMPIRE CIRCLE #8 WELL UMA 161 WESTERN EMPIRE CIRCLE #8 WELL
UMA161 UMA161 UMA161 UMA161 UMA161 UMA161	3414250 3414250 3414250 3414250 3414250 3414250	Manganese Nitrate+Nitrite as N Nitrate+Nitrite as N Perchlorate Phosphorus, total		51.1 4.23 0.0212	mg/L ug/L mg/L	10/8/2003 10/8/2003	Regular Sample Regular Sample Regular Sample	UMA 161 WESTERN EMPIRE CIRCLE #8 WELL UMA 161 WESTERN EMPIRE CIRCLE #8 WELL UMA 161 WESTERN EMPIRE CIRCLE #8 WELL
UMA161 UMA161 UMA161 UMA161 UMA161 UMA161 UMA161	3414250 3414250 3414250 3414250 3414250 3414250 3414250	Manganese Nitrate+Nitrite as N Nitrate+Nitrite as N Perchlorate Phosphorus, total Potassium		51.1 4.23 0.0212 13,700	mg/L ug/L mg/L ug/L	10/8/2003 10/8/2003 10/8/2003	Regular Sample Regular Sample Regular Sample Regular Sample	UMA 161 WESTERN EMPIRE CIRCLE #8 WELL UMA 161 WESTERN EMPIRE CIRCLE #8 WELL UMA 161 WESTERN EMPIRE CIRCLE #8 WELL UMA 161 WESTERN EMPIRE CIRCLE #8 WELL
UMA161 UMA161 UMA161 UMA161 UMA161 UMA161	3414250 3414250 3414250 3414250 3414250 3414250	Manganese Nitrate+Nitrite as N Nitrate+Nitrite as N Perchlorate Phosphorus, total		51.1 4.23 0.0212	mg/L ug/L mg/L	10/8/2003 10/8/2003	Regular Sample Regular Sample Regular Sample	UMA 161 WESTERN EMPIRE CIRCLE #8 WELL UMA 161 WESTERN EMPIRE CIRCLE #8 WELL UMA 161 WESTERN EMPIRE CIRCLE #8 WELL

Appendix 1							
Sample Results							
2003 LUB GWMA Synoptic Sampling Event Report							

		2003 LUB	<u> GWMA S</u>	ynoptic	Samp	oling Event		
Well ID	EPA Sample ID	Analyte Name	Qualifier	Result	Unit	Date	Sample Type	Sample Description
	-					Collected	Description	•
UMA163 UMA163	3424304 3424304	Bromide Calcium	U	0.2 26,800	mg/L ug/L	10/16/2003 10/16/2003	Regular Sample Regular Sample	UMA 163 USF&W SHOP IRIGON UMA 163 USF&W SHOP IRIGON
UMA163	3424304	Chloride		3.68	mg/L	10/16/2003	Regular Sample	UMA 163 USF&W SHOP IRIGON UMA 163 USF&W SHOP IRIGON
UMA163	3424304	Fluoride		0.132	mg/L	10/16/2003	Regular Sample	UMA 163 USF&W SHOP IRIGON
UMA163	3424304	Iron		24.1	ug/L	10/16/2003	Regular Sample	UMA 163 USF&W SHOP IRIGON
UMA163	3424304	Magnesium		5,550	ug/L	10/16/2003	Regular Sample	UMA 163 USF&W SHOP IRIGON
UMA163	3424304	Manganese	U	1	ug/L	10/16/2003	Regular Sample	UMA 163 USF&W SHOP IRIGON
UMA163	3424304	Nitrate+Nitrite as N		0.461	mg/L	10/16/2003	Regular Sample	UMA 163 USF&W SHOP IRIGON
UMA163	3424304	Perchlorate	U	1	ug/L	10/16/2003	Regular Sample	UMA 163 USF&W SHOP IRIGON
UMA163 UMA163	3424304 3424304	Phosphorus, total Potassium		0.0146 3,340	mg/L	10/16/2003 10/16/2003	Regular Sample Regular Sample	UMA 163 USF&W SHOP IRIGON UMA 163 USF&W SHOP IRIGON
UMA163	3424304	Sodium		6,530	ug/L ug/L	10/16/2003	Regular Sample	UMA 163 USF&W SHOP IRIGON
UMA163	3424304	Sulfate		13.2	mg/L	10/16/2003	Regular Sample	UMA 163 USF&W SHOP IRIGON
UMA164	3384307	Ammonia (NH3+NH4) as N		0.141	mg/L	9/16/2003	Regular Sample	UMA 164 235 W WASHINGTON
UMA164	3384307	Calcium		66,100	ug/L	9/16/2003	Regular Sample	UMA 164 235 W WASHINGTON
UMA164	3384307	Iron	U	10	ug/L	9/16/2003	Regular Sample	UMA 164 235 W WASHINGTON
UMA164	3384307	Magnesium		16,500	ug/L	9/16/2003	Regular Sample	UMA 164 235 W WASHINGTON
UMA164	3384307	Manganese	U	1	ug/L	9/16/2003	Regular Sample	UMA 164 235 W WASHINGTON
UMA164	3384307	Nitrate+Nitrite as N		3.96	mg/L	0/40/0000	Duplicate	UMA 164 235 W WASHINGTON
UMA164 UMA164	3384307 3384307	Nitrate+Nitrite as N Phosphorus, total		4.08 0.0395	mg/L mg/L	9/16/2003 9/16/2003	Regular Sample Regular Sample	UMA 164 235 W WASHINGTON UMA 164 235 W WASHINGTON
UMA164	3384307	Potassium		7,650	ug/L	9/16/2003	Regular Sample	UMA 164 235 W WASHINGTON
UMA164	3384307	Sodium		21,500	ug/L	9/16/2003	Regular Sample	UMA 164 235 W WASHINGTON
UMA164	3394057	Bromide	U	0.2	mg/L	9/22/2003	Regular Sample	235 W WASHINGTON UMA 164
UMA164	3394057	Chloride		11.6	mg/L	9/22/2003	Regular Sample	235 W WASHINGTON UMA 164
UMA164	3394057	Fluoride		0.179	mg/L	9/22/2003	Regular Sample	235 W WASHINGTON UMA 164
UMA164	3394057	Perchlorate	U	1	ug/L	9/22/2003	Regular Sample	235 W WASHINGTON UMA 164
UMA164	3394057	Sulfate		21.5	mg/L	9/22/2003	Regular Sample	235 W WASHINGTON UMA 164
UMA166 UMA166	3424306 3424306	Ammonia (NH3+NH4) as N Bromide	UU	0.05	mg/L	10/16/2003	Regular Sample Duplicate	UMA 166 FORMERLY BIG RIVER FARMS UMA 166 FORMERLY BIG RIVER FARMS
UMA166	3424306	Bromide	U	0.2	mg/L mg/L	10/16/2003	Regular Sample	UMA 166 FORMERLY BIG RIVER FARMS
UMA166	3424306	Calcium		37,400	ug/L	10/16/2003	Regular Sample	UMA 166 FORMERLY BIG RIVER FARMS
UMA166	3424306	Chloride		17.6	mg/L		Duplicate	UMA 166 FORMERLY BIG RIVER FARMS
UMA166	3424306	Chloride		17.6	mg/L	10/16/2003	Regular Sample	UMA 166 FORMERLY BIG RIVER FARMS
UMA166	3424306	Fluoride		0.341	mg/L	10/16/2003	Regular Sample	UMA 166 FORMERLY BIG RIVER FARMS
UMA166	3424306	Fluoride		0.358	mg/L		Duplicate	UMA 166 FORMERLY BIG RIVER FARMS
UMA166	3424306	Iron		751	ug/L	10/16/2003	Regular Sample	UMA 166 FORMERLY BIG RIVER FARMS
UMA166 UMA166	3424306 3424306	Magnesium Manganese		14,600 19.8	ug/L ug/L	10/16/2003 10/16/2003	Regular Sample Regular Sample	UMA 166 FORMERLY BIG RIVER FARMS UMA 166 FORMERLY BIG RIVER FARMS
UMA166	3424306	Nitrate+Nitrite as N		0.817	mg/L	10/16/2003	Regular Sample	UMA 166 FORMERLY BIG RIVER FARMS
UMA166	3424306	Perchlorate	U	1	ug/L	10/16/2003	Regular Sample	UMA 166 FORMERLY BIG RIVER FARMS
UMA166	3424306	Phosphorus, total	U	0.01	mg/L	10/16/2003	Regular Sample	UMA 166 FORMERLY BIG RIVER FARMS
UMA166	3424306	Potassium		11,200	ug/L	10/16/2003	Regular Sample	UMA 166 FORMERLY BIG RIVER FARMS
UMA166	3424306	Sodium		66,000	ug/L	10/16/2003	Regular Sample	UMA 166 FORMERLY BIG RIVER FARMS
UMA166	3424306	Sulfate		127	mg/L	10/16/2003	Regular Sample	UMA 166 FORMERLY BIG RIVER FARMS
UMA166	3424306	Sulfate		129	mg/L		Duplicate	UMA 166 FORMERLY BIG RIVER FARMS
UMA168 UMA168	3384314 3384314	Ammonia (NH3+NH4) as N Calcium		0.164 44,400	mg/L ug/L	9/16/2003 9/16/2003	Regular Sample Regular Sample	UMA 168 76016 FRONTAGE RD UMA 168 76016 FRONTAGE RD
UMA168	3384314	Iron		17	ug/L ug/L	9/16/2003	Regular Sample	UMA 168 76016 FRONTAGE RD
UMA168	3384314	Magnesium		15,100	ug/L	9/16/2003	Regular Sample	UMA 168 76016 FRONTAGE RD
UMA168	3384314	Manganese	U	1	ug/L	9/16/2003	Regular Sample	UMA 168 76016 FRONTAGE RD
UMA168	3384314	Nitrate+Nitrite as N		3.28	mg/L	9/16/2003	Regular Sample	UMA 168 76016 FRONTAGE RD
UMA168	3384314	Phosphorus, total		0.0385	mg/L	9/16/2003	Regular Sample	UMA 168 76016 FRONTAGE RD
UMA168	3384314	Potassium		4,510	ug/L	9/16/2003	Regular Sample	UMA 168 76016 FRONTAGE RD
UMA168	3384314	Sodium		22,900	ug/L	9/16/2003	Regular Sample	UMA 168 76016 FRONTAGE RD
UMA168 UMA168	3394063 3394063	Bromide	U	0.2	mg/L	9/23/2003 9/23/2003	Regular Sample	76016 FRONTAGE RD UMA 168 76016 FRONTAGE RD UMA 168
UMA168	3394063	Chloride Fluoride		12.2 0.172	mg/L mg/L	9/23/2003	Regular Sample Regular Sample	76016 FRONTAGE RD UMA 168
UMA168	3394063	Perchlorate	U	1	ug/L	9/23/2003	Regular Sample	76016 FRONTAGE RD UMA 168
UMA168	3394063	Sulfate		9.37	mg/L	9/23/2003	Regular Sample	76016 FRONTAGE RD UMA 168
UMA180	3384309	Ammonia (NH3+NH4) as N		0.184	mg/L	9/16/2003	Regular Sample	UMA 180 80691 WAGON WHEEL LOOP
UMA180	3384309	Calcium		90,400	ug/L	9/16/2003	Regular Sample	UMA 180 80691 WAGON WHEEL LOOP
UMA180	3384309	Iron	U	10	ug/L	9/16/2003	Regular Sample	UMA 180 80691 WAGON WHEEL LOOP
UMA180	3384309	Magnesium		49,900	ug/L	9/16/2003	Regular Sample	UMA 180 80691 WAGON WHEEL LOOP
UMA180	3384309	Manganese		122	ug/L	9/16/2003	Regular Sample	UMA 180 80691 WAGON WHEEL LOOP UMA 180 80691 WAGON WHEEL LOOP
UMA180 UMA180	3384309 3384309	Nitrate+Nitrite as N Phosphorus, total		3.98 0.0383	mg/L mg/L	9/16/2003 9/16/2003	Regular Sample Regular Sample	UMA 180 80691 WAGON WHEEL LOOP UMA 180 80691 WAGON WHEEL LOOP
UMA180	3384309	Potassium		8,830	ug/L	9/16/2003	Regular Sample	UMA 180 80691 WAGON WHEEL LOOP
UMA180	3384309	Sodium		99,500	ug/L	9/16/2003	Regular Sample	UMA 180 80691 WAGON WHEEL LOOP
UMA180	3384310	Ammonia (NH3+NH4) as N		0.172	mg/L	9/16/2003	Regular Sample	UMA 180 80691 WAGON WHEEL LP (QA)
UMA180	3384310	Calcium		88,200	ug/L	9/16/2003	Regular Sample	UMA 180 80691 WAGON WHEEL LP (QA)
UMA180	3384310	Iron	U	10	ug/L	9/16/2003	Regular Sample	UMA 180 80691 WAGON WHEEL LP (QA)
UMA180	3384310	Magnesium		49,700	ug/L	9/16/2003	Regular Sample	UMA 180 80691 WAGON WHEEL LP (QA)
UMA180 UMA180	3384310	Manganese Nitrate+Nitrite as N		121 3.98	ug/L	9/16/2003 9/16/2003	Regular Sample	UMA 180 80691 WAGON WHEEL LP (QA) UMA 180 80691 WAGON WHEEL LP (QA)
UMA180 UMA180	3384310 3384310	Nitrate+Nitrite as N Phosphorus, total	1	3.98 0.0344	mg/L mg/L	9/16/2003 9/16/2003	Regular Sample Regular Sample	UMA 180 80691 WAGON WHEEL LP (QA) UMA 180 80691 WAGON WHEEL LP (QA)
UMA180	3384310	Potassium		9,090	ug/L	9/16/2003	Regular Sample	UMA 180 80691 WAGON WHEEL LP (QA)
UMA180	3384310	Sodium		101,000	ug/L	9/16/2003	Regular Sample	UMA 180 80691 WAGON WHEEL LP (QA)
UMA180	3394059	Bromide	U	0.2	mg/L	9/22/2003	Regular Sample	WAGON WHEEL LP UMA 180
UMA180	3394059	Chloride		83.4	mg/L	9/22/2003	Regular Sample	WAGON WHEEL LP UMA 180
UMA180	3394059	Fluoride		0.749	mg/L	9/22/2003	Regular Sample	WAGON WHEEL LP UMA 180
UMA180	3394059	Perchlorate	U	1	ug/L	9/22/2003	Regular Sample	WAGON WHEEL LP UMA 180
UMA180	3394059	Sulfate		116	mg/L	9/22/2003	Regular Sample	WAGON WHEEL LP UMA 180
UMA183	3424302	Ammonia (NH3+NH4) as N Promido	UU	0.05	mg/L	10/14/2003	Regular Sample	UMA 183 HANSELL BROTHERS
UMA183 UMA183	3424302 3424302	Bromide Calcium	U	0.2	mg/L ug/L	10/14/2003 10/14/2003	Regular Sample Regular Sample	UMA 183 HANSELL BROTHERS UMA 183 HANSELL BROTHERS
UMA183	3424302	Chloride		71	mg/L	10/14/2003	Regular Sample	UMA 183 HANSELL BROTHERS
UMA183	3424302	Fluoride		0.537	mg/L	10/14/2003	Regular Sample	UMA 183 HANSELL BROTHERS
UMA183	3424302	Iron		16	ug/L	10/14/2003	Regular Sample	UMA 183 HANSELL BROTHERS
UMA183 UMA183	3424302 3424302	Magnesium Manganese	U	55,200	ug/L	10/14/2003 10/14/2003	Regular Sample Regular Sample	UMA 183 HANSELL BROTHERS UMA 183 HANSELL BROTHERS

		Append	ix 1					
	Sa	ample R	esult	S				
2003 LUB GWMA Synoptic Sampling Event Report								
				Data	Sample Tun			

			2003 LUE	GWINA S	ynoptic	Sam			
L L	Vell ID	EPA Sample ID	Analyte Name	Qualifier	Result	Unit	Date	Sample Type	Sample Description
		-	-				Collected	Description	
	JMA183	3424302	Nitrate+Nitrite as N		47.5	mg/L	10/14/2003	Regular Sample	UMA 183 HANSELL BROTHERS
	JMA183	3424302	Perchlorate		2.04	ug/L	10/14/2003	Regular Sample	UMA 183 HANSELL BROTHERS
	JMA183	3424302	Phosphorus, total		0.22	mg/L	10/14/2003	Regular Sample	UMA 183 HANSELL BROTHERS
	JMA183	3424302	Potassium		6,100	ug/L	10/14/2003	Regular Sample	UMA 183 HANSELL BROTHERS
	JMA183 JMA183	3424302 3424302	Sodium Sulfate		48,900 68.7	ug/L mg/L	10/14/2003 10/14/2003	Regular Sample Regular Sample	UMA 183 HANSELL BROTHERS UMA 183 HANSELL BROTHERS
	JMA185	3384337	Ammonia (NH3+NH4) as N	U	0.1	mg/L	9/18/2003	Regular Sample	UMA 185 75794 HWY 207
	JMA 185 JMA 185	3384337	Calcium	U	24,400	ug/L	9/18/2003	Regular Sample	UMA 185 75794 HWY 207 UMA 185 75794 HWY 207
	JMA185	3384337	Iron	U	10	ug/L ug/L	9/18/2003	Regular Sample	UMA 185 75794 HWY 207
	JMA185	3384337	Magnesium	0	8,930	ug/L	9/18/2003	Regular Sample	UMA 185 75794 HWY 207
	JMA185	3384337	Magnesium	U	1	ug/L	9/18/2003	Regular Sample	UMA 185 75794 HWY 207
	JMA185	3384337	Nitrate+Nitrite as N	0	0.156	mg/L	9/18/2003	Regular Sample	UMA 185 75794 HWY 207
	JMA185	3384337	Phosphorus, total		0.0289	mg/L	9/18/2003	Regular Sample	UMA 185 75794 HWY 207
	JMA185	3384337	Potassium		4,120	ug/L	9/18/2003	Regular Sample	UMA 185 75794 HWY 207
	JMA185	3384337	Sodium		15,500	ug/L	9/18/2003	Regular Sample	UMA 185 75794 HWY 207
	JMA185	3394086	Bromide	U	0.2	mg/L	9/24/2003	Regular Sample	75794 HWY 207 UMA 185
	JMA185	3394086	Chloride		4.54	mg/L	9/24/2003	Regular Sample	75794 HWY 207 UMA 185
	JMA185	3394086	Fluoride		0.219	mg/L	9/24/2003	Regular Sample	75794 HWY 207 UMA 185
	JMA185	3394086	Perchlorate	U	1	ug/L	9/24/2003	Regular Sample	75794 HWY 207 UMA 185
	JMA185	3394086	Sulfate		5.67	mg/L	9/24/2003	Regular Sample	75794 HWY 207 UMA 185
L	JMA186	3424305	Ammonia (NH3+NH4) as N	U	0.05	mg/L	10/16/2003	Regular Sample	UMA 186 JOHN & NELLIE MADISON
L	JMA186	3424305	Bromide	U	0.2	mg/L	10/16/2003	Regular Sample	UMA 186 JOHN & NELLIE MADISON
L	JMA186	3424305	Calcium		39,100	ug/L	10/16/2003	Regular Sample	UMA 186 JOHN & NELLIE MADISON
L	JMA186	3424305	Chloride		24.5	mg/L	10/16/2003	Regular Sample	UMA 186 JOHN & NELLIE MADISON
	JMA186	3424305	Fluoride		0.255	mg/L	10/16/2003	Regular Sample	UMA 186 JOHN & NELLIE MADISON
	JMA186	3424305	Iron	U	10	ug/L	10/16/2003	Regular Sample	UMA 186 JOHN & NELLIE MADISON
	JMA186	3424305	Magnesium		13,700	ug/L	10/16/2003	Regular Sample	UMA 186 JOHN & NELLIE MADISON
	JMA186	3424305	Manganese		1.4	ug/L	10/16/2003	Regular Sample	UMA 186 JOHN & NELLIE MADISON
	JMA186	3424305	Nitrate+Nitrite as N		4.19	mg/L	10/16/2003	Regular Sample	UMA 186 JOHN & NELLIE MADISON
	JMA186	3424305	Perchlorate	U	1	ug/L		Duplicate	UMA 186 JOHN & NELLIE MADISON
	JMA186	3424305	Perchlorate	U	1	ug/L	10/16/2003	Regular Sample	UMA 186 JOHN & NELLIE MADISON
	JMA186	3424305	Phosphorus, total		0.0588	mg/L	10/16/2003	Regular Sample	UMA 186 JOHN & NELLIE MADISON
	JMA186	3424305	Potassium		5,260	ug/L	10/16/2003	Regular Sample	UMA 186 JOHN & NELLIE MADISON
	JMA186	3424305	Sodium		24,500	ug/L	10/16/2003	Regular Sample	UMA 186 JOHN & NELLIE MADISON
	JMA186	3424305	Sulfate		15.6	mg/L	10/16/2003	Regular Sample	UMA 186 JOHN & NELLIE MADISON
	JMA187	3384336	Ammonia (NH3+NH4) as N	U	0.1	mg/L	9/18/2003	Regular Sample	UMA 187 MADISON RANCH
	JMA187	3384336	Calcium		20,000	ug/L	9/18/2003	Regular Sample	UMA 187 MADISON RANCH
	JMA187	3384336	Iron		58.1	ug/L	9/18/2003	Regular Sample	UMA 187 MADISON RANCH
	JMA187	3384336	Magnesium		6,530	ug/L	9/18/2003	Regular Sample	UMA 187 MADISON RANCH
	JMA187	3384336	Manganese	U	67.2	ug/L	9/18/2003	Regular Sample	UMA 187 MADISON RANCH
	JMA187	3384336	Nitrate+Nitrite as N	U	0.02	mg/L	9/18/2003	Regular Sample	UMA 187 MADISON RANCH
	JMA187	3384336 3384336	Phosphorus, total Potassium		0.0101 3,200	mg/L	9/18/2003 9/18/2003	Regular Sample	UMA 187 MADISON RANCH
	JMA187 JMA187	3384336	Sodium		31,500	ug/L ug/L	9/18/2003	Regular Sample Regular Sample	UMA 187 MADISON RANCH UMA 187 MADISON RANCH
	JMA187 JMA187	3394085	Bromide	U	0.2	mg/L	9/24/2003	Regular Sample	74246 SAYLOR RD UMA 187
	JMA187	3394085	Chloride	0	20.1	mg/L	9/24/2003	Regular Sample	74246 SAYLOR RD UMA 187 74246 SAYLOR RD UMA 187
	JMA187	3394085	Fluoride		0.515	mg/L	9/24/2003	Regular Sample	74246 SAYLOR RD UMA 187
	JMA187	3394085	Perchlorate	U	1	ug/L	9/24/2003	Regular Sample	74246 SAYLOR RD UMA 187
	JMA187	3394085	Sulfate	0	0.666	mg/L	9/24/2003	Regular Sample	74246 SAYLOR RD UMA 187
	JMA190	3384335	Ammonia (NH3+NH4) as N		0.104	mg/L	9/18/2003	Regular Sample	UMA 190 ROBERT SPIKE @ DITCH
	JMA190	3384335	Calcium		19,100	ug/L	9/18/2003	Regular Sample	UMA 190 ROBERT SPIKE @ DITCH
	JMA190	3384335	Iron		118	ug/L	9/18/2003	Regular Sample	UMA 190 ROBERT SPIKE @ DITCH
	JMA190	3384335	Magnesium		6,940	ug/L	9/18/2003	Regular Sample	UMA 190 ROBERT SPIKE @ DITCH
	JMA190	3384335	Manganese		21.4	ug/L	9/18/2003	Regular Sample	UMA 190 ROBERT SPIKE @ DITCH
L	JMA190	3384335	Nitrate+Nitrite as N		1.45	mg/L	9/18/2003	Regular Sample	UMA 190 ROBERT SPIKE @ DITCH
L	JMA190	3384335	Phosphorus, total		0.0664	mg/L	9/18/2003	Regular Sample	UMA 190 ROBERT SPIKE @ DITCH
L	JMA190	3384335	Potassium		4,490	ug/L	9/18/2003	Regular Sample	UMA 190 ROBERT SPIKE @ DITCH
	JMA190	3384335	Sodium		17,000	ug/L	9/18/2003	Regular Sample	UMA 190 ROBERT SPIKE @ DITCH
	JMA190	3394084	Bromide	U	0.2	mg/L	9/24/2003	Regular Sample	ROBERT SPIKE @ DITCH UMA 190
	JMA190	3394084	Chloride		10.6	mg/L	9/24/2003	Regular Sample	ROBERT SPIKE @ DITCH UMA 190
	JMA190	3394084	Fluoride		0.165	mg/L	9/24/2003	Regular Sample	ROBERT SPIKE @ DITCH UMA 190
	JMA190	3394084	Perchlorate	U	1	ug/L	9/24/2003	Regular Sample	ROBERT SPIKE @ DITCH UMA 190
	JMA190	3394084	Sulfate		15.7	mg/L	9/24/2003	Regular Sample	ROBERT SPIKE @ DITCH UMA 190
	JMA191	3384334	Ammonia (NH3+NH4) as N		0.13	mg/L	9/18/2003	Regular Sample	UMA 191 ECHO SEWAGE LAGOON
	JMA191	3384334	Calcium		44,500	ug/L	9/18/2003	Regular Sample	UMA 191 ECHO SEWAGE LAGOON
	JMA191	3384334	Iron		15	ug/L	9/18/2003	Regular Sample	UMA 191 ECHO SEWAGE LAGOON
	JMA191	3384334	Magnesium		14,800	ug/L	9/18/2003	Regular Sample	UMA 191 ECHO SEWAGE LAGOON
	JMA191	3384334	Manganese		6.2	ug/L	9/18/2003	Regular Sample	UMA 191 ECHO SEWAGE LAGOON
	JMA191	3384334	Nitrate+Nitrite as N		0.247	mg/L	9/18/2003	Regular Sample	UMA 191 ECHO SEWAGE LAGOON
	JMA191	3384334	Phosphorus, total		0.157	mg/L	9/18/2003	Regular Sample	UMA 191 ECHO SEWAGE LAGOON
	JMA191	3384334	Potassium		5,820	ug/L	9/18/2003	Regular Sample	UMA 191 ECHO SEWAGE LAGOON
	JMA191	3384334	Sodium	U	71,400	ug/L	9/18/2003	Regular Sample Regular Sample	UMA 191 ECHO SEWAGE LAGOON
	JMA191	3394083 3394083	Bromide Chloride	U	0.2	mg/L	9/24/2003 9/24/2003		CITY OF ECHO SEWAGE LAGOON UMA 191 CITY OF ECHO SEWAGE LAGOON UMA 191
	JMA191 JMA191	3394083	Fluoride		0.261	mg/L mg/L	9/24/2003	Regular Sample Regular Sample	CITY OF ECHO SEWAGE LAGOON UMA 191 CITY OF ECHO SEWAGE LAGOON UMA 191
	JMA191 JMA191	3394083	Perchlorate	U	1	ug/L	9/24/2003	Regular Sample	CITY OF ECHO SEWAGE LAGOON UMA 191 CITY OF ECHO SEWAGE LAGOON UMA 191
	JMA191	3394083	Sulfate	5	15.3	mg/L	9/24/2003	Regular Sample	CITY OF ECHO SEWAGE LAGOON UMA 191 CITY OF ECHO SEWAGE LAGOON UMA 191
	JMA191 JMA192	3424300	Ammonia (NH3+NH4) as N		0.236	mg/L	10/14/2003	Regular Sample	UMA 192 PRIOR WELL #10
	JMA 192 JMA 192	3424300	Bromide	U	0.230	mg/L	10/14/2003	Regular Sample	UMA 192 PRIOR WELL #10 UMA 192 PRIOR WELL #10
	JMA 192 JMA 192	3424300	Calcium		32,200	ug/L	10/14/2003	Regular Sample	UMA 192 PRIOR WELL #10 UMA 192 PRIOR WELL #10
	JMA 192 JMA 192	3424300	Chloride	1	13.6	mg/L	10/14/2003	Regular Sample	UMA 192 PRIOR WELL #10 UMA 192 PRIOR WELL #10
	JMA192 JMA192	3424300	Fluoride		0.211	mg/L	10/14/2003	Regular Sample	UMA 192 PRIOR WELL #10
	JMA192	3424300	Iron	U	10	ug/L	10/14/2003	Regular Sample	UMA 192 PRIOR WELL #10
	JMA192	3424300	Magnesium		14,700	ug/L	10/14/2003	Regular Sample	UMA 192 PRIOR WELL #10
	JMA192	3424300	Manganese	U	1	ug/L	10/14/2003	Regular Sample	UMA 192 PRIOR WELL #10
	JMA192	3424300	Nitrate+Nitrite as N		3.13	mg/L	10/14/2003	Regular Sample	UMA 192 PRIOR WELL #10
l		3424300	Perchlorate	U	1	ug/L	10/14/2003	Regular Sample	UMA 192 PRIOR WELL #10
	JMA192								
L	JMA192 JMA192	3424300	Phosphorus, total		0.123	mg/L	10/14/2003	Regular Sample	UMA 192 PRIOR WELL #10
L L			Phosphorus, total Potassium		0.123 9,320		10/14/2003		UMA 192 PRIOR WELL #10 UMA 192 PRIOR WELL #10
L	JMA192	3424300				mg/L ug/L ug/L		Regular Sample Regular Sample Regular Sample	

Appendix 1	
Sample Results	
2003 LUB GWMA Synoptic Sampling Event Report	

		2003 LUE	GWINA S	ynoptic	Samp			
Well ID	EPA Sample ID	Analyte Name	Qualifier	Result	Unit	Date	Sample Type	Sample Description
	-	-			-	Collected	Description	
UMA192	3424301	Ammonia (NH3+NH4) as N	U	0.05	mg/L	10/11/0000	Duplicate	UMA 192 PRIOR WELL #10 (DUPLICATE)
UMA192	3424301	Ammonia (NH3+NH4) as N	U	0.05	mg/L	10/14/2003	Regular Sample	UMA 192 PRIOR WELL #10 (DUPLICATE)
UMA192 UMA192	3424301 3424301	Bromide Calcium	U	0.2 33,000	mg/L ug/L	10/14/2003 10/14/2003	Regular Sample Regular Sample	UMA 192 PRIOR WELL #10 (DUPLICATE) UMA 192 PRIOR WELL #10 (DUPLICATE)
UMA192	3424301	Chloride		14.3	mg/L	10/14/2003	Regular Sample	UMA 192 PRIOR WELL #10 (DUPLICATE)
UMA192	3424301	Fluoride		0.209	mg/L	10/14/2003	Regular Sample	UMA 192 PRIOR WELL #10 (DUPLICATE)
UMA192	3424301	Iron	U	10	ug/L	10/14/2003	Regular Sample	UMA 192 PRIOR WELL #10 (DUPLICATE)
UMA192	3424301	Magnesium	-	14,900	ug/L	10/14/2003	Regular Sample	UMA 192 PRIOR WELL #10 (DUPLICATE)
UMA192	3424301	Manganese	U	1	ug/L	10/14/2003	Regular Sample	UMA 192 PRIOR WELL #10 (DUPLICATE)
UMA192	3424301	Nitrate+Nitrite as N		2.73	mg/L	10/14/2003	Regular Sample	UMA 192 PRIOR WELL #10 (DUPLICATE)
UMA192	3424301	Perchlorate	U	1	ug/L	10/14/2003	Regular Sample	UMA 192 PRIOR WELL #10 (DUPLICATE)
UMA192	3424301	Phosphorus, total		0.128	mg/L	10/14/2003	Regular Sample	UMA 192 PRIOR WELL #10 (DUPLICATE)
UMA192	3424301	Potassium		9,260	ug/L	10/14/2003	Regular Sample	UMA 192 PRIOR WELL #10 (DUPLICATE)
UMA192	3424301	Sodium		16,300	ug/L	10/14/2003	Regular Sample	UMA 192 PRIOR WELL #10 (DUPLICATE)
UMA192	3424301	Sulfate		21.9	mg/L	10/14/2003	Regular Sample	UMA 192 PRIOR WELL #10 (DUPLICATE)
UMA201	3384300	Ammonia (NH3+NH4) as N	U	0.1	mg/L		Duplicate	UMA 201 PORT OF MORROW OR HAY
UMA201	3384300	Ammonia (NH3+NH4) as N	U	0.1	mg/L	9/15/2003	Regular Sample	UMA 201 PORT OF MORROW OR HAY
UMA201	3384300	Calcium		77,700	ug/L	9/15/2003	Regular Sample	UMA 201 PORT OF MORROW OR HAY
UMA201	3384300	Calcium		78,000	ug/L		Duplicate	UMA 201 PORT OF MORROW OR HAY
UMA201	3384300	Iron	U	10	ug/L	0/15/0000	Duplicate	UMA 201 PORT OF MORROW OR HAY
UMA201	3384300	Iron	U	10	ug/L	9/15/2003	Regular Sample	UMA 201 PORT OF MORROW OR HAY
UMA201	3384300	Magnesium		27,000	ug/L	9/15/2003	Regular Sample	UMA 201 PORT OF MORROW OR HAY
UMA201	3384300	Magnesium		27,300	ug/L		Duplicate	UMA 201 PORT OF MORROW OR HAY
UMA201	3384300	Manganese	U	1	ug/L	0/15/0000	Duplicate Bogular Sample	UMA 201 PORT OF MORROW OR HAY
UMA201 UMA201	3384300 3384300	Manganese Nitrate+Nitrite as N	U	1 15.8	ug/L mg/L	9/15/2003	Regular Sample Duplicate	UMA 201 PORT OF MORROW OR HAY UMA 201 PORT OF MORROW OR HAY
UMA201 UMA201	3384300	Nitrate+Nitrite as N		15.8	mg/L mg/L	9/15/2003	Regular Sample	UMA 201 PORT OF MORROW OR HAY UMA 201 PORT OF MORROW OR HAY
UMA201 UMA201	3384300	Phosphorus, total	ł	0.041	mg/L mg/L	3/13/2003	Duplicate	UMA 201 PORT OF MORROW OR HAY UMA 201 PORT OF MORROW OR HAY
UMA201	3384300	Phosphorus, total Phosphorus, total		0.041	mg/L	9/15/2003	Regular Sample	UMA 201 PORT OF MORROW OR HAT
UMA201	3384300	Potassium		8,980	ug/L	9/15/2003	Regular Sample	UMA 201 PORT OF MORROW OR HAY
UMA201	3384300	Potassium		9,180	ug/L	5, 10/2000	Duplicate	UMA 201 PORT OF MORROW OR HAT
UMA201	3384300	Sodium	1	58,100	ug/L	9/15/2003	Regular Sample	UMA 201 PORT OF MORROW OR HAY
UMA201	3384300	Sodium	1	58,600	ug/L		Duplicate	UMA 201 PORT OF MORROW OR HAY
UMA201	3394050	Bromide	U	0.2	mg/L	9/22/2003	Regular Sample	OR HAY PROD UMA 201
UMA201	3394050	Chloride	-	44.9	mg/L	9/22/2003	Regular Sample	OR HAY PROD UMA 201
UMA201	3394050	Fluoride		0.223	mg/L	9/22/2003	Regular Sample	OR HAY PROD UMA 201
UMA201	3394050	Perchlorate	J	1.18	ug/L	9/22/2003	Regular Sample	OR HAY PROD UMA 201
UMA201	3394050	Sulfate		69.2	mg/L	9/22/2003	Regular Sample	OR HAY PROD UMA 201
UMA244	3394167	Ammonia (NH3+NH4) as N	U	0.1	mg/L	9/24/2003	Regular Sample	STALEY MW-3S
UMA244	3394167	Bromide	U	0.2	mg/L	9/24/2003	Regular Sample	STALEY MW-3S
UMA244	3394167	Calcium		18,000	ug/L	9/24/2003	Regular Sample	STALEY MW-3S
UMA244	3394167	Chloride		6.91	mg/L	9/24/2003	Regular Sample	STALEY MW-3S
UMA244	3394167	Fluoride		0.182	mg/L	9/24/2003	Regular Sample	STALEY MW-3S
UMA244	3394167	Iron	U	10	ug/L	9/24/2003	Regular Sample	STALEY MW-3S
UMA244	3394167	Magnesium		7,780	ug/L	9/24/2003	Regular Sample	STALEY MW-3S
UMA244	3394167	Manganese	U	1	ug/L	9/24/2003	Regular Sample	STALEY MW-3S
UMA244	3394167	Nitrate+Nitrite as N		1.07	mg/L	9/24/2003	Regular Sample	STALEY MW-3S
UMA244	3394167	Perchlorate	U	1	ug/L	9/24/2003	Regular Sample	STALEY MW-3S
UMA244	3394167	Phosphorus, total		0.0796	mg/L	9/24/2003	Regular Sample	STALEY MW-3S
UMA244	3394167	Potassium		4,240	ug/L	9/24/2003	Regular Sample	STALEY MW-3S
UMA244	3394167	Sodium		13,300	ug/L	9/24/2003	Regular Sample	STALEY MW-3S
UMA244	3394167	Sulfate		5.59	mg/L	9/24/2003	Regular Sample	STALEY MW-3S
UMA244 UMA244	3394168 3394168	Ammonia (NH3+NH4) as N Bromide	U	0.1	mg/L mg/L	9/24/2003 9/24/2003	Regular Sample	STALEY MW-3S (DUPLICATE) STALEY MW-3S (DUPLICATE)
UMA244	3394168	Calcium	0	17,400	ug/L	9/24/2003	Regular Sample Regular Sample	STALET MW-3S (DUPLICATE) STALEY MW-3S (DUPLICATE)
UMA244	3394168	Chloride		6.94	mg/L	9/24/2003	Regular Sample	STALEY MW-3S (DUPLICATE)
UMA244	3394168	Fluoride		0.34	mg/L	9/24/2003	Regular Sample	STALET MW-33 (DUPLICATE)
UMA244	3394168	Iron	U	10	ug/L	9/24/2003	Regular Sample	STALEY MW-33 (DUPLICATE)
UMA244	3394168	Magnesium		7,590	ug/L	9/24/2003	Regular Sample	STALEY MW-35 (DUPLICATE)
UMA244	3394168	Manganese	U	1	ug/L	9/24/2003	Regular Sample	STALEY MW-3S (DUPLICATE)
UMA244	3394168	Nitrate+Nitrite as N	i – –	1.02	mg/L	9/24/2003	Regular Sample	STALEY MW-3S (DUPLICATE)
UMA244	3394168	Perchlorate	U	1	ug/L	9/24/2003	Regular Sample	STALEY MW-3S (DUPLICATE)
UMA244	3394168	Phosphorus, total		0.0785	mg/L	9/24/2003	Regular Sample	STALEY MW-3S (DUPLICATE)
UMA244	3394168	Potassium		4,200	ug/L	9/24/2003	Regular Sample	STALEY MW-3S (DUPLICATE)
UMA244	3394168	Sodium		13,300	ug/L	9/24/2003	Regular Sample	STALEY MW-3S (DUPLICATE)
UMA244	3394168	Sulfate		5.6	mg/L	9/24/2003	Regular Sample	STALEY MW-3S (DUPLICATE)
UMA259	3394166	Ammonia (NH3+NH4) as N	U	0.1	mg/L	9/24/2003	Regular Sample	STALEY MW-3D
UMA259	3394166	Bromide	U	0.2	mg/L	9/24/2003	Regular Sample	STALEY MW-3D
UMA259	3394166	Calcium		21,800	ug/L	9/24/2003	Regular Sample	STALEY MW-3D
UMA259	3394166	Chloride		11.4	mg/L	9/24/2003	Regular Sample	STALEY MW-3D
UMA259	3394166	Fluoride		0.24	mg/L	9/24/2003	Regular Sample	STALEY MW-3D
UMA259	3394166	Iron		26.8	ug/L	9/24/2003	Regular Sample	STALEY MW-3D
UMA259	3394166	Magnesium		8,790	ug/L	9/24/2003	Regular Sample	STALEY MW-3D
UMA259	3394166	Manganese		1.5	ug/L	9/24/2003	Regular Sample	STALEY MW-3D
UMA259	3394166	Nitrate+Nitrite as N		1.08	mg/L	9/24/2003	Regular Sample	STALEY MW-3D
UMA259	3394166	Perchlorate	U	1	ug/L	9/24/2003	Regular Sample	STALEY MW-3D
UMA259	3394166	Phosphorus, total		0.062	mg/L	9/24/2003	Regular Sample	STALEY MW-3D
UMA259 UMA259	3394166 3394166	Potassium Sodium		4,940 21,600	ug/L	9/24/2003 9/24/2003	Regular Sample	STALEY MW-3D STALEY MW-3D
	3394166	Sodium Sulfate		15.3	ug/L	9/24/2003	Regular Sample	STALEY MW-3D STALEY MW-3D
UMA259					mg/L		Regular Sample	
UMA260	3394165	Ammonia (NH3+NH4) as N Bromido	U	0.1	mg/L	9/24/2003	Regular Sample	STALEY MW-1S
UMA260 UMA260	3394165 3394165	Bromide Calcium	U	0.2 66,700	mg/L	9/24/2003 9/24/2003	Regular Sample Regular Sample	STALEY MW-1S STALEY MW-1S
UMA260	3394165	Chloride		21.9	ug/L	9/24/2003 9/24/2003	Regular Sample	STALEY MW-1S STALEY MW-1S
UMA260 UMA260	3394165	Fluoride	ł	0.413	mg/L mg/L	9/24/2003	Regular Sample	STALEY MW-1S STALEY MW-1S
UMA260	3394165	Iron	ł	5,190	ug/L	9/24/2003	Regular Sample	STALEY MW-1S STALEY MW-1S
UMA260	3394165			15,700		9/24/2003	Regular Sample	STALET MW-1S STALEY MW-1S
UMA260	3394165	Magnesium Manganese		459	ug/L ug/L	9/24/2003	Regular Sample	STALEY MW-1S STALEY MW-1S
	3394165	Nitrate+Nitrite as N		459 8.87	mg/L	9/24/2003	Regular Sample	STALET MW-15 STALEY MW-15
			•		1114/L	JIL 7/2003	regular odniple	STALL I WWW-10
UMA260 UMA260	3394165	Perchlorate	U	1	ug/L	9/24/2003	Regular Sample	STALEY MW-1S

Appendix 1
Sample Results
2003 LUB GWMA Synoptic Sampling Event Report

		2003 LUE	_UB GWMA Synoptic						
Well ID	EPA Sample ID	Analyte Name	Qualifier	Result	Unit	Date	Sample Type	Sample Description	
	-	Analyte Name	Quaimer		onne	Collected	Description		
UMA260	3394165	Potassium		5,940	ug/L	9/24/2003	Regular Sample	STALEY MW-1S	
UMA260	3394165	Sodium		147,000	ug/L	9/24/2003	Regular Sample	STALEY MW-1S	
UMA260	3394165	Sulfate		49.2	mg/L	9/24/2003	Regular Sample	STALEY MW-1S	
UMA262	3394164	Ammonia (NH3+NH4) as N	U	0.1	mg/L	9/24/2003	Regular Sample	STALEY MW-1D	
UMA262	3394164	Bromide	U	0.2	mg/L	9/24/2003	Regular Sample	STALEY MW-1D	
UMA262	3394164	Calcium		65,000	ug/L	9/24/2003	Regular Sample	STALEY MW-1D	
UMA262	3394164	Chloride		17.7	mg/L	9/24/2003	Regular Sample	STALEY MW-1D	
UMA262	3394164	Fluoride		0.0802	mg/L	9/24/2003	Regular Sample	STALEY MW-1D	
UMA262	3394164	Iron		248	ug/L	9/24/2003	Regular Sample	STALEY MW-1D	
UMA262	3394164	Magnesium		23,000	ug/L	9/24/2003	Regular Sample	STALEY MW-1D	
UMA262	3394164	Manganese		34.8	ug/L	9/24/2003	Regular Sample	STALEY MW-1D	
UMA262	3394164	Nitrate+Nitrite as N		4.21	mg/L	9/24/2003	Regular Sample	STALEY MW-1D	
UMA262	3394164	Perchlorate	U	1	ug/L	9/24/2003	Regular Sample	STALEY MW-1D	
UMA262	3394164	Phosphorus, total		0.112	mg/L	9/24/2003	Regular Sample	STALEY MW-1D	
UMA262	3394164	Phosphorus, total		0.119 6,900	mg/L	0/24/2002	Duplicate	STALEY MW-1D	
UMA262 UMA262	3394164 3394164	Potassium Sodium		21,900	ug/L	9/24/2003 9/24/2003	Regular Sample	STALEY MW-1D STALEY MW-1D	
UMA262	3394164	Sulfate		21,900	ug/L	9/24/2003	Regular Sample Regular Sample	STALET MW-1D STALEY MW-1D	
UMA279	3394136	Ammonia (NH3+NH4) as N	U	0.1	mg/L mg/L	9/24/2003	Regular Sample	81336 VETTER LN ( UMA 279)	
UMA279	3394136		U	0.1		9/24/2003	Regular Sample	81336 VETTER LN ( UMA 279)	
UMA279	3394136	Bromide Calcium	U	62,600	mg/L ug/L	9/24/2003	Regular Sample	81336 VETTER LN ( UMA 279) 81336 VETTER LN ( UMA 279)	
UMA279	3394136	Chloride		20.5	mg/L	9/24/2003	Regular Sample	81336 VETTER LN ( UMA 279)	
UMA279	3394136	Fluoride		0.209	mg/L	9/24/2003	Regular Sample	81336 VETTER LN ( UMA 279)	
UMA279	3394136	Iron		85.6	ug/L	9/24/2003	Regular Sample	81336 VETTER LN ( UMA 279)	
UMA279	3394136	Magnesium		16,100	ug/L	9/24/2003	Regular Sample	81336 VETTER LN ( UMA 279)	
UMA279	3394136	Manganese		1.2	ug/L	9/24/2003	Regular Sample	81336 VETTER LN ( UMA 279)	
UMA279	3394136	Nitrate+Nitrite as N	1	4.74	mg/L		Duplicate	81336 VETTER LN ( UMA 279)	
UMA279	3394136	Nitrate+Nitrite as N	1	4.8	mg/L	9/24/2003	Regular Sample	81336 VETTER LN ( UMA 279)	
UMA279	3394136	Perchlorate	U	1	ug/L	9/24/2003	Regular Sample	81336 VETTER LN ( UMA 279)	
UMA279	3394136	Phosphorus, total	-	0.0908	mg/L	9/24/2003	Regular Sample	81336 VETTER LN ( UMA 279)	
UMA279	3394136	Potassium	1	6,770	ug/L	9/24/2003	Regular Sample	81336 VETTER LN ( UMA 279)	
UMA279	3394136	Sodium	İ	28,600	ug/L	9/24/2003	Regular Sample	81336 VETTER LN ( UMA 279)	
UMA279	3394136	Sulfate	1	26	mg/L	9/24/2003	Regular Sample	81336 VETTER LN ( UMA 279)	
UMA174	3384402	Ammonia (NH3+NH4) as N		0.147	mg/L	9/17/2003	Regular Sample	PORT OF MORROW BOOSTER WELL #1	
UMA174	3384402	Bromide	U	0.2	mg/L	9/17/2003	Regular Sample	PORT OF MORROW BOOSTER WELL #1	
UMA174	3384402	Calcium		122,000	ug/L	9/17/2003	Regular Sample	PORT OF MORROW BOOSTER WELL #1	
UMA174	3384402	Chloride		56.3	mg/L	9/17/2003	Regular Sample	PORT OF MORROW BOOSTER WELL #1	
UMA174	3384402	Fluoride		0.212	mg/L	9/17/2003	Regular Sample	PORT OF MORROW BOOSTER WELL #1	
UMA174	3384402	Iron	U	10	ug/L	9/17/2003	Regular Sample	PORT OF MORROW BOOSTER WELL #1	
UMA174	3384402	Magnesium		32,500	ug/L	9/17/2003	Regular Sample	PORT OF MORROW BOOSTER WELL #1	
UMA174	3384402	Manganese	U	1	ug/L	9/17/2003	Regular Sample	PORT OF MORROW BOOSTER WELL #1	
UMA174	3384402	Nitrate+Nitrite as N		31.3	mg/L	9/17/2003	Regular Sample	PORT OF MORROW BOOSTER WELL #1	
UMA174	3384402	Perchlorate		2.13	ug/L	9/17/2003	Regular Sample	PORT OF MORROW BOOSTER WELL #1	
UMA174	3384402	Phosphorus, total		0.0231	mg/L	9/17/2003	Regular Sample	PORT OF MORROW BOOSTER WELL #1	
UMA174	3384402	Potassium		11,400	ug/L	9/17/2003	Regular Sample	PORT OF MORROW BOOSTER WELL #1	
UMA174	3384402	Sodium		40,800	ug/L	9/17/2003	Regular Sample	PORT OF MORROW BOOSTER WELL #1	
UMA174	3384402	Sulfate		99.9	mg/L	9/17/2003	Regular Sample	PORT OF MORROW BOOSTER WELL #1	
POM Booster Well #2	3384403	Ammonia (NH3+NH4) as N	U	0.1	mg/L	9/17/2003	Regular Sample	PORT OF MORROW BOOSTER WELL #2	
POM Booster Well #2	3384403	Bromide	U	0.2	mg/L	9/17/2003	Regular Sample	PORT OF MORROW BOOSTER WELL #2	
POM Booster Well #2	3384403	Calcium		125,000	ug/L	9/17/2003	Regular Sample	PORT OF MORROW BOOSTER WELL #2	
POM Booster Well #2	3384403	Chloride		51.8	mg/L	9/17/2003	Regular Sample	PORT OF MORROW BOOSTER WELL #2	
POM Booster Well #2	3384403	Fluoride		0.153	mg/L	9/17/2003	Regular Sample	PORT OF MORROW BOOSTER WELL #2	
POM Booster Well #2	3384403	Iron	U	10	ug/L	9/17/2003	Regular Sample	PORT OF MORROW BOOSTER WELL #2	
POM Booster Well #2	3384403	Magnesium		34,000	ug/L	9/17/2003 9/17/2003	Regular Sample	PORT OF MORROW BOOSTER WELL #2	
POM Booster Well #2 POM Booster Well #2	3384403 3384403	Manganese	U	1 33.8	ug/L	9/17/2003	Regular Sample Regular Sample	PORT OF MORROW BOOSTER WELL #2 PORT OF MORROW BOOSTER WELL #2	
POM Booster Well #2	3384403	Nitrate+Nitrite as N Perchlorate	J	1.51	mg/L	9/17/2003	Regular Sample	PORT OF MORROW BOOSTER WELL #2 PORT OF MORROW BOOSTER WELL #2	
POM Booster Well #2	3384403	Perchiorate Phosphorus, total	J	0.0331	ug/L	9/17/2003	Regular Sample	PORT OF MORROW BOOSTER WELL #2	
POM Booster Well #2	3384403	Potassium		10,900	mg/L ug/L	9/17/2003	Regular Sample	PORT OF MORROW BOOSTER WELL #2 PORT OF MORROW BOOSTER WELL #2	
POM Booster Well #2	3384403	Sodium		36,600	ug/L ug/L	9/17/2003	Regular Sample	PORT OF MORROW BOOSTER WELL #2	
POM Booster Well #2	3384403	Sulfate		79.9	mg/L	9/17/2003	Regular Sample	PORT OF MORROW BOOSTER WELL #2	
POM Circle 12 well	3384403	Ammonia (NH3+NH4) as N	U	0.1	mg/L	9/17/2003	Regular Sample	PORT OF MORROW BOOSTER WELL #2 PORT OF MORROW CIRCLE 12 WELL	
POM Circle 12 well POM Circle 12 well	3384404	Bromide	U	0.1	mg/L	9/17/2003	Regular Sample	PORT OF MORROW CIRCLE 12 WELL PORT OF MORROW CIRCLE 12 WELL	
POM Circle 12 well	3384404	Calcium	Ť	149,000	ug/L	9/17/2003	Regular Sample	PORT OF MORROW CIRCLE 12 WELL	
POM Circle 12 well	3384404	Chloride	1	71.9	mg/L	9/17/2003	Regular Sample	PORT OF MORROW CIRCLE 12 WELL	
POM Circle 12 well	3384404	Fluoride	1	0.158	mg/L	9/17/2003	Regular Sample	PORT OF MORROW CIRCLE 12 WELL	
POM Circle 12 well	3384404	Iron	U	10	ug/L	9/17/2003	Regular Sample	PORT OF MORROW CIRCLE 12 WELL	
POM Circle 12 well	3384404	Magnesium	1 -	42,100	ug/L	9/17/2003	Regular Sample	PORT OF MORROW CIRCLE 12 WELL	
POM Circle 12 well	3384404	Manganese	U	1	ug/L	9/17/2003	Regular Sample	PORT OF MORROW CIRCLE 12 WELL	
POM Circle 12 well	3384404	Nitrate+Nitrite as N		44.3	mg/L	9/17/2003	Regular Sample	PORT OF MORROW CIRCLE 12 WELL	
POM Circle 12 well	3384404	Perchlorate		3.93	ug/L	9/17/2003	Regular Sample	PORT OF MORROW CIRCLE 12 WELL	
POM Circle 12 well	3384404	Phosphorus, total		0.0288	mg/L	9/17/2003	Regular Sample	PORT OF MORROW CIRCLE 12 WELL	
POM Circle 12 well	3384404	Potassium		11,200	ug/L	9/17/2003	Regular Sample	PORT OF MORROW CIRCLE 12 WELL	
POM Circle 12 well	3384404	Sodium		52,000	ug/L	9/17/2003	Regular Sample	PORT OF MORROW CIRCLE 12 WELL	
POM Circle 12 well	3384404	Sulfate		118	mg/L	9/17/2003	Regular Sample	PORT OF MORROW CIRCLE 12 WELL	
UMA177	3384400	Ammonia (NH3+NH4) as N	U	0.1	mg/L		Duplicate	PORT OF MORROW FARM WELL #2	
UMA177	3384400	Ammonia (NH3+NH4) as N	U	0.1	mg/L	9/17/2003	Regular Sample	PORT OF MORROW FARM WELL #2	
UMA177	3384400	Bromide	U	0.2	mg/L		Duplicate	PORT OF MORROW FARM WELL #2	
UMA177	3384400	Bromide	U	0.2	mg/L	9/17/2003	Regular Sample	PORT OF MORROW FARM WELL #2	
UMA177	3384400	Calcium		79,600	ug/L	9/17/2003	Regular Sample	PORT OF MORROW FARM WELL #2	
UMA177	3384400	Chloride		40.9	mg/L	9/17/2003	Regular Sample	PORT OF MORROW FARM WELL #2	
UMA177	3384400	Chloride		42.2	mg/L		Duplicate	PORT OF MORROW FARM WELL #2	
UMA177	3384400	Fluoride		0.268	mg/L	9/17/2003	Regular Sample	PORT OF MORROW FARM WELL #2	
UMA177	3384400	Fluoride		0.317	mg/L		Duplicate	PORT OF MORROW FARM WELL #2	
UMA177	3384400	Iron	U	10	ug/L	9/17/2003	Regular Sample	PORT OF MORROW FARM WELL #2	
UMA177	3384400	Magnesium		24,600	ug/L	9/17/2003	Regular Sample	PORT OF MORROW FARM WELL #2	
UMA177	3384400	Manganese	U	1	ug/L	9/17/2003	Regular Sample	PORT OF MORROW FARM WELL #2	
11846477	3384400	Nitrate+Nitrite as N		18.6	mg/L	9/17/2003	Regular Sample	PORT OF MORROW FARM WELL #2	
UMA177									
UMA177	3384400	Perchlorate	J	1.01	ug/L	9/17/2003	Regular Sample	PORT OF MORROW FARM WELL #2	
	3384400 3384400	Perchlorate Phosphorus, total	J	1.01 0.0703	ug/L mg/L	9/17/2003 9/17/2003	Regular Sample Regular Sample	PORT OF MORROW FARM WELL #2 PORT OF MORROW FARM WELL #2 PORT OF MORROW FARM WELL #2	

Appendix 1
Sample Results
2003 LUB GWMA Synoptic Sampling Event Report

		2003 LUE	GWMA S	ynoptic	Sam	oling Event		
Well ID	EPA Sample ID	Analyte Name	Qualifier	Result	Unit	Date Collected	Sample Type Description	Sample Description
UMA177	3384400	Sodium		44,700	ug/L	9/17/2003	Regular Sample	PORT OF MORROW FARM WELL #2
UMA177	3384400	Sulfate		57.4	mg/L	9/17/2003	Regular Sample	PORT OF MORROW FARM WELL #2
UMA177	3384400	Sulfate		62.1	mg/L		Duplicate	PORT OF MORROW FARM WELL #2
UMA178	3384401	Ammonia (NH3+NH4) as N	U	0.1	mg/L	9/17/2003	Regular Sample	PORT OF MORROW FARM WELL #3
UMA178	3384401	Calcium		95,100	ug/L	9/17/2003	Regular Sample	PORT OF MORROW FARM WELL #3
UMA178 UMA178	3384401 3384401	Iron		51.2 30,200	ug/L	9/17/2003 9/17/2003	Regular Sample Regular Sample	PORT OF MORROW FARM WELL #3 PORT OF MORROW FARM WELL #3
UMA178	3384401	Magnesium Manganese		1.2	ug/L ug/L	9/17/2003	Regular Sample	PORT OF MORROW FARM WELL #3
UMA178	3384401	Nitrate+Nitrite as N		32.3	mg/L	9/17/2003	Regular Sample	PORT OF MORROW FARM WELL #3
UMA178	3384401	Phosphorus, total		0.0518	mg/L	9/17/2003	Regular Sample	PORT OF MORROW FARM WELL #3
UMA178	3384401	Potassium		9,950	ug/L	9/17/2003	Regular Sample	PORT OF MORROW FARM WELL #3
UMA178	3384401	Sodium		53,300	ug/L	9/17/2003	Regular Sample	PORT OF MORROW FARM WELL #3
UMA233	3384387	Sulfate		83.5	mg/L	9/15/2003	Regular Sample	PORT OF MORROW MW-15
UMA233	3384387	Sodium		50,100	ug/L	9/15/2003	Regular Sample	PORT OF MORROW MW-15
UMA233	3384387 3384387	Potassium		7,930 0.0189	ug/L	9/15/2003 9/15/2003	Regular Sample Regular Sample	PORT OF MORROW MW-15 PORT OF MORROW MW-15
UMA233 UMA233	3384387	Phosphorus, total Perchlorate		4.12	mg/L ug/L	9/15/2003	Regular Sample	PORT OF MORROW MW-15 PORT OF MORROW MW-15
UMA233	3384387	Nitrate+Nitrite as N		49.8	mg/L	9/15/2003	Regular Sample	PORT OF MORROW MW-15
UMA233	3384387	Manganese	U	1	ug/L	9/15/2003	Regular Sample	PORT OF MORROW MW-15
UMA233	3384387	Magnesium		49,500	ug/L	9/15/2003	Regular Sample	PORT OF MORROW MW-15
UMA233	3384387	Īron		12	ug/L	9/15/2003	Regular Sample	PORT OF MORROW MW-15
UMA233	3384387	Fluoride		0.528	mg/L	9/15/2003	Regular Sample	PORT OF MORROW MW-15
UMA233	3384387	Chloride		66.7	mg/L	9/15/2003	Regular Sample	PORT OF MORROW MW-15
UMA233	3384387	Calcium		81,800	ug/L	9/15/2003	Regular Sample	PORT OF MORROW MW-15
UMA233	3384387	Bromide	U	0.2	mg/L	9/15/2003	Regular Sample	PORT OF MORROW MW-15
UMA233 UMA231	3384387 3384385	Ammonia (NH3+NH4) as N Sulfate	U	0.1 30.2	mg/L mg/L	9/15/2003	Regular Sample Duplicate	PORT OF MORROW MW-15 PORT OF MORROW MW-2
UMA231 UMA231	3384385	Sulfate		30.2	mg/L mg/L	9/15/2003	Regular Sample	PORT OF MORROW MW-2 PORT OF MORROW MW-2
UMA231	3384385	Sodium		22,400	ug/L	9/15/2003	Regular Sample	PORT OF MORROW MW-2
UMA231	3384385	Potassium		8,600	ug/L	9/15/2003	Regular Sample	PORT OF MORROW MW-2
UMA231	3384385	Phosphorus, total	İ	0.0303	mg/L	9/15/2003	Regular Sample	PORT OF MORROW MW-2
UMA231	3384385	Perchlorate	U	1	ug/L	9/15/2003	Regular Sample	PORT OF MORROW MW-2
UMA231	3384385	Nitrate+Nitrite as N		6.98	mg/L	9/15/2003	Regular Sample	PORT OF MORROW MW-2
UMA231	3384385	Manganese	U	1	ug/L	9/15/2003	Regular Sample	PORT OF MORROW MW-2
UMA231	3384385	Magnesium		19,700	ug/L	9/15/2003	Regular Sample	PORT OF MORROW MW-2
UMA231 UMA231	3384385 3384385	Iron Fluoride	U	10 0.254	ug/L mg/L	9/15/2003 9/15/2003	Regular Sample Regular Sample	PORT OF MORROW MW-2 PORT OF MORROW MW-2
UMA231	3384385	Chloride		15	mg/L	9/15/2003	Regular Sample	PORT OF MORROW MW-2 PORT OF MORROW MW-2
UMA231	3384385	Calcium		67,900	ug/L	9/15/2003	Regular Sample	PORT OF MORROW MW-2
UMA231	3384385	Bromide	U	0.2	mg/L	9/15/2003	Regular Sample	PORT OF MORROW MW-2
UMA231	3384385	Ammonia (NH3+NH4) as N	U	0.1	mg/L	9/15/2003	Regular Sample	PORT OF MORROW MW-2
UMA232	3384386	Sulfate		66.1	mg/L	9/15/2003	Regular Sample	PORT OF MORROW MW-7
UMA232	3384386	Sodium		37,600	ug/L	9/15/2003	Regular Sample	PORT OF MORROW MW-7
UMA232	3384386	Potassium		10,700	ug/L	9/15/2003	Regular Sample	PORT OF MORROW MW-7
UMA232 UMA232	3384386 3384386	Phosphorus, total Perchlorate		0.0427 2.29	mg/L	9/15/2003 9/15/2003	Regular Sample Regular Sample	PORT OF MORROW MW-7 PORT OF MORROW MW-7
UMA232	3384386	Nitrate+Nitrite as N		33	ug/L mg/L	9/15/2003	Regular Sample	PORT OF MORROW MW-7 PORT OF MORROW MW-7
UMA232	3384386	Manganese	U	1	ug/L	9/15/2003	Regular Sample	PORT OF MORROW MW-7
UMA232	3384386	Magnesium	-	26,800	ug/L	9/15/2003	Regular Sample	PORT OF MORROW MW-7
UMA232	3384386	Iron		47.3	ug/L	9/15/2003	Regular Sample	PORT OF MORROW MW-7
UMA232	3384386	Fluoride		0.288	mg/L	9/15/2003	Regular Sample	PORT OF MORROW MW-7
UMA232	3384386	Chloride		35.2	mg/L	9/15/2003	Regular Sample	PORT OF MORROW MW-7
UMA232	3384386	Calcium		92,200	ug/L	9/15/2003	Regular Sample	PORT OF MORROW MW-7
UMA232 UMA232	3384386 3384386	Bromide Ammonia (NH3+NH4) as N	UU	0.2	mg/L mg/L	9/15/2003 9/15/2003	Regular Sample Regular Sample	PORT OF MORROW MW-7 PORT OF MORROW MW-7
UMA202	3384426	Ammonia (NH3+NH4) as N	U	0.1	mg/L	9/17/2003	Regular Sample	DEPOT WELL 18-2 UMA 202
UMA202	3384426	Bromide	U	0.1	mg/L	9/17/2003	Regular Sample	DEPOT WELL 18-2 UMA 202
UMA202	3384426	Calcium	0	31,700	ug/L	9/17/2003	Regular Sample	DEPOT WELL 18-2 UMA 202
UMA202	3384426	Chloride		18.7	mg/L	9/17/2003	Regular Sample	DEPOT WELL 18-2 UMA 202
UMA202	3384426	Fluoride		0.66	mg/L	9/17/2003	Regular Sample	DEPOT WELL 18-2 UMA 202
UMA202	3384426	Iron		19	ug/L	9/17/2003	Regular Sample	DEPOT WELL 18-2 UMA 202
UMA202	3384426	Magnesium		25,200	ug/L	9/17/2003	Regular Sample	DEPOT WELL 18-2 UMA 202
UMA202 UMA202	3384426	Manganese		2.7	ug/L	9/17/2003 9/17/2003	Regular Sample	DEPOT WELL 18-2 UMA 202
UMA202 UMA202	3384426 3384426	Nitrate+Nitrite as N Perchlorate	U	0.0936	mg/L ug/L	9/17/2003	Regular Sample Regular Sample	DEPOT WELL 18-2 UMA 202 DEPOT WELL 18-2 UMA 202
UMA202	3384426	Perchiorate Phosphorus, total	0	0.128	mg/L	9/17/2003	Regular Sample	DEPOT WELL 18-2 UMA 202 DEPOT WELL 18-2 UMA 202
UMA202	3384426	Potassium	1	6,770	ug/L	9/17/2003	Regular Sample	DEPOT WELL 18-2 UMA 202
UMA202	3384426	Sodium	ĺ	74,200	ug/L	9/17/2003	Regular Sample	DEPOT WELL 18-2 UMA 202
UMA202	3384426	Sulfate		53.9	mg/L	9/17/2003	Regular Sample	DEPOT WELL 18-2 UMA 202
UMA203	3384428	Ammonia (NH3+NH4) as N	U	0.1	mg/L	9/18/2003	Regular Sample	DEPOT WELL 38-2 UMA 203
UMA203	3384428	Bromide		0.293	mg/L	9/18/2003	Regular Sample	DEPOT WELL 38-2 UMA 203
UMA203	3384428	Bromide		0.316	mg/L	0/40/0000	Duplicate	DEPOT WELL 38-2 UMA 203
UMA203 UMA203	3384428 3384428	Calcium Chloride	ł	77,000 75.8	ug/L	9/18/2003 9/18/2003	Regular Sample Regular Sample	DEPOT WELL 38-2 UMA 203 DEPOT WELL 38-2 UMA 203
UMA203 UMA203	3384428	Chloride	1	75.8	mg/L mg/L	9/10/2003	Duplicate	DEPOT WELL 38-2 UMA 203 DEPOT WELL 38-2 UMA 203
UMA203	3384428	Fluoride		0.302	mg/L	9/18/2003	Regular Sample	DEPOT WELL 38-2 UMA 203
UMA203	3384428	Fluoride		0.355	mg/L		Duplicate	DEPOT WELL 38-2 UMA 203
UMA203	3384428	Iron	U	10	ug/L	9/18/2003	Regular Sample	DEPOT WELL 38-2 UMA 203
UMA203	3384428	Magnesium		35,200	ug/L	9/18/2003	Regular Sample	DEPOT WELL 38-2 UMA 203
UMA203	3384428	Manganese	U	1	ug/L	9/18/2003	Regular Sample	DEPOT WELL 38-2 UMA 203
UMA203	3384428	Nitrate+Nitrite as N		28.7	mg/L	9/18/2003	Regular Sample	DEPOT WELL 38-2 UMA 203
UMA203	3384428	Perchlorate		6.53	ug/L	9/18/2003	Regular Sample	DEPOT WELL 38-2 UMA 203
UMA203	3384428	Phosphorus, total		0.0883	mg/L	9/18/2003	Regular Sample	DEPOT WELL 38-2 UMA 203
UMA203	3384428 3384428	Potassium		9,480 35,100	ug/L	9/18/2003	Regular Sample	DEPOT WELL 38-2 UMA 203 DEPOT WELL 38-2 UMA 203
UMA203 UMA203	3384428 3384428	Sodium Sulfate		35,100	ug/L mg/L	9/18/2003 9/18/2003	Regular Sample Regular Sample	DEPOT WELL 38-2 UMA 203 DEPOT WELL 38-2 UMA 203
UMA203	3384428	Sulfate		65.7	mg/L	5/ 10/2003	Duplicate	DEPOT WELL 38-2 UMA 203 DEPOT WELL 38-2 UMA 203
UMA204	3394129	Ammonia (NH3+NH4) as N	U	0.1	mg/L	9/23/2003	Regular Sample	DEPOT WELL 46 (UMA 204)
UMA204	3394129	Bromide	-	0.254	mg/L	9/23/2003	Regular Sample	DEPOT WELL 46 (UMA 204)
UMA204	3394129	Calcium		60,300	ug/L	9/23/2003	Regular Sample	DEPOT WELL 46 (UMA 204)
	3394129	Chloride		44.9	mg/L	9/23/2003	Regular Sample	DEPOT WELL 46 (UMA 204)

Appendix 1
Sample Results
2003 LUB GWMA Synoptic Sampling Event Report

		2003 LUB	GWMA S	ynoptic	Sam	pling Event		
Well ID	EPA Sample ID	Analyte Name	Qualifier	Result	Unit	Date	Sample Type	Sample Description
UMA204	3394129	Fluoride		0.298	mg/L	<b>Collected</b> 9/23/2003	Description Regular Sample	DEPOT WELL 46 (UMA 204)
UMA204	3394129	Iron	U	10	ug/L	9/23/2003	Regular Sample	DEPOT WELL 46 (UMA 204)
UMA204	3394129	Magnesium		24,000	ug/L	9/23/2003	Regular Sample	DEPOT WELL 46 (UMA 204)
UMA204	3394129	Manganese	U	1	ug/L	9/23/2003	Regular Sample	DEPOT WELL 46 (UMA 204)
UMA204 UMA204	3394129 3394129	Nitrate+Nitrite as N	J	16.5 1.67	mg/L	9/23/2003	Regular Sample	DEPOT WELL 46 (UMA 204) DEPOT WELL 46 (UMA 204)
UMA204 UMA204	3394129	Perchlorate Phosphorus, total	J	0.0459	ug/L mg/L	9/23/2003 9/23/2003	Regular Sample Regular Sample	DEPOT WELL 46 (UMA 204) DEPOT WELL 46 (UMA 204)
UMA204	3394129	Potassium		10,600	ug/L	9/23/2003	Regular Sample	DEPOT WELL 46 (UMA 204)
UMA204	3394129	Sodium		74,500	ug/L	9/23/2003	Regular Sample	DEPOT WELL 46 (UMA 204)
UMA204	3394129	Sulfate		68	mg/L	9/23/2003	Regular Sample	DEPOT WELL 46 (UMA 204)
UMA205 UMA205	3394131	Ammonia (NH3+NH4) as N		0.332	mg/L	9/23/2003 9/23/2003	Regular Sample	DEPOT WELL 57-5 (UMA 205)
UMA205 UMA205	3394131 3394131	Bromide Calcium	U	0.2 34,100	mg/L ug/L	9/23/2003	Regular Sample Regular Sample	DEPOT WELL 57-5 (UMA 205) DEPOT WELL 57-5 (UMA 205)
UMA205	3394131	Chloride		16.8	mg/L	9/23/2003	Regular Sample	DEPOT WELL 57-5 (UMA 205)
UMA205	3394131	Fluoride		0.878	mg/L	9/23/2003	Regular Sample	DEPOT WELL 57-5 (UMA 205)
UMA205	3394131	Iron		71.7	ug/L	9/23/2003	Regular Sample	DEPOT WELL 57-5 (UMA 205)
UMA205 UMA205	3394131 3394131	Magnesium Manganese		21,800 149	ug/L ug/L	9/23/2003 9/23/2003	Regular Sample Regular Sample	DEPOT WELL 57-5 (UMA 205) DEPOT WELL 57-5 (UMA 205)
UMA205	3394131	Nitrate+Nitrite as N	U	0.02	mg/L	9/23/2003	Regular Sample	DEPOT WELL 57-5 (UMA 205)
UMA205	3394131	Perchlorate	Ŭ	1	ug/L	9/23/2003	Regular Sample	DEPOT WELL 57-5 (UMA 205)
UMA205	3394131	Phosphorus, total		0.0843	mg/L	9/23/2003	Regular Sample	DEPOT WELL 57-5 (UMA 205)
UMA205	3394131	Potassium		6,040	ug/L	9/23/2003	Regular Sample	DEPOT WELL 57-5 (UMA 205)
UMA205 UMA205	3394131 3394131	Sodium Sulfate		86,600 70.2	ug/L mg/L	9/23/2003 9/23/2003	Regular Sample Regular Sample	DEPOT WELL 57-5 (UMA 205) DEPOT WELL 57-5 (UMA 205)
UMA205	3384425	Ammonia (NH3+NH4) as N	U	0.1	mg/L	9/17/2003	Regular Sample	DEPOT WELL 57-5 (UMA 205)
UMA206	3384425	Bromide	U	0.2	mg/L	9/17/2003	Regular Sample	DEPOT WELL 57-4 UMA 206
UMA206	3384425	Calcium		55,500	ug/L	9/17/2003	Regular Sample	DEPOT WELL 57-4 UMA 206
UMA206	3384425	Chloride		15.8	mg/L	9/17/2003	Regular Sample	DEPOT WELL 57-4 UMA 206
UMA206 UMA206	3384425 3384425	Fluoride Iron		0.203 20.8	mg/L ug/L	9/17/2003 9/17/2003	Regular Sample Regular Sample	DEPOT WELL 57-4 UMA 206 DEPOT WELL 57-4 UMA 206
UMA206	3384425	Magnesium		18,500	ug/L ug/L	9/17/2003	Regular Sample	DEPOT WELL 57-4 UMA 206 DEPOT WELL 57-4 UMA 206
UMA206	3384425	Manganese		1.2	ug/L	9/17/2003	Regular Sample	DEPOT WELL 57-4 UMA 206
UMA206	3384425	Nitrate+Nitrite as N		6.2	mg/L	9/17/2003	Regular Sample	DEPOT WELL 57-4 UMA 206
UMA206	3384425	Perchlorate	U	1	ug/L	9/17/2003	Regular Sample	DEPOT WELL 57-4 UMA 206 DEPOT WELL 57-4 UMA 206
UMA206 UMA206	3384425 3384425	Phosphorus, total Potassium		0.0976 10,400	mg/L ug/L	9/17/2003 9/17/2003	Regular Sample Regular Sample	DEPOT WELL 57-4 UMA 206 DEPOT WELL 57-4 UMA 206
UMA206	3384425	Sodium		21,700	ug/L	9/17/2003	Regular Sample	DEPOT WELL 57-4 UMA 206
UMA206	3384425	Sulfate		34.5	mg/L	9/17/2003	Regular Sample	DEPOT WELL 57-4 UMA 206
UMA213	3384423	Ammonia (NH3+NH4) as N	U	0.1	mg/L	9/17/2003	Regular Sample	DEPOT WELL 19-2 UMA 213
UMA213	3384423	Bromide	ļ!	0.214	mg/L	9/17/2003	Regular Sample	DEPOT WELL 19-2 UMA 213
UMA213 UMA213	3384423 3384423	Calcium Chloride		44,500 29.1	ug/L mg/L	9/17/2003 9/17/2003	Regular Sample Regular Sample	DEPOT WELL 19-2 UMA 213 DEPOT WELL 19-2 UMA 213
UMA213	3384423	Fluoride		0.949	mg/L	9/17/2003	Regular Sample	DEPOT WELL 19-2 UMA 213
UMA213	3384423	Iron		17	ug/L	9/17/2003	Regular Sample	DEPOT WELL 19-2 UMA 213
UMA213	3384423	Magnesium		35,800	ug/L	9/17/2003	Regular Sample	DEPOT WELL 19-2 UMA 213
UMA213 UMA213	3384423 3384423	Manganese Nitrate+Nitrite as N	U	1 3.61	ug/L mg/L	9/17/2003 9/17/2003	Regular Sample Regular Sample	DEPOT WELL 19-2 UMA 213 DEPOT WELL 19-2 UMA 213
UMA213	3384423	Perchlorate		5.06	ug/L	9/17/2003	Regular Sample	DEPOT WELL 19-2 UMA 213 DEPOT WELL 19-2 UMA 213
UMA213	3384423	Phosphorus, total		0.0793	mg/L	9/17/2003	Regular Sample	DEPOT WELL 19-2 UMA 213
UMA213	3384423	Potassium		5,860	ug/L	9/17/2003	Regular Sample	DEPOT WELL 19-2 UMA 213
UMA213	3384423	Sodium	ļ!	87,200	ug/L	9/17/2003	Regular Sample	DEPOT WELL 19-2 UMA 213
UMA213 UMA214	3384423 3384424	Sulfate Ammonia (NH3+NH4) as N	U	<b>117</b> 0.1	mg/L mg/L	9/17/2003 9/17/2003	Regular Sample Regular Sample	DEPOT WELL 19-2 UMA 213 DEPOT WELL 38-3 UMA 214
UMA214	3384424	Bromide	U	0.1	mg/L	9/17/2003	Regular Sample	DEPOT WELL 38-3 UMA 214
UMA214	3384424	Calcium		64,600	ug/L	9/17/2003	Regular Sample	DEPOT WELL 38-3 UMA 214
UMA214	3384424	Chloride		14.6	mg/L	9/17/2003	Regular Sample	DEPOT WELL 38-3 UMA 214
UMA214	3384424	Fluoride		0.197	mg/L	9/17/2003	Regular Sample	DEPOT WELL 38-3 UMA 214
UMA214 UMA214	3384424 3384424	Iron Magnesium	U	10 21,200	ug/L ug/L	9/17/2003 9/17/2003	Regular Sample Regular Sample	DEPOT WELL 38-3 UMA 214 DEPOT WELL 38-3 UMA 214
UMA214	3384424	Magnesium	U	1	ug/L	9/17/2003	Regular Sample	DEPOT WELL 38-3 UMA 214 DEPOT WELL 38-3 UMA 214
UMA214	3384424	Nitrate+Nitrite as N		7.39	mg/L	9/17/2003	Regular Sample	DEPOT WELL 38-3 UMA 214
UMA214	3384424	Perchlorate	U	1	ug/L	9/17/2003	Regular Sample	DEPOT WELL 38-3 UMA 214
UMA214 UMA214	3384424 3384424	Phosphorus, total Potassium	<sup> </sup>	0.0658 10,900	mg/L ug/L	9/17/2003 9/17/2003	Regular Sample Regular Sample	DEPOT WELL 38-3 UMA 214 DEPOT WELL 38-3 UMA 214
UMA214 UMA214	3384424	Sodium	<sup> </sup>	27,500	ug/L ug/L	9/17/2003	Regular Sample	DEPOT WELL 38-3 UMA 214 DEPOT WELL 38-3 UMA 214
UMA214	3384424	Sulfate		34.9	mg/L	9/17/2003	Regular Sample	DEPOT WELL 38-3 UMA 214
UMA215	3394130	Ammonia (NH3+NH4) as N	U	0.1	mg/L	9/23/2003	Regular Sample	DEPOT WELL 38-4 (UMA 215)
UMA215	3394130	Bromide		0.354	mg/L	9/23/2003	Regular Sample	DEPOT WELL 38-4 (UMA 215)
UMA215 UMA215	3394130 3394130	Calcium Chloride	<sup> </sup>	76,100	ug/L	9/23/2003	Regular Sample	DEPOT WELL 38-4 (UMA 215)
UMA215 UMA215	3394130 3394130	Fluoride	<sup> </sup>	59.7 0.3	mg/L mg/L	9/23/2003 9/23/2003	Regular Sample Regular Sample	DEPOT WELL 38-4 (UMA 215) DEPOT WELL 38-4 (UMA 215)
UMA215	3394130	Iron	U	10	ug/L	9/23/2003	Regular Sample	DEPOT WELL 38-4 (UMA 215)
UMA215	3394130	Magnesium		24,200	ug/L	9/23/2003	Regular Sample	DEPOT WELL 38-4 (UMA 215)
UMA215	3394130	Manganese	U	1	ug/L	9/23/2003	Regular Sample	DEPOT WELL 38-4 (UMA 215)
UMA215 UMA215	3394130 3394130	Nitrate+Nitrite as N Perchlorate	<sup> </sup>	17.2 5.02	mg/L	9/23/2003 9/23/2003	Regular Sample Regular Sample	DEPOT WELL 38-4 (UMA 215) DEPOT WELL 38-4 (UMA 215)
UMA215	3394130	Perchlorate		5.02	ug/L ug/L	512512003	Duplicate	DEPOT WELL 38-4 (UMA 215) DEPOT WELL 38-4 (UMA 215)
UMA215	3394130	Phosphorus, total		0.046	mg/L	9/23/2003	Regular Sample	DEPOT WELL 38-4 (UMA 215)
UMA215	3394130	Potassium		10,800	ug/L	9/23/2003	Regular Sample	DEPOT WELL 38-4 (UMA 215)
UMA215	3394130	Sodium	ļ!	38,900	ug/L	9/23/2003	Regular Sample	DEPOT WELL 38-4 (UMA 215)
UMA215 UMA217	3394130 3394133	Sulfate Ammonia (NH3+NH4) as N	U	77.3	mg/L	9/23/2003	Regular Sample	DEPOT WELL 38-4 (UMA 215) DEPOT WELL 16-2 (UMA 217)
UMA217 UMA217	3394133 3394133	Ammonia (NH3+NH4) as N Bromide	U	0.1 0.2	mg/L mg/L	9/23/2003 9/23/2003	Regular Sample Regular Sample	DEPOT WELL 16-2 (UMA 217) DEPOT WELL 16-2 (UMA 217)
UMA217	3394133	Calcium		28,500	ug/L	9/23/2003	Regular Sample	DEPOT WELL 16-2 (UMA 217)
UMA217	3394133	Chloride		19.2	mg/L	9/23/2003	Regular Sample	DEPOT WELL 16-2 (UMA 217)
UMA217	3394133	Fluoride		0.435	mg/L	9/23/2003	Regular Sample	DEPOT WELL 16-2 (UMA 217)
UMA217	3394133	Iron	'	464	ug/L	9/23/2003	Regular Sample	DEPOT WELL 16-2 (UMA 217)
UMA217 UMA217	3394133 3394133	Magnesium Manganese	<sup> </sup>	29,800 16.2	ug/L ug/L	9/23/2003 9/23/2003	Regular Sample Regular Sample	DEPOT WELL 16-2 (UMA 217) DEPOT WELL 16-2 (UMA 217)
	0004100	manyancse				012012000		UIVIA 217)
UMA217	3394133	Nitrate+Nitrite as N		6.91	mg/L	9/23/2003	Regular Sample	DEPOT WELL 16-2 (UMA 217)

Appendix 1
Sample Results
2003 LUB GWMA Synoptic Sampling Event Report

-		2003 LUE	GWMA S	ynoptic	Sam	oling Event		
Well ID	EPA Sample ID	Analyte Name	Qualifier	Result	Unit	Date	Sample Type	Sample Description
UMA217	3394133	Phosphorus, total		0.0585		<b>Collected</b> 9/23/2003	Description Regular Sample	DEPOT WELL 16-2 (UMA 217)
UMA217	3394133	Potassium		4,610	mg/L ug/L	9/23/2003	Regular Sample	DEPOT WELL 16-2 (UMA 217)
UMA217	3394133	Sodium		41,800	ug/L	9/23/2003	Regular Sample	DEPOT WELL 16-2 (UMA 217)
UMA217	3394133	Sulfate		34.8	mg/L	9/23/2003	Regular Sample	DEPOT WELL 16-2 (UMA 217)
UMA218	3384427	Ammonia (NH3+NH4) as N	U	0.1	mg/L	9/18/2003	Regular Sample	DEPOT WELL MW-4 UMA 218
UMA218 UMA218	3384427 3384427	Bromide Calcium	U	0.2 26,500	mg/L ug/L	9/18/2003 9/18/2003	Regular Sample Regular Sample	DEPOT WELL MW-4 UMA 218 DEPOT WELL MW-4 UMA 218
UMA218	3384427	Chloride		17.9	mg/L	9/18/2003	Regular Sample	DEPOT WELL MW-4 UMA 218
UMA218	3384427	Fluoride		0.386	mg/L	9/18/2003	Regular Sample	DEPOT WELL MW-4 UMA 218
UMA218	3384427	Iron	U	10	ug/L	9/18/2003	Regular Sample	DEPOT WELL MW-4 UMA 218
UMA218	3384427	Magnesium		21,300	ug/L	9/18/2003	Regular Sample	DEPOT WELL MW-4 UMA 218 DEPOT WELL MW-4 UMA 218
UMA218 UMA218	3384427 3384427	Manganese Nitrate+Nitrite as N	U	7.4	ug/L mg/L	9/18/2003 9/18/2003	Regular Sample Regular Sample	DEPOT WELL MW-4 UMA 218 DEPOT WELL MW-4 UMA 218
UMA218	3384427	Perchlorate		2.82	ug/L	9/18/2003	Regular Sample	DEPOT WELL MW-4 UMA 218
UMA218	3384427	Phosphorus, total		0.0127	mg/L	9/18/2003	Regular Sample	DEPOT WELL MW-4 UMA 218
UMA218	3384427	Potassium		2,590	ug/L	9/18/2003	Regular Sample	DEPOT WELL MW-4 UMA 218
UMA218 UMA218	3384427 3384427	Sodium Sulfate		24,300 24.2	ug/L	9/18/2003 9/18/2003	Regular Sample	DEPOT WELL MW-4 UMA 218 DEPOT WELL MW-4 UMA 218
UMA218	3394127	Ammonia (NH3+NH4) as N	U	0.1	mg/L mg/L	9/23/2003	Regular Sample Regular Sample	DEPOT WELL 4- (UMA 224)
UMA224	3394127	Bromide	U	0.2	mg/L	9/23/2003	Regular Sample	DEPOT WELL 4- (UMA 224)
UMA224	3394127	Calcium		43,600	ug/L	9/23/2003	Regular Sample	DEPOT WELL 4- (UMA 224)
UMA224	3394127	Chloride		22.8	mg/L	9/23/2003	Regular Sample	DEPOT WELL 4- (UMA 224)
UMA224	3394127	Fluoride		0.344	mg/L	9/23/2003	Regular Sample	DEPOT WELL 4- (UMA 224)
UMA224 UMA224	3394127 3394127	Iron Magnesium	U	10 20,600	ug/L ug/L	9/23/2003 9/23/2003	Regular Sample Regular Sample	DEPOT WELL 4- (UMA 224) DEPOT WELL 4- (UMA 224)
UMA224 UMA224	3394127	Magnesium		15.5	ug/L ug/L	9/23/2003	Regular Sample	DEPOT WELL 4- (UMA 224) DEPOT WELL 4- (UMA 224)
UMA224	3394127	Nitrate+Nitrite as N		7.35	mg/L	9/23/2003	Regular Sample	DEPOT WELL 4- (UMA 224)
UMA224	3394127	Perchlorate		2.17	ug/L	9/23/2003	Regular Sample	DEPOT WELL 4- (UMA 224)
UMA224	3394127	Phosphorus, total		0.074	mg/L	9/23/2003	Regular Sample	DEPOT WELL 4- (UMA 224)
UMA224 UMA224	3394127 3394127	Potassium Sodium		3,960 26,800	ug/L ug/L	9/23/2003 9/23/2003	Regular Sample Regular Sample	DEPOT WELL 4- (UMA 224) DEPOT WELL 4- (UMA 224)
UMA224	3394127	Sulfate		25.5	mg/L	9/23/2003	Regular Sample	DEPOT WELL 4- (UMA 224) DEPOT WELL 4- (UMA 224)
UMA224 (duplicate)	3394128	Ammonia (NH3+NH4) as N	U	0.1	mg/L	9/23/2003	Regular Sample	DEPOT WELL 4- (UMA 224)
UMA224 (duplicate)	3394128	Bromide	U	0.2	mg/L	9/23/2003	Regular Sample	DEPOT WELL 4- (UMA 224)
UMA224 (duplicate)	3394128	Calcium		43,100	ug/L	9/23/2003	Regular Sample	DEPOT WELL 4- (UMA 224)
UMA224 (duplicate) UMA224 (duplicate)	3394128 3394128	Chloride Fluoride		24.2 0.373	mg/L mg/L	9/23/2003 9/23/2003	Regular Sample Regular Sample	DEPOT WELL 4- (UMA 224) DEPOT WELL 4- (UMA 224)
UMA224 (duplicate)	3394128	Iron	U	10	ug/L	9/23/2003	Regular Sample	DEPOT WELL 4- (UMA 224)
UMA224 (duplicate)	3394128	Magnesium	-	20,400	ug/L	9/23/2003	Regular Sample	DEPOT WELL 4- (UMA 224)
UMA224 (duplicate)	3394128	Manganese		14.1	ug/L	9/23/2003	Regular Sample	DEPOT WELL 4- (UMA 224)
UMA224 (duplicate)	3394128	Nitrate+Nitrite as N		7.31	mg/L	9/23/2003	Regular Sample	DEPOT WELL 4- (UMA 224)
UMA224 (duplicate)	3394128	Perchlorate		2.4	ug/L	9/23/2003	Regular Sample	DEPOT WELL 4- (UMA 224)
UMA224 (duplicate) UMA224 (duplicate)	3394128 3394128	Phosphorus, total Potassium		0.0724 3,930	mg/L ug/L	9/23/2003 9/23/2003	Regular Sample Regular Sample	DEPOT WELL 4- (UMA 224) DEPOT WELL 4- (UMA 224)
UMA224 (duplicate)	3394128	Sodium		26,600	ug/L	9/23/2003	Regular Sample	DEPOT WELL 4- (UMA 224)
UMA224 (duplicate)	3394128	Sulfate		28	mg/L	9/23/2003	Regular Sample	DEPOT WELL 4- (UMA 224)
UMA225	3394126	Ammonia (NH3+NH4) as N	U	0.1	mg/L	9/23/2003	Regular Sample	DEPOT WELL 4-18 (UMA225)
UMA225	3394126	Bromide	U	0.2	mg/L	9/23/2003	Regular Sample	DEPOT WELL 4-18 (UMA225)
UMA225 UMA225	3394126 3394126	Calcium Chloride		42,200 18.6	ug/L	9/23/2003 9/23/2003	Regular Sample Regular Sample	DEPOT WELL 4-18 (UMA225) DEPOT WELL 4-18 (UMA225)
UMA225	3394126	Fluoride		0.268	mg/L mg/L	9/23/2003	Regular Sample	DEPOT WELL 4-18 (UMA225)
UMA225	3394126	Iron	U	10	ug/L	9/23/2003	Regular Sample	DEPOT WELL 4-18 (UMA225)
UMA225	3394126	Magnesium		19,800	ug/L	9/23/2003	Regular Sample	DEPOT WELL 4-18 (UMA225)
UMA225	3394126	Manganese	U	1	ug/L	9/23/2003	Regular Sample	DEPOT WELL 4-18 (UMA225)
UMA225 UMA225	3394126 3394126	Nitrate+Nitrite as N Perchlorate	J	8.59 1.4	mg/L ug/L	9/23/2003 9/23/2003	Regular Sample Regular Sample	DEPOT WELL 4-18 (UMA225) DEPOT WELL 4-18 (UMA225)
UMA225	3394126	Phosphorus, total	J	0.0443	mg/L	9/23/2003	Regular Sample	DEPOT WELL 4-18 (UMA225)
UMA225	3394126	Potassium		4,490	ug/L	9/23/2003	Regular Sample	DEPOT WELL 4-18 (UMA225)
UMA225	3394126	Sodium		24,400	ug/L	9/23/2003	Regular Sample	DEPOT WELL 4-18 (UMA225)
UMA225	3394126	Sulfate		21.4	mg/L	9/23/2003	Regular Sample	DEPOT WELL 4-18 (UMA225)
UMA228	3394125	Ammonia (NH3+NH4) as N	U	0.1	mg/L	0/00/2022	Duplicate	DEPOT WELL 4-16 (UMA228)
UMA228 UMA228	3394125 3394125	Ammonia (NH3+NH4) as N Bromide	UU	0.1	mg/L mg/L	9/22/2003 9/22/2003	Regular Sample Regular Sample	DEPOT WELL 4-16 (UMA228) DEPOT WELL 4-16 (UMA228)
UMA228	3394125	Calcium	0	28,800	ug/L	9/22/2003	Regular Sample	DEPOT WELL 4-16 (UMA228)
UMA228	3394125	Chloride		19.9	mg/L	9/22/2003	Regular Sample	DEPOT WELL 4-16 (UMA228)
UMA228	3394125	Fluoride		0.347	mg/L	9/22/2003	Regular Sample	DEPOT WELL 4-16 (UMA228)
UMA228	3394125	Iron		12	ug/L	9/22/2003	Regular Sample	DEPOT WELL 4-16 (UMA228)
UMA228	3394125	Magnesium		24,900	ug/L	9/22/2003	Regular Sample	DEPOT WELL 4-16 (UMA228)
UMA228 UMA228	3394125 3394125	Manganese Nitrate+Nitrite as N	U	1 7.66	ug/L mg/L	9/22/2003 9/22/2003	Regular Sample Regular Sample	DEPOT WELL 4-16 (UMA228) DEPOT WELL 4-16 (UMA228)
UMA228	3394125	Perchlorate		2.56	ug/L	9/22/2003	Regular Sample	DEPOT WELL 4-16 (UMA228)
UMA228	3394125	Perchlorate	İ	2.68	ug/L		Duplicate	DEPOT WELL 4-16 (UMA228)
UMA228	3394125	Phosphorus, total	U	0.01	mg/L		Duplicate	DEPOT WELL 4-16 (UMA228)
UMA228	3394125	Phosphorus, total	U	0.01	mg/L	9/22/2003	Regular Sample	DEPOT WELL 4-16 (UMA228)
UMA228 UMA228	3394125 3394125	Potassium Sodium		2,680 19,600	ug/L	9/22/2003 9/22/2003	Regular Sample	DEPOT WELL 4-16 (UMA228) DEPOT WELL 4-16 (UMA228)
UMA228 UMA228	3394125	Sodium		27.5	ug/L mg/L	9/22/2003	Regular Sample Regular Sample	DEPOT WELL 4-16 (UMA228) DEPOT WELL 4-16 (UMA228)
UMA276	3394132	Ammonia (NH3+NH4) as N	U	0.1	mg/L	9/23/2003	Regular Sample	DEPOT WELL 57-3 (UMA 276)
UMA276	3394132	Bromide	Ŭ	0.2	mg/L	9/23/2003	Regular Sample	DEPOT WELL 57-3 (UMA 276)
UMA276	3394132	Calcium		51,000	ug/L	9/23/2003	Regular Sample	DEPOT WELL 57-3 (UMA 276)
UMA276	3394132	Chloride		20.4	mg/L	9/23/2003	Regular Sample	DEPOT WELL 57-3 (UMA 276)
UMA276	3394132	Fluoride		0.372	mg/L	9/23/2003	Regular Sample	DEPOT WELL 57-3 (UMA 276)
UMA276 UMA276	3394132 3394132	Iron Magnesium	U	10 18,400	ug/L ug/L	9/23/2003 9/23/2003	Regular Sample Regular Sample	DEPOT WELL 57-3 (UMA 276) DEPOT WELL 57-3 (UMA 276)
UMA276	3394132	Magnesium	U	10,400	ug/L	9/23/2003	Regular Sample	DEPOT WELL 57-3 (UMA 276)
UMA276	3394132	Nitrate+Nitrite as N		6.02	mg/L	9/23/2003	Regular Sample	DEPOT WELL 57-3 (UMA 276)
UMA276	3394132	Perchlorate	J	1.34	ug/L	9/23/2003	Regular Sample	DEPOT WELL 57-3 (UMA 276)
UMA276	3394132	Phosphorus, total		0.0295	mg/L	9/23/2003	Regular Sample	DEPOT WELL 57-3 (UMA 276)
UMA276	3394132	Potassium		8,740	ug/L	9/23/2003	Regular Sample	DEPOT WELL 57-3 (UMA 276)
UMA276 UMA276	3394132 3394132	Sodium		32,000	ug/L	9/23/2003	Regular Sample	DEPOT WELL 57-3 (UMA 276) DEPOT WELL 57-3 (UMA 276)
UIVIAZ/0	3394132	Sulfate		36.5	mg/L	9/23/2003	Regular Sample	DEFUT WELL 37-3 (UIVIA 270)

Appendix 1	
Sample Results	
2003 LUB GWMA Synoptic Sampling Event Report	

UMA283         3384419         Mangarese         U         1         right         916.2003         Regular Sample         HERMISTON FOODS MM: UMA2           UMA283         3384419         Perchibera         7.29         upd         Perchibera         Perchibera           UMA283         3384419         Perchibera         7.29         upd         Perchibera         Perchibera           UMA283         3384419         Percesion         4.510         upd         Percesion         Percesion           UMA283         3384419         Percesion         4.510         upd         Percesion         Percesion         Percesion         Percesion         Percesion         Percesion         Percesion         Percesion         Percesion         Percesion         Percesion         Percesion         Percesion         Percesion         Percesion         Percesion         Percesion         Percesion         Percesion         Percesion         Percesion         Percesion         Percesion         Percesion         Percesion         Percesion         Percesion         Percesion         Percesion         Percesion         Percesion         Percesion         Percesion         Percesion         Percesion         Percesion         Percesion         Percesion         Percesion         Percesion </th <th></th> <th></th> <th>2003 LUE</th> <th>B GWMA S</th> <th>ynoptic</th> <th>Sam</th> <th>pling Event</th> <th>Report</th> <th></th>			2003 LUE	B GWMA S	ynoptic	Sam	pling Event	Report	
Libox         State         America (Sch Mel) at 10         0         0         000000         1000000         1000000         1000000         1000000         1000000         1000000         1000000         1000000         1000000         1000000         1000000         1000000         1000000         1000000         1000000         1000000         1000000         1000000         1000000         1000000         1000000         1000000         1000000         1000000         1000000         1000000         1000000         1000000         1000000         1000000         1000000         1000000         1000000         1000000         1000000         1000000         1000000         1000000         1000000         1000000         1000000         1000000         1000000         1000000         1000000         1000000         10000000         10000000         10000000         1000000000000000000000000000000000000	Well ID	EPA Sample ID	Analyte Name	Qualifier	Posult	Unit	Date	Sample Type	Sample Description
Bubbas         Easter         Easter         Easter         Easter         Easter         Easter         Easter         Easter         Easter         Easter         Easter         Easter         Easter         Easter         Easter         Easter         Easter         Easter         Easter         Easter         Easter         Easter         Easter         Easter         Easter         Easter         Easter         Easter         Easter         Easter         Easter         Easter         Easter         Easter         Easter         Easter         Easter         Easter         Easter         Easter         Easter         Easter         Easter         Easter         Easter         Easter         Easter         Easter         Easter         Easter         Easter         Easter         Easter         Easter         Easter         Easter         Easter         Easter         Easter         Easter         Easter         Easter         Easter         Easter         Easter         Easter         Easter         Easter         Easter         Easter         Easter         Easter         Easter         Easter         Easter         Easter         Easter         Easter         Easter         Easter         Easter         Easter         Easter         Easter<		-	-						
EMD/S2         338419         Gelain         B1.00         U.S.         Founds         Tuber S2         Founds         Tuber S2         Founds         Tuber S2         Founds         Tuber S2         Founds         Tuber S2         Founds         Founds         Founds         Founds         Founds         Founds         Founds         Founds         Founds         Founds         Founds         Founds         Founds         Founds         Founds         Founds         Founds         Founds         Founds         Founds         Founds         Founds         Founds         Founds         Founds         Founds         Founds         Founds         Founds         Founds         Founds         Founds         Founds         Founds         Founds         Founds         Founds         Founds         Founds         Founds         Founds         Founds         Founds         Founds         Founds         Founds         Founds         Founds         Founds         Founds         Founds         Founds         Founds         Founds         Founds         Founds         Founds         Founds         Founds         Founds         Founds         Founds         Founds         Founds         Founds         Founds         Founds         Founds         Founds				U					
UNAD32         338-419         Chelorize         117         mpl         approx strate         telepide         telepide           UNAD35         338-410         Nasa         0.7         0.4         Fibbo Participante         telepide									
UNISS         3304110         Flugsbar         6.07         mail         bit Source         Flugsbar         Flugsbar           UNISS         3304110         Marganeses         U         1         0.0         0.00000         Flugsbar         Flugsbar         Flugsbar         Flugsbar         Flugsbar         Flugsbar         Flugsbar         Flugsbar         Flugsbar         Flugsbar         Flugsbar         Flugsbar         Flugsbar         Flugsbar         Flugsbar         Flugsbar         Flugsbar         Flugsbar         Flugsbar         Flugsbar         Flugsbar         Flugsbar         Flugsbar         Flugsbar         Flugsbar         Flugsbar         Flugsbar         Flugsbar         Flugsbar         Flugsbar         Flugsbar         Flugsbar         Flugsbar         Flugsbar         Flugsbar         Flugsbar         Flugsbar         Flugsbar         Flugsbar         Flugsbar         Flugsbar         Flugsbar         Flugsbar         Flugsbar         Flugsbar         Flugsbar         Flugsbar         Flugsbar         Flugsbar         Flugsbar         Flugsbar         Flugsbar         Flugsbar         Flugsbar         Flugsbar         Flugsbar         Flugsbar         Flugsbar         Flugsbar         Flugsbar         Flugsbar         Flugsbar         Flugsbar         Flugsbar									
IDUD30         338419         ten         T7         col.         approx         structure         HERRING FOODS NUM           UD030         338419         Weiner Structure         No.         Structure         HERRING FOODS NUM         No.           UD030         338419         Weiner Structure         T         Structure         HERRING FOODS NUM         No.           UD030         338419         Weiner Structure         T         Structure         HERRING FOODS NUM         No.           UD0300         338419         Weiner Structure         T         Structure         HERRING FOODS NUM         No.           UD0301         338419         Persinger Structure         HERRING FOODS NUM         No.         Structure         HERRING FOODS NUM         No.           UD0301         338411         Persinger Structure         HERRING FOODS NUM         No.         No.         No.         No.         No.         No.         No.         No.         No.         No.         No.         No.         No.         No.         No.         No.         No.         No.         No.         No.         No.         No.         No.         No.         No.         No.         No.         No.         No.         No.         No.									
UB0325         S38419         Magnetian         B4.86         U.S.         Robust Status         Personal Status           U0038         S38419         Magnetian         U         U         U         U         U         U         U         U         U         U         U         U         U         U         U         U         U         U         U         U         U         U         U         U         U         U         U         U         U         U         U         U         U         U         U         U         U         U         U         U         U         U         U         U         U         U         U         U         U         U         U         U         U         U         U         U         U         U         U         U         U         U         U         U         U         U         U         U         U         U         U         U         U         U         U         U         U         U         U         U         U         U         U         U         U         U         U         U         U         U         U         U <t< td=""><td></td><td></td><td></td><td></td><td></td><td></td><td></td><td></td><td></td></t<>									
MOSS         338419         Manageres         U         1         ucl.         61/2003         Regular Same         HERRITOR FOODS UN: 1045           MASS         338410         Theraberes at U         178         ucl.         Duptors         HERRITOR FOODS UN: 1045           MASS         338410         Theraberes fuel         178         ucl.         Duptors         HERRITOR FOODS UN: 1045           MASS         338410         Theraberes fuel         100         101         Duptors         HERRITOR FOODS UN: 1045           MASS         338410         Safation         48.80         101         HERRITOR         HERRITOR FOODS UN: 1045           MASS         338410         Safation         48.80         101         HERRITOR FOODS UN: 1045           MASS         338410         Safation         102         put         HERRITOR FOODS UN: 1045           MASS         338410         Regular Safation         HERRITOR FOODS UN: 1045         HERRITOR FOODS UN: 1045           MASS         338410         Regular Safation         HERRITOR FOODS UN: 1045         HERRITOR FOODS UN: 1045           MASS         38441         HERRITOR FOODS UN: 1045         HERRITOR FOODS UN: 1045         HERRITOR FOODS UN: 1045           MASS         38441         HERRITOR									HERMISTON FOODS MW-1 UMA 263
UD2623         384419         Percelence         779         opt.         879200         Registra Surget         IEEEETON FOCOSE Nov 1.00.4           UD2633         3344419         Prospinosistrat         4.510         opt.         1072003         Statuto         IEEEETON FOCOSE Nov 1.00.4           UD2633         3344419         Prospinosistrat         4.510         opt.         1072003         Statuto         IEEEETON FOCOSE Nov 1.00.4           UD2634         3344419         Prospinosistrat         4.510         opt.         1072003         Statuto         IEEEETON FOCOSE Nov 1.00.4           UD2634         334441         Statuto         Statuto         10.1         1072003         Statuto         IEEEETON FOCOSE Nov 1.00.4           UD2644         334441         Statuto         Distatuto         10.1         10.1         1072003         Statuto         IEEEETON FOCOSE Nov 1.00.5           UD2644         334441         Macrone         13.4         0.102003         Statuto         IEEEETON FOCOSE Nov 1.00.5           UD2644         334441         Macrone         13.5         0.00203         Statuto         IEEEETON FOCOSE Nov 1.00.5           UD2644         334441         Macrone         10.3         Nov.1         Nov.1         Nov.1				U					HERMISTON FOODS MW-1 UMA 263
UHA23         S38411         Perceincra, Mull         Data         Ductacia         Education         Education         Education         Education         Education         Education         Education         Education         Education         Education         Education         Education         Education         Education         Education         Education         Education         Education         Education         Education         Education         Education         Education         Education         Education         Education         Education         Education         Education         Education         Education         Education         Education         Education         Education         Education         Education         Education         Education         Education         Education         Education         Education         Education         Education         Education         Education         Education         Education         Education         Education         Education         Education         Education         Education         Education         Education         Education         Education         Education         Education         Education         Education         Education         Education         Education         Education         Education         Education         Education         Educ									HERMISTON FOODS MW-1 UMA 263
UN0233         338419         Photosium         4.010         Clinical Surger         Regular Surger         Regular Surger         REGNET FOCKS MV1. UN0.2           UN0233         338419         Surger         REGNET FOCKS MV1. UN0.2         NV1. UN0.2           UN0233         338419         Surger         REGNET FOCKS MV1. UN0.2           UN0234         338411         Ammon Nichhard ar V         U         Torpet         NV1. UN0.2           UN0244         2384421         Ammon Nichhard ar V         U         Torpet         NV1. UN0.2           UN0244         2384421         Dioxide         1.1         NV1. UN0.2         Nv1. UN0.2           UN0244         2384421         Dioxide         6.11         Nv1. UN0.2         Nv1. UN0.2           UN0244         2384421         Dioxide         6.11         Nv1. UN0.2         Nv1. UN0.2           UN0244         2384421         Margares         U         1         Nv1. UN0.2         Nv1. UN0.2           UN0244         2384421         Margares         U         1         Nv1. UN0.2         Nv1. UN0.2           UN0245         2384421         Protocon         6.2892         Nv1. UN0.2         Nv1. UN0.2           UN0244         2384421         Protocon							9/16/2003		HERMISTON FOODS MW-1 UMA 263
UNA263         3384419         Porazión         4.510         gric         Tribuso         Regular Sergio         IPENRETOR/COCOS MP1 U00.2           UNA264         3384421         Ammon MAS1M44 (a) N         U         0.1         mp2.         Tribuso         Fragular Sergio         IPENRETOR/COCOS MP1 U00.2           UNA264         3384421         Ammon MAS1M44 (a) N         U         0.1         Tribuso         Fragular Sergio         IPENRETOR/COCOS MP1 U00.2           UNA264         3384421         Bernard         Tribuso         Tribuso         Fragular Sergio         IPENRETOR/COCOS MP1 U00.2           UNA264         3384421         Fragular Sergio         IPENRETOR/COCOS MP1 U00.2         Mp2.         Tribuso         IPENRETOR/COCOS MP1 U00.2         Mp2.           UNA264         3384421         Fragunaria         2.1         Pp2.         Tribuso         IPENRETOR/COCOS MP1 U00.2         Mp2.         IPENRETOR/COCOS MP1 U00.2         Mp2.         IPENRETOR/COCOS MP1 U00.2         Mp2.         IPENRETOR/COCOS MP1 U00.2         Mp2.         IPENRETOR/COCOS MP1 U00.2         Mp2.         IPENRETOR/COCOS MP1 U00.2         Mp2.         IPENRETOR/COCOS MP1 U00.2         Mp2.         IPENRETOR/COCOS MP1 U00.2         Mp2.         IPENRETOR/COCOS MP1 U00.2         Mp2.         IPENRETOR/COCOS MP1 U00.2         Mp2.							0/10/0000		
Biological         Statu of the Social methods of the Social Social Social Social Social Social Social Social Social Social Social Social Social Social Social Social Social Social Social Social Social Social Social Social Social Social Social Social Social Social Social Social Social Social Social Social Social Social Social Social Social Social Social Social Social Social Social Social Social Social Social Social Social Social Social Social Social Social Social Social Social Social Social Social Social Social Social Social Social Social Social Social Social Social Social Social Social Social Social Social Social Social Social Social Social Social Social Social Social Social Social Social Social Social Social Social Social Social Social Social Social Social Social Social Social Social Social Social Social Social Social Social Social Social Social Social Social Social Social Social Social Social Social Social Social Social Social Social Social Social Social Social Social Social Social Social Social Social Social Social Social Social Social Social Social Social Social Social Social Social Social Social Social Social Social Social Social Social Social Social Social Social Social Social Social Social Social Social Social Social Social Social Social Social Social Social Social Social Social Social Social Social Social Social Social Social Social Social Social Social Social Social Social Social Social Social Social Social Social Social Social Social Social Social Social Social Social Social Social Social Social Social Social Social Social Social Social Social Social Social Social Social Social Social Social Social Social Social Social Social Social Social Social Social Social Social Social Social Social Social Social Social Social Social Social Social Social Social Social Social Social Social Social Social Social Social Social Social Social Social Social Social Social Social Social Social Social Social Social Social Social Social Social Social Social Social Social Social Social Social									
UAR263         3994419         Sufface         REA         PROJ.         PERED003         Rogue Surges         Inclusion PPCODE         NUL MAX           UAR264         3994421         Calcium         1         200         Total         PERED003         Surges         Inclusion PPCODE         NUL MAX           UAR264         3994421         Calcium         1         200         Nul MAX         Inclusion PPCODE         Nul MAX           UAR264         3994421         Data         PERED03         Nul MAX         Nul MAX         Inclusion PPCODE         Nul MAX           UAR264         3394421         Magnetism         6.550         QL         TPEOD3         Rogue Surges         Inclusion PPCODE         Nul MAX           UAR264         3394421         Magnetism         0.450         QL         TPEOD3         Rogue Surges         Inclusion PPCOD3         Nul MAX         UAR264         Surges         Inclusion PPCOD3         Nul MAX         UAR264         Surges         Inclusion PPCOD3         Nul MAX         UAR264         Surges         Inclusion PPCOD3         Nul MAX         UAR264         Surges         Inclusion PPCOD3         Nul MAX         UAR264         Surges         Inclusion PPCOD3         Nul MAX         UAR264         Surges <td< td=""><td></td><td></td><td></td><td></td><td></td><td></td><td></td><td></td><td></td></td<>									
UBADA1         SH4421         Ammonia Pillsheidig at N         U         0.1         mp1         Pillström Frodos Millsheidig         HEBBISTON FOODS MIL-2 UBA           UBADA1         SH4421         Emmins         U         0.2         mp1         0.1         0.1         0.1         0.1         0.1         0.1         0.1         0.1         0.1         0.1         0.1         0.1         0.1         0.1         0.1         0.1         0.1         0.1         0.1         0.1         0.1         0.1         0.1         0.1         0.1         0.1         0.1         0.1         0.1         0.1         0.1         0.1         0.1         0.1         0.1         0.1         0.1         0.1         0.1         0.1         0.1         0.1         0.1         0.1         0.1         0.1         0.1         0.1         0.1         0.1         0.1         0.1         0.1         0.1         0.1         0.1         0.1         0.1         0.1         0.1         0.1         0.1         0.1         0.1         0.1         0.1         0.1         0.1         0.1         0.1         0.1         0.1         0.1         0.1         0.1         0.1         0.1         0.1									HERMISTON FOODS MW-1 UMA 263
UNAD44         State         Bennie         U         0.2         mpl,         Briguer Samp         HERNSTON FOODS MV2 UAAA           UNAD44         State         Catatume         119,200         04,10033         Reguer Samp         HERNSTON FOODS MV2 UAAA           UNAD44         State         Phortein         6,474         rpg,         Britosia         HERNSTON FOODS MV2 UAAA           UNAD44         State         Phortein         2.3         04,12         Britosia         HERNSTON FOODS MV2 UAAA           UNAD44         State         Magnetalm         8.60         04,1         Britosia         HERNSTON FOODS MV2 UAAA           UNAD44         State         Phortenins         0         729         rpg,         Britosia         HERNSTON FOODS MV2 UAAA           UNAD44         State         Phortenins         0.4         0.1         Direction         HERNSTON FOODS MV2 UAAA           UNAD44         State         Phortenins         0.4         0.4         Direction         HERNSTON FOODS MV2 UAAA           UNAD44         State         Phortenins         0.4         0.4         Direction         HERNSTON FOODS MV2 UAAA           UNAD44         State         Phortenins         0.4         0.4         Direction         <				U					
UNA264         3384421         Catciam         112, 201, 21, 21, 21, 21, 21, 21, 21, 21, 21, 2									HERMISTON FOODS MW-2 UMA 264
URA264         3984-21         Planoté         0.47.4         rgt, b         Sergior Single         HEBRISTON FOODS MUZ UIAA 2           URA264         3984-21         Marcena         0.4         0.4         0.912033         Regular Single         HEBRISTON FOODS MUZ UIAA 2           URA264         3984-21         Marcena         0         0.4         0.912033         Regular Single         HEBRISTON FOODS MUZ UIAA 2           URA264         3984-21         Marcena         2.4         0.4         0.912033         Regular Single         HEBRISTON FOODS MUZ UIAA 2           URA264         3984-21         Marcena         2.44         0.4         0.912033         Regular Single         HEBRISTON FOODS MUZ UIAA 2           URA264         3384-21         Perchoras         2.44         0.914         0.9140033         Regular Single         HEBRISTON FOODS MUZ UIAA 2           URA264         3384-21         Perchoras         0.9140033         Regular Single         HEBRISTON FOODS MUZ UIAA 2           URA264         3384-22         Armonal Distriction N         0.0         0.1         r0.1         POLOS         Regular Single         HEBRISTON FOODS MUZ UIAA 24           URA264         3384-22         Armonal Distriction N         0.0         0.1         r0.1						ug/L			HERMISTON FOODS MW-2 UMA 264
UBA264         3384421         Ion         P23         Up, P162033         Regular Sample         HEBRISTON FOODS MV2 UBA2           UBA264         3384421         Nirran Kirins as N         V         77         rp1, B162033         Regular Sample         HEBRISTON FOODS MV2 UBA2           UBA264         3384421         Nirran Kirins as N         V         77         rp1, B162033         Regular Sample         HEBRISTON FOODS MV2 UBA2           UBA264         3384421         Prechorente         2.4         GU         V120033         Regular Sample         HEBRISTON FOODS MV2 UBA2           UBA264         3384421         South         0.500         V120033         Regular Sample         HEBRISTON FOODS MV2 UBA2           UBA264         3384421         South         0.500         V120033         Regular Sample         HEBRISTON FOODS MV2 UBA2           UBA264         3384421         South         0.0         0.1         P120033         Regular Sample         HEBRISTON FOODS MV2 UBA2           UBA264         3384422         Ammon (V15)-V140 at N         0.0         0.1         P120033         Regular Sample         HEBRISTON FOODS MV2 UBA2           UBA264         3384422         Ammon (V15)-V140 at N         0.0         1         V120033         Regular Sample									HERMISTON FOODS MW-2 UMA 264
UMA284         3884421         Magnesum         8,90         (j), 1         912000         Regular Sample         HERMSTON FOODS MM-2 UMA3           UMA284         3884421         Merchines at N         1         (j), 4         912003         Regular Sample         HERMSTON FOODS MM-2 UMA3           UMA284         3884421         Proshlorate         0         0.0004         Regular Sample         HERMSTON FOODS MM-2 UMA3           UMA284         3884421         Proshlorate         0.0002         9162003         Regular Sample         HERMSTON FOODS MM-2 UMA3           UMA284         3884421         Potessium         3.96         (j), 1         9162003         Regular Sample         HERMSTON FOODS MM-2 UMA3           UMA284         3884422         Ammona (MF3-HM4) at N         0         1         n/g)         Potession         Nogular Sample         HERMSTON FOODS MM-2 UMA3           UMA284         3884422         Ammona (MF3-HM4) at N         0         1         n/g)         Potession         Nogular Sample         HERMSTON FOODS MM-2 UMA34           UMA284         3884422         Ammona (MF3-HM4) at N         0         1         n/g)         Nogular Sample         HERMSTON FOODS MM-2 UMA34           UMA384         3884422         Ammona (MF3-HM4) at N         0 </td <td></td> <td></td> <td></td> <td></td> <td></td> <td></td> <td></td> <td></td> <td></td>									
UHAD34         3884421         Nameshees         U         1         op1.         6412000         Regular Sample         HERMSTNN FOODS MV2 UMA3           UHAD34         3884421         Perebates         2.82         0.91         64120000         Regular Sample         HERMSTNN FOODS MV2 UMA3           UHAD34         3884421         Perebates         2.82         0.91         64120000         Regular Sample         HERMSTNN FOODS MV2 UMA3           UHAD34         3884421         Sodium         8.960         0.91         9412000         Regular Sample         HERMSTNN FOODS MV2 UMA3           UHAD34         3884421         Sodium         8.960         0.91         9412000         Regular Sample         HERMSTNN FOODS MV2 UMA3           UHAD34         3884422         Ammonia High 18 H         U         0.1         rdp1         9412000         Regular Sample         HERMSTNN FOODS MV3 UMA3 44           UHAD34         3884422         Ammonia High 18 H         U         0.1         rdp1         9412000         Regular Sample         HERMSTNN FOODS MV3 UMA3 44           UHAD34         3884422         Bornia         1.4         0.0         1.4         94120000         Regular Sample         HERMSTNN FOODS MV3 UMA3 44           UHAD34         3884422 <td></td> <td></td> <td></td> <td></td> <td></td> <td></td> <td></td> <td></td> <td></td>									
UMA264         3384421         Nitrate-Nitrite as N         7.7         mg/L         0162003         Regular Sample         HERMSTON FOODS MV2 UMA2           UMA264         3384421         Procession         6.40         014,0         160003         Regular Sample         HERMSTON FOODS MV2 UMA2           UMA264         3384421         Procession         6.40         014,0         160003         Regular Sample         HERMSTON FOODS MV2 UMA2           UMA264         3384421         Suitate         9.80         mg/L         9162003         Regular Sample         HERMSTON FOODS MV2 UMA2           UMA264         3384422         Ammonia MiS1-N441 pk1         0.1         mg/L         9162003         Regular Sample         HERMSTON FOODS MV2 UMA2           UMA264         3384422         Ammonia MiS1-N441 pk1         0.0         0.7         mg/L         9162003         Regular Sample         HERMSTON FOODS MV2 UMA24           UMA264         3384422         Choirois         9.0         0.0         mg/L         9162003         Regular Sample         HERMSTON FOODS MV2 UMA24           UMA264         3384422         Choirois         9.0         0.0         1.0         1.0         9162003         Regular Sample         HERMSTON FOODS MV2 UMA24           UMA264									
UHA284         388421         Percherate         2.4.4         op/L         9162000         Regular Sample         HethilSTON FOODS MM 2 MA2           UMA284         388421         Perceptores, but         0.6002         1062000         Regular Sample         HERMISTON FOODS MM 2 MA2           UMA284         3884421         Sociam         8.600         0.00         Regular Sample         HERMISTON FOODS MM 2 MA2           UMA284         3884421         Sociam         8.86         0.00         Regular Sample         HERMISTON FOODS MM 2 MA2           UMA284         388422         Annona (ME3ANR4) a N         0         1         modular Sample         HERMISTON FOODS MM 2 UMA 24           UMA284         388422         Annona (ME3ANR4) a N         0         1         modular Sample         HERMISTON FOODS MM 2 UMA 24           UMA284         388422         Charine         0.20         19162000         Regular Sample         HERMISTON FOODS MW 2 UMA 24           UMA284         388422         Charine         0.50         modular Sample         HERMISTON FOODS MW 2 UMA 24           UMA284         388422         Marganese         0         1         modular Sample         HERMISTON FOODS MW 2 UMA 24           UMA284         3884422         Marganesen         0 <td></td> <td></td> <td></td> <td>0</td> <td></td> <td></td> <td></td> <td></td> <td></td>				0					
UHA284         3884421         Phosphona, total         0.0302         mp1, bit 20000         Regular Sample         HERMSTNN FOODS MM-2 UMA 2           UHA284         3884421         Sonina         9.30         UMA284         Sonina         9.30         UMA284         Sonina         9.30         UMA284         Sonina         9.30         UMA284         Sonina         9.30         UMA284         Sonina         9.30         UMA284         Sonina         9.30         UMA284         Sonina         9.30         UMA284         Sonina         0.01         1.01         1.01         Sonina         UMA284         Sonina         0.01         1.01         1.01         Sonina         UMA284         Sonina         0.01         1.01         UMA284         Sonina         0.01         1.01         1.01         Sonina         1.01         Sonina         1.01         1.01         Sonina         1.01         1.01         Sonina         1.01         1.01         Sonina         1.01         1.01         Sonina         1.01         1.01         Sonina         1.01         Sonina         Nonina         1.01         1.01         1.01         1.01         1.01         1.01         1.01         1.01         1.01         1.01         1.01         1									HERMISTON FOODS MW-2 UMA 264 HERMISTON FOODS MW-2 UMA 264
UMAC84         336421         Potasium         3,860         up/         016:003         Regular Sample         HERMISTON FOODS M/V2 UMA 2           UMAC84         3364421         Amoria (N1434)         N         U         0.1         N16:003         Regular Sample         HERMISTON FOODS M/V2 UMA 24           UMAC84         3364422         Amoria (N1434)         N         U         0.1         N16:003         Regular Sample         HERMISTON FOODS M/V2 UMA 24           UMAC84         3364422         Calcium         18.200         Regular Sample         HERMISTON FOODS M/V2 UMA 24           UMAC84         3364422         Calcium         18.200         Regular Sample         HERMISTON FOODS M/V2 UMA 24           UMAC84         3364422         Fon         2.4         moj         P16:2003         Regular Sample         HERMISTON FOODS M/V2 UMA 26           UMAC84         3384422         Magnesium         9.00         q2,         P16:2003         Regular Sample         HERMISTON FOODS M/V2 UMA 26           UMAC84         3384422         Magnesium         4.000         q3,         P16:2003         Regular Sample         HERMISTON FOODS M/V2 UMA 26           UMAC84         3384422         Potasium         4.000         q3,         P16:2003         Regular Sampl				İ					HERMISTON FOODS MW-2 UMA 264
UMACB4         3384421         Suitate         916         916         P016         Duplicate         HEMMSTON FOODS MV2 UMA 24           UMACB4         3384422         Armona (NF3-NH4) as N         U         0.1         mg1         P16/2003         Regular Sample         HEMMSTON FOODS MV2 UMA 24           UMACB4         3384422         Braine         U         916         Regular Sample         HEMMSTON FOODS MV2 UMA 24           UMACB4         3384422         Fluorise         0.40         P16/2003         Regular Sample         HEMMSTON FOODS MV2 UMA 24           UMACB4         3384422         Fluorise         0.40         P16/2003         Regular Sample         HEMMSTON FOODS MV2 UMA 24           UMACB4         3384422         Fluorise         0.40         P16/2003         Regular Sample         HEMMSTON FOODS MV2 UMA 24           UMACB4         3384422         Proteine         2.72         Up16         P16/2003         Regular Sample         HEMMSTON FOODS MV2 UMA 24           UMACB4         3384422         Proteine         2.72         Up16         P16/2003         Regular Sample         HEMMSTON FOODS MV2 UMA 24           UMACB4         3384422         Proteine         2.74         Up16         P16/2003         Regular Sample         HEMMSTON FOODS	UMA264	3384421	Potassium		3,960	ug/L	9/16/2003	Regular Sample	HERMISTON FOODS MW-2 UMA 264
UMA264         3384462         Ammoin (NHS-NH-1) a) N         U         0.1         mpl         PUDIcted         HERMISTON FOODS M/V JUAA 264           UMA264         3384462         Brande         U         0.2         mpl         P162003         Regular Sample         HERMISTON FOODS M/V JUAA 264           UMA264         3384462         Brande         U         0.2         mpl         P162003         Regular Sample         HERMISTON FOODS M/V JUAA 264           UMA264         3384622         Fluoride         0.454         mpl         P162003         Regular Sample         HERMISTON FOODS M/V JUAA 264           UMA264         3384622         Huoride         0.454         mpl         P162003         Regular Sample         HERMISTON FOODS M/V JUAA 264           UMA264         3384622         Horide         2.7         upl         P162003         Regular Sample         HERMISTON FOODS M/V JUAA 264           UMA264         3384622         Porchiorate         2.72         upl         P162003         Regular Sample         HERMISTON FOODS M/V JUAA 264           UMA264         3384622         Porchiorate         2.72         upl         P162003         Regular Sample         HERMISTON FOODS M/V JUAA 264           UMA264         3384622         Porchiorate									HERMISTON FOODS MW-2 UMA 264
UHA/284         3584422         Promide         U         0.1         mp1         9162003         Regular Sample         HERMISTON FCODS MV-2 UMA 264           UMA/284         3384422         Caclium         112,30         0,11         91762033         Regular Sample         HERMISTON FCODS MV-2 UMA 264           UMA/284         3384422         Function         12,42         91762033         Regular Sample         HERMISTON FCODS MV-2 UMA 264           UMA/284         3384422         Function         22,4         191762003         Regular Sample         HERMISTON FCODS MV-2 UMA 264           UMA/284         3384422         Morganese N         U         1,6         91762003         Regular Sample         HERMISTON FCODS MV-2 UMA 264           UMA/284         3384422         Morganese N         U         1,6         91762003         Regular Sample         HERMISTON FCODS MV-2 UMA 264           UMA/284         3384422         Prosestum         4,060         91,6         9162003         Regular Sample         HERMISTON FCODS MV-2 UMA 264           UMA/284         3384422         Prosestum         4,060         91,6         9162003         Regular Sample         HERMISTON FCODS MV-2 UMA 264           UMA/286         3384420         Deaclinin         4,060         91620							9/16/2003		HERMISTON FOODS MW-2 UMA 264
UMA284         388422         Bromde         U         0.2         mp2.         9152003         Regular Sample         HERMISTON FCODS MV-2 UMA 284           UMA284         3384422         Chloride         30.0         np4.         9162003         Regular Sample         HERMISTON FCODS MV-2 UMA 284           UMA284         3384422         Fluore         0.2         9162003         Regular Sample         HERMISTON FCODS MV-2 UMA 284           UMA284         3384422         Magnesium         9.000         up1.         91162003         Regular Sample         HERMISTON FCODS MV-2 UMA 284           UMA284         3384422         Magnesium         9.000         up1.         91162003         Regular Sample         HERMISTON FCODS MV-2 UMA 284           UMA284         3384422         Magnesium         7.36         np1.         91162003         Regular Sample         HERMISTON FCODS MV-2 UMA 284           UMA284         3384422         Sodium         8.400         up1.         91162003         Regular Sample         HERMISTON FCODS MV-2 UMA 284           UMA284         3384422         Sodium         8.400         up1.         91162003         Regular Sample         HERMISTON FCODS MV-2 UMA 284           UMA285         3384420         Ammoin (H2+H3H4) an         U							0/46/0000		HERMISTON FOODS MW-2 UMA 264 DUP
UMA284         3384422         Calcium         19,200         µPL         9162003         Regular Sample         HERMISTON FCODS MV2 UAA 284           UMA284         3384422         Fluoride         0.44         ngl.u         9162003         Regular Sample         HERMISTON FCODS MV2 UAA 284           UMA284         3384422         Huoride         0.22         0.04         9162003         Regular Sample         HERMISTON FCODS MV2 UAA 284           UMA284         3384422         Monaganee         U         1.01         9162003         Regular Sample         HERMISTON FCODS MV2 UAA 284           UMA284         3384422         Nortex-Nitre as N         7.78         hrg.u         9162003         Regular Sample         HERMISTON FCODS MV2 UAA 284           UMA284         3384422         Prechorate         2.72         upt         9162003         Regular Sample         HERMISTON FCODS MV2 UAA 284           UMA284         3384422         Prechorate         3.7         mpt         9162003         Regular Sample         HERMISTON FCODS MV2 UAA 284           UMA284         3384420         Ammone (h14-3H4) as N         U         0.1         mpt         9162003         Regular Sample         HERMISTON FCODS MV3 UAA 284           UMA285         3384420         Bronide									
UMA284         3584422         Choride         30.8         mpl.         9162003         Regular Sample         HERMISTON FCODS MV-2 UMA 264           UMA264         3584422         Fuoride         0.44         9162003         Regular Sample         HERMISTON FCODS MV-2 UMA 264           UMA264         3584422         Mappension         0.600         0.45         9162003         Regular Sample         HERMISTON FCODS MV-2 UMA 264           UMA264         3584422         Perchlorate         2.72         0.91         9162003         Regular Sample         HERMISTON FCODS MV-2 UMA 264           UMA264         3584422         Percehorate         2.72         0.91         9162003         Regular Sample         HERMISTON FCODS MV-2 UMA 264           UMA264         3584422         Perceaskum         4.060         0.40         9162003         Regular Sample         HERMISTON FCODS MV-2 UMA 264           UMA264         3584420         Porceaskum         4.500         0.91         9162003         Regular Sample         HERMISTON FCODS MV-2 UMA 264           UMA265         3584420         Ammonearceaskum         4.53         9162003         Regular Sample         HERMISTON FCODS MV-2 UMA 264           UMA265         3584420         Fuoride         3.15         mpl.         9				U					
UMA284         3384422         Fluoride         0.464         mgL         0.162003         Regultr Sample         HERNISTON FDOOS MW-2 UMA 264           UMA284         3384422         Magnesium         9,000         ugL         0.162003         Regultr Sample         HERNISTON FDOOS MW-2 UMA 264           UMA284         3384422         Magnesium         0         ugL         0.162003         Regultr Sample         HERNISTON FDOOS MW-2 UMA 264           UMA284         3384422         Perchiorase         2.72         ugL         0.162003         Regultr Sample         HERNISTON FDOOS MW-2 UMA 264           UMA284         3384422         Potasburn         4,000         ugL         0.162003         Regultr Sample         HERNISTON FDOOS MW-2 UMA 264           UMA284         3384422         Potasstm         4,000         ugL         0.162003         Regultr Sample         HERNISTON FDOOS MW-2 UMA 264           UMA284         3384420         Samas         ugL         0.162003         Regultr Sample         HERNISTON FDOOS MW-2 UMA 264           UMA285         3384420         Armos         SampL         0.162003         Regultr Sample         HERNISTON FDOOS MW-2 UMA 264           UMA285         3384420         Calcium         2.7700         ugL         0.162003									HERMISTON FOODS MW-2 UMA 264 DUP
UMA284         388422         Iron         22.6         ig/L         9162003         Regular Sample         HERNISTON FOODS MAY-2 UMA 264           UMA284         3884422         Manparese N         U         1         ig/L         0162003         Regular Sample         HERNISTON FOODS MAY-2 UMA 264           UMA284         3384422         Namparese N         1         ig/L         0162003         Regular Sample         HERNISTON FOODS MAY-2 UMA 264           UMA284         3384422         Phosphore, total         0.0321         mgl.         0162003         Regular Sample         HERNISTON FOODS MAY-2 UMA 264           UMA284         3384422         Phosphore, total         0.0321         mgl.         0162003         Regular Sample         HERNISTON FOODS MAY-2 UMA 264           UMA284         3384422         Sodian         8.300         upl.         0162003         Regular Sample         HERNISTON FOODS MAY-2 UMA 264           UMA286         3384420         Charan         9.10         0.16         mgl.         0162003         Regular Sample         HERNISTON FOODS MAY-2 UMA 264           UMA285         3384420         Charan         9.15         mgl.         0162003         Regular Sample         HERNISTON FOODS MAY-3 UMA 264           UMA285         3384420									HERMISTON FOODS MW-2 UMA 264 DUP
UMA224         Manganeses         U         1         up/L         01/2003         Regular Sample         HERMISTON FOODS MV-2 UMA 244           UMA284         3384422         Ntrack-kittre as         7.7         frgL         01/2003         Regular Sample         HERMISTON FOODS MV-2 UMA 244           UMA284         3384422         Preshoras, total         0.01         0.01         Regular Sample         HERMISTON FOODS MV-2 UMA 244           UMA284         3384422         Potassium         4.00         0.01         Regular Sample         HERMISTON FOODS MV-2 UMA 244           UMA284         3384422         Potassium         4.00         0.01         Regular Sample         HERMISTON FOODS MV-2 UMA 244           UMA285         3384420         Bromide         0.26         mgL         01/2003         Regular Sample         HERMISTON FOODS MV-2 UMA 244           UMA285         3384420         Calcium         27,700         10/2         01/2003         Regular Sample         HERMISTON FOODS MV-3 UMA 244           UMA285         3384420         Flooride         0.36         mgL         01/2003         Regular Sample         HERMISTON FOODS MV-3 UMA 244           UMA285         3384420         Flooride         0.36         mgL         01/2003         Regular Sample									HERMISTON FOODS MW-2 UMA 264 DUP
UNA264         3384422         Nitrate-Nitrite as N         7.96         mgL         9/16/2003         Regular Sample         HERMISTOR FOODS M/V-2 UNA 264           UMA264         3384422         Prosphorus, total         0.0321         mgL         9/16/2003         Regular Sample         HERMISTOR FOODS M/V-2 UNA 264           UMA264         3384422         Potassium         4,060         ugL         9/16/2003         Regular Sample         HERMISTOR FOODS M/V-2 UNA 264           UMA264         3384422         Sodium         86,300         ugL         9/16/2003         Regular Sample         HERMISTOR FOODS M/V-2 UNA 264           UMA265         3384420         Annonia (NE3+H/I) as N         U         0,16         9/16/2003         Regular Sample         HERMISTOR FOODS M/V-2 UNA 264           UMA265         3384420         Calcium         27,700         mgL         9/16/2003         Regular Sample         HERMISTOR FOODS M/V-5 UNA 264           UMA265         3384420         Fluoride         0.36         mgL         9/16/2003         Regular Sample         HERMISTOR FOODS M/V-5 UNA 264           UMA265         3384420         Fluoride         0.36         mgL         9/16/2003         Regular Sample         HERMISTOR FOODS M/V-5 UNA 264           UMA265         3384420					9,000	ug/L			HERMISTON FOODS MW-2 UMA 264 DUP
UMA224         3384422         Perchiorate         2.72         UgL         9/16/2003         Regular Sample         HERMISTON FOODS M//-2 UMA 264           UMA264         3384422         Potassium         4.060         ugL         9/16/2003         Regular Sample         HERMISTON FOODS M//-2 UMA 264           UMA264         3384422         Soldium         86,300         ugL         9/16/2003         Regular Sample         HERMISTON FOODS M//-2 UMA 264           UMA264         3384422         Soldium         38,7         mgL         9/16/2003         Regular Sample         HERMISTON FOODS M//-2 UMA 264           UMA265         3384420         Annoon Finite Remister         27,000         ugL         9/16/2003         Regular Sample         HERMISTON FOODS M//-2 UMA 264           UMA265         3384420         Calcium         27,000         ugL         9/16/2003         Regular Sample         HERMISTON FOODS M//-5 UMA 264           UMA265         3384420         Fluoride         0.366         mgL         9/16/2003         Regular Sample         HERMISTON FOODS M//-5 UMA 264           UMA265         3384420         Manganesem         1.3         0/1         9/16/2003         Regular Sample         HERMISTON FOODS M//-5 UMA 264           UMA265         3384420         Mangan				U					HERMISTON FOODS MW-2 UMA 264 DUP
UMA284         3384422         Phosphorus, total         0.0321         mpL         9162003         Regular Sample         HERMISTON FOODS M//-2 UMA 264           UMA284         3384422         Sodium         86,300         upL         9162003         Regular Sample         HERMISTON FOODS M//-2 UMA 264           UMA284         3384422         Sulfate         387.         mgL         9162003         Regular Sample         HERMISTON FOODS M//-2 UMA 264           UMA285         3384420         Ammonia (N43-NH4) as N         U         0.16         mgL         9162003         Regular Sample         HERMISTON FOODS M//-2 UMA 264           UMA285         3384420         Etomide         0.36         mgL         9162003         Regular Sample         HERMISTON FOODS M//-2 UMA 264           UMA285         3384420         Fluoride         0.36         mgL         9162003         Regular Sample         HERMISTON FOODS M//-5 UMA 244           UMA285         3384420         Incon         36.7         ngL         9162003         Regular Sample         HERMISTON FOODS M//-5 UMA 244           UMA285         3384420         Incon         36.7         ngL         9162003         Regular Sample         HERMISTON FOODS M//-5 UMA 244           UMA285         3384420         Nincananan									
UMA284         3384422         Potasalum         4,060         upL         Bit Status         HERMISTON FOODS MW-2 UMA 284           UMA284         3384422         Suffate         88,70         rugL         91/62003         Regular Sample         HERMISTON FOODS MW-2 UMA 284           UMA285         3384420         Ammonia (H+3+HH)43 N         U         0.1         rugL         91/62003         Regular Sample         HERMISTON FOODS MW-2 UMA 284           UMA285         3384420         Ammonia (H+3+HH)43 N         U         0.1         rugL         91/62003         Regular Sample         HERMISTON FOODS MW-2 UMA 284           UMA285         3384420         Catcium         27.700         rugL         91/62003         Regular Sample         HERMISTON FOODS MW-5 UMA 2           UMA285         3384420         Potode         0.47         rugL         91/62003         Regular Sample         HERMISTON FOODS MW-5 UMA 2           UMA285         3384420         Manganese         1.3         rugL         91/62003         Regular Sample         HERMISTON FOODS MW-5 UMA 2           UMA285         3384420         Patchorate         2.86         rugL         91/62003         Regular Sample         HERMISTON FOODS MW-5 UMA 2           UMA285         3384420         Patchorate <td></td> <td></td> <td></td> <td></td> <td></td> <td></td> <td></td> <td></td> <td></td>									
UMA264         338.4422         Sulfate         86.300         upL         Britzona         Regluts Sample         HERMISTON FOODS NM-2 UMA 264           UMA265         338.4420         Annonia (NH3-NH4) as N         U         0.1         mpL         Britzona         HERMISTON FOODS NM-2 UMA 264           UMA265         338.4420         Gatcium         27.000         upL         Britzona         HERMISTON FOODS NM-2 UMA 264           UMA265         338.4420         Catcium         27.000         upL         Britzona         HERMISTON FOODS NM-2 UMA 264           UMA265         338.4420         Chioride         315         mpL         Britzona         HERMISTON FOODS NM-2 UMA 264           UMA265         338.4420         Fluoride         0.367         upL         Britzona         HERMISTON FOODS NM-2 UMA 264           UMA265         338.4420         Magnesium         11.000         upL         Britzona         HERMISTON FOODS NM-2 UMA 264           UMA265         338.4420         Misanesium         1.000         upL         Britzona         HERMISTON FOODS NM-2 UMA 264           UMA265         338.4420         Prosphorus total         0.0452         Britzona         HERMISTON FOODS NM-2 UMA 264           UMA265         338.4420         Prosphorus total									
UMA284         3384420         Ammonia (H43+HH4) as N         U         0.1         mplL         976/2003         Regular Sample         HERMISTON FOODS NW+2 UMA2           UMA285         3384420         Ammonia (H43+HH4) as N         U         0.1         mplL         976/2003         Regular Sample         HERMISTON FOODS NW+2 UMA2           UMA285         3384420         Catclum         27,700         uplL         976/2003         Regular Sample         HERMISTON FOODS NW+5 UMA2           UMA285         3384420         Choride         0.306         mplL         976/2003         Regular Sample         HERMISTON FOODS NW+5 UMA2           UMA285         3384420         Mont         367.7         uplL         976/2003         Regular Sample         HERMISTON FOODS NW+5 UMA2           UMA285         3384420         Mont         367.7         uplL         976/2003         Regular Sample         HERMISTON FOODS NW+5 UMA2           UMA285         3384420         Norm         Mont         1.3         uplL         976/2003         Regular Sample         HERMISTON FOODS NW+5 UMA2           UMA285         3384420         Porchorate         2.06         uplL         976/2003         Regular Sample         HERMISTON FOODS NW+5 UMA2           UMA285         3384420 </td <td></td> <td></td> <td></td> <td></td> <td></td> <td></td> <td></td> <td></td> <td></td>									
UMA265         3384420         Ammonia (NH3-NH4) as N         U         0.1         mpL         9/162003         Regular Sample         HERMISTOR FOODS MW-5 UMA2           UMA265         3384420         Calcium         27,700         upL         9/162003         Regular Sample         HERMISTOR FOODS MW-5 UMA2           UMA265         3384420         Choride         31.5         mpL         9/162003         Regular Sample         HERMISTOR FOODS MW-5 UMA2           UMA265         3384420         Fluoride         0.366         mpL         9/162003         Regular Sample         HERMISTOR FOODS MW-5 UMA2           UMA265         3384420         Manganese         1.3         upL         9/162003         Regular Sample         HERMISTOR FOODS MW-5 UMA2           UMA265         3384420         Manganese         1.3         upL         9/162003         Regular Sample         HERMISTOR FOODS MW-5 UMA2           UMA265         3384420         Nitrate-Mitrite as N         6.67         mpL         9/162003         Regular Sample         HERMISTOR FOODS MW-5 UMA2           UMA265         3384420         Prostastum         6.67         mpL         9/162003         Regular Sample         HERMISTOR FOODS MW-5 UMA2           UMA265         3384420         Prostastum									HERMISTON FOODS MW-2 UMA 264 DUP
UMA285         3384420         Bromide         0.256         mpiL         97162003         Regular Sample         HERMISTOR POODS MV* 5 UMA2           UMA285         3384420         Chloride         31.5         mpiL         97162003         Regular Sample         HERMISTOR POODS MV* 5 UMA2           UMA285         3384420         Fluoride         0.366         mpiL         97162003         Regular Sample         HERMISTOR FOODS MV* 5 UMA2           UMA285         3384420         Iron         366.7         upiL         97162003         Regular Sample         HERMISTOR FOODS MV* 5 UMA2           UMA285         3384420         Magnesium         11,800         upiL         97162003         Regular Sample         HERMISTOR FOODS MV* 5 UMA2           UMA285         3384420         Prosphorus, total         0.0152         mpiL         97162003         Regular Sample         HERMISTOR FOODS MV* 5 UMA2           UMA285         3384420         Prosphorus, total         0.0152         mpiL         97162003         Regular Sample         HERMISTOR FOODS MV* 5 UMA2           UMA285         3384420         Prosphorus, total         0.0152         mpiL         97162003         Regular Sample         HERMISTOR FOODS MV* 5 UMA2           UMA285         3384420         Prosphorus, total <td></td> <td></td> <td></td> <td>U</td> <td></td> <td></td> <td></td> <td></td> <td>HERMISTON FOODS MW-5 UMA 265</td>				U					HERMISTON FOODS MW-5 UMA 265
UMA265         3384420         Chloride         31.5         mgL         91/62003         Regular Sample         HERMISTOR FOODS MV-5 UMA 2           UMA265         3384420         Iron         36.7         uglt.         91/62003         Regular Sample         HERMISTOR FOODS MV-5 UMA 2           UMA265         3384420         Magnesium         11,800         uglt.         91/62003         Regular Sample         HERMISTOR FOODS MV-5 UMA 2           UMA265         3384420         Mirate-Nitrite as N         5.88         mgL         91/62003         Regular Sample         HERMISTOR FOODS MV-5 UMA 2           UMA265         3384420         Prechlorate         2.06         uglt.         91/62003         Regular Sample         HERMISTOR FOODS MV-5 UMA 2           UMA265         3384420         Potassium         4,620         uglt.         91/62003         Regular Sample         HERMISTOR FOODS MV-5 UMA 2           UMA265         3384420         Sodium         60,700         ugl.         91/62003         Regular Sample         HERMISTOR FOODS MV-5 UMA 2           UMA265         3384420         Sodium         60,700         ugl.         91/62003         Regular Sample         HERMISTOR FOODS MV-5 UMA 2           UMA265         3384139         Ammonia (N143+NH4) as N		3384420			0.256		9/16/2003		HERMISTON FOODS MW-5 UMA 265
UMA265         3384420         Fluoride         0.306         mgL         9/16/2003         Regular Sample         HERMISTOR FOODS MV-S UMA 2           UMA265         3384420         Magnesium         11,800         upL         9/16/2003         Regular Sample         HERMISTOR FOODS MV-S UMA 2           UMA265         3384420         Magnese         1.3         upL         9/16/2003         Regular Sample         HERMISTOR FOODS MV-S UMA 2           UMA265         3384420         Nitrate-Nitrite as N         6.38         mgL         9/16/2003         Regular Sample         HERMISTOR FOODS MV-S UMA 2           UMA265         3384420         Perchiorate         2.06         upL         9/16/2003         Regular Sample         HERMISTOR FOODS MV-S UMA 2           UMA265         3384420         Potasium         4.620         upL         9/16/2003         Regular Sample         HERMISTOR FOODS MV-S UMA 2           UMA265         3384420         Soffure         27.9         mgL         9/16/2003         Regular Sample         HERMISTOR FOODS MV-S UMA 2           UMA265         3384420         Soffure         27.9         mgL         9/16/2003         Regular Sample         HERMISTOR FOODS MV-S UMA 2           UMA265         3384139         Ammonia (N13-N+HA) as N         <									HERMISTON FOODS MW-5 UMA 265
UMA265         3384420         Iron         36.7         ug/L         9/16/2003         Regular Sample         HERMISTON FOODS MW-5 UMA2           UMA265         3384420         Mangenese         1.3         ug/L         9/16/2003         Regular Sample         HERMISTON FOODS MW-5 UMA2           UMA265         3384420         Perchlorate         2.06         ug/L         9/16/2003         Regular Sample         HERMISTON FOODS MW-5 UMA2           UMA265         3384420         Perchlorate         2.06         ug/L         9/16/2003         Regular Sample         HERMISTON FOODS MW-5 UMA2           UMA265         3384420         Phosphorus, total         0.0152         mg/L         9/16/2003         Regular Sample         HERMISTON FOODS MW-5 UMA2           UMA265         3384420         Sodium         60,700         ug/L         9/16/2003         Regular Sample         HERMISTON FOODS MW-5 UMA2           UMA265         3384420         Sulfate         27.9         mg/L         9/16/2003         Regular Sample         HERMISTON FOODS MW-5 UMA2           UMA059         3394139         Calcium         8.2600         ug/L         9/272/2003         Regular Sample         IRRIGON SUPLY WELL UMA 05           UMA059         3394139         Calcium         8.2600									
UMA265         3384420         Magnesium         11,800         ug/L         9/16/2003         Regular Sample         HERMISTON FOODS MW-5 UMA2           UMA265         3384420         Nitrate-Nitrite as N         6,98         mg/L         9/16/2003         Regular Sample         HERMISTON FOODS MW-5 UMA2           UMA265         3384420         Perchiorate         2,06         ug/L         9/16/2003         Regular Sample         HERMISTON FOODS MW-5 UMA2           UMA265         3384420         Potasium         4,620         ug/L         9/16/2003         Regular Sample         HERMISTON FOODS MW-5 UMA2           UMA265         3384420         Sodium         60,700         ug/L         9/16/2003         Regular Sample         HERMISTON FOODS MW-5 UMA2           UMA265         3384420         Suffate         27.9         mg/L         9/16/2003         Regular Sample         HERMISTON FOODS MW-5 UMA2           UMA265         3384430         Suffate         27.9         mg/L         9/16/2003         Regular Sample         IRRIGON SUPPLY VELL (UMA 05           UMA059         3384139         Choride         28.400         ug/L         9/25/2003         Regular Sample         IRRIGON SUPPLY VELL (UMA 05           UMA059         3384139         Fhooride         22.4 </td <td></td> <td></td> <td></td> <td></td> <td></td> <td></td> <td></td> <td></td> <td></td>									
UMA265         3384420         Manganese         1.3         u.g.L         9/16/2003         Regular Sample         HERMISTON FOODS MV-5 UMA2           UMA265         3384420         Perchlorate         2.06         u.gl.         9/16/2003         Regular Sample         HERMISTON FOODS MV-5 UMA2           UMA265         3384420         Phosphorus, total         0.0152         mgL         9/16/2003         Regular Sample         HERMISTON FOODS MV-5 UMA2           UMA265         3384420         Sodium         60.700         u.gl.         9/16/2003         Regular Sample         HERMISTON FOODS MV-5 UMA2           UMA265         3384420         Suitate         27.9         mgL         9/16/2003         Regular Sample         HERMISTON FOODS MV-5 UMA2           UMA265         3384139         Ammonia (NH3+NH4) as N         U         0.1         mgL         9/25/2003         Regular Sample         HERMISON SUPPLY WELL (UMA 05           UMA059         3384139         Calcium         82.600         u.gl.         9/25/2003         Regular Sample         IRRIGON SUPPLY WELL (UMA 05           UMA059         3384139         Choride         32.8         mgL         9/25/2003         Regular Sample         IRRIGON SUPPLY WELL (UMA 05           UMA059         3384139         Ch									
UMA265         3384420         Nitrate+Nitrite as N         6.98         mg/L         9/16/2003         Regular Sample         HERMISTON FOODS MV-5 UMA2           UMA265         3384420         Phosphorus, total         0.0152         mg/L         9/16/2003         Regular Sample         HERMISTON FOODS MV-5 UMA2           UMA265         3384420         Potassium         4.620         ug/L         9/16/2003         Regular Sample         HERMISTON FOODS MV-5 UMA2           UMA265         3384420         Sodium         60,700         ug/L         9/16/2003         Regular Sample         HERMISTON FOODS MV-5 UMA2           UMA265         3384430         Suffate         27.9         mg/L         9/16/2003         Regular Sample         HERMISTON FOODS MV-5 UMA2           UMA059         3394139         Armona (NH3+NH4) as N         U         0.1         mg/L         9/26/2003         Regular Sample         IRRIGON SUPPLY WELL (UMA 05           UMA059         3394139         Chioride         32.8         mg/L         9/26/2003         Regular Sample         IRRIGON SUPPLY WELL (UMA 05           UMA059         3394139         Fluoride         0.24         mg/L         9/26/2003         Regular Sample         IRRIGON SUPPLY WELL (UMA 05           UMA059         3394139									
UMA265         3384420         Perchlorate         2.06         Log/L         9/162003         Regular Sample         HERMISTON FOODS MV-5 UMA2           UMA265         3384420         Potassium         4.620         upl.         9/16/2003         Regular Sample         HERMISTON FOODS MV-5 UMA2           UMA265         3384420         Sodium         60,700         upl.         9/16/2003         Regular Sample         HERMISTON FOODS MV-5 UMA2           UMA265         3384420         Suffate         27.9         mg/L         9/16/2003         Regular Sample         HERMISTON FOODS MV-5 UMA2           UMA059         3384139         Ammonia (NH3+NH4) as N         U         0.1         mg/L         9/25/2003         Regular Sample         IRRIGON SUPPLY WELL (UMA 05           UMA059         3384139         Chloride         2.8         mg/L         9/25/2003         Regular Sample         IRRIGON SUPPLY WELL (UMA 05           UMA059         3384139         Fluoride         0.24         mg/L         9/25/2003         Regular Sample         IRRIGON SUPPLY WELL (UMA 05           UMA059         3384139         Iron         U         10/2         9/25/2003         Regular Sample         IRRIGON SUPPLY WELL (UMA 05           UMA059         3384139         Iron									
UMA265         3384420         Potassium         4.620         ug/L         9r/16/2003         Regular Sample         HERMISTON FOODS MW-5 UMA2           UMA265         3384420         Suifate         27.9         mg/L         9r/16/2003         Regular Sample         HERMISTON FOODS MW-5 UMA2           UMA059         3394139         Ammonia (NH3+NH4) as N         U         0.1         mg/L         9r/25/2003         Regular Sample         IRRIGON SUPPLY WELL (UMA 05           UMA059         3394139         Calcium         82.00         ug/L         9r/25/2003         Regular Sample         IRRIGON SUPPLY WELL (UMA 05           UMA059         3394139         Choride         32.8         mg/L         9r/25/2003         Regular Sample         IRRIGON SUPPLY WELL (UMA 05           UMA059         3394139         Iron         U         10         ug/L         9r/25/2003         Regular Sample         IRRIGON SUPPLY WELL (UMA 05           UMA059         3394139         Magnesium         21.70         ug/L         9r/25/2003         Regular Sample         IRRIGON SUPPLY WELL (UMA 05           UMA059         3394139         Magnesium         21.71         ug/L         9r/25/2003         Regular Sample         IRRIGON SUPPLY WELL (UMA 05           UMA059         3394139 <td></td> <td></td> <td></td> <td></td> <td></td> <td></td> <td></td> <td></td> <td>HERMISTON FOODS MW-5 UMA 265</td>									HERMISTON FOODS MW-5 UMA 265
UMA265         3384420         Sodium         60,700         upl         9r(12/003         Regular Sample         HERMISTON FOODS MW-5 UMA2           UMA059         3384420         Suffate         27.9         mg/L         9r(12/003         Regular Sample         IERMISTON FOODS MW-5 UMA2           UMA059         3394139         Ammonia (NH3+NH4) as N         U         0.1         mg/L         9r(25/2003         Regular Sample         IRRIGON SUPPLY WELL (UMA 05           UMA059         3394139         Calcium         82,600         ug/L         9r25/2003         Regular Sample         IRRIGON SUPPLY WELL (UMA 05           UMA059         3394139         Chloride         22.4         mg/L         9r25/2003         Regular Sample         IRRIGON SUPPLY WELL (UMA 05           UMA059         3394139         Fluoride         21,700         ug/L         9r25/2003         Regular Sample         IRRIGON SUPPLY WELL (UMA 05           UMA059         3394139         Manganese         U         1         ug/L         9r25/2003         Regular Sample         IRRIGON SUPPLY WELL (UMA 05           UMA059         3394139         Manganese         U         1         ug/L         9r25/2003         Regular Sample         IRRIGON SUPPLY WELL (UMA 05           UMA059 <td< td=""><td>UMA265</td><td>3384420</td><td>Phosphorus, total</td><td></td><td>0.0152</td><td>mg/L</td><td>9/16/2003</td><td>Regular Sample</td><td>HERMISTON FOODS MW-5 UMA 265</td></td<>	UMA265	3384420	Phosphorus, total		0.0152	mg/L	9/16/2003	Regular Sample	HERMISTON FOODS MW-5 UMA 265
UMA265         3384420         Sulfate         27.9         mgL         9/16/2003         Regular Sample         HERMISTON FODDS MV-5 UMA2           UMA059         3394139         Ammonia (NH3+NH4) as N         U         0.1         mgL         9/25/2003         Regular Sample         IRRIGON SUPPLY WELL (UMA 05           UMA059         3394139         Calcium         82,000         ugL         9/25/2003         Regular Sample         IRRIGON SUPPLY WELL (UMA 05           UMA059         3394139         Chloride         32,8         mgL         9/25/2003         Regular Sample         IRRIGON SUPPLY WELL (UMA 05           UMA059         3394139         Fluoride         0.24         mgL         9/25/2003         Regular Sample         IRRIGON SUPPLY WELL (UMA 05           UMA059         3394139         Magnesium         21.700         ugL         9/25/2003         Regular Sample         IRRIGON SUPPLY WELL (UMA 05           UMA059         3394139         Magnesium         21.100         ugL         9/25/2003         Regular Sample         IRRIGON SUPPLY WELL (UMA 05           UMA059         3394139         Magnesium         21.14         ugL         9/25/2003         Regular Sample         IRRIGON SUPPLY WELL (UMA 05           UMA059         3394139         Potassiu									HERMISTON FOODS MW-5 UMA 265
UMA059         3384139         Ammonia (NH3+NH4) as N         U         0.1         mg/L         9/25/2003         Regular Sample         IRRIGON SUPPLY WELL (UMA 05           UMA059         3384139         Calcium         82,600         ug/L         9/25/2003         Regular Sample         IRRIGON SUPPLY WELL (UMA 05           UMA059         3384139         Choride         32.4         mg/L         9/25/2003         Regular Sample         IRRIGON SUPPLY WELL (UMA 05           UMA059         3384139         Fluoride         32.4         mg/L         9/25/2003         Regular Sample         IRRIGON SUPPLY WELL (UMA 05           UMA059         3384139         Iron         U         10         ug/L         9/25/2003         Regular Sample         IRRIGON SUPPLY WELL (UMA 05           UMA059         3384139         Manganese         U         1         ug/L         9/25/2003         Regular Sample         IRRIGON SUPPLY WELL (UMA 05           UMA059         3384139         Manganese         U         1         ug/L         9/25/2003         Regular Sample         IRRIGON SUPPLY WELL (UMA 05           UMA059         3384139         Photokrast         0.11         ug/L         9/25/2003         Regular Sample         IRRIGON SUPPLY WELL (UMA 05           UMA059									
UMA059         3394139         Bromide         U         0.2         mg/L         9/25/2003         Regular Sample         IRRIGON SUPPLY WELL (UMA 05           UMA059         3394139         Chioride         32.8         mg/L         9/25/2003         Regular Sample         IRRIGON SUPPLY WELL (UMA 05           UMA059         3394139         Fluoride         0.24         mg/L         9/25/2003         Regular Sample         IRRIGON SUPPLY WELL (UMA 05           UMA059         3394139         Iron         U         104         ug/L         9/25/2003         Regular Sample         IRRIGON SUPPLY WELL (UMA 05           UMA059         3394139         Magnesium         21,700         ug/L         9/25/2003         Regular Sample         IRRIGON SUPPLY WELL (UMA 05           UMA059         3394139         Marganese         U         1         ug/L         9/25/2003         Regular Sample         IRRIGON SUPPLY WELL (UMA 05           UMA059         3394139         Perchorate         J         1.14         ug/L         9/25/2003         Regular Sample         IRRIGON SUPPLY WELL (UMA 05           UMA059         3394139         Potassium         9.070         ug/L         9/25/2003         Regular Sample         IRRIGON SUPPLY WELL (UMA 05               UMA059 <td></td> <td></td> <td></td> <td></td> <td></td> <td></td> <td></td> <td></td> <td></td>									
UMA059         3394139         Calcium         82,600         ug/L         9/25/2003         Regular Sample         IRRIGON SUPPLY WELL (UMA 05           UMA059         3394139         Fluoride         0.24         mg/L         9/25/2003         Regular Sample         IRRIGON SUPPLY WELL (UMA 05           UMA059         3394139         Iron         U         10         ug/L         9/25/2003         Regular Sample         IRRIGON SUPPLY WELL (UMA 05           UMA059         3394139         Magnesium         21,700         ug/L         9/25/2003         Regular Sample         IRRIGON SUPPLY WELL (UMA 05           UMA059         3394139         Magnesium         21,700         ug/L         9/25/2003         Regular Sample         IRRIGON SUPPLY WELL (UMA 05           UMA059         3394139         Ntrate+Nitrite as N         8.1         mg/L         9/25/2003         Regular Sample         IRRIGON SUPPLY WELL (UMA 05           UMA059         3394139         Perchlorate         J         1.14         ug/L         9/25/2003         Regular Sample         IRRIGON SUPPLY WELL (UMA 05           UMA059         3394139         Potassium         9.070         ug/L         9/25/2003         Regular Sample         IRRIGON SUPPLY WELL (UMA 05           UMA266         3394143 </td <td></td> <td></td> <td></td> <td></td> <td></td> <td></td> <td></td> <td></td> <td></td>									
UMA059         3394139         Chloride         32.8         mpL         9/25/2003         Regular Sample         IRRIGON SUPPLY WELL (UMA 05           UMA059         3394139         Iron         U         10         ugL         9/25/2003         Regular Sample         IRRIGON SUPPLY WELL (UMA 05           UMA059         3394139         Magnesium         21,700         ugL         9/25/2003         Regular Sample         IRRIGON SUPPLY WELL (UMA 05           UMA059         3394139         Manganese         U         1         ugL         9/25/2003         Regular Sample         IRRIGON SUPPLY WELL (UMA 05           UMA059         3394139         Nitrate+Nitrite as N         8.1         mgL         9/25/2003         Regular Sample         IRRIGON SUPPLY WELL (UMA 05           UMA059         3394139         Perchorate         J         1.14         ugL         9/25/2003         Regular Sample         IRRIGON SUPPLY WELL (UMA 05           UMA059         3394139         Potassium         9,070         ugL         9/25/2003         Regular Sample         IRRIGON SUPPLY WELL (UMA 05           UMA059         3394139         Sudata         66.9         mgL         9/25/2003         Regular Sample         IRRIGON SUPPLY WELL (UMA 05           UMA266         339414				U					
UMA059         3394139         Fluoride         0.24         mg/L         9/25/2003         Regular Sample         IRRIGON SUPPLY WELL (UMA 05           UMA059         3394139         Magnesium         21,700         ug/L         9/25/2003         Regular Sample         IRRIGON SUPPLY WELL (UMA 05           UMA059         3394139         Magnese         U         1         ug/L         9/25/2003         Regular Sample         IRRIGON SUPPLY WELL (UMA 05           UMA059         3394139         Marganese         U         1         ug/L         9/25/2003         Regular Sample         IRRIGON SUPPLY WELL (UMA 05           UMA059         3394139         Phosphorus, total         0.106         mg/L         9/25/2003         Regular Sample         IRRIGON SUPPLY WELL (UMA 05           UMA059         3394139         Phosphorus, total         0.106         mg/L         9/25/2003         Regular Sample         IRRIGON SUPPLY WELL (UMA 05           UMA059         3394139         Sodium         37,500         ug/L         9/25/2003         Regular Sample         IRRIGON SUPPLY WELL (UMA 05           UMA266         3394143         Ammonia (NH3+HH4) as N         U         0.1         mg/L         9/25/2003         Regular Sample         IRRIGON MWA 06         MA44				1					IRRIGON SUPPLY WELL (UMA 059)
UMA059         3394139         Iron         U         10         ug/L         9/25/2003         Regular Sample         IRRIGON SUPPLY WELL (UMA 05           UMA059         3394139         Manganese         U         1         ug/L         9/25/2003         Regular Sample         IRRIGON SUPPLY WELL (UMA 05           UMA059         3394139         Nitrate+Nitrite as N         8.1         mg/L         9/25/2003         Regular Sample         IRRIGON SUPPLY WELL (UMA 05           UMA059         3394139         Perchiorate         J         1.1         ug/L         9/25/2003         Regular Sample         IRRIGON SUPPLY WELL (UMA 05           UMA059         3394139         Phosphorus, total         0.106         mg/L         9/25/2003         Regular Sample         IRRIGON SUPPLY WELL (UMA 05           UMA059         3394139         Potassium         9,070         ug/L         9/25/2003         Regular Sample         IRRIGON SUPPLY WELL (UMA 05           UMA059         3394139         Suffate         66.9         mg/L         9/25/2003         Regular Sample         IRRIGON SUPPLY WELL (UMA 06           UMA266         3394143         Ammonia (NH3+NH4) as N         U         0.1         mg/L         9/25/2003         Regular Sample         IRRIGON MW UB (UMA 266) <tr< td=""><td></td><td></td><td></td><td>l</td><td></td><td></td><td></td><td></td><td>IRRIGON SUPPLY WELL (UMA 059)</td></tr<>				l					IRRIGON SUPPLY WELL (UMA 059)
UMA059         3394139         Magnesium         21,700         ug/L         9/25/2003         Regular Sample         IIRRIGON SUPPLY WELL (UMA 05           UMA059         3394139         Nitrate-Nitrite as N         8.1         mg/L         9/25/2003         Regular Sample         IRRIGON SUPPLY WELL (UMA 05           UMA059         3394139         Perchlorate         J         1.14         ug/L         9/25/2003         Regular Sample         IRRIGON SUPPLY WELL (UMA 05           UMA059         3394139         Perchlorate         J         1.14         ug/L         9/25/2003         Regular Sample         IRRIGON SUPPLY WELL (UMA 05           UMA059         3394139         Potassium         9,070         ug/L         9/25/2003         Regular Sample         IRRIGON SUPPLY WELL (UMA 05           UMA059         3394139         Sodium         37,500         ug/L         9/25/2003         Regular Sample         IRRIGON SUPPLY WELL (UMA 05           UMA266         3394143         Ammonia (NH3+NH4) as N         U         0.1         mg/L         9/25/2003         Regular Sample         IRRIGON SUPPLY WELL (UMA 05           UMA266         3394143         Calcium         130,000         ug/L         9/25/2003         Regular Sample         IRRIGON MW UB (UMA 266)				U			9/25/2003		IRRIGON SUPPLY WELL (UMA 059)
UMA059         3394139         Manganese         U         1         ug/L         9/25/2003         Regular Sample         IRRIGON SUPPLY WELL (UMA 05           UMA059         3394139         Perchiorate         J         1.14         ug/L         9/25/2003         Regular Sample         IRRIGON SUPPLY WELL (UMA 05           UMA059         3394139         Phosphorus, total         0.106         mg/L         9/25/2003         Regular Sample         IRRIGON SUPPLY WELL (UMA 05           UMA059         3394139         Potassium         9,070         ug/L         9/25/2003         Regular Sample         IRRIGON SUPPLY WELL (UMA 05           UMA059         3394139         Sulfate         66.9         mg/L         9/25/2003         Regular Sample         IRRIGON SUPPLY WELL (UMA 05           UMA266         3394143         Amonia (NH3+NH4) as N         U         0.1         mg/L         9/25/2003         Regular Sample         IRRIGON MW UB (UMA 266)           UMA266         3394143         Calcium         128,000         ug/L         9/25/2003         Regular Sample         IRRIGON MW UB (UMA 266)           UMA266         3394143         Calcium         130,000         ug/L         9/25/2003         Regular Sample         IRRIGON MW UB (UMA 266)           UMA266						ug/L			IRRIGON SUPPLY WELL (UMA 059)
UMA059         3394139         Perchlorate         J         1.14         ug/L         9/25/2003         Regular Sample         IRRIGON SUPPLY WELL (UMA 05           UMA059         3394139         Phosphorus, total         0.106         mg/L         9/25/2003         Regular Sample         IRRIGON SUPPLY WELL (UMA 05           UMA059         3394139         Potassium         9,070         ug/L         9/25/2003         Regular Sample         IRRIGON SUPPLY WELL (UMA 05           UMA059         3394139         Sodium         37,500         ug/L         9/25/2003         Regular Sample         IRRIGON SUPPLY WELL (UMA 05           UMA266         3394143         Ammonia (NH3+NH4) as N         U         0.1         mg/L         9/25/2003         Regular Sample         IRRIGON MW UB (UMA 266)           UMA266         3394143         Ammonia (NH3+NH4) as N         U         0.1         mg/L         9/25/2003         Regular Sample         IRRIGON MW UB (UMA 266)           UMA266         3394143         Calcium         138,000         ug/L         Duplicate         IRRIGON MW UB (UMA 266)           UMA266         3394143         Calcium         130,000         ug/L         9/25/2003         Regular Sample         IRRIGON MW UB (UMA 266)           UMA266         3394143 </td <td></td> <td></td> <td></td> <td>U</td> <td></td> <td></td> <td></td> <td></td> <td>IRRIGON SUPPLY WELL (UMA 059)</td>				U					IRRIGON SUPPLY WELL (UMA 059)
UMA059         3394139         Phosphorus, total         0.106         mg/L         9/25/2003         Regular Sample         IRRIGON SUPPLY WELL (UMA 05           UMA059         3394139         Potassium         9,070         ug/L         9/25/2003         Regular Sample         IRRIGON SUPPLY WELL (UMA 05           UMA059         3394139         Sulfate         66.9         mg/L         9/25/2003         Regular Sample         IRRIGON SUPPLY WELL (UMA 05           UMA266         3394143         Ammonia (NH3+NH4) as N         U         0.1         mg/L         9/25/2003         Regular Sample         IRRIGON MW UB (UMA 266)           UMA266         3394143         Ammonia (NH3+NH4) as N         U         0.1         mg/L         9/25/2003         Regular Sample         IRRIGON MW UB (UMA 266)           UMA266         3394143         Calcium         128,000         ug/L         9/25/2003         Regular Sample         IRRIGON MW UB (UMA 266)           UMA266         3394143         Calcium         130,000         ug/L         9/25/2003         Regular Sample         IRRIGON MW UB (UMA 266)           UMA266         3394143         Fluoride         44.6         mg/L         9/25/2003         Regular Sample         IRRIGON MW UB (UMA 266)           UMA266         3394									
UMA059         3394139         Potassium         9,070         ug/L         9/25/2003         Regular Sample         IRRIGON SUPPLY WELL (UMA 05           UMA059         3394139         Sodium         37,500         ug/L         9/25/2003         Regular Sample         IRRIGON SUPPLY WELL (UMA 05           UMA266         3394139         Suffate         66.9         mg/L         9/25/2003         Regular Sample         IRRIGON SUPPLY WELL (UMA 05           UMA266         3394143         Ammonia (NH3+NH4) as N         U         0.1         mg/L         9/25/2003         Regular Sample         IRRIGON MW UB (UMA 266)           UMA266         3394143         Calcium         128,000         ug/L         Duplicate         IRRIGON MW UB (UMA 266)           UMA266         3394143         Calcium         130,000         ug/L         Duplicate         IRRIGON MW UB (UMA 266)           UMA266         3394143         Chloride         44.6         mg/L         9/25/2003         Regular Sample         IRRIGON MW UB (UMA 266)           UMA266         3394143         Fluoride         0.2         mg/L         9/25/2003         Regular Sample         IRRIGON MW UB (UMA 266)           UMA266         3394143         Fluoride         0.2         mg/L         9/25/2003				J					
UIMA059         3394139         Sodium         37,500         ug/L         9/25/2003         Regular Sample         IRRIGON SUPPLY WELL (UMA 05           UIMA059         3394139         Sulfate         66.9         mg/L         9/25/2003         Regular Sample         IRRIGON SUPPLY WELL (UMA 05           UIMA266         3394143         Ammonia (NH3+NH4) as N         U         0.1         mg/L         9/25/2003         Regular Sample         IRRIGON MW UB (UMA 266)           UIMA266         3394143         Bromide         U         0.2         mg/L         9/25/2003         Regular Sample         IRRIGON MW UB (UMA 266)           UIMA266         3394143         Calcium         128,000         ug/L         Duplicate         IRRIGON MW UB (UMA 266)           UIMA266         3394143         Calcium         130,000         ug/L         9/25/2003         Regular Sample         IRRIGON MW UB (UMA 266)           UIMA266         3394143         Chloride         44.6         mg/L         9/25/2003         Regular Sample         IRRIGON MW UB (UMA 266)           UIMA266         3394143         Iron         9/17         ug/L         Duplicate         IRRIGON MW UB (UMA 266)           UMA266         3394143         Iron         9/28         ug/L         9/25									
UMA059         3394139         Sulfate         66.9         mg/L         9/25/2003         Regular Sample         IRRIGON SUPPLY WELL (UMA 05           UMA266         3394143         Ammonia (NH3+NH4) as N         U         0.1         mg/L         9/25/2003         Regular Sample         IRRIGON MW UB (UMA 266)           UMA266         3394143         Bromide         U         0.2         mg/L         9/25/2003         Regular Sample         IRRIGON MW UB (UMA 266)           UMA266         3394143         Calcium         128,000         ug/L         Duplicate         IRRIGON MW UB (UMA 266)           UMA266         3394143         Calcium         130,000         ug/L         9/25/2003         Regular Sample         IRRIGON MW UB (UMA 266)           UMA266         3394143         Chloride         44.6         mg/L         9/25/2003         Regular Sample         IRRIGON MW UB (UMA 266)           UMA266         3394143         Fluoride         0.2         mg/L         9/25/2003         Regular Sample         IRRIGON MW UB (UMA 266)           UMA266         3394143         Iron         928         ug/L         9/25/2003         Regular Sample         IRRIGON MW UB (UMA 266)           UMA266         3394143         Magnesium         32,100         u									IRRIGON SUPPLY WELL (UMA 059)
UMA266         3394143         Ammonia (NH3+NH4) as N         U         0.1         mg/L         9/25/2003         Regular Sample         IRRIGON MW UB (UMA 266)           UMA266         3394143         Bromide         U         0.2         mg/L         9/25/2003         Regular Sample         IRRIGON MW UB (UMA 266)           UMA266         3394143         Calcium         128,000         ug/L         Duplicate         IRRIGON MW UB (UMA 266)           UMA266         3394143         Calcium         130,000         ug/L         9/25/2003         Regular Sample         IRRIGON MW UB (UMA 266)           UMA266         3394143         Chloride         44.6         mg/L         9/25/2003         Regular Sample         IRRIGON MW UB (UMA 266)           UMA266         3394143         Fluoride         0.2         mg/L         9/25/2003         Regular Sample         IRRIGON MW UB (UMA 266)           UMA266         3394143         Iron         917         ug/L         Duplicate         IRRIGON MW UB (UMA 266)           UMA266         3394143         Iron         928         ug/L         9/25/2003         Regular Sample         IRRIGON MW UB (UMA 266)           UMA266         3394143         Magnesium         32,100         ug/L         Duplicate				l					IRRIGON SUPPLY WELL (UMA 059)
UIMA266         3394143         Bromide         U         0.2         mg/L         9/25/2003         Regular Sample         IRRIGON MW UB (UMA 266)           UIMA266         3394143         Calcium         128,000         ug/L         Duplicate         IRRIGON MW UB (UMA 266)           UIMA266         3394143         Calcium         130,000         ug/L         9/25/2003         Regular Sample         IRRIGON MW UB (UMA 266)           UIMA266         3394143         Chloride         44.6         mg/L         9/25/2003         Regular Sample         IRRIGON MW UB (UMA 266)           UIMA266         3394143         Fluoride         0.2         mg/L         9/25/2003         Regular Sample         IRRIGON MW UB (UMA 266)           UIMA266         3394143         Iron         9/17         ug/L         Duplicate         IRRIGON MW UB (UMA 266)           UIMA266         3394143         Iron         9/28         ug/L         9/25/2003         Regular Sample         IRRIGON MW UB (UMA 266)           UIMA266         3394143         Magnesium         32,100         ug/L         Duplicate         IRRIGON MW UB (UMA 266)           UIMA266         3394143         Magnesium         32,200         ug/L         9/25/2003         Regular Sample         IRRIGON MW				U					
UMA266         3394143         Calcium         130,000         ug/L         9/25/2003         Regular Sample         IRRIGON MW UB (UMA 266)           UMA266         3394143         Chloride         44.6         mg/L         9/25/2003         Regular Sample         IRRIGON MW UB (UMA 266)           UMA266         3394143         Fluoride         0.2         mg/L         9/25/2003         Regular Sample         IRRIGON MW UB (UMA 266)           UMA266         3394143         Iron         917         ug/L         Duplicate         IRRIGON MW UB (UMA 266)           UMA266         3394143         Iron         928         ug/L         9/25/2003         Regular Sample         IRRIGON MW UB (UMA 266)           UMA266         3394143         Magnesium         32,100         ug/L         Duplicate         IRRIGON MW UB (UMA 266)           UMA266         3394143         Magnesium         32,200         ug/L         Duplicate         IRRIGON MW UB (UMA 266)           UMA266         3394143         Magnesium         32,200         ug/L         Duplicate         IRRIGON MW UB (UMA 266)           UMA266         3394143         Manganese         32.3         ug/L         Duplicate         IRRIGON MW UB (UMA 266)           UMA266         3394143	UMA266	3394143	Bromide	U	0.2	mg/L		Regular Sample	IRRIGON MW UB (UMA 266)
UMA266         3394143         Chloride         44.6         mg/L         9/25/2003         Regular Sample         IRRIGON MW UB (UMA 266)           UMA266         3394143         Fluoride         0.2         mg/L         9/25/2003         Regular Sample         IRRIGON MW UB (UMA 266)           UMA266         3394143         Iron         917         ug/L         Duplicate         IRRIGON MW UB (UMA 266)           UMA266         3394143         Iron         928         ug/L         9/25/2003         Regular Sample         IRRIGON MW UB (UMA 266)           UMA266         3394143         Magnesium         32,100         ug/L         Duplicate         IRRIGON MW UB (UMA 266)           UMA266         3394143         Magnesium         32,200         ug/L         9/25/2003         Regular Sample         IRRIGON MW UB (UMA 266)           UMA266         3394143         Magnese         32.3         ug/L         9/25/2003         Regular Sample         IRRIGON MW UB (UMA 266)           UMA266         3394143         Manganese         33         ug/L         9/25/2003         Regular Sample         IRRIGON MW UB (UMA 266)           UMA266         3394143         Manganese         33         ug/L         9/25/2003         Regular Sample         IRRIGON MW UB									
UMA266         3394143         Fluoride         0.2         mg/L         9/25/2003         Regular Sample         IRRIGON MW UB (UMA 266)           UMA266         3394143         Iron         917         ug/L         Duplicate         IRRIGON MW UB (UMA 266)           UMA266         3394143         Iron         928         ug/L         P/25/2003         Regular Sample         IRRIGON MW UB (UMA 266)           UMA266         3394143         Magnesium         32,100         ug/L         Duplicate         IRRIGON MW UB (UMA 266)           UMA266         3394143         Magnesium         32,200         ug/L         Duplicate         IRRIGON MW UB (UMA 266)           UMA266         3394143         Magnese         32,300         ug/L         9/25/2003         Regular Sample         IRRIGON MW UB (UMA 266)           UMA266         3394143         Manganese         32.3         ug/L         Duplicate         IRRIGON MW UB (UMA 266)           UMA266         3394143         Manganese         33         ug/L         9/25/2003         Regular Sample         IRRIGON MW UB (UMA 266)           UMA266         3394143         Nitrate+Nitrite as N         41.4         mg/L         9/25/2003         Regular Sample         IRRIGON MW UB (UMA 266)           U									
UMA266         3394143         Iron         917         ug/L         Duplicate         IRRIGON MW UB (UMA 266)           UMA266         3394143         Iron         928         ug/L         9/25/2003         Regular Sample         IRRIGON MW UB (UMA 266)           UMA266         3394143         Magnesium         32,100         ug/L         Duplicate         IRRIGON MW UB (UMA 266)           UMA266         3394143         Magnesium         32,200         ug/L         P/25/2003         Regular Sample         IRRIGON MW UB (UMA 266)           UMA266         3394143         Magnesium         32,200         ug/L         9/25/2003         Regular Sample         IRRIGON MW UB (UMA 266)           UMA266         3394143         Manganese         32.3         ug/L         Duplicate         IRRIGON MW UB (UMA 266)           UMA266         3394143         Manganese         33         ug/L         9/25/2003         Regular Sample         IRRIGON MW UB (UMA 266)           UMA266         3394143         Manganese         33         ug/L         9/25/2003         Regular Sample         IRRIGON MW UB (UMA 266)           UMA266         3394143         Perchlorate         2.46         ug/L         9/25/2003         Regular Sample         IRRIGON MW UB (UMA 266) <td></td> <td></td> <td></td> <td></td> <td></td> <td></td> <td></td> <td></td> <td></td>									
UMA266         3394143         Iron         928         ug/L         9/25/2003         Regular Sample         IRRIGON MW UB (UMA 266)           UMA266         3394143         Magnesium         32,100         ug/L         Duplicate         IRRIGON MW UB (UMA 266)           UMA266         3394143         Magnesium         32,200         ug/L         Duplicate         IRRIGON MW UB (UMA 266)           UMA266         3394143         Magnesium         32,200         ug/L         9/25/2003         Regular Sample         IRRIGON MW UB (UMA 266)           UMA266         3394143         Manganese         32.3         ug/L         Duplicate         IRRIGON MW UB (UMA 266)           UMA266         3394143         Manganese         33         ug/L         9/25/2003         Regular Sample         IRRIGON MW UB (UMA 266)           UMA266         3394143         Nitrate+Nitrite as N         41.4         mg/L         9/25/2003         Regular Sample         IRRIGON MW UB (UMA 266)           UMA266         3394143         Perchlorate         2.46         ug/L         9/25/2003         Regular Sample         IRRIGON MW UB (UMA 266)           UMA266         3394143         Phosphorus, total         0.0776         mg/L         9/25/2003         Regular Sample         IRRIGON							9/25/2003		
UMA266         3394143         Magnesium         32,100         ug/L         Duplicate         IRRIGON MW UB (UMA 266)           UMA266         3394143         Magnesium         32,200         ug/L         9/25/2003         Regular Sample         IRRIGON MW UB (UMA 266)           UMA266         3394143         Manganese         32.3         ug/L         Duplicate         IRRIGON MW UB (UMA 266)           UMA266         3394143         Manganese         33         ug/L         9/25/2003         Regular Sample         IRRIGON MW UB (UMA 266)           UMA266         3394143         Manganese         33         ug/L         9/25/2003         Regular Sample         IRRIGON MW UB (UMA 266)           UMA266         3394143         Nitrate+Nitrite as N         41.4         mg/L         9/25/2003         Regular Sample         IRRIGON MW UB (UMA 266)           UMA266         3394143         Perchiorate         2.46         ug/L         9/25/2003         Regular Sample         IRRIGON MW UB (UMA 266)           UMA266         3394143         Phosphorus, total         0.0776         mg/L         9/25/2003         Regular Sample         IRRIGON MW UB (UMA 266)           UMA266         3394143         Potassium         10,800         ug/L         9/25/2003         Reg							9/25/2003		
UMA266         3394143         Magnesium         32,200         ug/L         9/25/2003         Regular Sample         IRRIGON MW UB (UMA 266)           UMA266         3394143         Manganese         32.3         ug/L         Duplicate         IRRIGON MW UB (UMA 266)           UMA266         3394143         Manganese         33         ug/L         9/25/2003         Regular Sample         IRRIGON MW UB (UMA 266)           UMA266         3394143         Manganese         33         ug/L         9/25/2003         Regular Sample         IRRIGON MW UB (UMA 266)           UMA266         3394143         Nitrate-Nitrite as N         41.4         mg/L         9/25/2003         Regular Sample         IRRIGON MW UB (UMA 266)           UMA266         3394143         Perchlorate         2.46         ug/L         9/25/2003         Regular Sample         IRRIGON MW UB (UMA 266)           UMA266         3394143         Phosphorus, total         0.0776         mg/L         9/25/2003         Regular Sample         IRRIGON MW UB (UMA 266)           UMA266         3394143         Potassium         10,800         ug/L         9/25/2003         Regular Sample         IRRIGON MW UB (UMA 266)           UMA266         3394143         Potassium         10,800         ug/L <t< td=""><td></td><td></td><td></td><td></td><td></td><td></td><td>5/20/2003</td><td></td><td></td></t<>							5/20/2003		
UMA266         3394143         Manganese         32.3         ug/L         Duplicate         IRRIGON MW UB (UMA 266)           UMA266         3394143         Manganese         33         ug/L         9/25/2003         Regular Sample         IRRIGON MW UB (UMA 266)           UMA266         3394143         Nitrate-Nitrite as N         41.4         mg/L         9/25/2003         Regular Sample         IRRIGON MW UB (UMA 266)           UMA266         3394143         Perchlorate         2.46         ug/L         9/25/2003         Regular Sample         IRRIGON MW UB (UMA 266)           UMA266         3394143         Perchlorate         2.46         ug/L         9/25/2003         Regular Sample         IRRIGON MW UB (UMA 266)           UMA266         3394143         Phosphorus, total         0.0776         mg/L         9/25/2003         Regular Sample         IRRIGON MW UB (UMA 266)           UMA266         3394143         Potassium         10,800         ug/L         9/25/2003         Regular Sample         IRRIGON MW UB (UMA 266)           UMA266         3394143         Potassium         10,800         ug/L         9/25/2003         Regular Sample         IRRIGON MW UB (UMA 266)           UMA266         3394143         Potassium         10,800         ug/L							9/25/2003		
UMA266         3394143         Manganese         33         ug/L         9/25/2003         Regular Sample         IRRIGON MW UB (UMA 266)           UMA266         3394143         Nitrate+Nitrite as N         41.4         mg/L         9/25/2003         Regular Sample         IRRIGON MW UB (UMA 266)           UMA266         3394143         Perchiorate         2.46         ug/L         9/25/2003         Regular Sample         IRRIGON MW UB (UMA 266)           UMA266         3394143         Phosphorus, total         0.0776         mg/L         9/25/2003         Regular Sample         IRRIGON MW UB (UMA 266)           UMA266         3394143         Phosphorus, total         0.0776         mg/L         9/25/2003         Regular Sample         IRRIGON MW UB (UMA 266)           UMA266         3394143         Potassium         10,800         ug/L         9/25/2003         Regular Sample         IRRIGON MW UB (UMA 266)           UMA266         3394143         Potassium         10,000         ug/L         Duplicate         IRRIGON MW UB (UMA 266)	UMA266	3394143			32.3			Duplicate	IRRIGON MW UB (UMA 266)
UMA266         3394143         Nitrate+Nitrite as N         41.4         mg/L         9/25/2003         Regular Sample         IRRIGON MW UB (UMA 266)           UMA266         3394143         Perchlorate         2.46         ug/L         9/25/2003         Regular Sample         IRRIGON MW UB (UMA 266)           UMA266         3394143         Phosphorus, total         0.0776         mg/L         9/25/2003         Regular Sample         IRRIGON MW UB (UMA 266)           UMA266         3394143         Phossium         10,800         ug/L         9/25/2003         Regular Sample         IRRIGON MW UB (UMA 266)           UMA266         3394143         Potassium         10,800         ug/L         9/25/2003         Regular Sample         IRRIGON MW UB (UMA 266)           UMA266         3394143         Potassium         11,000         ug/L         Duplicate         IRRIGON MW UB (UMA 266)					33				IRRIGON MW UB (UMA 266)
UMA266         3394143         Phosphorus, total         0.0776         mg/L         9/25/2003         Regular Sample         IRRIGON MW UB (UMA 266)           UMA266         3394143         Potassium         10,800         ug/L         9/25/2003         Regular Sample         IRRIGON MW UB (UMA 266)           UMA266         3394143         Potassium         11,000         ug/L         Duplicate         IRRIGON MW UB (UMA 266)						mg/L			
UMA266         3394143         Potassium         10,800         ug/L         9/25/2003         Regular Sample         IRRIGON MW UB (UMA 266)           UMA266         3394143         Potassium         11,000         ug/L         Duplicate         IRRIGON MW UB (UMA 266)									
UMA266         3394143         Potassium         11,000         ug/L         Duplicate         IRRIGON MW UB (UMA 266)									
							9/25/2003		
				1			9/25/2002		
UMA266 3394143 Sodium 44,700 Ug/L 9/25/2003 Regular Sample IRRIGON MW UB (UMA 266) UMA266 3394143 Sodium 48,300 ug/L Duplicate IRRIGON MW UB (UMA 266)							3/23/2003		

Appendix 1
Sample Results
2003 LUB GWMA Synoptic Sampling Event Report

		2003 LUB	B GWMA S	ynoptic	Sam	pling Event	Report	
Well ID	EPA Sample ID	Analyte Name	Qualifier	Result	Unit	Date	Sample Type	Sample Description
WeilID	EFA Sample ID	Analyte Name	Quaimer	Result	onn	Collected	Description	Sample Description
UMA266	3394143	Sulfate		101	mg/L	9/25/2003	Regular Sample	IRRIGON MW UB (UMA 266)
UMA267	3394140	Ammonia (NH3+NH4) as N		0.513	mg/L	9/25/2003	Regular Sample	IRRIGON MW DB-4 (UMA 267)
UMA267	3394140	Bromide	U	0.2	mg/L		Duplicate	IRRIGON MW DB-4 (UMA 267)
UMA267	3394140	Bromide	U	0.2	mg/L	9/25/2003	Regular Sample	IRRIGON MW DB-4 (UMA 267)
UMA267	3394140	Calcium		122,000	ug/L	9/25/2003	Regular Sample	IRRIGON MW DB-4 (UMA 267)
UMA267	3394140	Chloride		77.9	mg/L	9/25/2003	Regular Sample	IRRIGON MW DB-4 (UMA 267)
UMA267	3394140	Chloride		78.5	mg/L		Duplicate	IRRIGON MW DB-4 (UMA 267)
UMA267	3394140	Fluoride		0.231	mg/L	9/25/2003	Regular Sample	IRRIGON MW DB-4 (UMA 267)
UMA267	3394140	Fluoride		0.237	mg/L		Duplicate	IRRIGON MW DB-4 (UMA 267)
UMA267	3394140	Iron		11	ug/L	9/25/2003	Regular Sample	IRRIGON MW DB-4 (UMA 267)
UMA267	3394140	Magnesium		31,200	ug/L	9/25/2003	Regular Sample	IRRIGON MW DB-4 (UMA 267)
UMA267	3394140	Manganese		375	ug/L	9/25/2003	Regular Sample	IRRIGON MW DB-4 (UMA 267)
UMA267	3394140	Nitrate+Nitrite as N		30	mg/L	9/25/2003	Regular Sample	IRRIGON MW DB-4 (UMA 267)
UMA267	3394140	Perchlorate	J	1.06	ug/L	9/25/2003	Regular Sample	IRRIGON MW DB-4 (UMA 267)
UMA267	3394140	Phosphorus, total		0.527	mg/L	9/25/2003	Regular Sample	IRRIGON MW DB-4 (UMA 267)
UMA267 UMA267	3394140	Potassium		13,900	ug/L	9/25/2003 9/25/2003	Regular Sample	IRRIGON MW DB-4 (UMA 267)
	3394140 3394140	Sodium		82,700	ug/L		Regular Sample	IRRIGON MW DB-4 (UMA 267)
UMA267 UMA267	3394140	Sulfate Sulfate		79.6 81.2	mg/L	9/25/2003	Regular Sample	IRRIGON MW DB-4 (UMA 267) IRRIGON MW DB-4 (UMA 267)
					mg/L	0/25/2002	Duplicate	
UMA267 UMA267	3394141 3394141	Ammonia (NH3+NH4) as N	U	0.463	mg/L	9/25/2003 9/25/2003	Regular Sample	IRRIGON MW DB-4 QA (UMA 267) IRRIGON MW DB-4 QA (UMA 267)
UMA267	3394141	Bromide Calcium	U	0.2 120,000	mg/L	9/25/2003	Regular Sample	IRRIGON MW DB-4 QA (UMA 267)
UMA267	3394141	Chloride		77.4	ug/L	9/25/2003	Regular Sample Regular Sample	IRRIGON MW DB-4 QA (UMA 267)
UMA267	3394141	Fluoride		0.242	mg/L mg/L	9/25/2003	Regular Sample	IRRIGON MW DB-4 QA (UMA 267)
UMA267	3394141	Iron		18	ug/L	9/25/2003	Regular Sample	IRRIGON MW DB-4 QA (UMA 207)
UMA267	3394141	Magnesium		31,000	ug/L ug/L	9/25/2003	Regular Sample	IRRIGON MW DB-4 QA (UMA 267)
UMA267	3394141	Magnesium Manganese		591	ug/L ug/L	9/25/2003	Regular Sample	IRRIGON MW DB-4 QA (UMA 267)
UMA267	3394141	Nitrate+Nitrite as N		29.9	mg/L	9/25/2003	Regular Sample	IRRIGON MW DB-4 QA (UMA 267)
UMA267	3394141	Perchlorate	J	1.14	ug/L	9/25/2003	Regular Sample	IRRIGON MW DB-4 QA (UMA 207)
UMA267	3394141	Phosphorus, total	Ť	0.535	mg/L	9/25/2003	Regular Sample	IRRIGON MW DB-4 QA (UMA 207)
UMA267	3394141	Potassium	1	14,200	ug/L	9/25/2003	Regular Sample	IRRIGON MW DB-4 QA (UMA 267)
UMA267	3394141	Sodium		81,000	ug/L	9/25/2003	Regular Sample	IRRIGON MW DB-4 QA (UMA 267)
UMA267	3394141	Sulfate		79.8	mg/L	9/25/2003	Regular Sample	IRRIGON MW DB-4 QA (UMA 267)
UMA268	3394142	Ammonia (NH3+NH4) as N		0.178	mg/L	9/25/2003	Regular Sample	IRRIGON MW DC (UMA 268)
UMA268	3394142	Bromide	U	0.2	mg/L	9/25/2003	Regular Sample	IRRIGON MW DC (UMA 268)
UMA268	3394142	Calcium		119,000	ug/L	9/25/2003	Regular Sample	IRRIGON MW DC (UMA 268)
UMA268	3394142	Chloride		63.4	mg/L	9/25/2003	Regular Sample	IRRIGON MW DC (UMA 268)
UMA268	3394142	Fluoride		0.197	mg/L	9/25/2003	Regular Sample	IRRIGON MW DC (UMA 268)
UMA268	3394142	Iron		123	ug/L	9/25/2003	Regular Sample	IRRIGON MW DC (UMA 268)
UMA268	3394142	Magnesium		32,800	ug/L	9/25/2003	Regular Sample	IRRIGON MW DC (UMA 268)
UMA268	3394142	Manganese		136	ug/L	9/25/2003	Regular Sample	IRRIGON MW DC (UMA 268)
UMA268	3394142	Nitrate+Nitrite as N		30.4	mg/L	9/25/2003	Regular Sample	IRRIGON MW DC (UMA 268)
UMA268	3394142	Perchlorate	U	1	ug/L	9/25/2003	Regular Sample	IRRIGON MW DC (UMA 268)
UMA268	3394142	Phosphorus, total		0.148	mg/L	9/25/2003	Regular Sample	IRRIGON MW DC (UMA 268)
UMA268	3394142	Potassium		12,900	ug/L	9/25/2003	Regular Sample	IRRIGON MW DC (UMA 268)
UMA268	3394142	Sodium		66,400	ug/L	9/25/2003	Regular Sample	IRRIGON MW DC (UMA 268)
UMA268	3394142	Sulfate		78	mg/L	9/25/2003	Regular Sample	IRRIGON MW DC (UMA 268)
UMA198	3384323	Ammonia (NH3+NH4) as N	U	0.1	mg/L	9/17/2003	Regular Sample	UMA 198 LAMB WESTON WELL #1
UMA198	3384323	Calcium		75,700	ug/L	9/17/2003	Regular Sample	UMA 198 LAMB WESTON WELL #1
UMA198	3384323	Iron		55	ug/L	9/17/2003	Regular Sample	UMA 198 LAMB WESTON WELL #1
UMA198	3384323	Magnesium		42,200	ug/L	9/17/2003	Regular Sample	UMA 198 LAMB WESTON WELL #1
UMA198	3384323	Manganese		6.6	ug/L	9/17/2003	Regular Sample	UMA 198 LAMB WESTON WELL #1
UMA198	3384323	Nitrate+Nitrite as N		31.2	mg/L	9/17/2003	Regular Sample	UMA 198 LAMB WESTON WELL #1
UMA198	3384323	Phosphorus, total		0.0143	mg/L	9/17/2003	Regular Sample	UMA 198 LAMB WESTON WELL #1
UMA198	3384323	Potassium		4,260	ug/L	9/17/2003	Regular Sample	UMA 198 LAMB WESTON WELL #1
UMA198	3384323	Sodium		54,500	ug/L	9/17/2003	Regular Sample	UMA 198 LAMB WESTON WELL #1
UMA198	3394072	Bromide	U	0.2	mg/L	9/23/2003	Regular Sample	LAMB WESTON WELL #1 UMA 198
UMA198	3394072	Chloride		63.1 0.154	mg/L	9/23/2003	Regular Sample	LAMB WESTON WELL #1 UMA 198
UMA198 UMA198	3394072 3394072	Fluoride		0.154	mg/L	9/23/2003	Regular Sample Duplicate	LAMB WESTON WELL #1 UMA 198
UMA198 UMA198	3394072 3394072	Perchlorate Perchlorate		3.34 3.36	ug/L	9/23/2003	Regular Sample	LAMB WESTON WELL #1 UMA 198 LAMB WESTON WELL #1 UMA 198
UMA198 UMA198	3394072	Sulfate	ł	3.36	ug/L mg/L	9/23/2003	Regular Sample	LAMB WESTON WELL #1 UMA 198
UMA234	3384389	Ammonia (NH3+NH4) as N	U	0.1	mg/L	9/16/2003	Regular Sample	LAMB-WESTON WELL #1 0MA 198 LAMB-WESTON NORTH FARM MW-3
UMA234	3384389	Bromide	U	0.1	mg/L	9/16/2003	Regular Sample	LAMB-WESTON NORTH FARM MW-3
UMA234	3384389	Calcium		20,600	ug/L	0/40/0000	Regular Sample	LAMB-WESTON NORTH FARM MW-3
UMA234	3384389	Chloride		20,000	mg/L		Regular Sample	LAMB-WESTON NORTH FARM MW-3
UMA234	3384389	Fluoride		0.413	mg/L	9/16/2003	Regular Sample	LAMB-WESTON NORTH FARM MW-3
UMA234	3384389	Iron		37.1	ug/L	9/16/2003	Regular Sample	LAMB-WESTON NORTH FARM MW-3
UMA234	3384389	Magnesium	1	11,500	ug/L	9/16/2003	Regular Sample	LAMB-WESTON NORTH FARM MW-3
UMA234	3384389	Manganese	1	1.6	ug/L	9/16/2003	Regular Sample	LAMB-WESTON NORTH FARM MW-3
UMA234	3384389	Nitrate+Nitrite as N	1	7.98	mg/L	9/16/2003	Regular Sample	LAMB-WESTON NORTH FARM MW-3
UMA234	3384389	Perchlorate	l	5.18	ug/L	9/16/2003	Regular Sample	LAMB-WESTON NORTH FARM MW-3
UMA234	3384389	Perchlorate	l	5.35	ug/L		Duplicate	LAMB-WESTON NORTH FARM MW-3
UMA234	3384389	Phosphorus, total	U	0.01	mg/L	9/16/2003	Regular Sample	LAMB-WESTON NORTH FARM MW-3
UMA234	3384389	Potassium		3,920	ug/L	9/16/2003	Regular Sample	LAMB-WESTON NORTH FARM MW-3
UMA234	3384389	Sodium		45,300	ug/L	9/16/2003	Regular Sample	LAMB-WESTON NORTH FARM MW-3
UMA234	3384389	Sulfate		14.8	mg/L	9/16/2003	Regular Sample	LAMB-WESTON NORTH FARM MW-3
UMA235	3384390	Ammonia (NH3+NH4) as N	U	0.1	mg/L	9/16/2003	Regular Sample	LAMB-WESTON NORTH FARM MW-4
UMA235	3384390	Bromide	U	0.2	mg/L	9/16/2003	Regular Sample	LAMB-WESTON NORTH FARM MW-4
UMA235	3384390	Calcium		36,000	ug/L	9/16/2003	Regular Sample	LAMB-WESTON NORTH FARM MW-4
UMA235	3384390	Calcium		36,100	ug/L		Duplicate	LAMB-WESTON NORTH FARM MW-4
UMA235	3384390	Chloride		42.9	mg/L	9/16/2003	Regular Sample	LAMB-WESTON NORTH FARM MW-4
UMA235	3384390	Fluoride		0.394	mg/L	9/16/2003	Regular Sample	LAMB-WESTON NORTH FARM MW-4
UMA235	3384390	Iron		53.7	ug/L		Duplicate	LAMB-WESTON NORTH FARM MW-4
UMA235	3384390	Iron		55	ug/L	9/16/2003	Regular Sample	LAMB-WESTON NORTH FARM MW-4
UMA235	3384390	Magnesium		18,700	ug/L		Duplicate	LAMB-WESTON NORTH FARM MW-4
UMA235	3384390	Magnesium		18,700	ug/L	9/16/2003	Regular Sample	LAMB-WESTON NORTH FARM MW-4
UMA235	3384390	Manganese		1.4	ug/L		Duplicate	LAMB-WESTON NORTH FARM MW-4
						0/40/0000		
UMA235	3384390	Manganese		1.4	ug/L	9/16/2003	Regular Sample	LAMB-WESTON NORTH FARM MW-4
	3384390 3384390	Manganese Nitrate+Nitrite as N		1.4 25.9	ug/L mg/L	9/16/2003	Regular Sample	LAMB-WESTON NORTH FARM MW-4 LAMB-WESTON NORTH FARM MW-4

Appendix 1
Sample Results
2003 LUB GWMA Synoptic Sampling Event Report

			2003 LUB	GWMA S	ynoptic	Sam	oling Event		
и	lell ID	EPA Sample ID	Analyte Name	Qualifier	Result	Unit	Date Collected	Sample Type Description	Sample Description
U	MA235	3384390	Phosphorus, total	U	0.01	mg/L	9/16/2003	Regular Sample	LAMB-WESTON NORTH FARM MW-4
U	MA235	3384390	Potassium		4,460	ug/L	9/16/2003	Regular Sample	LAMB-WESTON NORTH FARM MW-4
	MA235	3384390	Potassium		4,490	ug/L		Duplicate	LAMB-WESTON NORTH FARM MW-4
	MA235	3384390	Sodium		41,300	ug/L	9/16/2003	Regular Sample	LAMB-WESTON NORTH FARM MW-4
	MA235 MA235	3384390 3384390	Sodium Sulfate		41,500 9.59	ug/L mg/L	9/16/2003	Duplicate Regular Sample	LAMB-WESTON NORTH FARM MW-4 LAMB-WESTON NORTH FARM MW-4
	MA236	3384393	Ammonia (NH3+NH4) as N		0.55	mg/L	9/16/2003	Regular Sample	LAMB-WESTON NORTH FARM MW-4
	MA236	3384393	Bromide	U	0.2	mg/L	9/16/2003	Regular Sample	LAMB-WESTON NORTH FARM MW-6
U	MA236	3384393	Calcium		22,500	ug/L	9/16/2003	Regular Sample	LAMB-WESTON NORTH FARM MW-6
	MA236	3384393	Chloride		24.9	mg/L	9/16/2003	Regular Sample	LAMB-WESTON NORTH FARM MW-6
	MA236	3384393	Fluoride		0.326	mg/L	9/16/2003	Regular Sample	LAMB-WESTON NORTH FARM MW-6
	MA236 MA236	3384393 3384393	Iron		1,330 11,000	ug/L	9/16/2003 9/16/2003	Regular Sample	LAMB-WESTON NORTH FARM MW-6 LAMB-WESTON NORTH FARM MW-6
	MA236	3384393	Magnesium Manganese		45.7	ug/L ug/L	9/16/2003	Regular Sample Regular Sample	LAMB-WESTON NORTH FARM MW-6
	MA236	3384393	Nitrate+Nitrite as N		8.11	mg/L	9/16/2003	Regular Sample	LAMB-WESTON NORTH FARM MW-6
	MA236	3384393	Perchlorate		2.96	ug/L	9/16/2003	Regular Sample	LAMB-WESTON NORTH FARM MW-6
	MA236	3384393	Phosphorus, total		0.186	mg/L	9/16/2003	Regular Sample	LAMB-WESTON NORTH FARM MW-6
	MA236	3384393	Potassium		6,410	ug/L	9/16/2003	Regular Sample	LAMB-WESTON NORTH FARM MW-6
	MA236	3384393	Sodium		59,900 11.4	ug/L	9/16/2003 9/16/2003	Regular Sample	LAMB-WESTON NORTH FARM MW-6
	MA236 MA236	3384393 3384394	Sulfate Ammonia (NH3+NH4) as N	U	0.1	mg/L mg/L	9/16/2003	Regular Sample Regular Sample	LAMB-WESTON NORTH FARM MW-6 LAMB-WESTON NORTH FARM MW-6 QA
	MA236	3384394	Bromide	U	0.2	mg/L	9/16/2003	Regular Sample	LAMB-WESTON NORTH FARM MW-6 QA
	MA236	3384394	Calcium	0	21,800	ug/L	9/16/2003	Regular Sample	LAMB-WESTON NORTH FARM MW-6 QA
	MA236	3384394	Chloride		25.3	mg/L	9/16/2003	Regular Sample	LAMB-WESTON NORTH FARM MW-6 QA
	MA236	3384394	Fluoride		0.338	mg/L	9/16/2003	Regular Sample	LAMB-WESTON NORTH FARM MW-6 QA
	MA236	3384394	Iron		1,210	ug/L	9/16/2003	Regular Sample	LAMB-WESTON NORTH FARM MW-6 QA
	MA236	3384394	Magnesium		10,600	ug/L	9/16/2003	Regular Sample	LAMB-WESTON NORTH FARM MW-6 QA
	MA236 MA236	3384394 3384394	Manganese Nitrate+Nitrite as N		33.8 8.21	ug/L mg/L	9/16/2003 9/16/2003	Regular Sample Regular Sample	LAMB-WESTON NORTH FARM MW-6 QA LAMB-WESTON NORTH FARM MW-6 QA
	MA236	3384394	Perchlorate		2.82	ug/L	9/16/2003	Regular Sample	LAMB-WESTON NORTH FARM MW-6 QA
	MA236	3384394	Phosphorus, total		0.165	mg/L	9/16/2003	Regular Sample	LAMB-WESTON NORTH FARM MW-6 QA
UI	MA236	3384394	Potassium		6,110	ug/L	9/16/2003	Regular Sample	LAMB-WESTON NORTH FARM MW-6 QA
	MA236	3384394	Sodium		60,300	ug/L	9/16/2003	Regular Sample	LAMB-WESTON NORTH FARM MW-6 QA
	MA236	3384394	Sulfate		11.6	mg/L	9/16/2003	Regular Sample	LAMB-WESTON NORTH FARM MW-6 QA
	MA237 MA237	3384392	Ammonia (NH3+NH4) as N Bromido	U	0.1	mg/L	9/16/2003	Regular Sample	LAMB-WESTON NORTH FARM MW-8
	MA237 MA237	3384392 3384392	Bromide Calcium		139,000	mg/L ug/L	9/16/2003 9/16/2003	Regular Sample Regular Sample	LAMB-WESTON NORTH FARM MW-8 LAMB-WESTON NORTH FARM MW-8
	MA237	3384392	Chloride		84.5	mg/L	9/16/2003	Regular Sample	LAMB-WESTON NORTH FARM MW-8
	MA237	3384392	Fluoride		0.308	mg/L	9/16/2003	Regular Sample	LAMB-WESTON NORTH FARM MW-8
	MA237	3384392	Iron		35.9	ug/L	9/16/2003	Regular Sample	LAMB-WESTON NORTH FARM MW-8
	MA237	3384392	Magnesium		64,600	ug/L	9/16/2003	Regular Sample	LAMB-WESTON NORTH FARM MW-8
	MA237	3384392	Manganese		5.8	ug/L	9/16/2003 9/16/2003	Regular Sample	LAMB-WESTON NORTH FARM MW-8 LAMB-WESTON NORTH FARM MW-8
	MA237 MA237	3384392 3384392	Nitrate+Nitrite as N Perchlorate		44.3 5.07	mg/L ug/L	9/10/2003	Regular Sample Duplicate	LAMB-WESTON NORTH FARM MW-8
	MA237	3384392	Perchlorate		5.19	ug/L	9/16/2003	Regular Sample	LAMB-WESTON NORTH FARM MW-8
	MA237	3384392	Phosphorus, total		0.0754	mg/L	9/16/2003	Regular Sample	LAMB-WESTON NORTH FARM MW-8
	MA237	3384392	Potassium		13,700	ug/L	9/16/2003	Regular Sample	LAMB-WESTON NORTH FARM MW-8
	MA237	3384392	Sodium		77,200	ug/L	9/16/2003	Regular Sample	LAMB-WESTON NORTH FARM MW-8
	MA237	3384392	Sulfate		85.7	mg/L	9/16/2003	Regular Sample	LAMB-WESTON NORTH FARM MW-8
	MA238 MA238	3384388 3384388	Ammonia (NH3+NH4) as N Bromide	UU	0.1	mg/L mg/L	9/16/2003 9/16/2003	Regular Sample Regular Sample	LAMB-WESTON NORTH FARM MW-10 LAMB-WESTON NORTH FARM MW-10
	MA238	3384388	Calcium	0	128,000	ug/L	9/16/2003	Regular Sample	LAMB-WESTON NORTH FARM MW-10
	MA238	3384388	Chloride		77.3	mg/L	9/16/2003	Regular Sample	LAMB-WESTON NORTH FARM MW-10
	MA238	3384388	Fluoride		0.0853	mg/L	9/16/2003	Regular Sample	LAMB-WESTON NORTH FARM MW-10
	MA238	3384388	Iron		716	ug/L	9/16/2003	Regular Sample	LAMB-WESTON NORTH FARM MW-10
	MA238 MA238	3384388	Magnesium		82,900	ug/L	9/16/2003	Regular Sample	LAMB-WESTON NORTH FARM MW-10 LAMB-WESTON NORTH FARM MW-10
	MA238 MA238	3384388 3384388	Manganese Nitrate+Nitrite as N		39.2 46.3	ug/L mg/L	9/16/2003 9/16/2003	Regular Sample Regular Sample	LAMB-WESTON NORTH FARM MW-10 LAMB-WESTON NORTH FARM MW-10
	MA238	3384388	Perchlorate	J	1.87	ug/L	9/16/2003	Regular Sample	LAMB-WESTON NORTH FARM MW-10
	MA238	3384388	Phosphorus, total	-	0.214	mg/L	9/16/2003	Regular Sample	LAMB-WESTON NORTH FARM MW-10
	MA238	3384388	Potassium		5,240	ug/L	9/16/2003	Regular Sample	LAMB-WESTON NORTH FARM MW-10
	MA238	3384388	Sodium		25,100	ug/L	9/16/2003	Regular Sample	LAMB-WESTON NORTH FARM MW-10
	MA238	3384388	Sulfate		39.6	mg/L	9/16/2003	Regular Sample	LAMB-WESTON NORTH FARM MW-10 LAMB-WESTON MADISON RANCH MW-4A
	MA239 MA239	3384405 3384405	Ammonia (NH3+NH4) as N Bromide		0.252	mg/L mg/l	9/18/2003 9/18/2003	Regular Sample	
	MA239 MA239	3384405	Bromide	U	0.2 36,300	mg/L ug/L	9/18/2003 9/18/2003	Regular Sample Regular Sample	LAMB-WESTON MADISON RANCH MW-4A LAMB-WESTON MADISON RANCH MW-4A
	MA239	3384405	Chloride		11.5	mg/L	9/18/2003	Regular Sample	LAMB-WESTON MADISON RANCH MW-4A
U	MA239	3384405	Fluoride		0.231	mg/L	9/18/2003	Regular Sample	LAMB-WESTON MADISON RANCH MW-4A
	MA239	3384405	Iron		207	ug/L	9/18/2003	Regular Sample	LAMB-WESTON MADISON RANCH MW-4A
	MA239	3384405	Magnesium		13,400	ug/L	9/18/2003	Regular Sample	LAMB-WESTON MADISON RANCH MW-4A
	MA239 MA239	3384405 3384405	Manganese Nitrate+Nitrite as N		8.5 0.816	ug/L	9/18/2003 9/18/2003	Regular Sample Regular Sample	LAMB-WESTON MADISON RANCH MW-4A LAMB-WESTON MADISON RANCH MW-4A
	MA239 MA239	3384405	Perchlorate	U	0.816	mg/L ug/L	9/18/2003	Regular Sample	LAMB-WESTON MADISON RANCH MW-4A
	MA239	3384405	Phosphorus, total	-	0.0602	mg/L	9/18/2003	Regular Sample	LAMB-WESTON MADISON RANCH MW-4A
	MA239	3384405	Potassium		3,330	ug/L	9/18/2003	Regular Sample	LAMB-WESTON MADISON RANCH MW-4A
	MA239	3384405	Sodium		15,900	ug/L	9/18/2003	Regular Sample	LAMB-WESTON MADISON RANCH MW-4A
	MA239	3384405	Sulfate		24	mg/L	9/18/2003	Regular Sample	LAMB-WESTON MADISON RANCH MW-4A
	MA240	3384406	Ammonia (NH3+NH4) as N Bromide	U	0.1	mg/L	9/18/2003	Regular Sample Regular Sample	LAMB-WESTON MADISON RANCH MW-3
	MA240 MA240	3384406 3384406	Calcium		1.35 125,000	mg/L ug/L	9/18/2003 9/18/2003	Regular Sample Regular Sample	LAMB-WESTON MADISON RANCH MW-3 LAMB-WESTON MADISON RANCH MW-3
	MA240 MA240	3384406	Chloride		125,000	mg/L	9/18/2003	Regular Sample	LAMB-WESTON MADISON RANCH MW-3
	MA240	3384406	Fluoride	İ	0.654	mg/L	9/18/2003	Regular Sample	LAMB-WESTON MADISON RANCH MW-3
U	MA240	3384406	Iron		201	ug/L	9/18/2003	Regular Sample	LAMB-WESTON MADISON RANCH MW-3
	MA240	3384406	Magnesium		28,400	ug/L	9/18/2003	Regular Sample	LAMB-WESTON MADISON RANCH MW-3
	MA240	3384406	Manganese		11.7	ug/L	9/18/2003	Regular Sample	LAMB-WESTON MADISON RANCH MW-3
i U	MA240	3384406	Nitrate+Nitrite as N		4.23 4.39	mg/L mg/L	9/18/2003	Duplicate Regular Sample	LAMB-WESTON MADISON RANCH MW-3 LAMB-WESTON MADISON RANCH MW-3
	14240						9/10/2003	Regular Sample	LAWD-WESTUN WAUSUN KANCH MW-3
UI	MA240 MA240	3384406 3384406	Nitrate+Nitrite as N Perchlorate						
UI	MA240	3384406	Perchlorate		6.98	ug/L	9/18/2003	Regular Sample	LAMB-WESTON MADISON RANCH MW-3
UI UI UI									

		2003 LUE				Date	Sample Type	
Well ID	EPA Sample ID	Analyte Name	Qualifier	Result	Unit	Collected	Description	Sample Description
UMA240	3384406	Sulfate		159	mg/L	9/18/2003	Regular Sample	LAMB-WESTON MADISON RANCH MW-
UMA241	3394163	Ammonia (NH3+NH4) as N	U	0.1	mg/L		Duplicate	LAMB-WESTON MADISON RANCH MW-
UMA241	3394163	Ammonia (NH3+NH4) as N	U	0.1	mg/L	9/24/2003	Regular Sample	LAMB-WESTON MADISON RANCH MW-
UMA241	3394163	Bromide		0.316	mg/L	9/24/2003	Regular Sample	LAMB-WESTON MADISON RANCH MW-
UMA241	3394163	Calcium		23,900	ug/L	9/24/2003	Regular Sample	LAMB-WESTON MADISON RANCH MW-
UMA241	3394163	Chloride		5.42	mg/L	9/24/2003	Regular Sample	LAMB-WESTON MADISON RANCH MW-
UMA241	3394163	Fluoride		0.223	mg/L	9/24/2003	Regular Sample	LAMB-WESTON MADISON RANCH MW-
UMA241	3394163	Iron		611	ug/L	9/24/2003	Regular Sample	LAMB-WESTON MADISON RANCH MW-
UMA241	3394163	Magnesium		7,410	ug/L	9/24/2003	Regular Sample	LAMB-WESTON MADISON RANCH MW
UMA241	3394163	Manganese		46.4	ug/L	9/24/2003	Regular Sample	LAMB-WESTON MADISON RANCH MW
UMA241	3394163	Nitrate+Nitrite as N		0.181	mg/L	9/24/2003	Regular Sample	LAMB-WESTON MADISON RANCH MW
UMA241 UMA241	3394163	Perchlorate	U	1	ug/L	9/24/2003	Regular Sample	LAMB-WESTON MADISON RANCH MW
UMA241 UMA241	3394163 3394163	Phosphorus, total		0.204 5,360	mg/L	9/24/2003 9/24/2003	Regular Sample Regular Sample	LAMB-WESTON MADISON RANCH MW- LAMB-WESTON MADISON RANCH MW-
UMA241	3394163	Potassium Sodium		21,200	ug/L	9/24/2003		LAMB-WESTON MADISON RANCH MW
UMA241 UMA241	3394163	Sulfate		6.79	ug/L mg/L	9/24/2003	Regular Sample Regular Sample	LAMB-WESTON MADISON RANCH MW
UMA241 UMA242	3384407	Ammonia (NH3+NH4) as N	U	0.19		9/24/2003	Regular Sample	LAMB-WESTON MADISON RANCH MW-
UMA242	3384407	Bromide	U	0.1	mg/L mg/L	9/18/2003	Regular Sample	LAMB-WESTON MADISON RANCH MW
UMA242	3384407	Calcium	0	61,800	ug/L	9/18/2003	Regular Sample	LAMB-WESTON MADISON RANCH MW
UMA242	3384407	Chloride		22.1	mg/L	9/18/2003	Regular Sample	LAMB-WESTON MADISON RANCH MW
UMA242	3384407	Fluoride		0.272	mg/L	9/18/2003	Regular Sample	LAMB-WESTON MADISON RANCH MW
UMA242	3384407	Iron		22.8	ug/L	9/18/2003	Regular Sample	LAMB-WESTON MADISON RANCH MW
UMA242	3384407	Magnesium		22.0	ug/L ug/L	9/18/2003	Regular Sample	LAMB-WESTON MADISON RANCH MW
UMA242	3384407	Magnesian		1.2	ug/L	9/18/2003	Regular Sample	LAMB-WESTON MADISON RANCH MW
UMA242	3384407	Nitrate+Nitrite as N		5.79	mg/L	9/18/2003	Regular Sample	LAMB-WESTON MADISON RANCH MW
UMA242	3384407	Perchlorate	U	1	ug/L	9/18/2003	Regular Sample	LAMB-WESTON MADISON RANCH MW
UMA242	3384407	Phosphorus, total	-	0.108	mg/L	9/18/2003	Regular Sample	LAMB-WESTON MADISON RANCH MW
UMA242	3384407	Potassium		6,740	ug/L	9/18/2003	Regular Sample	LAMB-WESTON MADISON RANCH MW
UMA242	3384407	Sodium		73,800	ug/L	9/18/2003	Regular Sample	LAMB-WESTON MADISON RANCH MW
UMA242	3384407	Sulfate		49.6	mg/L	9/18/2003	Regular Sample	LAMB-WESTON MADISON RANCH MW
UMA243	3384391	Ammonia (NH3+NH4) as N	U	0.1	mg/L	9/16/2003	Regular Sample	LAMB-WESTON NORTH FARM MW-5
UMA243	3384391	Bromide	U	0.2	mg/L	9/16/2003	Regular Sample	LAMB-WESTON NORTH FARM MW-5
UMA243	3384391	Calcium		54,400	ug/L	9/16/2003	Regular Sample	LAMB-WESTON NORTH FARM MW-5
UMA243	3384391	Chloride		32.6	mg/L	9/16/2003	Regular Sample	LAMB-WESTON NORTH FARM MW-5
UMA243	3384391	Fluoride		0.284	mg/L	9/16/2003	Regular Sample	LAMB-WESTON NORTH FARM MW-5
UMA243	3384391	Iron		1,670	ug/L	9/16/2003	Regular Sample	LAMB-WESTON NORTH FARM MW-5
UMA243	3384391	Magnesium		41,700	ug/L	9/16/2003	Regular Sample	LAMB-WESTON NORTH FARM MW-5
UMA243	3384391	Manganese		9.2	ug/L	9/16/2003	Regular Sample	LAMB-WESTON NORTH FARM MW-5
UMA243	3384391	Nitrate+Nitrite as N		29.1	mg/L		Duplicate	LAMB-WESTON NORTH FARM MW-5
UMA243	3384391	Nitrate+Nitrite as N		29.7	mg/L	9/16/2003	Regular Sample	LAMB-WESTON NORTH FARM MW-5
UMA243	3384391	Perchlorate		2.11	ug/L		Duplicate	LAMB-WESTON NORTH FARM MW-5
UMA243	3384391	Perchlorate		2.21	ug/L	9/16/2003	Regular Sample	LAMB-WESTON NORTH FARM MW-5
UMA243	3384391	Phosphorus, total		0.0109	mg/L		Duplicate	LAMB-WESTON NORTH FARM MW-5
UMA243	3384391	Phosphorus, total		0.011	mg/L	9/16/2003	Regular Sample	LAMB-WESTON NORTH FARM MW-5
UMA243	3384391	Potassium		4,160	ug/L	9/16/2003	Regular Sample	LAMB-WESTON NORTH FARM MW-5
UMA243 UMA243	3384391 3384391	Sodium Sulfate		23,600 35.5	ug/L	9/16/2003 9/16/2003	Regular Sample	LAMB-WESTON NORTH FARM MW-5 LAMB-WESTON NORTH FARM MW-5
UMA271	3404201	Ammonia (NH3+NH4) as N	U	0.1	mg/L mg/L	9/29/2003	Regular Sample Regular Sample	PGE WELL #107
UMA271	3404201	Bromide	0	0.1	mg/L	9/29/2003	Regular Sample	PGE WELL #107
UMA271	3404201	Calcium		146,000	ug/L	9/29/2003	Regular Sample	PGE WELL #107
UMA271	3404201	Chloride		140,000	mg/L	9/29/2003	Regular Sample	PGE WELL #107
UMA271	3404201	Fluoride		0.353	mg/L	9/29/2003	Regular Sample	PGE WELL #107
UMA271	3404201	Iron		24.1	ug/L	9/29/2003	Regular Sample	PGE WELL #107
UMA271	3404201	Magnesium		78,000	ug/L	9/29/2003	Regular Sample	PGE WELL #107
UMA271	3404201	Manganese	U	1	ug/L	9/29/2003	Regular Sample	PGE WELL #107
UMA271	3404201	Nitrate+Nitrite as N	-	36.4	mg/L	9/29/2003	Regular Sample	PGE WELL #107
UMA271	3404201	Perchlorate		6.4	ug/L	9/29/2003	Regular Sample	PGE WELL #107
UMA271	3404201	Phosphorus, total		0.0187	mg/L	9/29/2003	Regular Sample	PGE WELL #107
UMA271	3404201	Potassium		5,740	ug/L	9/29/2003	Regular Sample	PGE WELL #107
UMA271	3404201	Sodium		71,000	ug/L	9/29/2003	Regular Sample	PGE WELL #107
UMA271	3404201	Sulfate		166	mg/L	9/29/2003	Regular Sample	PGE WELL #107
UMA272	3404200	Ammonia (NH3+NH4) as N	U	0.1	mg/L		Duplicate	PGE WELL #1
UMA272	3404200	Ammonia (NH3+NH4) as N	U	0.1	mg/L	9/29/2003	Regular Sample	PGE WELL #1
UMA272	3404200	Bromide		0.275	mg/L	9/29/2003	Regular Sample	PGE WELL #1
UMA272	3404200	Bromide		0.277	mg/L		Duplicate	PGE WELL #1
UMA272	3404200	Calcium		11,100	ug/L	9/29/2003	Regular Sample	PGE WELL #1
UMA272	3404200	Chloride		35	mg/L	9/29/2003	Regular Sample	PGE WELL #1
UMA272	3404200	Chloride		36.6	mg/L		Duplicate	PGE WELL #1
UMA272	3404200	Fluoride	L	1.44	mg/L	9/29/2003	Regular Sample	PGE WELL #1
UMA272	3404200	Fluoride		1.51	mg/L	0/00/2022	Duplicate	PGE WELL #1
UMA272	3404200	Iron		273	ug/L	9/29/2003	Regular Sample	PGE WELL #1
UMA272	3404200	Magnesium		5,740	ug/L	9/29/2003	Regular Sample	PGE WELL #1
UMA272 UMA272	3404200 3404200	Manganese Nitrate+Nitrite as N	U	60.5 0.05	ug/L	9/29/2003 9/29/2003	Regular Sample	PGE WELL #1 PGE WELL #1
UMA272 UMA272	3404200 3404200	Nitrate+Nitrite as N Perchlorate	U	0.05	mg/L	9/29/2003 9/29/2003	Regular Sample Regular Sample	PGE WELL #1 PGE WELL #1
UMA272 UMA272	3404200	Perchiorate Phosphorus, total	0	0.012	ug/L mg/L	9/29/2003	Regular Sample	PGE WELL #1 PGE WELL #1
UMA272	3404200	Potassium		12,400	ug/L	9/29/2003	Regular Sample	PGE WELL #1
UMA272	3404200	Sodium		83,000	ug/L	9/29/2003	Regular Sample	PGE WELL #1
UMA272	3404200	Sulfate		4.6	mg/L	9/29/2003	Regular Sample	PGE WELL #1
UMA272	3404200	Sulfate		4.0	mg/L	0,20/2000	Duplicate	PGE WELL #1
UMA273	3404202	Ammonia (NH3+NH4) as N	U	0.1	mg/L	9/29/2003	Regular Sample	PGE WELL #104
UMA273	3404202	Bromide	U	0.2	mg/L	9/29/2003	Regular Sample	PGE WELL #104
UMA273	3404202	Calcium	J	74,500	ug/L	9/29/2003	Regular Sample	PGE WELL #104
UMA273	3404202	Chloride		68.6	mg/L	9/29/2003	Regular Sample	PGE WELL #104
UMA273	3404202	Fluoride		0.353	mg/L	9/29/2003	Regular Sample	PGE WELL #104
UMA273	3404202	Iron		26.9	ug/L	9/29/2003	Regular Sample	PGE WELL #104
UMA273	3404202	Magnesium		61,100	ug/L	9/29/2003	Regular Sample	PGE WELL #104
UMA273	3404202	Manganese	U	1	ug/L	9/29/2003	Regular Sample	PGE WELL #104
UMA273	3404202	Nitrate+Nitrite as N	-	32.5	mg/L	9/29/2003	Regular Sample	PGE WELL #104
UMA273	3404202	Perchlorate		2.28	ug/L	9/29/2003	Regular Sample	PGE WELL #104
UNIAZIS								

Appendix 1 Sample Results 2003 LUB GWMA Synoptic Sampling Event Report

Appendix 1
Sample Results
2003 LUB GWMA Synoptic Sampling Event Report

		2003 LUB	GWMA S	synoptic	Sam	pling Even		
Well ID	EPA Sample ID	Analyte Name	Qualifier	Result	Unit	Date	Sample Type	Sample Description
UMA273	3404202	Potassium		6,920	ug/l	<b>Collected</b> 9/29/2003	Description	PGE WELL #104
UMA273	3404202	Sodium		67,800	ug/L ug/L	9/29/2003	Regular Sample Regular Sample	PGE WELL #104 PGE WELL #104
UMA273	3404202	Sulfate		98.9	mg/L	9/29/2003	Regular Sample	PGE WELL #104
UMA274	3404203	Ammonia (NH3+NH4) as N	U	0.1	mg/L	9/29/2003	Regular Sample	PGE WELL #101
UMA274	3404203	Bromide	-	1.06	mg/L	9/29/2003	Regular Sample	PGE WELL #101
UMA274	3404203	Calcium		23,400	ug/L		Duplicate	PGE WELL #101
UMA274	3404203	Calcium		23,600	ug/L	9/29/2003	Regular Sample	PGE WELL #101
UMA274	3404203	Chloride		163	mg/L	9/29/2003	Regular Sample	PGE WELL #101
UMA274	3404203	Fluoride		0.484	mg/L	9/29/2003	Regular Sample	PGE WELL #101
UMA274 UMA274	3404203 3404203	Iron Iron		2,180 2,180	ug/L ug/L	9/29/2003	Duplicate	PGE WELL #101 PGE WELL #101
UMA274	3404203	Magnesium		2,180	ug/L	9/29/2003	Regular Sample Duplicate	PGE WELL #101
UMA274	3404203	Magnesium		22,300	ug/L	9/29/2003	Regular Sample	PGE WELL #101
UMA274	3404203	Manganese		209	ug/L		Duplicate	PGE WELL #101
UMA274	3404203	Manganese		210	ug/L	9/29/2003	Regular Sample	PGE WELL #101
UMA274	3404203	Nitrate+Nitrite as N		0.0504	mg/L	9/29/2003	Regular Sample	PGE WELL #101
UMA274	3404203	Perchlorate	U	1	ug/L		Duplicate	PGE WELL #101
UMA274	3404203	Perchlorate	U	1	ug/L	9/29/2003	Regular Sample	PGE WELL #101
UMA274	3404203 3404203	Phosphorus, total		0.0151	mg/L	9/29/2003	Regular Sample	PGE WELL #101
UMA274 UMA274	3404203	Potassium Potassium		9,570 9,600	ug/L ug/L	9/29/2003	Duplicate Regular Sample	PGE WELL #101 PGE WELL #101
UMA274	3404203	Sodium		238,000	ug/L	3/23/2003	Duplicate	PGE WELL #101
UMA274	3404203	Sodium		240,000	ug/L	9/29/2003	Regular Sample	PGE WELL #101
UMA274	3404203	Sulfate		222	mg/L	9/29/2003	Regular Sample	PGE WELL #101
Simplot HL-3	3394175	Ammonia (NH3+NH4) as N	U	0.1	mg/L	9/26/2003	Regular Sample	SIMPLOT HL-3
Simplot HL-3	3394175	Bromide		0.548	mg/L	9/26/2003	Regular Sample	SIMPLOT HL-3
Simplot HL-3	3394175	Calcium		94,600	ug/L	9/26/2003	Regular Sample	SIMPLOT HL-3
Simplot HL-3	3394175	Chloride		67.7	mg/L	9/26/2003	Regular Sample	SIMPLOT HL-3
Simplot HL-3 Simplot HL-3	3394175 3394175	Fluoride		0.141	mg/L ug/L	9/26/2003 9/26/2003	Regular Sample Regular Sample	SIMPLOT HL-3 SIMPLOT HL-3
Simplot HL-3 Simplot HL-3	3394175	Iron Magnesium		29,500	ug/L ug/L	9/26/2003	Regular Sample	SIMPLOT HL-3 SIMPLOT HL-3
Simplot HL-3	3394175	Magnese		3.1	ug/L ug/L	9/26/2003	Regular Sample	SIMPLOT HL-3
Simplot HL-3	3394175	Nitrate+Nitrite as N		11	mg/L	9/26/2003	Regular Sample	SIMPLOT HL-3
Simplot HL-3	3394175	Perchlorate	J	1.66	ug/L	9/26/2003	Regular Sample	SIMPLOT HL-3
Simplot HL-3	3394175	Phosphorus, total		0.0742	mg/L	9/26/2003	Regular Sample	SIMPLOT HL-3
Simplot HL-3	3394175	Potassium		5,370	ug/L	9/26/2003	Regular Sample	SIMPLOT HL-3
Simplot HL-3	3394175	Sodium		43,400	ug/L	9/26/2003	Regular Sample	SIMPLOT HL-3
Simplot HL-3 Simplot HL-4	3394175	Sulfate	U	93	mg/L	9/26/2003	Regular Sample	SIMPLOT HL-3
Simplot HL-4 Simplot HL-4	3394177 3394177	Ammonia (NH3+NH4) as N Calcium	U	0.1 87,200	mg/L ug/L	9/26/2003 9/26/2003	Regular Sample Regular Sample	SIMPLOT HL-4 SIMPLOT HL-4
Simplot HL-4	3394177	Iron		386	ug/L	9/26/2003	Regular Sample	SIMPLOT HL-4
Simplot HL-4	3394177	Magnesium		48,200	ug/L	9/26/2003	Regular Sample	SIMPLOT HL-4
Simplot HL-4	3394177	Manganese		6.4	ug/L	9/26/2003	Regular Sample	SIMPLOT HL-4
Simplot HL-4	3394177	Nitrate+Nitrite as N		4.71	mg/L	9/26/2003	Regular Sample	SIMPLOT HL-4
Simplot HL-4	3394177	Phosphorus, total		0.0828	mg/L	9/26/2003	Regular Sample	SIMPLOT HL-4
Simplot HL-4	3394177	Potassium		3,510	ug/L	9/26/2003	Regular Sample	SIMPLOT HL-4
Simplet HL-4	3394177 3394176	Sodium Ammonia (NH3+NH4) as N	U	220,000	ug/L	9/26/2003 9/26/2003	Regular Sample	SIMPLOT HL-4 SIMPLOT HL-5
Simplot HL-5 Simplot HL-5	3394176	Bromide	U	0.1	mg/L mg/L	9/26/2003	Regular Sample Regular Sample	SIMPLOT HL-5
Simplot HL-5	3394176	Calcium		112,000	ug/L	9/26/2003	Regular Sample	SIMPLOT HL-5
Simplot HL-5	3394176	Chloride		93	mg/L	9/26/2003	Regular Sample	SIMPLOT HL-5
Simplot HL-5	3394176	Fluoride		0.312	mg/L	9/26/2003	Regular Sample	SIMPLOT HL-5
Simplot HL-5	3394176	Iron		113	ug/L	9/26/2003	Regular Sample	SIMPLOT HL-5
Simplot HL-5	3394176	Magnesium		34,300	ug/L	9/26/2003	Regular Sample	SIMPLOT HL-5
Simplot HL-5	3394176	Manganese		4.1	ug/L	9/26/2003	Regular Sample	SIMPLOT HL-5
Simplot HL-5 Simplot HL-5	3394176 3394176	Nitrate+Nitrite as N Perchlorate		32.3 4.44	mg/L ug/L	9/26/2003 9/26/2003	Regular Sample Regular Sample	SIMPLOT HL-5 SIMPLOT HL-5
Simplot HL-5	3394176	Phosphorus, total		0.0401	mg/L	9/26/2003	Regular Sample	SIMPLOT HL-5
Simplot HL-5	3394176	Potassium		4,550	ug/L	9/26/2003	Regular Sample	SIMPLOT HL-5
Simplot HL-5	3394176	Sodium		160,000	ug/L	9/26/2003	Regular Sample	SIMPLOT HL-5
Simplot HL-5	3394176	Sulfate		172	mg/L	9/26/2003	Regular Sample	SIMPLOT HL-5
Simplot L-11	3394178	Ammonia (NH3+NH4) as N	U	0.1	mg/L	9/26/2003	Regular Sample	SIMPLOT L-11
Simplot L-11	3394178	Bromide		1.48	mg/L	9/26/2003	Regular Sample	SIMPLOT L-11
Simplot L-11	3394178	Calcium		114,000	ug/L	9/26/2003	Regular Sample	SIMPLOT L-11
Simplot L-11	3394178	Chloride		200	mg/L	9/26/2003	Regular Sample	SIMPLOT L-11
Simplot L-11 Simplot L-11	3394178 3394178	Fluoride		0.775 2,330	mg/L ug/L	9/26/2003 9/26/2003	Regular Sample Regular Sample	SIMPLOT L-11 SIMPLOT L-11
Simplot L-11 Simplot L-11	3394178	Magnesium		47,100	ug/L ug/L	9/26/2003	Regular Sample	SIMPLOT L-11
Simplot L-11	3394178	Manganese		98.3	ug/L	9/26/2003	Regular Sample	SIMPLOT L-11
Simplot L-11	3394178	Nitrate+Nitrite as N		12.8	mg/L	9/26/2003	Regular Sample	SIMPLOT L-11
Simplot L-11	3394178	Perchlorate		13.4	ug/L	9/26/2003	Regular Sample	SIMPLOT L-11
Simplot L-11	3394178	Phosphorus, total		0.573	mg/L	9/26/2003	Regular Sample	SIMPLOT L-11
Simplot L-11	3394178	Potassium		6,570	ug/L	9/26/2003	Regular Sample	SIMPLOT L-11
Simplot L-11	3394178 3394178	Sodium Sulfate		84,500	ug/L	9/26/2003	Regular Sample	SIMPLOT L-11
Simplot L-11 Simplot L-6	3394178 3394174	Sulfate Ammonia (NH3+NH4) as N	U	148 0.1	mg/L	9/26/2003 9/26/2003	Regular Sample Regular Sample	SIMPLOT L-11 SIMPLOT L-6
Simplot L-6	3394174	Ammonia (NH3+NH4) as N Bromide	U	1.02	mg/L mg/L	9/26/2003	Regular Sample	SIMPLOT L-6 SIMPLOT L-6
Simplot L-6	3394174	Calcium		66,800	ug/L	9/26/2003	Regular Sample	SIMPLOT L-6
Simplot L-6	3394174	Chloride		114	mg/L	9/26/2003	Regular Sample	SIMPLOT L-6
Simplot L-6	3394174	Fluoride		0.694	mg/L	9/26/2003	Regular Sample	SIMPLOT L-6
Simplot L-6	3394174	Iron		140	ug/L	9/26/2003	Regular Sample	SIMPLOT L-6
Simplot L-6	3394174	Magnesium		29,800	ug/L	9/26/2003	Regular Sample	SIMPLOT L-6
Simplot L-6	3394174	Manganese		6.2	ug/L	9/26/2003	Regular Sample	SIMPLOT L-6
Simplot L-6	3394174	Nitrate+Nitrite as N		1.33	mg/L	9/26/2003	Regular Sample	SIMPLOT L-6
Simplot L-6	3394174 3394174	Perchlorate Phosphorus, total	U	1	ug/L	9/26/2003	Regular Sample	SIMPLOT L-6
Simplot L-6 Simplot L-6	3394174 3394174	Phosphorus, total Potassium		0.0366 8,880	mg/L ug/L	9/26/2003 9/26/2003	Regular Sample Regular Sample	SIMPLOT L-6 SIMPLOT L-6
Simplot L-6	3394174	Sodium		102,000	ug/L ug/L	9/26/2003	Regular Sample	SIMPLOT L-6
Simplot L-6	3394174	Sulfate		188	mg/L	9/26/2003	Regular Sample	SIMPLOT L-6
UMA058	3394067	Bromide	U	0.2	mg/L	9/23/2003	Regular Sample	SIMPLOT# 3 UMA 058
UMA058	3394067	Chloride	-	28.2	mg/L	9/23/2003	Regular Sample	SIMPLOT# 3 UMA 058

Appendix 1
Sample Results
2003 LUB GWMA Synoptic Sampling Event Report

		2003 LUB	<u> GWMA S</u>	ynoptic	Sam	pling Event		<b>.</b>
Well ID	EPA Sample ID	Analyte Name	Qualifier	Result	Unit	Date	Sample Type	Sample Description
UMA058	3394067	Fluoride		0.232	mg/L	<b>Collected</b> 9/23/2003	Description Regular Sample	SIMPLOT# 3 UMA 058
UMA058	3394067	Perchlorate	U	1	ug/L	9/23/2003	Regular Sample	SIMPLOT# 3 UMA 050
UMA058	3394067	Sulfate		27.5	mg/L	9/23/2003	Regular Sample	SIMPLOT# 3 UMA 058
UMA058	3394068	Bromide	U	0.2	mg/L	9/23/2003	Regular Sample	SIMPLOT# 3 UMA 058 QA
UMA058 UMA058	3394068 3394068	Chloride Fluoride		27.5 0.236	mg/L	9/23/2003 9/23/2003	Regular Sample	SIMPLOT# 3 UMA 058 QA SIMPLOT# 3 UMA 058 QA
UMA058	3394068	Perchlorate	U	0.230	mg/L ug/L	9/23/2003	Regular Sample Regular Sample	SIMPLOT# 3 UMA 058 QA
UMA058	3394068	Sulfate	0	27.8	mg/L	9/23/2003	Regular Sample	SIMPLOT# 3 UMA 058 QA
UMA245	3384396	Ammonia (NH3+NH4) as N		0.111	mg/L	9/17/2003	Regular Sample	SIMPLOT MW-11D
UMA245	3384396	Bromide	U	0.2	mg/L	9/17/2003	Regular Sample	SIMPLOT MW-11D
UMA245 UMA245	3384396	Calcium		29,600	ug/L	9/17/2003 9/17/2003	Regular Sample	SIMPLOT MW-11D SIMPLOT MW-11D
UMA245	3384396 3384396	Chloride Fluoride		6.11 0.266	mg/L mg/L	9/17/2003	Regular Sample Regular Sample	SIMPLOT MW-11D SIMPLOT MW-11D
UMA245	3384396	Iron	U	10	ug/L	9/17/2003	Regular Sample	SIMPLOT MW-11D
UMA245	3384396	Magnesium		10,400	ug/L	9/17/2003	Regular Sample	SIMPLOT MW-11D
UMA245	3384396	Manganese	U	1	ug/L	9/17/2003	Regular Sample	SIMPLOT MW-11D
UMA245 UMA245	3384396 3384396	Nitrate+Nitrite as N Perchlorate	U	1.04	mg/L ug/L	9/17/2003 9/17/2003	Regular Sample Regular Sample	SIMPLOT MW-11D SIMPLOT MW-11D
UMA245	3384396	Phosphorus, total	0	0.0536	mg/L	9/17/2003	Regular Sample	SIMPLOT MW-11D SIMPLOT MW-11D
UMA245	3384396	Potassium		4,160	ug/L	9/17/2003	Regular Sample	SIMPLOT MW-11D
UMA245	3384396	Sodium		17,100	ug/L	9/17/2003	Regular Sample	SIMPLOT MW-11D
UMA245	3384396	Sulfate		7.32	mg/L	9/17/2003	Regular Sample	SIMPLOT MW-11D
UMA246 UMA246	3384408 3384408	Ammonia (NH3+NH4) as N Bromide	U	0.1 0.68	mg/L mg/L	9/19/2003 9/19/2003	Regular Sample Regular Sample	SIMPLOT MW-13S SIMPLOT MW-13S
UMA246	3384408	Calcium		95,100	ug/L	9/19/2003	Regular Sample	SIMPLOT MW-13S
UMA246	3384408	Chloride		87.6	mg/L	9/19/2003	Regular Sample	SIMPLOT MW-13S
UMA246	3384408	Fluoride		0.233	mg/L	9/19/2003	Regular Sample	SIMPLOT MW-13S
UMA246 UMA246	3384408 3384408	Iron	U	10	ug/L	9/19/2003	Regular Sample	SIMPLOT MW-13S
UMA246 UMA246	3384408 3384408	Magnesium Manganese	U	<b>30,200</b>	ug/L ug/L	9/19/2003 9/19/2003	Regular Sample Regular Sample	SIMPLOT MW-13S SIMPLOT MW-13S
UMA246	3384408	Nitrate+Nitrite as N	5	15.9	mg/L	9/19/2003	Regular Sample	SIMPLOT MW-13S
UMA246	3384408	Perchlorate		4.58	ug/L		Duplicate	SIMPLOT MW-13S
UMA246	3384408	Perchlorate		4.76	ug/L	9/19/2003	Regular Sample	SIMPLOT MW-13S
UMA246 UMA246	3384408 3384408	Phosphorus, total Potassium		0.104 6,680	mg/L ug/L	9/19/2003 9/19/2003	Regular Sample Regular Sample	SIMPLOT MW-13S SIMPLOT MW-13S
UMA246	3384408	Sodium		30,700	ug/L ug/L	9/19/2003	Regular Sample	SIMPLOT MW-13S SIMPLOT MW-13S
UMA246	3384408	Sulfate		67.6	mg/L	9/19/2003	Regular Sample	SIMPLOT MW-13S
UMA247	3384409	Ammonia (NH3+NH4) as N	U	0.1	mg/L	9/19/2003	Regular Sample	SIMPLOT MW-13D
UMA247	3384409	Bromide	U	0.2	mg/L	9/19/2003	Regular Sample	SIMPLOT MW-13D
UMA247 UMA247	3384409 3384409	Calcium Chloride		41,300 15.5	ug/L mg/L	9/19/2003 9/19/2003	Regular Sample Regular Sample	SIMPLOT MW-13D SIMPLOT MW-13D
UMA247	3384409	Fluoride		0.207	mg/L	9/19/2003	Regular Sample	SIMPLOT MW-13D
UMA247	3384409	Iron	U	10	ug/L	9/19/2003	Regular Sample	SIMPLOT MW-13D
UMA247	3384409	Magnesium		14,800	ug/L	9/19/2003	Regular Sample	SIMPLOT MW-13D
UMA247 UMA247	3384409 3384409	Manganese Nitrate+Nitrite as N	U	1 1.73	ug/L	9/19/2003 9/19/2003	Regular Sample	SIMPLOT MW-13D SIMPLOT MW-13D
UMA247	3384409	Perchlorate	U	1.73	mg/L ug/L	9/19/2003	Regular Sample Regular Sample	SIMPLOT MW-13D SIMPLOT MW-13D
UMA247	3384409	Phosphorus, total		0.0528	mg/L	9/19/2003	Regular Sample	SIMPLOT MW-13D
UMA247	3384409	Potassium		5,780	ug/L	9/19/2003	Regular Sample	SIMPLOT MW-13D
UMA247	3384409	Sodium		23,400	ug/L	9/19/2003	Regular Sample	SIMPLOT MW-13D
UMA247	3384409 3384399	Sulfate Ammonia (NH3+NH4) as N		13.4 0.479	mg/L	9/19/2003 9/17/2003	Regular Sample	SIMPLOT MW-13D SIMPLOT MW-17
UMA248 UMA248	3384399	Bromide	U	0.479	mg/L mg/L	9/17/2003	Regular Sample Regular Sample	SIMPLOT MW-17 SIMPLOT MW-17
UMA248	3384399	Calcium	0	26,400	ug/L	9/17/2003	Regular Sample	SIMPLOT MW-17
UMA248	3384399	Chloride		17.7	mg/L	9/17/2003	Regular Sample	SIMPLOT MW-17
UMA248	3384399	Fluoride		0.242	mg/L	9/17/2003	Regular Sample	SIMPLOT MW-17
UMA248 UMA248	3384399 3384399	Iron Magnesium		6,330 11,000	ug/L ug/L	9/17/2003 9/17/2003	Regular Sample Regular Sample	SIMPLOT MW-17 SIMPLOT MW-17
UMA248	3384399	Magnese		874	ug/L	9/17/2003	Regular Sample	SIMPLOT MW-17
UMA248	3384399	Nitrate+Nitrite as N	U	0.02	mg/L	9/17/2003	Regular Sample	SIMPLOT MW-17
UMA248	3384399	Perchlorate	U	1	ug/L	9/17/2003	Regular Sample	SIMPLOT MW-17
UMA248 UMA248	3384399 3384399	Phosphorus, total Potassium		0.312 6,170	mg/L ug/L	9/17/2003 9/17/2003	Regular Sample Regular Sample	SIMPLOT MW-17 SIMPLOT MW-17
UMA248 UMA248	3384399	Sodium		26,200	ug/L ug/L	9/17/2003	Regular Sample	SIMPLOT MW-17 SIMPLOT MW-17
UMA248	3384399	Sulfate		9.83	mg/L	9/17/2003	Regular Sample	SIMPLOT MW-17
UMA249	3394172	Ammonia (NH3+NH4) as N	U	0.1	mg/L	9/25/2003	Regular Sample	SIMPLOT MW-31
UMA249	3394172	Bromide		0.245	mg/L	9/25/2003	Regular Sample	SIMPLOT MW-31
UMA249 UMA249	3394172 3394172	Calcium Chloride		45,800 37.5	ug/L	9/25/2003 9/25/2003	Regular Sample Regular Sample	SIMPLOT MW-31 SIMPLOT MW-31
UMA249 UMA249	3394172	Fluoride		0.377	mg/L mg/L	9/25/2003 9/25/2003	Regular Sample	SIMPLOT MW-31 SIMPLOT MW-31
UMA249	3394172	Iron		66.9	ug/L	9/25/2003	Regular Sample	SIMPLOT MW-31
UMA249	3394172	Magnesium		16,500	ug/L	9/25/2003	Regular Sample	SIMPLOT MW-31
UMA249	3394172	Manganese		2.3	ug/L	9/25/2003	Regular Sample	SIMPLOT MW-31
UMA249 UMA249	3394172 3394172	Nitrate+Nitrite as N Perchlorate	J	6.91 1.24	mg/L ug/L	9/25/2003 9/25/2003	Regular Sample Regular Sample	SIMPLOT MW-31 SIMPLOT MW-31
UMA249	3394172	Perchiorate Phosphorus, total	J	0.206	mg/L	9/25/2003	Regular Sample	SIMPLOT MW-31
UMA249	3394172	Potassium	İ	6,840	ug/L	9/25/2003	Regular Sample	SIMPLOT MW-31
UMA249	3394172	Sodium		36,700	ug/L	9/25/2003	Regular Sample	SIMPLOT MW-31
UMA249	3394172	Sulfate		38.8	mg/L	9/25/2003	Regular Sample	SIMPLOT MW-31
UMA250 UMA250	3384397 3384397	Ammonia (NH3+NH4) as N Bromide	U	0.1	mg/L mg/L	9/17/2003 9/17/2003	Regular Sample Regular Sample	SIMPLOT MW-12 SIMPLOT MW-12
UMA250	3384397	Calcium		94,100	ug/L	9/17/2003	Regular Sample	SIMPLOT MW-12 SIMPLOT MW-12
UMA250	3384397	Chloride		102	mg/L	9/17/2003	Regular Sample	SIMPLOT MW-12
UMA250	3384397	Fluoride		0.228	mg/L	9/17/2003	Regular Sample	SIMPLOT MW-12
UMA250	3384397	Iron		23.1	ug/L	9/17/2003	Regular Sample	SIMPLOT MW-12
UMA250 UMA250	3384397 3384397	Magnesium		35,000 12.8	ug/L	9/17/2003 9/17/2003	Regular Sample Regular Sample	SIMPLOT MW-12 SIMPLOT MW-12
UMA250	3384397 3384397	Manganese Nitrate+Nitrite as N		20.4	ug/L mg/L	9/17/2003	Regular Sample	SIMPLOT MW-12 SIMPLOT MW-12
UMA250	3384397	Perchlorate	U	1	ug/L	9/17/2003	Regular Sample	SIMPLOT MW-12
		Phosphorus, total				9/17/2003	Regular Sample	SIMPLOT MW-12
UMA250 UMA250	3384397 3384397	Potassium		0.303 9,910	mg/L ug/L	9/17/2003	Regular Sample	SIMPLOT MW-12 SIMPLOT MW-12

Appendix 1
Sample Results
2003 LUB GWMA Synoptic Sampling Event Report

Sample Results 2003 LUB GWMA Synoptic Sampling Event Report								
Well ID	EBA Somple ID			ſ ·		Date	Sample Type	Sample Description
	EPA Sample ID	Analyte Name	Qualifier	Result	Unit	Collected	Description	Sample Description
UMA250	3384397	Sodium		131,000	ug/L	9/17/2003	Regular Sample	SIMPLOT MW-12
UMA250	3384397	Sulfate		42.7	mg/L	9/17/2003	Regular Sample	SIMPLOT MW-12
UMA251	3384410 3384410	Ammonia (NH3+NH4) as N	U	0.1	mg/L	9/19/2003	Regular Sample	SIMPLOT MW-22
UMA251 UMA251	3384410	Bromide Calcium		2.11 192,000	mg/L ug/L	9/19/2003 9/19/2003	Regular Sample Regular Sample	SIMPLOT MW-22 SIMPLOT MW-22
UMA251	3384410	Calcium		192,000	ug/L ug/L	9/19/2003	Duplicate	SIMPLOT MW-22 SIMPLOT MW-22
UMA251	3384410	Chloride		225	mg/L	9/19/2003	Regular Sample	SIMPLOT MW-22
UMA251	3384410	Fluoride		0.162	mg/L	9/19/2003	Regular Sample	SIMPLOT MW-22
UMA251	3384410	Iron		402	ug/L	9/19/2003	Regular Sample	SIMPLOT MW-22
UMA251	3384410	Iron		413	ug/L		Duplicate	SIMPLOT MW-22
UMA251	3384410	Magnesium		56,200	ug/L	9/19/2003	Regular Sample	SIMPLOT MW-22
UMA251	3384410	Magnesium		57,400	ug/L		Duplicate	SIMPLOT MW-22
UMA251	3384410 3384410	Manganese		14.6	ug/L	9/19/2003	Regular Sample	SIMPLOT MW-22
UMA251 UMA251	3384410	Manganese Nitrate+Nitrite as N		15.2 32.3	ug/L	9/19/2003	Duplicate Regular Sample	SIMPLOT MW-22 SIMPLOT MW-22
UMA251	3384410	Perchlorate		13.9	mg/L ug/L	9/19/2003	Regular Sample	SIMPLOT MW-22 SIMPLOT MW-22
UMA251	3384410	Phosphorus, total		0.113	mg/L	9/19/2003	Regular Sample	SIMPLOT MW-22
UMA251	3384410	Potassium		8,980	ug/L	9/19/2003	Regular Sample	SIMPLOT MW-22
UMA251	3384410	Potassium		9,180	ug/L		Duplicate	SIMPLOT MW-22
UMA251	3384410	Sodium		58,500	ug/L	9/19/2003	Regular Sample	SIMPLOT MW-22
UMA251	3384410	Sodium		58,600	ug/L		Duplicate	SIMPLOT MW-22
UMA251	3384410	Sulfate		176	mg/L	9/19/2003	Regular Sample	SIMPLOT MW-22
UMA251	3384411	Ammonia (NH3+NH4) as N	U	0.1	mg/L	9/19/2003	Regular Sample	SIMPLOT MW-22 QA
UMA251	3384411	Bromide		2.07	mg/L	9/19/2003	Regular Sample	SIMPLOT MW-22 QA
UMA251	3384411	Calcium		194,000	ug/L	9/19/2003	Regular Sample	SIMPLOT MW-22 QA
UMA251	3384411	Chloride		233	mg/L	9/19/2003	Regular Sample	SIMPLOT MW-22 QA
UMA251	3384411	Fluoride		0.152	mg/L	9/19/2003	Regular Sample	SIMPLOT MW-22 QA
UMA251	3384411	Iron		413	ug/L	9/19/2003	Regular Sample	SIMPLOT MW-22 QA
UMA251 UMA251	3384411	Magnesium		56,500	ug/L	9/19/2003	Regular Sample	SIMPLOT MW-22 QA
UMA251 UMA251	3384411 3384411	Manganese Nitrate+Nitrite as N		15.4 30.6	ug/L mg/L	9/19/2003 9/19/2003	Regular Sample Regular Sample	SIMPLOT MW-22 QA SIMPLOT MW-22 QA
UMA251 UMA251	3384411	Perchlorate	1	30.6	ug/L	9/19/2003	Regular Sample	SIMPLOT MW-22 QA SIMPLOT MW-22 QA
UMA251	3384411	Perchiorate Phosphorus, total		0.113	mg/L	3/13/2003	Duplicate	SIMPLOT MW-22 QA
UMA251	3384411	Phosphorus, total		0.114	mg/L	9/19/2003	Regular Sample	SIMPLOT MW-22 QA
UMA251	3384411	Potassium		9,110	ug/L	9/19/2003	Regular Sample	SIMPLOT MW-22 QA
UMA251	3384411	Sodium		58,400	ug/L	9/19/2003	Regular Sample	SIMPLOT MW-22 QA
UMA251	3384411	Sulfate		198	mg/L	9/19/2003	Regular Sample	SIMPLOT MW-22 QA
UMA252	3384412	Ammonia (NH3+NH4) as N	U	0.1	mg/L	9/19/2003	Regular Sample	SIMPLOT MW-14
UMA252	3384412	Bromide		1.98	mg/L	9/19/2003	Regular Sample	SIMPLOT MW-14
UMA252	3384412	Calcium		174,000	ug/L	9/19/2003	Regular Sample	SIMPLOT MW-14
UMA252	3384412	Chloride		220	mg/L	9/19/2003	Regular Sample	SIMPLOT MW-14
UMA252	3384412	Fluoride		0.169	mg/L	9/19/2003	Regular Sample	SIMPLOT MW-14
UMA252	3384412	Iron		1,120	ug/L	9/19/2003	Regular Sample	SIMPLOT MW-14
UMA252	3384412	Magnesium		52,000	ug/L	9/19/2003	Regular Sample	SIMPLOT MW-14
UMA252	3384412	Manganese		62.9	ug/L	9/19/2003	Regular Sample	SIMPLOT MW-14
UMA252	3384412	Nitrate+Nitrite as N		34.5	mg/L	9/19/2003	Regular Sample	SIMPLOT MW-14
UMA252	3384412	Perchlorate		15.8	ug/L	9/19/2003	Regular Sample	SIMPLOT MW-14
UMA252 UMA252	3384412 3384412	Phosphorus, total Potassium		0.16 8,790	mg/L ug/L	9/19/2003 9/19/2003	Regular Sample Regular Sample	SIMPLOT MW-14 SIMPLOT MW-14
UMA252	3384412	Sodium		52,900	ug/L	9/19/2003	Regular Sample	SIMPLOT MW-14 SIMPLOT MW-14
UMA252	3384412	Sulfate		187	mg/L	9/19/2003	Regular Sample	SIMPLOT MW-14
UMA253	3384413	Ammonia (NH3+NH4) as N	U	0.1	mg/L	9/19/2003	Regular Sample	SIMPLOT MW-40
UMA253	3384413	Bromide	Ű	1.17	mg/L	9/19/2003	Regular Sample	SIMPLOT MW-40
UMA253	3384413	Calcium		160,000	ug/L	9/19/2003	Regular Sample	SIMPLOT MW-40
UMA253	3384413	Chloride		105	mg/L	9/19/2003	Regular Sample	SIMPLOT MW-40
UMA253	3384413	Fluoride		0.18	mg/L	9/19/2003	Regular Sample	SIMPLOT MW-40
UMA253	3384413	Iron		6,520	ug/L	9/19/2003	Regular Sample	SIMPLOT MW-40
UMA253	3384413	Magnesium		37,500	ug/L	9/19/2003	Regular Sample	SIMPLOT MW-40
UMA253	3384413	Manganese		950	ug/L	9/19/2003	Regular Sample	SIMPLOT MW-40
UMA253	3384413	Nitrate+Nitrite as N		26.7	mg/L	9/19/2003	Regular Sample	SIMPLOT MW-40
UMA253	3384413	Perchlorate		6.89	ug/L	0/40/2000	Duplicate	SIMPLOT MW-40
UMA253	3384413	Perchlorate Phoenborus total		6.97	ug/L	9/19/2003	Regular Sample	SIMPLOT MW-40 SIMPLOT MW-40
UMA253 UMA253	3384413 3384413	Phosphorus, total Potassium		2.98 9,630	mg/L ug/L	9/19/2003 9/19/2003	Regular Sample Regular Sample	SIMPLOT MW-40 SIMPLOT MW-40
UMA253 UMA253	3384413	Sodium		9,630 50,400	ug/L ug/L	9/19/2003	Regular Sample	SIMPLOT MW-40 SIMPLOT MW-40
UMA253	3384413	Sulfate		71.9	mg/L	9/19/2003	Regular Sample	SIMPLOT MW-40 SIMPLOT MW-40
UMA254	3394169	Ammonia (NH3+NH4) as N	U	0.1	mg/L	9/25/2003	Regular Sample	SIMPLOT MW-44
UMA254	3394169	Bromide	U	0.1	mg/L	9/25/2003	Regular Sample	SIMPLOT MW-44
UMA254	3394169	Calcium	-	55,900	ug/L	9/25/2003	Regular Sample	SIMPLOT MW-44
UMA254	3394169	Chloride		25.9	mg/L	9/25/2003	Regular Sample	SIMPLOT MW-44
UMA254	3394169	Fluoride		0.273	mg/L	9/25/2003	Regular Sample	SIMPLOT MW-44
UMA254	3394169	Iron		498	ug/L	9/25/2003	Regular Sample	SIMPLOT MW-44
UMA254	3394169	Magnesium		19,800	ug/L	9/25/2003	Regular Sample	SIMPLOT MW-44
UMA254	3394169	Manganese		35.3	ug/L	9/25/2003	Regular Sample	SIMPLOT MW-44
UMA254	3394169	Nitrate+Nitrite as N		7.06	mg/L	9/25/2003	Regular Sample	SIMPLOT MW-44
UMA254	3394169	Perchlorate	U	1	ug/L	9/25/2003	Regular Sample	SIMPLOT MW-44
UMA254	3394169	Phosphorus, total		0.202	mg/L	9/25/2003	Regular Sample	SIMPLOT MW-44
UMA254 UMA254	3394169	Potassium		6,700 51,800	ug/L	9/25/2003 9/25/2003	Regular Sample	SIMPLOT MW-44 SIMPLOT MW-44
UMA254 UMA254	3394169 3394169	Sodium Sulfate		51,800 42.6	ug/L mg/L	9/25/2003 9/25/2003	Regular Sample Regular Sample	SIMPLOT MW-44 SIMPLOT MW-44
UMA255	3394169	Ammonia (NH3+NH4) as N	U	42.0 0.1	-	9/25/2003	Regular Sample	SIMPLOT MW-44 SIMPLOT MW-30
UMA255 UMA255	3394170	Bromide	U	0.1	mg/L mg/L	9/25/2003	Regular Sample	SIMPLOT MW-30 SIMPLOT MW-30
UMA255	3394170	Calcium	5	61,400	ug/L	9/25/2003	Regular Sample	SIMPLOT MW-30
UMA255	3394170	Chloride		50.9	mg/L	9/25/2003	Regular Sample	SIMPLOT MW-30
UMA255	3394170	Fluoride	1	0.289	mg/L	9/25/2003	Regular Sample	SIMPLOT MW-30
UMA255	3394170	Iron	1	294	ug/L	9/25/2003	Regular Sample	SIMPLOT MW-30
UMA255	3394170	Magnesium	1	22,200	ug/L	9/25/2003	Regular Sample	SIMPLOT MW-30
UMA255	3394170	Manganese	l	11.2	ug/L	9/25/2003	Regular Sample	SIMPLOT MW-30
UMA255	3394170	Nitrate+Nitrite as N		10.7	mg/L	9/25/2003	Regular Sample	SIMPLOT MW-30
UMA255	3394170	Perchlorate	U	1	ug/L	9/25/2003	Regular Sample	SIMPLOT MW-30
	220/1170	Perchlorate	1 11	1	ug/L	9/25/2003	Regular Sample	SIMPLOT MW-30

W- # 10	504 0	Analysis Marrie	o		11-11	Date	Sample Type	
Well ID	EPA Sample ID	Analyte Name	Qualifier	Result	Unit	Collected	Description	Sample Description
UMA255	3394170	Potassium		6.210	ug/L	9/25/2003	Regular Sample	SIMPLOT MW-30
UMA255	3394170	Sodium		58,200	ug/L	9/25/2003	Regular Sample	SIMPLOT MW-30
UMA255	3394170	Sulfate		34.3	mg/L	9/25/2003	Regular Sample	SIMPLOT MW-30
UMA256	3394173	Ammonia (NH3+NH4) as N	U	0.1	mg/L	9/25/2003	Regular Sample	SIMPLOT MW-25
UMA256	3394173	Bromide	Ŭ	0.2	mg/L	9/25/2003	Regular Sample	SIMPLOT MW-25
UMA256	3394173	Calcium	0	54,000	ug/L	9/25/2003	Regular Sample	SIMPLOT MW-25
UMA256	3394173	Chloride		22	mg/L	9/25/2003	Regular Sample	SIMPLOT MW-25
UMA256	3394173	Fluoride		0.353	mg/L	9/25/2003	Regular Sample	SIMPLOT MW-25
UMA256	3394173	Iron	U	10	ug/L	9/25/2003	Regular Sample	SIMPLOT MW-25
UMA256	3394173	Magnesium	0	18,900	ug/L	9/25/2003	Regular Sample	SIMPLOT MW-25
UMA256	3394173	Magnesium	U	10,300	ug/L	9/25/2003	Regular Sample	SIMPLOT MW-25
UMA256	3394173	Nitrate+Nitrite as N	0	7.59	mg/L	9/25/2003	Regular Sample	SIMPLOT MW-25
UMA256	3394173	Perchlorate	U	1.59	ug/L	9/25/2003	Regular Sample	SIMPLOT MW-25
UMA256	3394173	Perchiorate Phosphorus, total	U	0.137	mg/L	9/25/2003	Regular Sample	SIMPLOT MW-25 SIMPLOT MW-25
	3394173	Potassium		5,240				SIMPLOT MW-25 SIMPLOT MW-25
UMA256 UMA256	3394173	Sodium		5,240 63.000	ug/L ug/L	9/25/2003 9/25/2003	Regular Sample	SIMPLOT MW-25 SIMPLOT MW-25
UMA256	3394173	Sulfate		40.4	mg/L	9/25/2003	Regular Sample Regular Sample	SIMPLOT MW-25
UMA257	3394171 3394171	Ammonia (NH3+NH4) as N	U	0.1	mg/L	9/25/2003	Regular Sample	SIMPLOT MW-24
UMA257		Bromide	U	0.2	mg/L	9/25/2003	Regular Sample	SIMPLOT MW-24
UMA257	3394171	Calcium		48,600	ug/L	9/25/2003	Regular Sample	SIMPLOT MW-24
UMA257	3394171	Chloride		18.4	mg/L	9/25/2003	Regular Sample	SIMPLOT MW-24
UMA257	3394171	Fluoride		0.323	mg/L	9/25/2003	Regular Sample	SIMPLOT MW-24
UMA257	3394171	Iron	U	10	ug/L	9/25/2003	Regular Sample	SIMPLOT MW-24
UMA257	3394171	Magnesium		17,400	ug/L	9/25/2003	Regular Sample	SIMPLOT MW-24
UMA257	3394171	Manganese	U	1	ug/L	9/25/2003	Regular Sample	SIMPLOT MW-24
UMA257	3394171	Nitrate+Nitrite as N		7.53	mg/L	9/25/2003	Regular Sample	SIMPLOT MW-24
UMA257	3394171	Perchlorate	U	1	ug/L	9/25/2003	Regular Sample	SIMPLOT MW-24
UMA257	3394171	Phosphorus, total		0.155	mg/L	9/25/2003	Regular Sample	SIMPLOT MW-24
UMA257	3394171	Potassium		5,790	ug/L	9/25/2003	Regular Sample	SIMPLOT MW-24
UMA257	3394171	Sodium		59,600	ug/L	9/25/2003	Regular Sample	SIMPLOT MW-24
UMA257	3394171	Sulfate		28.9	mg/L	9/25/2003	Regular Sample	SIMPLOT MW-24
UMA258	3384398	Ammonia (NH3+NH4) as N	U	0.1	mg/L	9/17/2003	Regular Sample	SIMPLOT MW-20
UMA258	3384398	Bromide	U	0.2	mg/L	9/17/2003	Regular Sample	SIMPLOT MW-20
UMA258	3384398	Calcium		70,400	ug/L	9/17/2003	Regular Sample	SIMPLOT MW-20
UMA258	3384398	Chloride		101	mg/L	9/17/2003	Regular Sample	SIMPLOT MW-20
UMA258	3384398	Fluoride		0.203	mg/L	9/17/2003	Regular Sample	SIMPLOT MW-20
UMA258	3384398	Iron	U	10	ug/L	9/17/2003	Regular Sample	SIMPLOT MW-20
UMA258	3384398	Magnesium		31,700	ug/L	9/17/2003	Regular Sample	SIMPLOT MW-20
UMA258	3384398	Manganese		554	ug/L	9/17/2003	Regular Sample	SIMPLOT MW-20
UMA258	3384398	Nitrate+Nitrite as N		5.74	mg/L	9/17/2003	Regular Sample	SIMPLOT MW-20
UMA258	3384398	Perchlorate	U	1	ug/L	9/17/2003	Regular Sample	SIMPLOT MW-20
UMA258	3384398	Phosphorus, total		0.097	mg/L	9/17/2003	Regular Sample	SIMPLOT MW-20
UMA258	3384398	Potassium		8,930	ug/L	9/17/2003	Regular Sample	SIMPLOT MW-20
UMA258	3384398	Sodium		137,000	ug/L	9/17/2003	Regular Sample	SIMPLOT MW-20
UMA258	3384398	Sulfate		52.3	mg/L	9/17/2003	Regular Sample	SIMPLOT MW-20
UMA261	3384395	Ammonia (NH3+NH4) as N		0.128	mg/L	9/17/2003	Regular Sample	SIMPLOT MW-11S
UMA261	3384395	Bromide		0.339	mg/L	9/17/2003	Regular Sample	SIMPLOT MW-11S
UMA261	3384395	Calcium		54,300	ug/L	9/17/2003	Regular Sample	SIMPLOT MW-11S
UMA261	3384395	Chloride		47	mg/L	9/17/2003	Regular Sample	SIMPLOT MW-11S
UMA261	3384395	Fluoride		0.174	mg/L	9/17/2003	Regular Sample	SIMPLOT MW-11S
UMA261	3384395	Iron		77.4	ug/L	9/17/2003	Regular Sample	SIMPLOT MW-11S
UMA261	3384395	Magnesium		17,900	ug/L	9/17/2003	Regular Sample	SIMPLOT MW-11S
UMA261	3384395	Manganese		4.1	ug/L	9/17/2003	Regular Sample	SIMPLOT MW-11S
UMA261	3384395	Nitrate+Nitrite as N		8.04	mg/L	9/17/2003	Regular Sample	SIMPLOT MW-11S
UMA261	3384395	Perchlorate		2.5	ug/L	9/17/2003	Regular Sample	SIMPLOT MW-11S
UMA261	3384395	Phosphorus, total		0.0986	mg/L	9/17/2003	Regular Sample	SIMPLOT MW-11S
UMA261	3384395	Potassium		5,580	ug/L	9/17/2003	Regular Sample	SIMPLOT MW-11S
UMA261	3384395	Sodium		23,400	ug/L	9/17/2003	Regular Sample	SIMPLOT MW-11S
UMA261	3384395	Sulfate		37.9	mg/L	9/17/2003	Regular Sample	SIMPLOT MW-11S

Appendix 1 Sample Results 2003 LUB GWMA Synoptic Sampling Event Report

Notes: U = not detected at the concentration indicated J = estimated concentration NA = not analyzed

## Appendix 2

## Sources of Additional Information for Nitrate and Perchlorate 2003 Synoptic Sampling Event Report

- For more information on nitrate levels and sources in the Lower Umatilla Basin Groundwater Management Area visit the web site <u>http://www.deq.state.or.us/wq/groundwa/LUBGWMgmtArea.htm</u> or contact: Phil Richerson (ODEQ) (541) 278-4604 <u>Richerson.Phil@deq.state.or.us</u>
- For general information on drinking water in the Lower Umatilla Basin or the health effects of nitrate, visit the web site <u>http://oregon.gov/DHS/ph/dwp/index.shtml</u> or contact: Gary Burnett (ODHS) (541) 276-8006 x352 Gary.F.Burnett@state.or.us
- For general information on perchlorate, enter "perchlorate" in the search box at <a href="http://www.epa.gov/">http://www.epa.gov/</a>
- For general information on perchlorate in the North Morrow Perchlorate Study Area, visit the site <a href="http://www.deq.state.or.us/er/perchloratesites.htm">http://www.deq.state.or.us/er/perchloratesites.htm</a> or contact: Sheila Monroe (ODEQ) Christine Kelly (EPA) (541) 298-7255 x29 or (541) 962-7218 Monroe.Sheila@deq.state.or.us Kelly.Christine@epamail.epa.gov
- Who do I contact regarding nitrate and perchlorate treatment technologies? Harry Craig (EPA) (503) 326-3689 Craig.Harry@epa.gov
- Who do I contact regarding perchlorate toxicology or effects on human health? Julius Nwosu (EPA) David Stone (ODHS) Gene Taylor (EPA) (206) 553-7121 or (971) 673-0444 or (206) 553-1389 (800) 424-4EPA Dave.Stone@state.or.us Taylor.Gene@epamail.epa.gov
- Who do I contact regarding perchlorate levels in the tested soil and water? David Anderson (ODEQ)
   Ken Marcy (EPA)
   (541) 388-6146 x258
   Anderson.David@deq.state.or.us
   Marcy.Ken@epamail.epa.gov
- Who do I contact regarding milk and crop sampling for perchlorate? Kate Toepel (ODHS) (503) 731-4504 kathryn.toepel@state.or.us

ODEQ = Oregon Department of Environmental Quality ODHS = Oregon Department of Human Services EPA = United States Environmental Protection Agency