INSECT PEST QUARANTINE ALERT



Yard debris including grass clippings, plants with soil, and sod must be contained and delivered to a specific location to reduce the risk of spreading Japanese beetle in Oregon. Compost and transfer facilities *ARE NOT ALLOWED* to accept yard debris from the guarantine.

WHAT DO I DO WITH YARD DEBRIS?

Small Loads:

Use yard debris curbside cart

Waste Management, Pride, and Walker Garbage will remove all residential curbside yard debris and transport the contents directly to Hillsboro Landfill.

Large Loads:

Must use the **FREE** drop-off site at

Best Buy In Town 2200 NE Cornelius Pass Rd. Hillsboro June 1st - October 1st Mon - Sat: 7:00am-4:30pm Closed Sunday

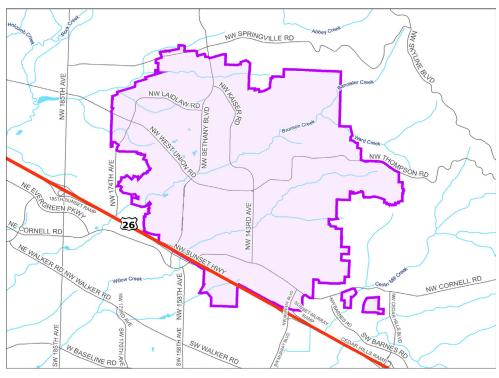
Quarantined yard debris (Accepted at drop-off site)

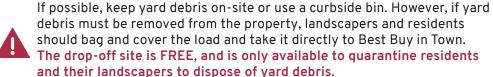
- grass clippings
- plants with roots or soil attached
- sod or removed turfgrass
- growing media (i.e. potting soil from raised beds or pots, NOT fill dirt)
- compost
- bulbs or tubers of ornamental plants
- any mixed loads containing the above material (no loads containing garbage and non-plant material)

Yard debris and materials that DO NOT need special disposal

- fall (autumn) leaves from ground
- arbor waste or tree limbs greater than 2 inch diameter (no roots attached)
- shrubs prunings or clippings (no roots attached)
- fill dirt (cannot be accepted at Best Buy in Town)
- lumber or fence boards with dirt attached
- chipped material
- non-plant materials (for example: lumber, cement, gravel, and fencing)
- materials not on the list of quarantined debris or materials

Washington County, Oregon Yard Debris Quarantine Boundary





To find out if you are in the quarantine area, for more information, or to be added to our email list, please contact ODA at:

Japanese Beetle Quarantine Frequently Asked Questions



Answers provided by Oregon Department of Agriculture, Insect Pest Prevention & Management program.

What is yard debris?

Any material from your yard or site that could transfer a life stage of the beetle (e.g. egg, larva, adult). This includes soil associated with plants (for example: soil attached to roots, soil under grass or sod, soil in outdoor pots, or topsoil from lawns or planting beds), growing media, humus, compost, all plants with roots, grass or grass clippings, and bulbs and tubers of ornamental plants.

Why are we concerned with the movement of yard debris out of the treatment area?

This pest is destructive to ornamental plants, turfgrass, and many of Oregon's specialty crop industries. Japanese beetle is currently contained in Washington County and movement of any yard debris increases the risk of the beetle traveling to currently unaffected locations in the state.

What do I tell my landscaper to do with yard debris?

All yard debris that does not go in the curbside bin should be bagged or covered, and taken directly to the Japanese beetle yard debris drop off site at Best Buy in Town. Please see the front of this flyer for operating hours.

Does composting kill Japanese beetles?

Certain hot composting conditions could kill the beetle but it is not guaranteed, which is why all yard debris from the treatment area will be transferred directly to the Hillsboro landfill for deep burial.

What is a quarantine? What are the consequences for not adhering to the quarantine?

A quarantine is established against the pest known as Japanese beetle (*Popillia japonica*) per Oregon Administrative Rule (OAR 603-052-0127). The Oregon Department of Agriculture has the authority to take action should noncompliance result in the spread of the Japanese beetle.

Where can I get a trap for my property?

If you have reason to believe your property or location is particularly hospitable to Japanese beetle and would like to have a trap, contact the Oregon Department of Agriculture at the contact information at the bottom of this page.

Should I use a special cleaning method for landscaping equipment?

Remove soil and plant material from the equipment before leaving the treatment area.

I live in the treatment area and participate in my local garden clubs plant swap, can I swap plants from my yard if no beetles are visible?

No. Transporting plants can spread hidden Japanese beetles.

Is it safe to put yard debris in the curbside yard debris container after it is treated with Acelepryn G?

Yes, please place directly in the curbside bins. The yard debris is considered hazardous due to the possible presence of beetles not the larvicide. Learn more health information at the Oregon Health Authority webpage: oda.fyi/jbhealth.

I live just outside of the treatment area, should I take my vard debris to a special place?

No. If you see a Japanese beetle on your property or have other reason to believe your property or location is particularly hospitable to Japanese beetle and would like to have a trap, contact the Oregon Department of Agriculture at the contact information at the bottom of this page.

What are you doing to keep beetles from leaving the landfill and other drop off places outside of the treatment area?

Oregon Department of Agriculture is closely monitoring the landfill and other facilities for the presence of live beetles through extensive trapping.

I live in the treatment area and would like to replace my sod or redo my landscaping. Where should my old sod or landscaping plants go?

Whenever possible leave landscaping material in place and postpone extensive landscaping activity until the end of the eradication project. If that is not an option, all material must be taken to Best Buy in Town.

Can I take yard debris directly to the landfill?

No. Ask your waste hauler to remove yard debris free of charge.

Does all excavated soil need to be taken to Best Buy in Town

No. Soil that is attached to plants or root balls, grass that has been removed, or soil in outdoor potted plants that you wish to dispose of should be taken to Best Buy in Town. Soil removed as part of a larger construction project or is not associated with plant material should not be taken to Best Buy in Town. If you are unsure whether or not soil should be taken to the disposal site, please contact ODA or Best Buy in Town for clarification.

Japanese Beetle Quarantine Frequently Asked Questions



Answers provided by Oregon Department of Agriculture, Insect Pest Prevention & Management program.

What is yard debris?

Any material from your yard or site that could transfer a life stage of the beetle (e.g. egg, larva, adult). This includes soil associated with plants (for example: soil attached to roots, soil under grass or sod, soil in outdoor pots, or topsoil from lawns or planting beds), growing media, humus, compost, all plants with roots, grass or grass clippings, and bulbs and tubers of ornamental plants.

What is a quarantine? What are the consequences for not adhering to the quarantine?

A quarantine is established against the pest known as Japanese beetle (*Popillia japonica*) per Oregon Administrative Rule (OAR 603-052-0127). The Oregon Department of Agriculture has the authority to take action should noncompliance result in the spread of the Japanese beetle.

Visit www.JapaneseBeetlePDX.info for more FAQs

Why are we concerned with the movement of yard debris out of the .treatment area?

This pest is destructive to ornamental plants, turfgrass, and many of Oregon's specialty crop industries. Japanese beetle is currently contained in Washington County and movement of any yard debris increases the risk of the beetle traveling to currently unaffected locations in the state.

What do I tell my landscaper to do with yard debris?

All yard debris that does not go in the curbside bin should be bagged or covered, and taken directly to the Japanese beetle yard debris drop off site at Best Buy in Town. Please see the front of this flyer for operating hours.

I live in the treatment area and would like to replace my sod or redo .my landscaping. Where should my old sod or landscaping plants go?

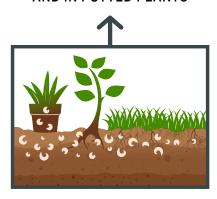
Whenever possible leave landscaping material in place and postpone extensive landscaping activity until the end of the eradication project. If that is not an option, all material must be taken to Best Buy in Town.

HOW JAPANESE BEETLE IS MOVED

SEPTEMBER-MAY



JAPANESE BEETLE LARVAE CAN BE FOUND IN SOD, TOP SOIL, ON ROOTS, AND IN POTTED PLANTS

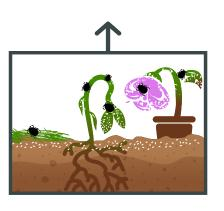


Japanese beetle larvae feed on roots of grasses, severly damaging the plants. Japanese beetle larvae overwinter 4" - 8" below the surface.

JUNE-AUGUST



ANY YARD DEBRIS CAN MOVE BEETLES AND EGGS



Adult Japanese beetles feed on leaves, buds, and flowers of many common garden and landscape plants. Adult females commonly lay their eggs in well watered lawns.

Summer is the riskiest time to move yard debris and spread Japanese beetle



actual size 1"



actual size 3/8"