

Philomath SD 17J

541-929-3169 | 1620 Applegate Street, Philomath 97370



STUDENTS WE SERVE^

1,656 Student Enrollment

^Student enrollment as of October 1, 2019

DEMOGRAPHICS

American Indian/Alaska Native

Students: 1% Teachers: 0%

Asian

Students: 1% Teachers: 1%

Black/African American

Students: <1% Teachers: 0%

Hispanic/Latino

Students: **9%** Teachers: **1%**

Multiracial

Students: **6%** Teachers: **0%**

Native Hawaiian/Pacific Islander

Students: <1%
Teachers: 1%

White

Students: 83% Teachers: 98%

INTRODUCTION

The At-A-Glance School and District profiles tell a story about Oregon's schools and districts. This year's profiles do not include statewide assessments data, class size data, or attendance data as a result of the necessary statewide school closures and the implementation of Distance Learning for All. The profiles present all available data not impacted by the state's response to COVID-19.

ACADEMIC SUCCESS

ON-TIME GRADUATION

Students earning a diploma within four years. Cohort includes students who were first-time ninth graders in 2015-16 graduating in 2018-19.

District: **90**% Oregon Average: **80**%

FIVE-YEAR COMPLETION

Students earning a high school diploma or GED within five years.

District: **94**% Oregon Average: **86**%

OUR STAFF (ROUNDED FTE)

11 Administrators

97 Teachers

36 Educational assistants

7 Counselors/Psychologists

0 Licensed Librarians

82% of licensed teachers with more than 3 years of experience

District website: www.philomathsd.net

For more information please visit: www.oregon.gov/ode/reports-and-data/ | Seismic Safety: www.oregongeology.org/sub/projects/rvs/activity-updates/status.html

Institution ID = 1900



Philomath SD 17J

541-929-3169 | 1620 Applegate Street, Philomath 97370



OUTCOMES

On-Time Graduation and Five-Year Completion rates separated by student group.

ON-TIME GRADUATION		FIVE-YEAR COMPLETION	
American Indian/Alaska Native:	*	American Indian/Alaska Native:	*
Asian:	*	Asian:	*
Black/African American:	*	Black/African American:	*
Hispanic/Latino:	83%	Hispanic/Latino:	>95%
Multiracial:	*	Multiracial:	*
Native Hawaiian/Pacific Islander:	*	Native Hawaiian/Pacific Islander:	*
White:	92%	White:	94%
Free/Reduced Price Lunch:	85%	Free/Reduced Price Lunch:	>95%
Ever English Learner:	*	Ever English Learner:	*
Students with Disabilities:	72%	Students with Disabilities:	82%
Migrant:	*	Migrant:	*
Talented and Gifted:	*	Talented and Gifted:	*
Female:	91%	Female:	>95%
Male:	90%	Male:	91%
Non-Binary: Coming in 2021-22		Non-Binary: Coming in 2021-22	



Blodgett Elementary School

Grades: K-4

541-453-4101 | 35177 Tum Tum Rd, Blodgett 97326



STUDENTS WE SERVE^

22 Student Enrollment

^Student enrollment as of October 1, 2019

DEMOGRAPHICS

American Indian/Alaska Native

Students: 5% Teachers: 0%

Asian

Students: **0%** Teachers: **0%**

Black/African American

Students: **9%** Teachers: **0%**

Hispanic/Latino

Students: **5%** Teachers: **0%**

Multiracial

Students: 5% Teachers: 0%

Native Hawaiian/Pacific Islander

Students: **0%** Teachers: **0%**

White

Students: **77%** Teachers: **100%**

INTRODUCTION

The At-A-Glance School and District profiles tell a story about Oregon's schools and districts. This year's profiles do not include statewide assessments data, class size data, or attendance data as a result of the necessary statewide school closures and the implementation of Distance Learning for All. The profiles present all available data not impacted by the state's response to COVID-19.

REQUIRED VACCINATIONS

83%

OUR STAFF (ROUNDED FTE)

2 Teachers


1 Educational assistants

<1 Counselors/Psychologists

94% Average Teacher retention rate

75% of licensed teachers with more than 3 years of experience

Yes: Same principal for the last 3 years?





Clemens Primary School

Grades: K-1

541-929-2082 | 535 S 19th St, Philomath 97370



STUDENTS WE SERVE^

169 Student Enrollment

^Student enrollment as of October 1, 2019

DEMOGRAPHICS

American Indian/Alaska Native

Students: 1% Teachers: 0%

Asian

Students: 1% Teachers: 0%

Black/African American

Students: **0%** Teachers: **0%**

Hispanic/Latino

Students: **9%** Teachers: **0%**

Multiracial

Students: 4% Teachers: 0%

Native Hawaiian/Pacific Islander

Students: 1% Teachers: 0%

White

Students: **85%** Teachers: **100%**

INTRODUCTION

The At-A-Glance School and District profiles tell a story about Oregon's schools and districts. This year's profiles do not include statewide assessments data, class size data, or attendance data as a result of the necessary statewide school closures and the implementation of Distance Learning for All. The profiles present all available data not impacted by the state's response to COVID-19.

REQUIRED VACCINATIONS

97%

OUR STAFF (ROUNDED FTE)

11 Teachers


6 Educational assistants

1 Counselors/Psychologists

77% Average Teacher retention rate

75% of licensed teachers with more than 3 years of experience

Yes: Same principal for the last 3 years?





Kings Valley Charter School

Grades: K-12

541-929-2134 | 38840 Kings Valley Hwy, Philomath 97370



Oregon achieves . . . together!

STUDENTS WE SERVE^

205 Student Enrollment

^Student enrollment as of October 1, 2019

DEMOGRAPHICS

American Indian/Alaska Native

Students: 1% Teachers: 0%

Asian

Students: 1% Teachers: 4%

Black/African American

Students: <1%
Teachers: 0%

Hispanic/Latino

Students: **7%** Teachers: **0%**

Multiracial

Students: **5%** Teachers: **0%**

Native Hawaiian/Pacific Islander

Students: <1%
Teachers: 0%

White

Students: **85%** Teachers: **96%**

REQUIRED VACCINATIONS

80%

INTRODUCTION

The At-A-Glance School and District profiles tell a story about Oregon's schools and districts. This year's profiles do not include statewide assessments data, class size data, or attendance data as a result of the necessary statewide school closures and the implementation of Distance Learning for All. The profiles present all available data not impacted by the state's response to COVID-19.

ACADEMIC SUCCESS

ON-TIME GRADUATION

Students earning a diploma within four years. Cohort includes students who were first-time ninth graders in 2015-16 graduating in 2018-19

School: * District: 90% Oregon Average: 80%

FIVE-YEAR COMPLETION

Students earning a high school diploma or GED within five years.

School: 92% District: 94% Oregon Average: 86%

OUR STAFF (ROUNDED FTE)

17 Teachers

4 Educational assistants

1 Counselors/Psychologists

86% Average Teacher retention rate

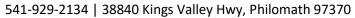
86% of licensed teachers with more than 3 years of experience

Yes: Same principal for the last 3 years?



Kings Valley Charter School

Grades: K-12





OUTCOMES

On-Time Graduation and Five-Year Completion rates separated by student group.

ON-TIME GRADUATION	FIVE-YEAR COMPLETION	
American Indian/Alaska Native:*	American Indian/Alaska Native:	*
Asian:*	Asian:	*
Black/African American:*	Black/African American:	*
Hispanic/Latino:*	Hispanic/Latino:	*
Multiracial:*	Multiracial:	*
Native Hawaiian/Pacific Islander:*	Native Hawaiian/Pacific Islander:	*
White:*	White:	>9
Free/Reduced Price Lunch:*	Free/Reduced Price Lunch:	*
Ever English Learner:*	Ever English Learner:	*
Students with Disabilities:*	Students with Disabilities:	*
Migrant:*	Migrant:	*
Talented and Gifted:*	Talented and Gifted:	*
Female:*	Female:	*
Male:*	Male:	*
Non-Binary: Coming in 2021-22	Non-Binary: Coming in 2021-22	



Philomath Elementary School

Grades: 2-5

541-929-3253 | 239 S 16th St, Philomath 97370



STUDENTS WE SERVE^

386 Student Enrollment

^Student enrollment as of October 1, 2019

DEMOGRAPHICS

American Indian/Alaska Native

Students: <1%
Teachers: 0%

Asian

Students: **0%** Teachers: **0%**

Black/African American

Students: <1%
Teachers: 0%

Hispanic/Latino

Students: 10% Teachers: 0%

Multiracial

Students: **6%** Teachers: **0%**

Native Hawaiian/Pacific Islander

Students: <1%
Teachers: 0%

White

Students: **84%** Teachers: **100%**

INTRODUCTION

The At-A-Glance School and District profiles tell a story about Oregon's schools and districts. This year's profiles do not include statewide assessments data, class size data, or attendance data as a result of the necessary statewide school closures and the implementation of Distance Learning for All. The profiles present all available data not impacted by the state's response to COVID-19.

REQUIRED VACCINATIONS

94%

OUR STAFF (ROUNDED FTE)

22 Teachers


11 Educational assistants

<1 Counselors/Psychologists

85% Average Teacher retention rate

75% of licensed teachers with more than 3 years of experience

Yes: Same principal for the last 3 years?





Philomath High School

Grades: 9-12

541-929-3211 | 2054 Applegate St, Philomath 97370



STUDENTS WE SERVE^

501 Student Enrollment

^Student enrollment as of October 1, 2019

DEMOGRAPHICS

American Indian/Alaska Native

Students: 1% Teachers: 0%

Asian

Students: 1% Teachers: 0%

Black/African American

Students: **0%** Teachers: **0%**

Hispanic/Latino

Students: **9%** Teachers: **0%**

Multiracial

Students: **6%** Teachers: **0%**

Native Hawaiian/Pacific Islander

Students: **0%** Teachers: **3%**

White

Students: 82% Teachers: 97%

REQUIRED VACCINATIONS

96%

INTRODUCTION

The At-A-Glance School and District profiles tell a story about Oregon's schools and districts. This year's profiles do not include statewide assessments data, class size data, or attendance data as a result of the necessary statewide school closures and the implementation of Distance Learning for All. The profiles present all available data not impacted by the state's response to COVID-19.

ACADEMIC SUCCESS

ON-TIME GRADUATION

Students earning a diploma within four years. Cohort includes students who were first-time ninth graders in 2015-16 graduating in 2018-19

School: **92**% District: **90**% Oregon Average: **80**%

FIVE-YEAR COMPLETION

Students earning a high school diploma or GED within five years.

School: 95% District: 94% Oregon Average: 86%

OUR STAFF (ROUNDED FTE)

26 Teachers

7 Educational assistants

2 Counselors/Psychologists

89% Average Teacher retention rate

93% of licensed teachers with more than 3 years of experience

No: Same principal for the last 3 years?



Philomath High School

Grades: 9-12





OUTCOMES

On-Time Graduation and Five-Year Completion rates separated by student group.

ON-TIME GRADUATION		FIVE-YEAR COMPLETION	
American Indian/Alaska Native:	*	American Indian/Alaska Native:	
Asian:	*	Asian:	
Black/African American:	*	Black/African American:	
Hispanic/Latino:	91%	Hispanic/Latino:	
Multiracial:	*	Multiracial:	
Native Hawaiian/Pacific Islander:	*	Native Hawaiian/Pacific Islander:	
White:	93%	White:	
Free/Reduced Price Lunch:	88%	Free/Reduced Price Lunch:	
Ever English Learner:	*	Ever English Learner:	
Students with Disabilities:	75%	Students with Disabilities:	
Migrant:	*	Migrant:	
Talented and Gifted:	*	Talented and Gifted:	
Female:	91%	Female:	
Male:	94%	Male:	
Non-Binary: Coming in 2021-22		Non-Binary: Coming in 2021-22	



Philomath Middle School

Grades: 6-8

541-929-3167 | 2021 Chapel Dr, Philomath 97370



STUDENTS WE SERVE^

373 Student Enrollment

^Student enrollment as of October 1, 2019

DEMOGRAPHICS

American Indian/Alaska Native

Students: <1%
Teachers: 0%

Asian

Students: 1% Teachers: 0%

Black/African American

Students: **0%** Teachers: **0%**

Hispanic/Latino

Students: 10% Teachers: 4%

Multiracial

Students: **6%** Teachers: **0%**

Native Hawaiian/Pacific Islander

Students: **0%** Teachers: **0%**

White

Students: 82% Teachers: 96%

INTRODUCTION

The At-A-Glance School and District profiles tell a story about Oregon's schools and districts. This year's profiles do not include statewide assessments data, class size data, or attendance data as a result of the necessary statewide school closures and the implementation of Distance Learning for All. The profiles present all available data not impacted by the state's response to COVID-19.

REQUIRED VACCINATIONS

93%

OUR STAFF (ROUNDED FTE)

19 Teachers

6 Educational assistants

1 Counselors/Psychologists

93% Average Teacher retention rate

76% of licensed teachers with more than 3 years of experience

Yes: Same principal for the last 3 years?

