# Adaptive Management Plan for State Forests Management Accompanying the Draft Western Oregon State Forest Management Plan

## **Contents**

Section 1: Vision for the Adaptive Management Plan	3
1a. Adaptive Management Plan Vision	3
1b. Adaptive Management Plan Goals	3
Section 2: Overview of Adaptive Management Plan	4
2a. Definition of Adaptive Management	4
2b. Key Tools	5
2c. Key Functions	5
2d. Relation to other Plans and Policies	6
Section 3: Staffing and Project Prioritization	9
3a. Staff	9
3b. Project Prioritization	9
3c. Resources	10
3d. Oversight	10
Section 4: Monitoring, Reporting Metrics and Quantifiable Targets	11
4a. Monitoring Approach	11
4b. Reporting Metrics	11
4c. Quantifiable Targets	12
4d: Monitoring Example	13
Section 5: Performance Measures	14
5a. Overview	14
5b. What are Performance Measures?	14
5c. History	14
5d. Development of New Performance Measures	14
5e. Performance Measures Reporting and Changes	15
Section 6: Habitat Conservation Plan Adaptive Management	16
6a. HCP Monitoring	16
6b. Adaptive management for the HCP	16
6c HCP Reporting	16

Section 7: Identifying Decision Support Needs from Monitoring	17
7a. Overview	17
7b. Decision Context, SDM Scale and Timeline	17
7c. Information Availability	18
7d. General Considerations for Constructing Alternatives	18
7e. Decision Process, Implementation, and Consequences for Future Monitoring	20
Section 8: Decision Recommendations	21
Section 9: The AMP Serving All of State Forests	22
9a. Expanding SDM Use	22
9b. Prioritization of SDM processes	22
Section 10: Communicating Results	23
10a. Overview	23
10b. Presenting Reports to the Board of Forestry	23
10c. Public Interface	23
Literature Cited	24
Appendix 1: Literature Review for Staff	25
Appendix 2: Current Reporting Metrics	25
Appendix 3: Performance Measures for the Board of Forestry	25
Appendix 4: Monitoring Plan	25

## **Section 1: Vision for the Adaptive Management Plan**

### 1a. Adaptive Management Plan Vision

The Oregon Department of Forestry (ODF) manages state forests to achieve Greatest Permanent Value (GPV) through the Western Oregon State Forest Management Plan (FMP). The FMP goals and strategies balance trade-offs to achieve specific GPV benefits – such as providing wildlife habitat, growing resilient forests, storing carbon for climate change mitigation, providing reliable revenue to counties, supporting economic opportunities, and ensuring access for recreation. The forest resource assessment and scientific assumptions used to develop the FMP goals and strategies will change over time, which is why ODF uses adaptive management to monitor resource changes and adjust FMP implementation accordingly. Accompanying the FMP, the Adaptive Management Plan (AMP) provides an expanded roadmap for the processes of monitoring, reporting, and decision support services that aid FMP implementation. The need for an AMP comes from the expanded scope of the draft FMP that includes adaptive management as a key tenet of its management approach, a companion Habitat Conservation Plan (HCP) with expanded monitoring requirements, and a commitment to accountability to the Oregon Board of Forestry (Board) and all Oregonians. With the AMP, monitoring, reporting, and decision support work will be continuously updated and shared in a more nimble and integrative manner than the hierarchy of the FMP, Implementation Plans, and Operations Plans. The AMP shares information from monitoring across plans to report management outcomes more efficiently and ensure that state forests provide GPV.

### 1b. Adaptive Management Plan Goals

The AMP will be:

- Transparent. Interested parties and ODF staff can easily access current work plans and planning documents for decision-making processes and anticipated timelines for delivering results.
- *Understood*. Interested parties and ODF staff know about the AMP and understand its mission and purpose.
- *Effective*. ODF manages state forests to achieve Greatest Permanent Value and can make changes to management practices based on new information.
- *Inclusive*. The AMP integrates interested parties and ODF staff into its processes and incorporates their feedback.
- Efficient and timely. The AMP focuses on informing planning and management via developing monitoring efforts that deliver useable results as quickly as possible.
- *Responsive*. When ODF detects issues through monitoring, it works to address management problems creatively, transparently, and effectively.
- *Valued*. Interested parties and ODF staff recognize the benefit that AMP products provide to state forests management and all Oregonians.
- *Reliable*. Decision analysis and monitoring design use the best available science to produce reliable outcomes.

## Section 2: Overview of Adaptive Management Plan

## 2a. Definition of Adaptive Management

One jargon-free definition of adaptive management is "learning by doing and adapting what one does based on what is learned" (Williams et al. 2009). In rule, adaptive management for the FMP means "the process of implementing plans in a scientifically based, systematically structured approach that tests and monitors assumptions and predictions in management plans and uses the resulting information to improve the plans or management practices used to implement them" (OAR 629-035-0000(2)). The FMP Guidelines describe how the planned implementation of adaptive management fits within this definition, which is expanded below.

The State Forests Division (Division) will use adaptive management as a tool within a broader decision-making framework (FMP 4.3.1). The reason for placing "adaptive management" under the umbrella of decision-making is because the term has many definitions in the scientific literature and in more informal usage. For example, in the HCP adaptive management "is a decision-making process used to examine alternative strategies (e.g., conservation actions) to meet the biological goals and objectives, and, if necessary, adjust future management actions based on new information" (WOSF HCP 2022). The OAR and HCP definitions are relatively broad and compatible, but others define adaptive management more narrowly as a specific tool for "recurrent decisions in which uncertainty impedes the choices of action and learning during early decisions can improve later decisions" (Hemming et al. 2022). The Federal Services' HCP Handbook illustrates the different tools available for changing management at different levels of scientific uncertainty and agreement on management objectives (Figure 1, USFWS and NOAA Fisheries (2016)). The AMP is using the broad definition of adaptive management from OAR and the HCP, which encompasses adaptive management (in a narrow sense) and other tools.

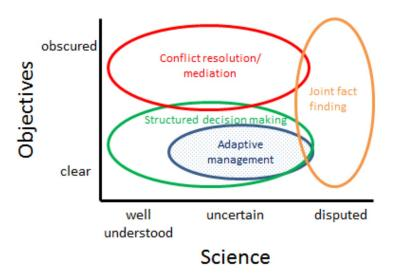


Figure 1: Different tools in a decision-making framework that may include adaptive management in a narrow sense (USFWS and NOAA Fisheries 2016).

### 2b. Key Tools

The AMP relies primarily on an integrated set of three learning-based tools to achieve its goals: adaptive management, structured decision making (SDM), and adaptive monitoring (FMP 4.3.1). These tools are reviewed in more detail in Appendix 1 for ODF staff desiring a technical background.

- 1) *Adaptive management*, in a narrow sense, enables managers to make a management decision despite having imperfect information. It reduces the uncertainty by purposefully tracking the outcomes of that decision to better inform the decision at the next iteration.
- 2) Structured decision making is a "collaborative and facilitated application of multiple objective decision making and group deliberation methods to environmental management and public policy problems" (Gregory et al. 2012). In other words, SDM is a process for enabling decision makers to make informed high-stakes decisions where the outcomes involve trade-offs between multiple objectives. Facilitators may work with interested parties, including ODF staff, to develop decision alternatives and examine trade-offs among the alternatives to creatively arrive at the best suite of alternatives for a decision-maker to consider.
- 3) Adaptive monitoring is an approach to designing monitoring that (a) addresses well-defined and tractable questions that are specified in advance of the program, (b) is underpinned by a rigorous statistical design, (c) is based on a conceptual model of factors believed to affect the components of interest, and (d) is driven by a practical need for the information (Lindenmayer and Likens 2009). The adaptive monitoring approach in the AMP embodies this approach by focusing on two goals: accurately estimating each metric and learning about the systems that affect these values.

## **2c.** Key Functions

The AMP offers direction and administration for (a) facilitating decision analysis with SDM, (b) designing monitoring, (c) reporting monitoring and SDM results and analyses, and (d) supporting other information and decision needs within the Division (green box, Figure 2).

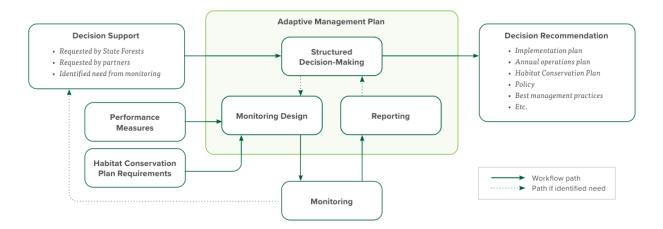


Figure 2. Diagram of the key functions and workflow of the Adaptive Management Plan relative to the Division's monitoring and decision support needs.

The following list shows the inputs and outputs of the AMP from Figure 2 with the corresponding sections of the AMP. Outputs will have different reporting requirements that are included in their respective AMP sections.

- The AMP will design monitoring for several Division initiatives with *reporting metrics* and *quantifiable targets* (Section 4).
- *Performance measures* are a select set of reporting metrics elevated for the Board to assess the outcomes of the FMP across GPV components (Section 5).
- The HCP has monitoring requirements and an adaptive management process to enact with input from the permit-issuing Federal Services (Section 6).
- If monitoring results indicate that undesirable conditions exist, *decision support* may be triggered (dashed arrow, Figure 2), leading to either an SDM process or directly to management changes (Section 7).
- *Decision recommendations* will be offered at the appropriate level of the Division's planning, depending on the scope and scale of the management decision (Section 8).
- The Division or partners can request decision support for a management question (Section 9). The AMP develops and facilitates the SDM process.

#### 2d. Relation to other Plans and Policies

The Board provides overall policy direction during FMP development (top row, Figure 3), which culminates in a finding by the Board that the FMP meets GPV prior to the adoption of the FMP as Oregon Administrative Rule (OAR). The FMP includes guiding principles, goals, and strategies. FMP goals are statements of what the State Forester intends to achieve for each forest resource within the planning area consistent with the GPV rule (OAR 629-035-0020). Strategies describe how the State Forester will manage the forest resources in the planning area to achieve the goals articulated in the plan. The AMP develops monitoring for the Board's performance measures that allows them to review the progress of the FMP implementation.

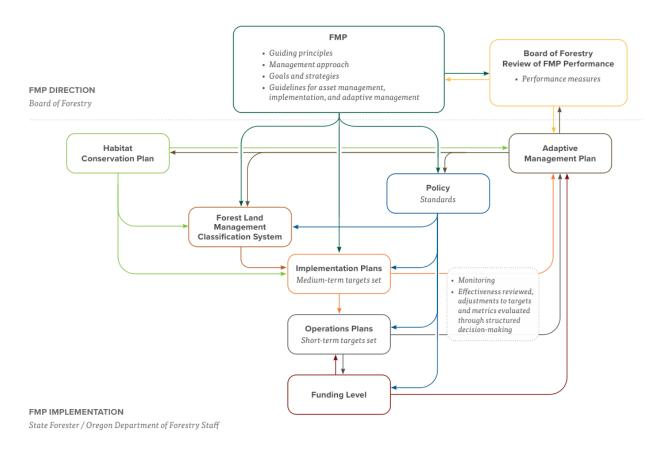


Figure 3. Diagram of the Division's plans and connections to the Adaptive Management Plan. Reproduced from the Western Oregon State Forest Management Plan Figure 4-1.

The AMP contributes to many aspects of FMP implementation (below dotted line, Figure 3). The FMP directs medium-term strategic Implementation Plans, which in turn direct short-term Operations Plans. The AMP evaluates monitoring results and provides a feedback loop during the planning process. The Division makes strategic changes to management with Implementation Plans, which could include changes to targets for existing reporting metrics or investments in new monitoring to address adaptive management questions.

For some management decisions the AMP will not be involved, such as harvest levels set during the Implementation Plan with an existing process for public and Tribal comment, model forecasting, setting targets, and monitoring outcomes. For AMP-associated monitoring, projects will be developed for inclusion in Implementation Plans with medium-term goals and quantifiable targets. All AMP-associated monitoring (reporting metrics and quantifiable targets) will be tracked in Appendix 2. The Operations Plans will include the specific monitoring by District each year, with details on the lead staff, methods, results, reporting, and timeline collated in Appendix 4.

The AMP develops and reports on HCP monitoring and adaptive management efforts in cooperation with the HCP Administrator in the Division and the Federal Services that grant the Incidental Take Permit (see Section 6). It is likely that monitoring projects and reporting for the HCP will require much of the capacity of the adaptive management program in the first several years after adoption.

To a lesser degree, monitoring and decision-support in the AMP may also be used in adjusting state forests management through policy standards, such as best management practices, or the Forest Land Management Classification System designating the use of an areas of state forests. For example, these changes could be initiated if targets are not met, if the Board requests a policy review, or if the Division initiates decision support for a management problem.

Funding levels determine the financial resources available to implement operations and monitoring. One key function of the AMP will be prioritizing monitoring projects to use resources efficiently (see Section 3b).

## **Section 3: Staffing and Project Prioritization**

### 3a. Staff

The primary lead for the AMP and its associated projects is the Adaptive Management Specialist in the Information Unit. Other technical staff within the Division will contribute based on the overlap of their assigned duties and AMP project needs. For example, the Biological Support Unit Manager will play a large role as the HCP administrator who will be responsible for its related monitoring, adaptive management, and reporting. Staff from the Information Unit and the Biological Unit will be the main contributors. These include specialists in forest inventory, wildlife biology, aquatic biology, GIS, and monitoring. The Deputy Division Chief and the Information Unit Manager will provide immediate oversight while a charter for an AMP oversight team is developed (Section 3d).

### 3b. Project Prioritization

The AMP contains a broad suite of monitoring and reporting needs to implement, which may be dependent on ODF staff capacity and financial resources. Multiple sources (public and Tribal engagement, ODF business needs, the HCP, and the Board) may identify needs for decision analysis, adaptive management, or monitoring that will be integrated and prioritized for efficiency.

The AMP sets priorities to develop workplans based on the following criteria comparing potential projects.

- Regulatory requirements, such as HCP compliance monitoring.
- Potential impact on GPV.
- Likelihood of influencing future management decisions.
- Degree of uncertainty or knowledge gap.
- Capacity or feasibility of getting answers in reasonable time and at a reasonable cost.
- Efficient integration with ongoing or planned monitoring.
- Potential for research partnerships.

The AMP team will develop an annual workplan to project the current monitoring and reporting timelines extending 10 years into the future. The timeline will be generated with different assumptions for anticipated funding levels. The workplan will include:

- For years 1-3 provide a detailed schedule of actions required for each project.
- Specify when releases of information will happen for the Board and public.
- Determine analytical assistance needed for a given year across projects to establish whether in-house resources will suffice or if contracting will be necessary.

Project prioritization and the annual workplan are approved by an oversight team (Section 3d).

#### 3c. Resources

Staff assignments will be made by the Information Unit and Resource Support Unit managers. The Deputy Division Chief may identify other staff within the Division who may contribute as needed.

Funding for monitoring will primarily come from ODF's share of the revenues generated from management activities on state forest lands and other funds available for the Division's operations. Other funding will come from the Division's commitments to implement the HCP and forest inventory investments that serve multipurpose monitoring applications. Some specific monitoring projects will be accomplished through budgeted strategic investments. AMP staff will seek out and apply for external grant funding or pursue cross-agency collaborations for monitoring as capacity allows.

### 3d. Oversight

The AMP's structure represents a broad departure from the Division's current approach to monitoring. The AMP itself should be a work in progress, improving over time. To this end, an oversight team will be convened to monitor the efficacy of the AMP. The oversight team will be comprised of the Information Unit Manager, the HCP Administrator, the Forest Resources Division staff (to be determined), the Division Chief, and agency leadership (to be determined). The team will meet at least twice a year. The oversight team will set and agree to a working charter early in its formation. The charter will clarify team roles and expectations and communicate the team's function and process to new members.

The purpose of the oversight team is to:

- Approve annual workplans for the AMP team's projects and activities.
- Review reporting metrics and HCP monitoring findings.
- Review when quantifiable targets for reporting metrics are not met and provide recommendations for remediation if needed.
- Consider the latest revenue projections, upcoming Adaptive Management Plan projects and priority list, and funding availability.
- Recommend changes to the prioritization and schedule of upcoming efforts.
- Enable meeting transparency (providing minutes, allowing community members to attend meetings, etc.).
- Approve an annual review submitted by the AMP team that serves as a means for communicating to the Board, Division staff, interested parties, Tribes, and the public on the progress and status of the AMP.
- Recommend and approve changes to the AMP as written to improve its performance, potentially using surveys of ODF staff, the Board, or interested parties (e.g., public or Tribal participants in SDM processes or State partner agencies).

## **Section 4: Monitoring, Reporting Metrics and Quantifiable Targets**

### 4a. Monitoring Approach

This section describes a general strategy to design new monitoring to efficiently provide actionable management information using the adaptive monitoring approach described in Appendix 1. New monitoring may include Board performance measures, HCP compliance and effectiveness monitoring, monitoring of FMP strategies, or adaptive management monitoring recommended through a SDM process. All of these measures are called *reporting metrics* for the purpose of the AMP. Many reporting metrics will have *quantifiable targets* designated to assess whether management is meeting the desired outcomes that are being monitored (i.e., utility thresholds) or exceeding triggers (i.e., decision thresholds) that would indicate a critical deficiency in the desired outcome (Martin et al. 2009).

An organizing theme of the AMP approach is that the choices the Division makes in what to monitor and how to monitor (or whether to monitor at all) could be improved through a decision support framework that incorporates SDM (FMP 4.3.1). This means that the many monitoring projects will be developed deliberately to be useful for management decisions and mindful of tradeoffs between alternatives, especially with regards to constraints within Division staff capacity. The description below of how reporting metrics and quantifiable targets are set resembles an SDM process, because monitoring is a management decision.

These monitoring efforts may have different objectives and constraints depending on the program and may not necessarily follow every aspect of the adaptive monitoring strategy. For example, reporting metrics to support the HCP biological goals and objectives have already been set and the AMP will focus on monitoring design and implementation. Subsequent sections will describe the unique cases of Board performance measures, HCP monitoring, and the SDM process (Sections 5, 6, and 7, respectively).

## 4b. Reporting Metrics

The AMP team will construct its list of reporting metrics from Board performance measures, HCP compliance and effectiveness monitoring, monitoring of FMP strategies, and adaptive management monitoring. The current list will be updated in Appendix 2 to track AMP work and indicate from where each reporting metric draws its data (i.e., monitoring, forest inventory, asset management) and to which reports they contribute (i.e., HCP reports, BOF annual reports, biennial performance measures reports). Much of the current list is already determined through HCP commitments or performance measures. When constructing new reporting metrics for assessing FMP strategies or as a component of an SDM process, adaptive monitoring will be used (Appendix 1).

The adaptive monitoring approach in the AMP focuses on two goals: accurately estimating each reporting metric and learning about the systems that affect these values (Lindenmayer and Likens 2009). The first goal, accurately estimating a reporting metric value, is necessary for

understanding the state of the reporting metric. The second goal is crucial, as by learning about the system affecting the reporting metric we may (a) conduct future monitoring more efficiently, (b) learn where on the landscape to focus management changes, (c) become informed about what those changes should be, (d) predict the condition of the reporting metric across state forests, and (e) evaluate the appropriateness of the reporting metric itself. With greater understanding about the system, the monitoring approach can change the next time around to provide more precise estimates and predictions.

### 4c. Quantifiable Targets

A quantifiable target has two components: a measure and a target. The measure provides a specific metric for consistently estimating and reporting the condition of the reporting metric. Measures are described in greater detail in Appendix 1. The target may represent a desired level of achievement for the measure (i.e., utility threshold), which may be a single value or a range of acceptable values. In some cases, the target may represent a trigger indicating a critical level at which a measure cannot exceed or fall below (i.e., decision threshold). In either case, the target is used in assessing whether management may need to change to improve the outcome for the reporting metric (Section 7).

Reporting metrics and their quantifiable targets are used in two contexts. The first is the assessment of the condition of state forests, for which we rely on the target values to judge the status of a reporting metric (e.g., the Board performance measures). The other is for decision-making when a management decision will affect multiple forest resources. Under a decision-making scenario, existing reporting metrics could serve as SDM objectives. Stakeholders develop different management alternatives that involve the reporting metrics, and the performance of different alternatives is judged by examining the predicted responses of the quantifiable target measures. The target values are less important in this context, as SDM relies more on the direction desired for objectives (e.g., maximize, minimize) to assess tradeoffs between alternatives rather than specific targets (Gregory et al. 2012).

To construct quantifiable targets, Gregory et al. (2012) recommend that the group (here, the AMP team) first build conceptual models of factors that influence the reporting metric. The conceptual model is a useful tool. It facilitates dialogue among team members, explicitly capturing and specifying different hypotheses of how factors affect the reporting metric. It can also be used to define the quantifiable target measure, determine the variables that need to be quantified by a monitoring program, provide the structure of statistical models, and by extension assist in estimating the consequences of different management alternatives. Appendix 1 explains these features in greater depth alongside a worked example.

Appendix 1 additionally details how targets may be set for quantifiable targets. Once a measure is selected, the AMP team considers values that would serve as a useful target. The group will consult regulations, literature, and subject-matter experts to set a target. However, they must think about how the target will be evaluated, potentially at broad scales across the landscape. The group works through different scenarios to explore risk sensitivity and refine both the target and the measure. The AMP team is tasked with publicly "showing their work" by providing the

quantifiable target measure, target, and rationale for each reporting metric they oversee in Appendix 2.

The team will assess quantifiable targets relative to monitoring results. Monitoring may trigger a need to review management actions or the accuracy of the monitoring, in which case decision support would be warranted (Section 7).

The targets and measures for quantifiable targets may change with approval, depending on the nature of the reporting metric (i.e., if a reporting metric is set by the HCP or Board, decisions for changes would not rest with the AMP team). The quantifiable target may be revised if new information indicates that it is reasonable to do so. This could include new scientific evidence, a change in regulations, or a change in its measure.

### 4d: Monitoring Example

Monitoring protocols are needed for monitoring projects that rely on field data. Appendix 1 provides examples for ODF subject matter experts to illustrate the process of developing a new reporting metric that requires field work and a spatial sampling design.

### **Section 5: Performance Measures**

### 5a. Overview

The Board uses performance measures to evaluate how well the FMP provides Greatest Permanent Value to Oregonians. This document proposes a set of new performance measures for social, economic, and environmental goals that would be adopted with the FMP. Performance measures will provide an up-to-date dashboard for the Board and the public to track the Division's progress towards meeting FMP goals. Performance measures currently vary in their readiness to be reported, as some require new data collection.

### **5b. What are Performance Measures?**

Performance measures are specific metrics that the Division will use to estimate and report the consequences of management with respect to objectives expressed through the FMP guiding principles, management approach, and goals. Draft performance measures were selected by using the following recommended criteria, while acknowledging that tradeoffs between these criteria may influence the final measures (Keeney and Gregory 2005, Gregory et al. 2012).

- **Unambiguous**: a change in the reported measure accurately represents a real change that people interpret in the same way, with adequate accounting for uncertainties.
- Complete and concise: the set of measures cover the range of relevant outcomes as concisely as possible without redundancy.
- **Direct**: measures directly describe outcomes, rather than related, easier-to-measure proxies.
- **Operational**: measures can be readily put into practice given practical constraints.
- **Understandable**: measures can be understood and communicated consistently to people in different interest groups with differing levels of technical understanding.

### 5c. History

The Division reported nine performance measures biennially from 2008-2013, 1 until economic conditions decreased staff capacity and performance measures reporting ceased. Through other reporting mechanisms, the Division continued annual reporting of some metrics such as revenue, timber volume, management treatments, recreational use, education & interpretation participants, and stream restoration projects.

## **5d. Development of New Performance Measures**

The Adaptive Management Specialist led the process of identifying potential metrics, reviewing existing data, and incorporating internal feedback. Potential metrics were derived from annual reports, previous performance measures, draft HCP requirements, FMP goals and strategies, Key Performance Measures reported to the Oregon Legislature, the ODF Climate Change and Carbon

<sup>&</sup>lt;sup>1</sup> Board of Forestry State Forests Performance Measures Report (2013). https://digital.osl.state.or.us/islandora/object/osl%3A33946

Plan, the 2019 Measurable Outcomes Report, and other group brainstorming meetings. The resulting 150 potential performance measures were consolidated based on values expressed by Board members, the five criteria listed above, and consideration of monitoring projects that could be sustained for long-term reporting.

The proposed performance measures received feedback in February 2023 from District leadership, Salem subject matter experts, the Recreation, Education, and Interpretation team, and outside consultants. After Board member feedback in March 2023, metrics were refined for another round of review by Board members, State Partners, and science reviewers in May 2023. Targets will be drafted after additional analysis of modeled FMP outcomes for different scenarios will be presented to the Board in winter 2023-24. Methodological details for data collection, reporting, and targets for each performance measure will be provided in Appendix 3.

### 5e. Performance Measures Reporting and Changes

The AMP team will report the status of performance measures to the Board biennially. The Board will decide if changes to the performance measures and their components are needed. If components of performance measures do not meet targets or fall within acceptable ranges, the Board may request the Division to examine the causes of deficiencies and propose corrective management changes. However, performance measures span resources with inherent tradeoffs so a deficiency in one performance measure may not necessarily trigger management changes without considering other resources and constraints.

## Section 6: Habitat Conservation Plan Adaptive Management

## 6a. HCP Monitoring

The Division will monitor and report trends in quantity and quality of habitat for covered species over time within the permit area of the HCP. This will include compliance monitoring to ensure adherence to HCP implementation and management standards, and effectiveness monitoring to determine if conservation actions are having the intended effect on habitat conditions for covered species. Each conservation action in the HCP has compliance and effectiveness monitoring requirements that include targeted actions, metrics, and methodology (HCP Chapter 6). While the terminology is slightly different, the monitoring proposed in the HCP provides reporting metrics and quantifiable targets (if applicable) that will be included in the AMP. The adaptive monitoring strategy described in Section 4 and Appendix 1 could be used for new monitoring developed during the onset of HCP implementation.

The Division will dedicate staff and funding to the HCP monitoring commitments (HCP Chapter 8). Much of the AMP team will be developing the HCP monitoring program as well. The key point of contact for the HCP adaptive management process is the HCP administrator (currently assigned to the Biological Support Unit manager), who will determine the need for adaptive management in consultation with the permit-issuing Federal Services.

### 6b. Adaptive management for the HCP

Adaptive management will follow the process proposed in the HCP Chapters 6 and 7. The process has similar steps to adaptive management described in Appendix 1. The Division and the Federal Services will respond to changed circumstances, unforeseen circumstances, monitoring results, new information, and improvements in monitoring technology to examine alternative strategies (e.g., conservation actions) to meet the biological goals and objectives of the HCP.

Adaptive management responses will be triggered when changed circumstances, monitoring or other information indicates that existing practices are under- or over-achieving the biological goals and objectives or that alternative practices are available that can achieve the biological goals and objectives more efficiently and effectively. The level of adjustments from adaptive management are expected to fall within the conserved habitat areas or to the HCP's operating conservation program. Adjustments may be included in annual budgets, district Operations Plans, district Implementation Plans, or operational policies. Adaptive management responses fall within the range of covered activities.

## 6c. HCP Reporting

Adaptive management adjustments will be documented in annual reports submitted to the permitting agencies, along with details on the monitoring program. More extensive 5-year midpoint check-in and 10-year comprehensive reviews will assess the entire monitoring program and conservation actions. These extensive reviews will be the best opportunity to make adaptive management adjustments to the HCP implementation.

## **Section 7: Identifying Decision Support Needs from Monitoring**

### 7a. Overview

If the reported monitoring results indicate quantifiable targets were not being met, the AMP team with their oversight team would then recommend to the Division's leadership to initiate a decision-support process (Figure 2). Once decision support is requested, a decision support process (SDM) or direct management changes will follow.

The decision maker may decide the team should not enter into a decision-making process and instead should continue monitoring (or similar decision). In this situation, the decision maker is undertaking their own decision process. If the decision maker thinks additional information is necessary and communicates this to the AMP team, then the AMP team can adjust the next round of monitoring to provide the decision maker with crucial missing information (presuming that the uncertainty can be reduced via monitoring).

If the decision maker decides to direct AMP team to enter a decision-making process, the team will provide the decision maker with a suite of well-considered decision alternatives that include changes to management as well as a baseline alternative to continue monitoring. The team is highly encouraged to use a SDM process to create the alternatives. The SDM process may be relatively straightforward and require minimal investment from the Division and others for several reasons:

- There will be a limited number of participants including team members, a neutral facilitator, the decision maker, and additional staff members as needed.
- Team members will have information on the system already as a consequence of monitoring. This includes models, hypotheses, data, and analysis results. The adaptive monitoring (Appendix 1) approach used to collect monitoring data should provide the team with useful information that will help in estimating the consequences of different alternatives.
- The management decision may not impact HCP monitoring metrics and would therefore lack that level of complexity. The decisions may rather center around determining the scale, timeframe, and structure of management actions.

We next describe in greater detail how a management change decision using SDM will be carried out. Appendix 1 explains SDM terms and concepts.

### 7b. Decision Context, SDM Scale and Timeline

#### 7b.i. Decision Context

The SDM process will begin with a consideration of the decision context. The AMP team will work with Division staff to determine who is needed in the process and when. The process will have a greater chance of providing a decision maker with useful and understandable information

if the decision maker is identified both early on and as part of the process. An SDM facilitator will be selected to assist the process by creating an objective, supportive, and efficient environment. The group will also determine how to communicate their progress and incorporate feedback from outside the group. As described in Appendix 1, the AMP team and the decision maker would likely benefit from conducting a decision sketch – a quick run-through of the SDM process – to better define the decision, the decision's scope, and the people necessary to include in the SDM group.

#### 7b.ii. SDM Scale and Timeline

The decision maker, AMP team, and ODF staff should additionally discuss the resources available for an SDM process as well as a desired timeline. The decision sketch may help inform the group about the commitment necessary to conduct an informative SDM process, as well as the level of risk (e.g., they may discover in the decision sketch that the decision may be more contentious than anticipated). The timeline for the SDM process will depend on the anticipated complexity of the SDM process, resource availability, and immediacy of the decision.

### 7c. Information Availability

The SDM group will have monitoring data available for use. The decision sketch may also indicate other information sources that may be useful, including other research projects, management and monitoring projects in other states or nearby regions, and information from ODF policy and field staff, and external experts. The group will need to consider information useful for estimating the consequences of different decisions, including uncertainty around outcomes. The group may proceed by altering or enhancing the influence sketch to explore how different management actions may affect the metric's measure.

### 7d. General Considerations for Constructing Alternatives

Developing management change alternatives for an SDM process will likely involve the consideration of a few predictable decision features. There may be other decision aspects and objectives in the process, but the following features are worth consideration.

### 7d.i. Degrees of Adaptive Management

Appendix 1 describes the linkage between the SDM process and adaptive management. Since the sixth and final step of an SDM cycle involves monitoring the outcomes of a decision, any management decision made will likely fall somewhere between passive and active adaptive management.

A passive adaptive management alternative represents a management change made across the landscape or in all areas where a particular condition (e.g., steep hillslopes) was present. Monitoring would determine whether the change had the desired, predicted outcome. An active adaptive management approach would be more experimental in design, with several different management options implemented in different areas (e.g., harvest units) that are ideally randomly selected, with the outcomes tracked in each. As described in Appendix 1, institutional learning occurs fastest using active adaptive management, but passive adaptive management may

be the easiest to implement. Active adaptive management is most useful where the SDM process identifies a critical knowledge gap that, if resolved, would alter or direct the management decision.

An SDM management change alternative can combine passive and active adaptive management, perhaps applying a specific change across state forests while experimenting with different management changes in a subset of areas (see Figure A1.3 for hypothetical examples).

### 7d.ii. Spatial Considerations

As alluded to above, the development of SDM alternatives should and likely will include a consideration of where changes to management occur. For instance, Alternative 3 in Figure A1.3 involves maintaining management practices statewide except for an active adaptive management application of management changes in a single geographic area, while Alternative 1 enacts the same management change across all state forests. The SDM group has the latitude to consider where management changes could occur, including different management changes in different regions. The group can also create alternatives that apply different prescriptions to separate regions or parts of the landscape, perhaps as informed by monitoring results.

### 7d.iii. Temporal Considerations

Since the purpose of the SDM group is to develop possible management actions to correct the trajectory of an underperforming metric, the group may consider and include the timeliness of a metric's change as a decision objective. For instance, one alternative may continue monitoring and gather more data to improve the precision of the estimate for the metric. However, this will postpone making a management decision, meaning that management change to the metric cannot begin to occur for at least the time it takes to complete the next round of monitoring.

Alternatively, a state-wide management change may result in the fastest possible improvement of the metric's condition, assuming the management change is appropriate. Herein lies a trade-off between effectiveness and time to resolution: an active adaptive management approach will not apply the best change across the entire landscape, but it will test more than one management approach that may outperform the status quo. An evaluation of outcomes may reveal an acceptable state-wide approach. Again, strategies may include combinations of passive and active adaptive management.

The SDM procedure offers an opportunity to explore how swiftly it will take a change in management to alter monitoring results for the metric. It may be years to change the outcomes of the metric's estimate. However, the speed at which change will occur can be predicted to set expectations for the Board and public. They can also be used to justify altering monitoring to track how well the management changes are performing. During this time, it may be reasonable to reduce or temporarily halt monitoring efforts to estimate the metric regionally, since a management change decision has already been made and has not had time to effectively change the metric's status on the ground.

### 7d.iv. Effort and resource availability

The SDM group will need to consider the effort required to enact and monitor a management change. Implementation of a state-wide active adaptive management program would be prohibitively expensive. However, a similar program may be more manageable on a much smaller geographic scale. Passive adaptive management may be easiest to implement and monitor.

## **7e. Decision Process, Implementation, and Consequences for Future Monitoring**

The SDM procedure will follow the steps described in Appendix 1 – review the decision and decision space, develop objectives, construct alternatives, estimate consequences of alternatives, and examine trade-offs. The group may provide the decision maker with a ranked list of alternatives, or a suite of alternatives with an explanation of team member support for different alternatives. The alternatives will include considerations of the monitoring that they will require. At this point the decision maker is tasked with making a decision. They will also likely document the reasoning behind their decision so that they may explain it to the Board and other stakeholders.

The decision itself needs to be carried out, including changes to management and monitoring. The means for integrating the decision into the Division's management depends on the type of management change. A change to standards compliance would likely require a change in operations, along with a communication of the change throughout the Division. Field staff will require an explanation of the change and their supervisors would need to prioritize the shift in staff workload. A change in standards implementation would be brought up in the periodic development of Implementation Plans for public comment.

The decision will also likely affect the next iteration of monitoring for the metric(s) involved. The decision will need to specify the type of monitoring required to verify that the management change worked as intended. The SDM process will also inform the AMP team of the time required to detect an improvement in the metric status. Therefore, when the team reconvenes to develop the next round of monitoring, they will pursue an alternative form of monitoring for the metric(s). The monitoring may entirely shift from an estimation of metric status to effectiveness monitoring.

### **Section 8: Decision Recommendations**

Decision recommendations from the SDM process will be offered at the appropriate level of the Division's planning, depending on the scope and scale of the management decision (Figure 2 and Figure 3). As AMP efforts reach a reporting stage, they will be evaluated by the AMP team and the oversight team. If results potentially warrant changes to strategies or implementation, the team will meet with the relevant decision-makers and request guidance for the next steps.

The timeline for reporting decision analysis products and monitoring results will complement Implementation Planning and comprehensive reviews of HCP implementation. The Implementation Plan is the key opportunity for the decision-making process, public and Tribal engagement, and adaptive management changes based on monitoring. Decisions about monitoring investments over the next decade will be made during implementation planning. The AMP workplan will prioritize information needs for Implementation Plans two years prior to their revisions.

## **Section 9: The AMP Serving All of State Forests**

### 9a. Expanding SDM Use

The management of State Forests is complex and there may be disagreements about consequential management decisions that do not directly relate to the reporting metrics. For instance, there may be a disagreement about the optimal reforestation planting density and species mix in different regions. A concern may arise that some seedling species and density combinations may be more expensive and less effective than others. The Division may elect to create an SDM process that includes the AMP Team and key Division staff to consider different strategies – and to build understanding and support for the decision that is made. The decision itself may, as described in Appendix 1, involve combinations of broad management change with experimentation in certain regions and monitoring. These efforts could represent a valuable AMP service to the Division.

SDM may be a useful tool if some or all of the following conditions exist:

- The decision is complex, meaning that there are several aspects (objectives) that are relevant to the decision.
- There is disagreement among the deliberating group about the importance of different tradeoffs and objectives inherent in the decision.
- The decision maker would benefit from having a suite of well-thought-out alternatives to consider.
- The decision maker and groups could benefit from learning more about the decision, particularly from different perspectives.
- If the decision is contentious, the Division would benefit from a transparent and defensible decision process.

Figure 2 depicts a pathway for units aside from the AMP to enter into SDM. The units would request decision support from upper management, who could in turn agree that SDM may be of use.

## 9b. Prioritization of SDM processes

Section 3d states that the oversight team assists in developing and prioritizing a task list for the AMP team. In particular, the oversight team will consider the Division's SDM needs alongside other demands. The Division will need to convey the expected importance of the SDM procedures, and the oversight team will need to explain the consequences of including an SDM process on the monitoring prioritization list and timeline.

## **Section 10: Communicating Results**

### 10a. Overview

Communication is a critical aspect of the AMP's function. The AMP team will communicate its progress through the existing Implementation Plan engagement, presentations to the Board, and directly interfacing with the public and Tribes.

### 10b. Presenting Reports to the Board of Forestry

The AMP team will present performance measures reports to the Board biennially to ensure that the Board members are aware of current efforts. The Board can review each performance measure and target, the time that has passed since the last measurement, and the number of performance measures for which information is lacking.

The AMP team will be a part of other reports to the Board regarding FMP implementation, HCP monitoring, IP development, and policy changes resulting from AMP work or SDM processes.

If the level of impact is high, the Board may review progress on SDM procedures, including justifications for initiating SDM, the progress and expected timeline of an ongoing SDM process, and a synopsis of SDM outputs (alternatives) and the Division's subsequent decisions. The decision-maker may be asked by the Board to explain their decision considering associated SDM processes.

### 10c. Public Interface

The Board meetings will serve partially as a means of informing the public about the Division's actions around the AMP. The Division will consider alternative outlets for information, such as a web subdirectory on its Oregon.gov website for the AMP and its work. The website will provide updated information on reporting metrics and serve as a repository for reports produced by the AMP team. The public will have access to the reporting metrics prioritization and workplans, which are anticipated to be updated once annually. They will also have information on the status of performance measures and anticipated updates.

The SDM process may involve Tribes, interest groups, and technical expert teams. As described in Appendix 1, the SDM procedure is a "deep dive" into the issues surrounding a decision, involving a great deal of effort supporting the SDM team while they investigate alternatives. The entire process is more likely to gain acceptance if there is a public component as well. A website can certainly provide information regarding the stages an SDM process is going through, plus archive and showcase past efforts. More is likely needed. One option is to include a public component to the SDM process. The Division may hold public events to communicate the progress and considerations an SDM team is currently undergoing and allow the public an opportunity to provide feedback. The Division may also send out press releases about the process to help ensure that the broader audience knows about the SDM process and public involvement.

### **Literature Cited**

- Gregory, R., L. Failing, M. Harstone, G. Long, T. McDaniels, and D. Ohlson. 2012. Structured decision making: a practical guide to environmental management choices. John Wiley & Sons.
- Hemming, V., A. E. Camaclang, M. S. Adams, M. Burgman, K. Carbeck, J. Carwardine, I. Chadès, L. Chalifour, S. J. Converse, L. N. K. Davidson, G. E. Garrard, R. Finn, J. R. Fleri, J. Huard, H. J. Mayfield, E. M. Madden, I. Naujokaitis-Lewis, H. P. Possingham, L. Rumpff, M. C. Runge, D. Stewart, V. J. D. Tulloch, T. Walshe, and T. G. Martin. 2022. An introduction to decision science for conservation. Conservation Biology 36:e13868.
- Keeney, R. L., and R. S. Gregory. 2005. Selecting Attributes to Measure the Achievement of Objectives. Operations Research 53:1–11.
- Lindenmayer, D. B., and G. E. Likens. 2009. Adaptive monitoring: a new paradigm for long-term research and monitoring. Trends in Ecology & Evolution 24:482–486.
- Martin, J., M. C. Runge, J. D. Nichols, B. C. Lubow, and W. L. Kendall. 2009. Structured decision making as a conceptual framework to identify thresholds for conservation and management. Ecological Applications 19:1079–1090.
- USFWS and NOAA (U.S. Fish and Wildlife Service and National Oceanic and Atmospheric Administration) Fisheries. 2016. Habitat conservation planning and incidental take permit processing handbook. US Department of the Interior, Fish and Wildlife Service, and US Department of Commerce, National Oceanic and Atmospheric Administration National Marine Fisheries Service.
- Williams, B. K., R. C. Szaro, and C. D. Shapiro. 2009. Adaptive management: the US Department of the Interior technical guide. US Department of the Interior.

## **Appendix 1: Literature Review for Staff**

In development

This review of adaptive management, structured decision making, and adaptive monitoring is for ODF technical specialists who will be developing new monitoring programs and facilitating decision-making efforts. Much of this review was contracted by the Division to support a 2018-2019 effort to expand adaptive management and plan new monitoring for each FMP resource strategy. It has been revised in 2023 to complement the AMP for those who desire more scientific background on the tools we will use to monitor, learn from, and implement the FMP.

## **Appendix 2: Current Reporting Metrics**

In development.

This appendix will track all reporting metrics and quantifiable targets for AMP-associated monitoring. This information will be used in district Implementation Plans, Performance Measures reports, and HCP reports.

## **Appendix 3: Performance Measures for the Board of Forestry**

Attached as separate document.

## **Appendix 4: Monitoring Plan**

In development.

For each reporting metric, this document with share details of how they will be monitored, analyzed, and reported. This information will be used for monitoring operations and for sharing information in district Operations Plans and annual HCP reports.