> Choosing a PCP 360

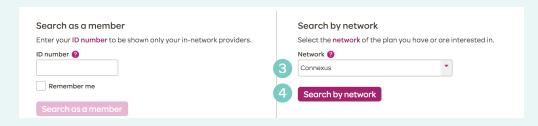
How to choose your PCP 360

Choose your PCP 360 by following these simple steps.

- 1) To choose a PCP 360 for yourself or another member on your plan, visit modahealth.com/OEBB
- 2 Click the Find Care link on the left side of the page (shown below)



- 3 Use the "Search by network" option on the right side of the screen to choose the Connexus Network
- 4 Then, click "Search by network"



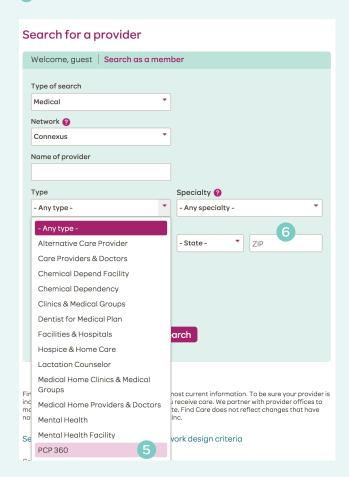


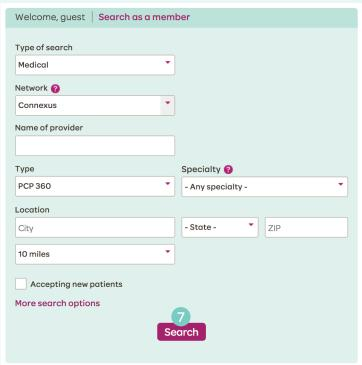


modahealth.com

> Choosing a PCP 360

- 5 From the "Type" dropdown menu, choose "PCP 360"
- 6 Enter your ZIP code
- 7 Click "Search"





You will know a provider is a PCP 360 if you see the "360" graphic under their phone number (see below).



We're here to help

Just email OEBBquestions@modahealth.com or call one of our customer service teams. Medical/Vision Customer Service: 866-923-0409 Dental Customer Service: 866-923-0410 Pharmacy Customer Service: 866-923-0411

TTY users, please call 711.

Moda, Inc. complies with applicable federal civil rights laws and does not discriminate on the basis of race, color, national origin, age, disability or sex. ATENCIÓN: Si habla español, hay disponibles servicios de ayuda con el idioma sin costo alguno para usted. Llame al 1-877-605-3229 (TTY: 711). 注意:如果您說中文,可得到免費語言幫助服務。請致電 1-877-605-3229 (壁啞人專用:711)