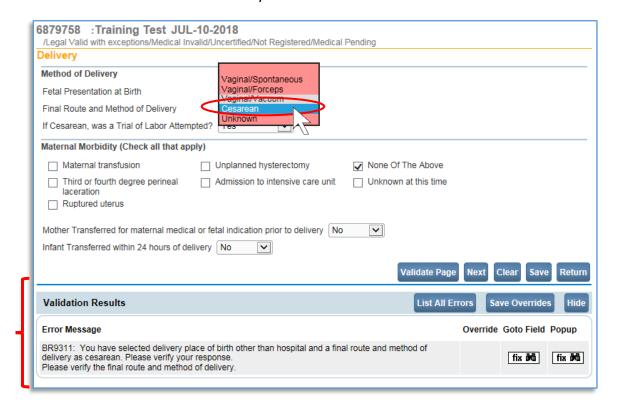


New Edits in Birth Module

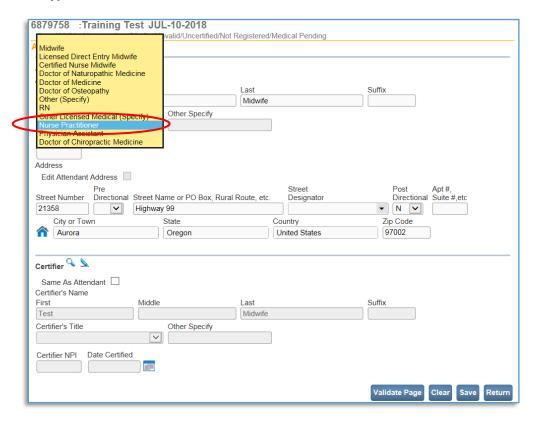
Four new edits were implemented in OVERS on September 10, 2018. These new edits appear in the birth module under the Facility section. These edits were added to improve data quality.

1. Final Route and Place of Birth specifications: In the Birth Module, on the Delivery page, a red edit will trigger if "Cesarean" is selected from the drop-down list for Final Route and Method of Delivery and when the Place of Birth is other than "Hospital." A Cesarean can only be done in a hospital. The red edit will prompt the user to change either Place of Birth or "Cesarean" method of delivery.



You will not be able to certify the case until you have changed this information to clear the red edit or called the OVERS Help Desk. Contact the OVERS Help Desk at 971-673-0279 Monday – Friday 8:00 AM – 5:00 PM.

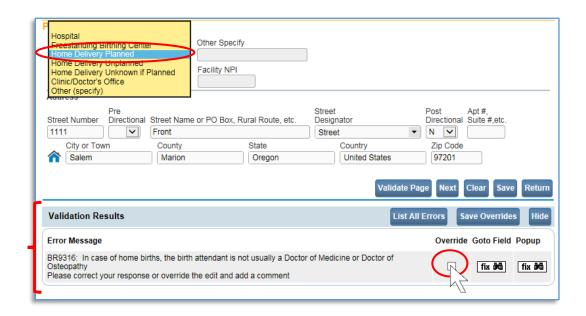
2. Final Route Cesarean and Attendant Type: In the Birth Module, on the Attendant/Certifier page, a yellow edit will trigger if the Attendant Type selected is other than a "Medical Doctor" or "Doctor of Osteopathy" when Final Route and Method of Delivery is "Cesarean." The edit will prompt the user to the correct Attendant Type or final method of delivery. Cesareans should only be attended by a MD or DO. This edit was added to clarify that the user meant to enter the specific combination of Method of Delivery and Attendant Type.





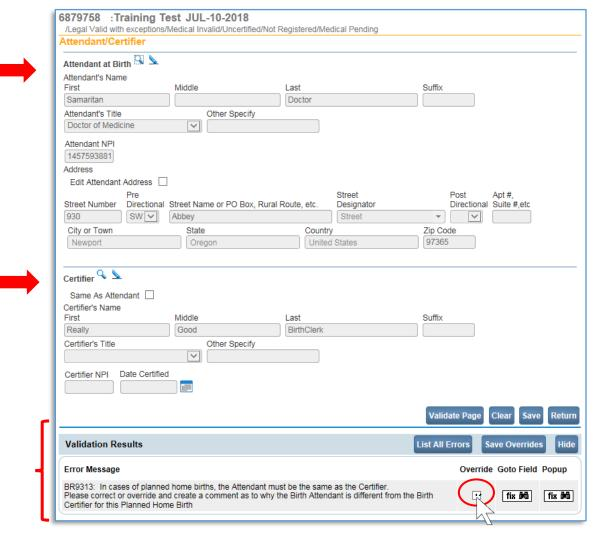
If override is needed, in the Validation Results section, check the box under "Override" and select the "Save Overrides" button. The fields will remain yellow but you can continue to the next page.

3. Attendant Type and Home Birth Selection: In the Birth Module, on the Place of Birth page, a yellow edit will trigger if any Home Delivery options are selected and Medical Doctor or Doctor of Osteopathy is entered as an Attendant Type. The edit will prompt the user to correct the Attendant Type or the Place of Birth. In the case of home births, the birth attendant is not usually a MD or DO. If data entered is correct then an override must be chosen. This edit was added to clarify that the user entering the data meant to enter the specific combination of Place of Birth and Attendant Type.



If override is needed, in the Validation Results section, check the box under "Override" and select the "Save Overrides" button. The fields will remain yellow but you can continue to the next page.

4. Certifier Type and Home Delivery Selection: In the Birth Module, on under the Attendant/Certifier page, a yellow edit will trigger if Attendant is not the same as the Certifier and the Place of Birth is listed as "Planned Home Birth." The edit will prompt the user to change Certifier Name, Attendant Name or Place of Birth. The edit can also be saved as an override. This edit was added to clarify that the user entering the data meant to enter a diffferent Attendant and Certifier when the Place of Birth was listed as a "Planned Home Birth."



If override is needed, in the Validation Results section, check the box under "**Override**" and select the "**Save Overrides**" button. The fields will remain yellow; however you can continue to the next page.

For any questions or assistance, contact the OVERS Help Desk at 971-673-0279 Monday – Friday 8:00 AM – 5:00 PM.