

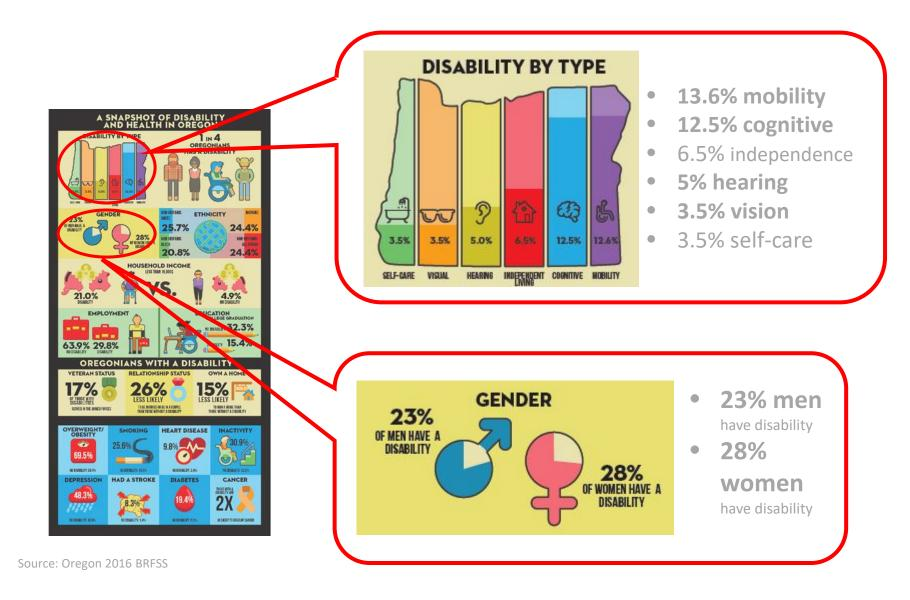
Oregon Office on Disability and Health



Nearly 1 in 4 Oregonians lives with a disability.

Source: Oregon 2016 BRFSS

Sociodemographics



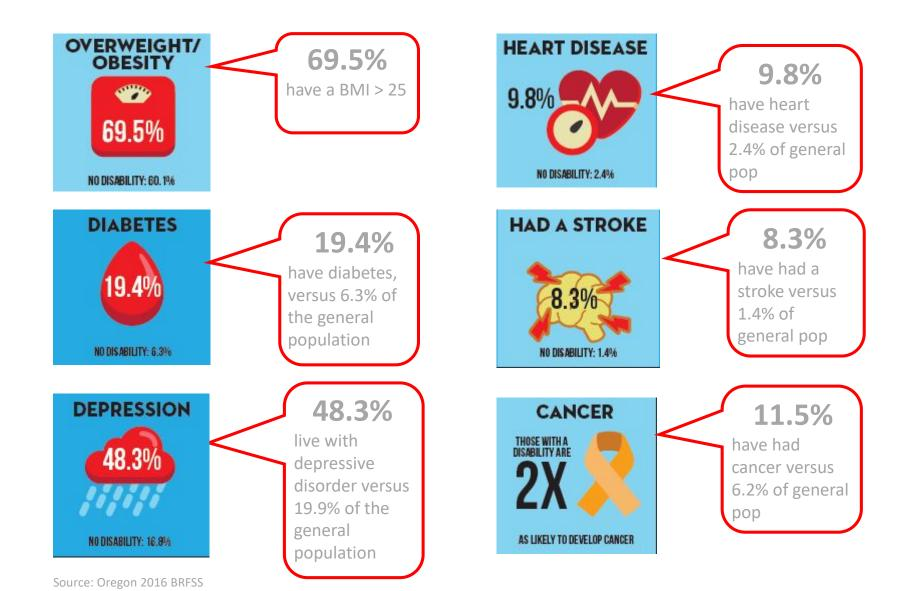
Health Risks among Oregonians living with disability



Nearly 43% Oregonians with disabilities rate their health as fair or poor, compared to 8% of Oregonians without disabilities.

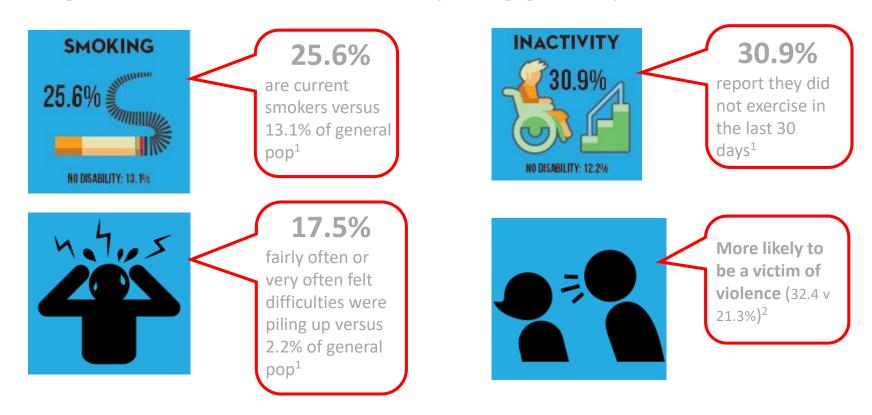
Source: Oregon 2016 BRFSS

Oregon living with disability...



Risk factors

Oregonians with disabilities are more likely to engage in risky health behaviors



While "the gap in any of these individual indicators may not be dramatic, their cumulative effects are". 3

Sources: 1. Oregon 2016 BRFSS

^{2.} Rand, M.R., Harrell, E. (2007). National crime victimization survey: crime against people with disabilities. Bureau of Justice Statistics Special Report, Oct 2009:NCJ 227814.

^{3.} Krahn, G.L., Correa-De-Araujo R. (2015). Persons with Disabilities as an Unrecognized Health Disparity Population. *American Journal of Public Health*, 105(2): S198-S206.