Oregon's Weekly Surveillance Summary Novel Coronavirus (COVID-19)



Oregon Public Health Division

Published August 5, 2020

Background

COVID-19 Weekly Report data will be finalized every Sunday at 11 p.m. PDT, and the report will be published on Wednesday. Please note that the data reported here are continually being updated. For daily up-to-date information visit the OHA COVID-19 web page: https://govstatus.egov.com/OR-OHA-COVID-19.

As of 11 p.m. Sunday, August 2, there have been 19,366 cases of COVID-19 reported to the Oregon Health Authority. Of these, 1,011 (5.2%) are "presumptive" cases—i.e., people with COVID-19-like symptoms and close contact with a confirmed case, but who did not have a confirmatory laboratory test. Though not confirmed, presumptive cases are highly likely to have COVID-19, given their specific symptoms and known exposure. Presumptive cases are encouraged to seek testing to confirm that they do have COVID-19. Presumptive cases who test positive are recategorized as confirmed cases.

These data represent a snapshot of COVID-19 risk factors and clinical and demographic characteristics of cases, and they include data on cases with pending investigations. Not all cases have been interviewed at the time of this report. The data shown in this report come from Oregon's electronic disease surveillance system for reportable diseases.

During the week of July 26–August 1,* 33,918 Oregonians were tested for COVID-19, and 6.4% of them had a positive result.† Not all positive tests represent new cases; some are from specimens collected from people who had already been counted as presumptive cases. The number includes tests done at all locations, including commercial non-hospital-based laboratories, hospital laboratories and Oregon State Public Health Laboratory.

Weekly Report Summary

During Monday, July 27, through Sunday, August 2, OHA recorded 2,278 new cases of COVID-19 infection—up slightly from last week's tally of 2,241. In addition, 39 Oregonians were reported to have died, up from last week's toll of 27. Statewide, cumulative reported COVID-19 cases have reached 19,366 (45 cases per 10,000 Oregonians), and 328 Oregonians (0.8 deaths per 10,000 Oregonians) are known to have died with COVID-19 since the beginning of the outbreak. Recent data on mortality in Oregon, including deaths related to COVID-19, are available at https://public.tableau.com/profile/oha.center.for.health.statistics#!/.

The percentage of tests positive increased from 5.1% to 6.4%. Hospitalizations have increased since the beginning of June; 141 were reported during July 27–August 1, up from the previous week's 127. The age group with the highest incidence of reported infection continues to be 20-29-year-olds, with rates decreasing in subsequent decades of life. COVID-19 hospitalization and death rates increase with age; 152 (46%) of 328 deaths were among persons at least 80 years of age, and 238 (73%) in persons 70 and older. Additional data are available at

https://public.tableau.com/profile/oregon.health.authority.covid.19#!/vizhome/OregonCOVID-19CaseDemographicsandDiseaseSeverityStatewide/DemographicData.

Most cases continue to be "sporadic" (Figure 1), meaning that no source for the case was identified. This is consistent with diffuse community spread. Outbreaks in care facilities (Table 5) and workplaces (Table 7) continue to be reported and investigated by local public health authorities.

^{*} This date range aligns with CDC's "MMWR week."

[†] Does not include antibody (serology) tests.

Oregon's Weekly Surveillance Summary Novel Coronavirus (COVID-19)



Oregon Public Health Division

Published August 5, 2020

Clinical Characteristics, Risk Factors and Demographic Characteristics

Figure 1 shows the number of cases reported by week of onset and epidemiologic link. Figure 2 shows the number of sporadic cases reported by week of onset and race. Figure 3 shows the number of sporadic cases reported by week of onset and ethnicity. Figure 4 provides information on signs and symptoms from all COVID-19 cases. Of 19,366 cases, 12,890 (75.6%) reported having signs and symptoms of COVID-19. The most commonly reported symptoms are cough (n=9,846, 50.8%) and headache (n=9,212, 47.6%). Figure 3 provides information on the percentage of COVID-19 cases that report symptoms. Figure 4 provides information on risk factors from all COVID-19 cases. The most common risk factors are having contact with a known COVID-19 case prior to symptom onset (n=12,808, 66.1%) and having underlying medical conditions (n=8,801, 45.4%). Note that a person may report more than one sign/symptom or risk factor.

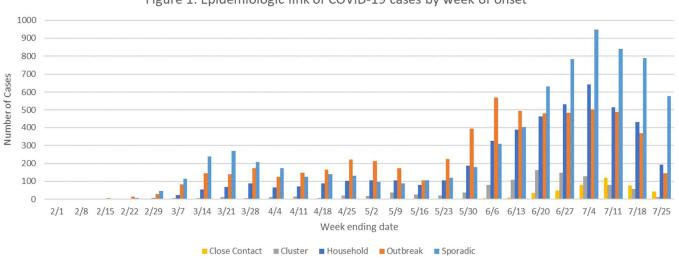
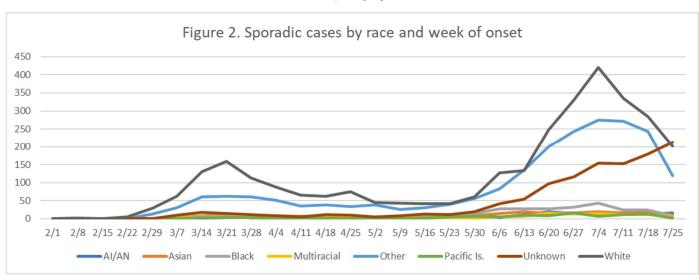


Figure 1. Epidemiologic link of COVID-19 cases by week of onset

Where displayed by week in this report, case data are categorized by week of reported symptom onset, not by date of case report. This results in reduced numbers in the most recent week or more due to reporting lags.

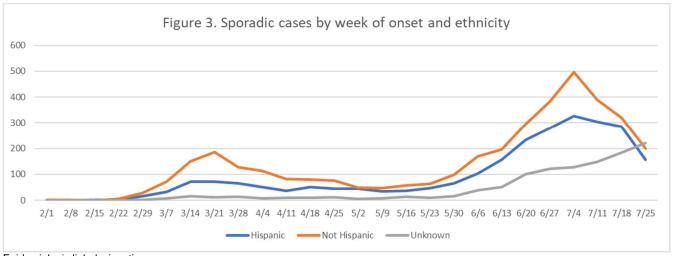


Oregon's Weekly Surveillance Summary Novel Coronavirus (COVID-19)



Oregon Public Health Division

Published August 5, 2020



Epidemiologic link designations

Sporadic: Cases who do not have known exposure to another case or outbreak.

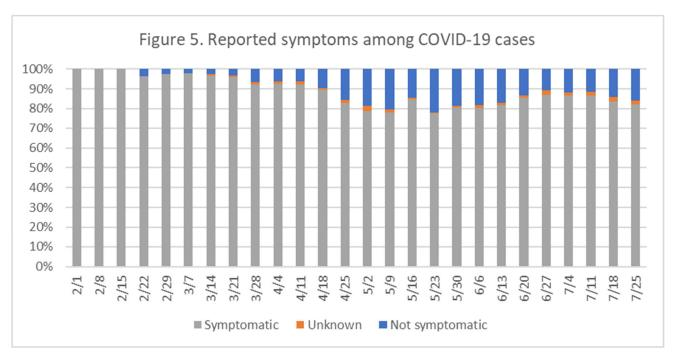
Outbreak: Cases who have a shared, defined exposure with at least one other case. For example, a defined exposure could be an event, a workplace, a congregate facility, etc.

Cluster: Cases who had contact with another case, but the exposure is not well defined. For example, cases from two households who interacted many times prior to illness onset.

Household: Cases who were exposed to another case in their household.

Close contact: Cases who were exposed to another case, not in their household. This designation was added on 7/15.

Due to the lag between case reporting and case investigation, the proportion of cases categorized as sporadic is high in the most recent week or more; some of these cases will be recategorized after investigation is completed.



Oregon's Weekly Surveillance Summary Novel Coronavirus (COVID-19)



Oregon Public Health Division

Published August 5, 2020

Figure 6. Reported risk factors from all COVID-19 cases (n= 19,366) Contact with confirmed 12.6% 21.3% case Congregate living* 14.6% 72.0% Health care worker 15.5% 74.6% Direct patient care ** 25.9% Travel outside of home 17.1% 66.9% Underlying conditions*** 45.4% 10.0% 44.6% 3,000 4,000 5,000 6,000 7,000 8,000 9,000 10,000 11,000 12,000 13,000 14,000 15,000 16,000 17,000 18,000 19,000 20,000 2,000 Number of cases ■ Unknown ■ Yes ■ No

*Congregate living situations include, but are not limited to, long-term care facilities, group homes, prisons, and shelters. Data include people with confirmed cases who live or work in congregate living situations.

The following tables show the demographic characteristics for all COVID-19 cases. Tables 1 and 2 show case counts and severity by demographic categories. Figures 7 and 8 show the case demographic distribution by week of onset. Tables 3 and 4 show race and ethnicity, respectively. Figures 9 and 10 show race and ethnicity by week of onset, respectively.

Table 1. Severity and rates of COVID-19 by sex (n=19,366)

Sex	Cases	% of total cases	Cases per 10,000 ^a	Hospitalized	% Hospitalized	Deaths	Case fatality
Male	9,261	47.8%	43.1	862	9.3%	185	2.0%
Female	10,043	51.9%	46.7	793	7.9%	143	1.4%
Non-Binary	3	0%	n/a	0	0.0%	0	0%
Not available	59	0%	n/a	0	0.0%	0	0%
Total	19,366	100.0%	45.7	1,655	8.5%	328	1.7%

^a Population data were compiled from the 2019 Annual Oregon Population Report, which is produced by the Population Research Center, Portland State University

^{**}Direct patient care is only asked if a case is a healthcare worker or volunteer. The denominator is the number of healthcare workers or volunteers.

^{***}Underlying medical conditions include cardiovascular disease, chronic liver disease, chronic lung disease, chronic renal disease, current or former smoker, diabetes mellitus, immunocompromised condition, neurologic and neurodevelopmental conditions, obesity, or other chronic diseases.

Oregon's Weekly Surveillance Summary Novel Coronavirus (COVID-19)



Oregon Public Health Division

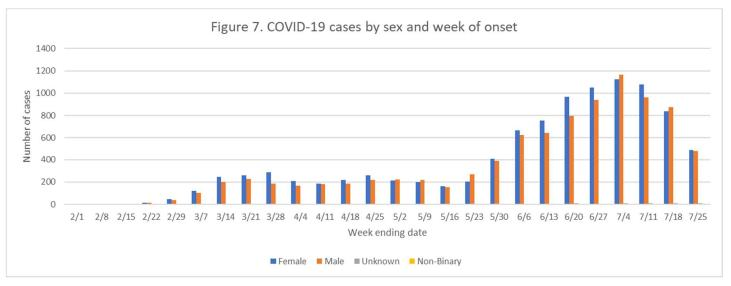


Table 2. Severity and rates of COVID-19 by age group (n=19,366)

Age group	Cases	% of total cases	Cases per 10,000 ^a	Hospitalized	% Hospitalized	Deaths	Case fatality
0-9	855	4.4%	17.8	18	2.1%	0	0%
10-19	1,953	10.1%	39.3	20	1.0%	0	0%
20-29	4,202	21.7%	75.7	106	2.5%	1	0%
30-39	3,385	17.5%	58.5	143	4.2%	3	0%
40-49	3,220	16.6%	59.3	203	6.3%	5	0.2%
50-59	2,470	12.8%	46.2	267	10.8%	20	0.8%
60-69	1,593	8.2%	29.5	320	20.1%	61	3.8%
70-79	977	5.0%	28.7	325	33.3%	86	8.8%
80+	681	3.5%	40.6	249	36.6%	152	22.3%
Not available	30	0.2%	-	4	-	0	0.0%
Total	19,366	100.0%	45.7	1,655	8.5%	328	1.7%

^aPopulation data were compiled from the 2019 Annual Oregon Population Report, which is produced by the Population Research Center, Portland State University

Oregon's Weekly Surveillance Summary Novel Coronavirus (COVID-19)



Oregon Public Health Division

Published August 5, 2020

Table 3. Severity and rates of COVID-19 by race^a (n=19,366)

30-39

Race	Cases	% of total cases	Cases per 10,000 ^b	Hospitalized	% Hospitalized	Deaths	Case fatality
White	7,890	40.7%	22.1	891	11.3%	223	2.8%
Black	703	3.6%	87.1	74	10.5%	9	1.3%
Asian	592	3.1%	32.7	72	12.2%	15	2.5%
American Indian/Alaska Native	461	2.4%	94.6	45	9.8%	6	1.3%
Pacific Islander	423	2.2%	254.6	59	13.9%	6	1.4%
Other	6,534	33.7%	n/a	383	5.9%	30	0.5%
>1 race	406	2.1%	20.2	21	5.2%	3	0.7%
Not available	2,357	12.2%	n/a	110	4.7%	36	1.5%
Total	19,366	100.0%	45.7	1,655	8.5%	328	1.7%

^aDuring the case investigation, people are asked to self-report their race, ethnicity, tribal affiliation, country of origin, or ancestry.

^bNational Center for Health Statistics (NCHS). Estimates of the resident population of the U.S. by year, county, age, bridged race, Hispanic origin, and sex (Vintage 2018). 2) Census Bureau Population Estimates: U.S. Census bureau, Population Division, Annual Estimates of the Resident Population by Age, Sex, Race, and Hispanic Origin for counties (Vintage 2018)

^{°5,461 (97.5%)} of the 6,534 persons who identify as "Other" race also self-identify as Hispanic or Latino.

Oregon's Weekly Surveillance Summary Novel Coronavirus (COVID-19)



Oregon Public Health Division

Published August 5, 2020

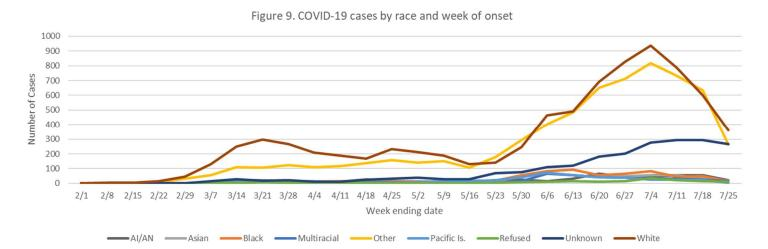


Table 4. Severity and rates of COVID-19 by ethnicity (n=19,366)

Ethnicity	Case count	% of total cases	Cases per 10,000 ^a	Hospitalized	% Hospitalized	Deaths	Case fatality
Hispanic	7,558	39.0%	139.0	449	5.9%	41	0.5%
Non-Hispanic	9,371	48.4%	25.4	1061	11.3%	240	2.6%
Not available	2,437	12.6%	n/a	145	5.9%	47	1.9%
Total	19,366	100.0%	45.7	1,655	8.5%	328	1.7%

^aNational Center for Health Statistics (NCHS). Estimates of the resident population of the US by year, county, age, bridged race, Hispanic origin, and sex (Vintage 2018). 2) Census Bureau Population Estimates: U.S. Census bureau, Population Division, Annual Estimates of the Resident Population by Age, Sex, Race, and Hispanic Origin for counties (Vintage 2018)

■ Hispanic ■ Not Hispanic ■ Unknown

Figure 10. COVID-19 cases by ethnicity and week of onset

Oregon's Weekly Surveillance Summary Novel Coronavirus (COVID-19)



Oregon Public Health Division

Published August 5, 2020

Recovery

OHA staff periodically call people with reported COVID-19 who experienced fever, cough, shortness of breath or diarrhea and were initially interviewed before May 1, when OHA changed its definition of recovery, to inquire about resolution of symptoms. This group includes 1,885 people who were all diagnosed before mid-April and have not succumbed to their illness. Among these, 1,681 (88.8%) are considered to have recovered, and a recovery date is available for 1,387 people; their time to recovery is depicted in Figure 11. Of these 1,885 people, 21 (1.1%), have not yet recovered; and recovery status is not yet available for 183 (9.7%). People are assumed to have recovered three days after resolution of all symptoms. The median time to recovery among non-hospitalized symptomatic cases is 20 days (interquartile range: 15–29 days); among symptomatic cases who were hospitalized it is 26 days (interquartile range: 18–37 days).

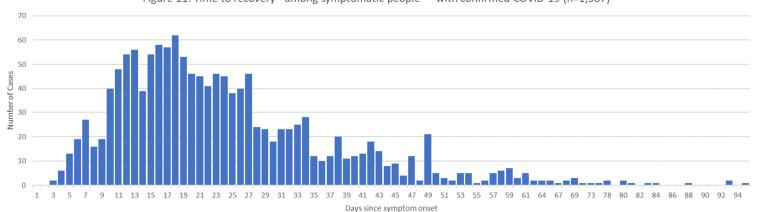


Figure 11. Time to recovery* among symptomatic people** with confirmed COVID-19 (n=1,387)

Weekly Care Facility, Senior Living Communities and Congregate Living Settings Report

OHA is publishing data on cases and deaths in care facilities, senior living communities, and congregate living settings that have three or more confirmed COVID-19 cases or one or more deaths (Table 5). Facilities with outbreaks that are considered resolved are moved to the closed outbreak list (Table 6). An outbreak is considered resolved if no new cases are identified for 28 days after the last case onset. This list does not include correctional facilities.

In addition to the facilities listed, OHA is aware of 17 congregate settings of five or fewer beds that have three or more confirmed COVID-19 cases or one or more deaths. Because foster homes typically have relatively few residents, OHA follows the Oregon Department of Human Services practice in not naming these locations to protect patient privacy.

To date, there has been one death of a staff person who worked in a congregate care setting from COVID-19. To protect patient privacy, OHA does not report employee deaths by workplace or other potentially identifying information. Similar information will be released in the future in weekly reports only if OHA determines that such information, in addition to other information it releases, and information released by other agencies, like the Centers for Medicaid and Medicare, cannot be used to identify an individual.

^{*}Three days after reported resolution of diarrhea, cough, shortness of breath and fever.

[&]quot;Includes cases who were interviewed about their date of recovery before a change in recovery definition on May

Oregon's Weekly Surveillance Summary Novel Coronavirus (COVID-19)



Oregon Public Health Division

Table 5. Active outbreaks in care facilities, senior living communities and congregate living settings with three or more confirmed COVID-19 cases or one or more COVID-19 related deaths (n=50)

Facility name	County	First reported	Total cases ^a	Total deaths ^a
Brookdale River Valley - Tualatin	Clackamas	6/3/2020	12	0
Mcloughlin Place	Clackamas	6/12/2020	29	3
Avamere Rehabilitation of Newport	Lincoln	6/15/2020	50	7
Arcadia Senior Living	Multnomah	6/16/2020	9	0
Hidden Lakes Independent Living	Marion	6/18/2020	7	1
The Springs at Wilsonville	Clackamas	6/18/2020	5	0
Avamere Rehabilitation of Beaverton	Clackamas	6/23/2020	8	0
Farmington Square Salem Assisted Living	Marion	6/23/2020	33	6
The Pearl at Kruze Way	Clackamas	6/23/2020	10	0
Avamere Rehabilitation of Clackamas	Clackamas	6/23/2020	4	0
Brookdale Assisted Living	Malheur	6/25/2020	37	5
Hawthorne Gardens	Multnomah	6/24/2020	21	5
EmpRes Hillsboro Health and Rehab Center	Washington	7/1/2020	24	0
Capitol Manor	Polk	7/6/2020	7	0
Monterey Court	Clackamas	7/7/2020	19	2
Brookdale Wilsonville	Clackamas	7/8/2020	7	1
Marquis Mt. Tabor	Multnomah	7/9/2020	4	0
Cedar Village	Marion	7/9/2020	3	0
Beaverton Lodge	Washington	7/10/2020	4	0
Avamere Rehabilitation of Coos Bay	Coos	7/10/2020	4	0
Mt Bachelor Memory Care	Deschutes	7/11/2020	47	3
Regency Hermiston Nursing and Rehab Center	Umatilla	7/13/2020	80	8
Hood River Care Center	Hood River	7/13/2020	3	0
Mountain Park Memory Care	Clackamas	7/14/2020	19	0
Dorian Place Assisted Living	Malheur	7/15/2020	17	2
Sun Terrace	Umatilla	7/15/2020	6	1
The Grove and The Gardens	Washington	7/15/2020	3	0
Miramount Point Assisted Living	Clackamas	7/18/2020	6	0
Bonaventure of Salem	Marion	7/19/2020	1	1
Bend Transitional Care	Deschutes	7/19/2020	3	0
The Suites Assisted Living	Josephine	7/19/2020	3	0
Tabor Crest	Multnomah	7/20/2020	18	2
Cascade Terrace	Multnomah	7/21/2020	8	0
Terwilliger Plaza	Multnomah	7/21/2020	3	0
Touchmark West Hills	Washington	7/22/2020	3	0

Oregon's Weekly Surveillance Summary Novel Coronavirus (COVID-19)



Oregon Public Health Division

St. Andrews Memory Care	Multnomah	7/23/2020	3	0
Farmington Square Beaverton	Washington	7/23/2020	10	0
Regency Park	Washington	07/23/2020	3	0
The Springs at Tanasbourne	Washington	07/26/2020	4	0
Tierra Rose Care Center	Marion	07/28/2020	3	0
Marquis Forest Grove Assisted Living	Washington	07/28/2020	6	0
Emerson House Memory Care	Multnomah	07/29/2020	3	0
Pear Valley Senior Living	Jackson	07/30/2020	3	0
Rock of Ages	Yamhill	07/30/2020	17	1
Parkland Village	Yamhill	07/30/2020	3	0
Waterford Grand	Lane	07/30/2020	3	0
O'hara's Manor	Multnomah	07/31/2020	12	0
Creekside Rehab	Multnomah	08/01/2020	8	0
Avamere Crestview	Multnomah	08/01/2020	4	0
Total	-	-	599	48

^aCase and death counts include all cases and deaths associated with the outbreak (e.g., staff, residents, close contacts)

Table 6. Resolved outbreaks in care facilities, senior living communities and congregate living settings with three or more confirmed COVID-19 cases or one or more COVID-19 related death (n=55)

Facility name	County	First reported	Total cases ^a	Total deaths ^a
Oregon Veterans' Home Lebanon	Linn	3/11/2020	38	8
The Oaks at Sherwood Park	Marion	3/20/2020	14	1
Regency Park	Washington	3/21/2020	16	1
Astor House Senior Living	Yamhill	3/22/2020	15	7
Healthcare at Foster Creek	Multnomah	3/24/2020	120	34
Oregon Veterans' Home The Dalles	Wasco	3/26/2020	3	0
Raleigh Hills Senior Care	Washington	3/27/2020	1	1
Corvallis Manor	Benton	3/27/2020	19	3
Salem Transitional Care	Marion	3/27/2020	26	3
Shelter at Orenco Station	Washington	3/30/2020	4	0
Laurelhurst Village	Multnomah	3/30/2020	51	5
Marquis Marian Estates	Marion	3/30/2020	16	1
Village Health Care	Multnomah	4/1/2020	40	5
Avamere at Bethany	Washington	4/1/2020	12	1
Bonaventure	Washington	4/1/2020	1	1
Four Seasons Memory Care	Marion	4/2/2020	4	1
Jason Lee Manor Apartments	Marion	4/10/2020	2	1

Oregon's Weekly Surveillance Summary Novel Coronavirus (COVID-19)



Oregon Public Health Division

Avamere Court at Keizer	Marion	4/11/2020	7	1
Powell Valley Memory Care	Multnomah	4/13/2020	9	1
Country Meadows Village	Marion	4/13/2020	7	1
Cornerstone Care Options	Multnomah	4/16/2020	16	0
The Grove Assisted Living	Washington	4/17/2020	3	2
Countryside Living of Canby	Clackamas	4/19/2020	13	2
St. Andrews Memory Care	Multnomah	4/21/2020	3	0
Cherrywood Village	Multnomah	4/23/2020	6	1
Turner Residential Care	Marion	4/23/2020	1	1
Providence Benedictine	Marion	4/27/2020	6	0
Prestige Senior Living Orchard Heights	Polk	4/30/2020	55	11
Prestige Senior Living Riverwood	Washington	5/2/2020	11	1
Jennings - McCall Center	Washington	5/4/2020	9	2
Parkview Christian Assisted Living	Multnomah	5/4/2020	10	1
Prestige Post Acute Care and Rehabilitation-Milwaukie	Clackamas	5/9/2020	12	2
Odd Fellows Home	Multnomah	5/4/20202	9	1
Avamere Park Place	Washington	5/26/2020	6	0
High Lookee Lodge	Jefferson	5/26/2020	15	0
Bethesda Lutheran Communities	Washington	5/28/2020	3	0
Boone Ridge Senior Living	Marion	5/31/2020	6	1
The Springs at Willow Creek	Marion	6/2/2020	22	4
Regent Court Memory Care	Benton	6/3/2020	8	1
Marquis Hope Village	Clackamas	6/4/2020	112	11
Springs at Carmen Oaks	Clackamas	6/8/2020	29	0
Brookstone Alzheimer's Care Center	Marion	6/8/2020	67	13
Avamere Court at Keizer	Marion	6/9/2020	3	1
Green Valley Rehab	Lane	6/12/2020	3	0
Marquis Oregon City	Clackamas	6/14/2020	23	1
Pacific Garden Memory Care Unit	Multnomah	6/15/2020	3	0
Pacifica Senior Living Portland	Multnomah	6/18/2020	17	1
Lakeview Long Term Care	Lincoln	6/21/2020	3	0
Grand Ronde Retirement Residence	Union	6/21/2020	5	0
Redwood Heights	Marion	6/21/2020	2	1
Oswego Place by Bonaventure	Clackamas	6/22/2020	21	0
Providence ElderPlace Glendoveer	Multnomah	6/30/2020	3	0
Hillside Independent Living	Yamhill	6/30/2020	7	0

Oregon's Weekly Surveillance Summary Novel Coronavirus (COVID-19)



Oregon Public Health Division

Published August 5, 2020

Somerset Lodge	Clackamas	7/3/2020	5	0
Total	-	-	922	134

^aCase and death counts include all cases and deaths associated with the outbreak (e.g., staff, residents, close contacts)

Weekly Workplace Outbreak Report

OHA is publishing data on cases in workplace outbreaks. Given a cluster of cases in space and time, within plausible incubation periods for the pathogen, OHA epidemiologists will consider cases to be related—i.e., part of a workplace outbreak—unless a more likely alternative source for acquisition is identified. Any suspected workplace outbreak is required to be reported to the local public health authority (see OAR 333-018-015). Local health department and tribal partners investigate to identify workplace outbreaks. This list of outbreaks will be updated as investigations continue, and we learn about epidemiologic links between cases. This list may not reflect all the workplace outbreaks in Oregon.

To protect privacy, OHA is only reporting workplace outbreaks with five or more cases and only for workplaces with at least 30 workers. If more than 50% of the workers are COVID-19 cases, specific case numbers will not be reported. Case counts include all persons linked to the outbreak, which may include household members and other close contacts. The list below includes active workplace outbreaks (Table 7), meaning that there has been a case within the past 28 days. Outbreaks that are resolved are moved to a separate table of resolved outbreaks (Table 8).

The presence of correctional facilities and food packing and agricultural worksites on this list highlights the challenges of controlling COVID-19 in settings where people must work or live in proximity. People of color are overrepresented in agricultural and correctional settings, contributing to the higher rates of COVID-19 observed in these groups. OHA publishes these data in response to public request, but with some concern that workers or staff members at these workplaces might be subject to discrimination.

State and local public health officials work intensively with staff at workplaces where outbreaks are identified to isolate sick workers, test and quarantine those who have been exposed and implement workplace changes to reduce risk of transmission. Unless otherwise noted, public health officials have determined that these workplaces, their workers and their products do not pose significant risk to the public. Workers of a business with a workplace outbreak should never be subjected to discrimination or excluded from patronizing other businesses. In fact, discriminating against workers or avoiding products might jeopardize the economic viability of essential local businesses.

Employers can support their workers with policies that ensure that ill workers are not in the workplace and are not penalized for taking sick leave. Employers should ensure that workers are aware of and understand these policies.

Eight COVID-19 deaths have been associated with the workplace outbreaks below. To protect patient privacy, OHA does not report employee deaths by workplace.

Table 7. Active workplace outbreaks with five or more confirmed COVID-19 cases (n=71)

Workplace	Address	County ^a	Investigation start date	Most recent onset	Total cases
Oregon State Penitentiary	2605 State St, Salem, OR 97310	Marion	4/2/2020	7/22/2020	185
Lamb Weston	78153 Westland Road, Hermiston, OR 97838	Umatilla	6/16/2020	7/18/2020	167

Oregon's Weekly Surveillance Summary Novel Coronavirus (COVID-19)



Oregon Public Health Division

Oregon Fublic Fleatin Division			i ublistieu	August 3, 20	20
Eastern Oregon Correctional					
Institution	2500 Westgate, Pendleton, OR 97801	Umatilla	7/8/2020	7/29/2020	164
Snake River Correctional					
Institution	777 Stanton Blvd, Ontario, OR 97914	Malheur	6/24/2020	7/27/2020	142
Amazon Troutdale	1250 NW Swigert Rd, Troutdale, OR 97060	Multnomah	5/21/2020	7/26/2020	48
Medelez Trucking	30522 Old Field Street, Hermiston OR 97838	Umatilla	4/29/2020	7/12/2020	43
Shearer's Foods	78035 Highway 207, Hermiston, OR 97838	Umatilla	6/26/2020	7/27/2020	42
Walmart Distribution Center	2650 US-395, Hermiston, OR 97838	Umatilla	6/30/2020	7/24/2020	40
Lamb Weston East	750 Columbia Ave NE, Boardman, OR 97818	Morrow	7/13/2020	7/28/2020	31
Teeny Foods	3434 NE 170th way, Gresham OR 97230	Multnomah	6/8/2020	7/22/2020	28
Salem Hospital	890 Oak Street SE, Salem, OR 97301	Marion	5/27/2020	7/22/2020	28
Norris Blueberry Farms	13900 Garden Valley Road, Roseburg, OR 97471	Douglas	6/25/2020	7/30/2020	27
Atkinson Staffing	80796 N Highway 395, Hermiston, OR 97838	Umatilla	6/18/2020	7/26/2020	27
Walmart	1350 N 1st St, Hermiston, OR 97838	Umatilla	7/9/2020	7/25/2020	27
Smith Frozen Foods, Inc.	101 E Depot St, Weston, OR 97886	Umatilla	7/24/2020	7/27/2020	23
Two Rivers Correctional Institution	82911 Beach Access Rd, Umatilla, OR 97882	Umatilla	6/24/2020	7/25/2020	22
Lamb Weston Boardman Pac Center	730 Columbia Ave NE, Boardman OR 97818	Morrow	7/1/2020	7/26/2020	22
Mary's Harvest Fresh Foods	2705 NE Argyle St, Portland, OR 97211	Multnomah	6/17/2020	7/16/2020	21
Reser's Food	6999 NE Century Blvd, Hillsboro, OR 97124	Washington	4/16/2020	7/17/2020	21
Lamb Weston West	600 Columbia Ave NW, Boardman, OR 97818	Morrow	7/28/2020	7/29/2020	21
JE Dunn Construction	3200 NW Yeon Ave, Portland, OR 97210	Multnomah	7/8/2020	7/17/2020	20
Amazon Aumsville	4775 Depot Ct SE, Salem, OR 97317	Marion	5/21/2020	7/25/2020	20
Good Shepherd Hospital	610 NW 11th St, Hermiston, OR 97838	Umatilla	7/16/2020	7/27/2020	20
Oregon Harvesting Inc.	11335 SW Hillsboro Hwy, Hillsboro, OR 97123	Washington	6/25/2020	7/20/2020	19
Norpac	2498 Madrona Ave SE, Salem, OR 97301	Marion	6/5/2020	7/16/2020	18
Asante Rogue Regional Medical Center	2825 E Barnett Rd, Medford, OR 97504	Jackson	7/8/2020	7/23/2020	15
Orchard View Farms	4055 Skyline Rd, The Dalles, OR 97058	Wasco	6/15/2020	7/27/2020	14
McDonalds	1320 N 1St, Hermiston, OR 97838	Umatilla	7/21/2020	7/25/2020	14
Oregon Potato Company	650 Columbia Ave NE, Boardman, OR 97818	Morrow	6/26/2020	7/29/2020	14

Oregon's Weekly Surveillance Summary Novel Coronavirus (COVID-19)



Oregon Public Health Division

Orogon r abile ricalin biviole	•		. deneried	ragadi o, zo	_0
	75906 Threemile Rd, Boardman, OR				
Threemile Canyon Farms	97818	Morrow	6/30/2020	7/23/2020	13
	9750 SW Barber St, Wilsonville, OR		= /0 = /0 0 0 0	= /0.0/0.00	4.0
Coca-Cola Enterprises	97070	Clackamas	7/25/2020	7/30/2020	13
Pacific Pine and Products	17634 US 395, Lakeview, OR 97630	Lake	6/26/2020	7/20/2020	12
Azure Standard	500 Azure Ln, Moro, OR 97039	Sherman	5/31/2020	7/28/2020	12
Oregon State Hospital	2600 Center St NE, Salem, OR 97301	Marion	7/13/2020	7/28/2020	12
Hill Meat Company	1503 NW 50th Street, Pendleton, OR 97801	Umatilla	6/26/2020	7/27/2020	12
Precision Lumber	11550 SE Jennifer St, Clackamas, OR 97015	Clackamas	6/17/2020	7/8/2020	11
	8564 NE Alderwood Rd, Portland, OR				
A&K Design	97220	Multnomah	7/8/2020	7/10/2020	11
The Kraft Heinz Company	175 NE 6th Ave, Ontario, OR 97914	Malheur	6/15/2020	7/13/2020	11
	602 Anchor Way, Hood River, OR		_,,,,		
The Tofurky Company	97031	Hood River	7/4/2020	7/29/2020	11
Unger Farms	6540 SW Iowa Hill Road, Cornelius, OR 97113	Washington	6/24/2020	7/24/2020	11
Pan American Berry Growers	6826 55th Ave NE, Salem, 97305	Marion	7/30/2020	7/29/2020	11
•	3505 Ocean Blvd SE, Coos Bay, OR				
Bay Cities Brokerage	97420	Coos	7/17/2020	7/25/2020	10
	2900 Pringle Rd SE Ste #150, Salem,				
CabDoor	OR 97302	Marion	7/24/2020	7/25/2020	10
J. Frank Schmidt & Son Co.	9500 SE 327th Ave, Boring, OR 97009	Clackamas	7/28/2020	7/27/2020	10
Columbia Basin Onion	78727 Westland Rd, Hermiston, OR, 97838	Umatilla	8/1/2020	7/30/2020	10
Home Depot	300 W Harper Rd, Hermiston, OR 97838	Umatilla	7/24/2020	7/22/2020	9
MJ's Labor Services	81822 North S Hwy 395, Hermiston, OR 97838	Umatilla	7/11/2020	7/27/2020	9
McClaskey Orchards	3551 Old Dufur Rd, The Dalles, OR 97058	Wasco	6/30/2020	7/23/2020	8
Romtec	18240 N Bank Rd, Roseburg, OR 97470	Douglas	7/1/2020	7/14/2020	8
Marlette Homes	400 W Elm Ave, Hermiston, OR 97838	Umatilla	7/8/2020	7/17/2020	8
Walker Brothers Farms	30203 Micka Rd, Malin, OR 97632	Klamath	7/14/2020	7/20/2020	8
MacLaren Youth Correctional Facility	2630 N Pacific Hwy, Woodburn, OR 97071	Marion	6/26/2020	7/21/2020	8
Interfor	15555 S Hwy 211, Molalla, OR 97038	Clackamas	7/10/2020	7/24/2020	8
Walmart	1775 E Idaho Ave, Ontario, OR 97914	Malheur	7/1/2020	7/21/2020	8
Bright Wood Quality Millwork	335 NW Hess St, Madras, OR 97741	Jefferson	7/13/2020	7/20/2020	8
Pacific Seafood	16797 SE 130th Ave, Clackamas, OR 97015	Clackamas	7/29/2020	7/25/2020	8
St. Charles Prineville	384 SE Combs Flat Rd, Prineville, OR 97754	Crook	7/28/2020	7/27/2020	8
United States Postal Service	7007 NE Cornfoot Rd Dept 800, Portland, OR 97208	Multnomah	7/8/2020	7/27/2020	7

Oregon's Weekly Surveillance Summary Novel Coronavirus (COVID-19)



Oregon Public Health Division

Published August 5, 2020

				•	
	2540 N Marine Drive, Portland, OR				
Expeditors	97217	Multnomah	7/23/2020	7/18/2020	7
Independent Transport LLC	207 NW 1st St, Boardman, OR 97818	Morrow	7/28/2020	7/21/2020	7
Townsend Farms	22815 NE Sandy Blvd, Fairview, OR 97024	Multnomah	7/10/2020	7/9/2020	6
Red, White & Blue Thrift Store	19239 SE McLoughlin Blvd, Gladstone, OR 97027	Clackamas	7/22/2020	7/12/2020	6
Bell Carter Packaging	14340 N Lombard St, Portland, OR 97203	Portland	7/8/2020	7/22/2020	6
Whitaker/Ellis Construction	7180 SW Sandburg St Suite 400, Tigard, OR 97223	Washington	7/30/2020	7/27/2020	6
Fred Meyer	3300 Portland Rd, Newberg, OR 97132	Yamhill	7/23/2020	7/30/2020	6
BrucePac	380 S Pacific Hwy, Woodburn, OR 97071	Marion	6/4/2020	7/10/2020	5
Spyce Gentleman's Club	210 NW Couch St, Portland, OR 97209	Multnomah	7/24/2020	7/16/2020	5
Pacific Ag	2995 S First St, Hermiston, OR 97838	Umatilla	7/29/2020	7/20/2020	5
Boardman Foods Inc.	71320 Columbia Blvd, Boardman, OR 97818	Morrow	7/12/2020	7/24/2020	5
Classic Manufacturing	9325 SW Barber St, Wilsonville, OR 97206	Clackamas	7/28/2020	7/26/2020	5

^aCounty of workplace. COVID-19 cases may reside in multiple counties.

Table 8. Resolved workplace outbreaks with five or more confirmed COVID-19 cases (n=65)

Workplace	Address	County ^a	Investigation start date	Most recent onset	Total cases
Pacific Seafood	213 SW Bay Blvd, Newport, OR 97365	Lincoln	6/2/2020	7/3/2020	185
Duckwall Fruit	3430 Davis Dr. Hood River, OR 97031	Hood River	5/28/2020	6/11/2020	69
Bob's Red Mill	5000 SE International Way, Milwaukie, OR 97222	Clackamas	5/27/2020	7/2/2020	62
Townsend Farms	23303 NE Sandy Blvd, Fairview, OR 97024	Multnomah	5/25/2020	5/31/2020	56
Townsend Farms	23303 NE Sandy Blvd, Fairview, OR 97024	Multnomah	4/30/2020	5/12/2020	51
National Frozen Foods	745 30th Ave SW, Albany, OR 97322	Linn	4/15/2020	5/10/2020	41
VA Medical Center	3710 SW US Veterans Hospital Rd, Portland, OR 97239	Multnomah	5/7/2020	5/13/2020	34
Bornsteins Seafood	9 Portway St, Astoria, OR 97103	Clatsop	5/2/2020	5/13/2020	33
Columbia River Processing (TCCA)	79588 Rippe Rd, Boardman, OR 97013	Morrow	6/16/2020	7/3/2020	32
Shutter Creek Correctional Institute	95200 Shutters Landing Ln, North Bend, OR 97459	Coos	4/7/2020	5/5/2020	28
Townsend Farms	33865 NW Vadis Rd, Cornelius OR 97113	Washington	5/25/2020	6/13/2020	22
Old Trapper	4071 24th Ave, Forest Grove, OR 97116	Washington	4/13/2020	6/24/2020	19

Oregon's Weekly Surveillance Summary Novel Coronavirus (COVID-19)



Oregon Public Health Division

· ·				,	
Pacific Seafood	450 NE Skipanon Dr, Warrenton, OR 97146	Clatsop	5/8/2020	5/14/2020	15
Santiam Correctional Institute	4005 Aumsville Hwy SE, Salem, OR 97317	Marion	4/3/2020	6/7/2020	15
Morasch Meats	4050 NE 158th Ave, Portland, OR 97230	Multnomah	6/19/2020	7/7/2020	14
Imperfect Foods	16800 SE Evelyn St Ste 104, Clackamas, OR 97015	Clackamas	6/30/2020	7/4/2020	13
Local Ocean	213 SE Bay Blvd, Newport, OR 97365	Lincoln	6/10/2020	6/19/2020	12
Grand Ronde Hospital	900 Sunset Dr, La Grande, OR 97850	Union	6/24/2020	6/23/2020	12
Harry and David's	2800 S. Pacific Hwy, Medford, OR 97501	Jackson	6/9/2020	6/13/2020	11
BrucePac	811 N First St, Silverton, OR 97381	Marion	5/11/2020	6/20/2020	11
Adventist Hospital	10123 SE Market St, Portland, OR 97216	Multnomah	5/7/2020	5/9/2020	10
Oregon Health and Sciences University	3181 S.W. Sam Jackson Park Rd, Portland, OR 97239	Multnomah	4/8/2020	4/11/2020	10
National Performance Warehouse	5640 NE Wagon Dr, Hillsboro, OR 97124	Washington	6/18/2020	6/20/2020	10
Chaucer Foods	2238 Yew St, Forest Grove, OR 97116	Washington	5/31/2020	6/22/2020	10
Fremont Millwork	2949 Onyx Ave, Klamath Falls, OR 97603	Klamath	6/29/2020	6/30/2020	10
JM Eagle	31420 Roxbury Rd, Umatilla, OR 97882	Umatilla	7/8/2020	7/6/2020	10
Amstad Produce, Inc.	16300 SW 192nd Ave, Sherwood, OR 97410	Washington	4/26/2020	5/1/2020	9
Outdoors RV Manufacturing	62582 Pierce Rd, La Grande, OR 97850	Union	6/28/2020	6/23/2020	9
Truitt Bros Inc.	556 Murlark Ave. NW, Salem, OR 97304	Polk	6/26/2020	7/7/2020	9
MacLaren Youth Correctional Facility	2630 N Pacific Hwy, Woodburn, OR 97071	Marion	5/5/2020	5/11/2020	8
Fred Meyer	14700 SE McLoughlin Blvd, Milwaukie, OR 97267	Clackamas	6/3/2020	6/5/2020	8
Georgie's Beachside Grill	744 SW Elizabeth St, Newport, OR 97365	Lincoln	6/12/2020	6/24/2020	8
Dave's Killer Bread	5209 SE International Way, Milwaukie, OR 97222	Clackamas	5/2/2020	6/26/2020	8
Tenneson Orchards	5299 Millcreek Rd, Dallas, OR 97058	Wasco	6/19/2020	7/5/2020	8
Columbia Gorge Organic	3610 Central Vale Drive, Hood River, OR 97031	Hood River	7/4/2020	7/6/2020	8
Service Master	15790 SE Piazza Ave Ste 102, Clackamas, OR 97015	Clackamas	7/14/2020	7/5/2020	8
Physicians Building Group	1234 Commercial St SE, Salem, OR 97302	Marion	3/24/2020	3/24/2020	7
Pacific Motion Furniture	21249 SW 115th Ave, Tualatin, OR 97062	Washington	4/29/2020	4/20/2020	7

Oregon's Weekly Surveillance Summary Novel Coronavirus (COVID-19)



Oregon Public Health Division

Meduri Farms	12375 Smithfield Road, Dallas, OR 97338	Polk	5/25/2020	5/19/2020	7
Electronic Assemblers	616 Industrial St # 30, Hood River, OR 97031	Hood River	6/1/2020	6/1/2020	7
McDonald's	1300 N Coast Hwy, Newport, OR 97365	Lincoln	6/16/2020	6/14/2020	7
Clearwater	325 SW Bay Blvd, Newport, OR 97365	Lincoln	6/5/2020	6/22/2020	7
Gutterman's Supply	1620 NE Argyle Dr. Portland, OR 97211	Multnomah	6/23/2020	6/22/2020	7
Pella Windows and Doors	18600 NE Wilkes Rd, Portland, OR 97230	Multnomah	7/7/2020	7/3/2020	7
Family Health Associates	600 NW 11th St #E15, Hermiston, OR 97838	Umatilla	6/18/2020	7/6/2020	7
Margarita Factory Beaverton	17005 NW Cornell Rd, Beaverton, OR 97006	Washington	6/25/2020	7/7/2020	7
Purdy Professional Painting	13201 N Lombard St, Portland, OR	Multnomah	6/21/2020	4/16/2020	6
Cherriots Bus Service	555 Court St NE #5230, Salem, OR 97301	Marion	3/30/2020	3/27/2020	6
Hospital Service Corporation	18440 NE Portal Way, Portland, OR, 97230	Multnomah	4/3/2020	4/4/2020	6
Timber Products Company	25 E McAndrews Rd, Medford, OR 97501	Jackson	4/11/2020	4/3/2020	6
Fresh Del Monte	9243 N Rivergate Blvd, Portland, OR 97203	Multnomah	5/22/2020	5/21/2020	6
Northwest Hazelnut Company	19748 OR-99E, Hubbard, OR 97032	Marion	5/12/2020	5/18/2020	6
Good Shepherd Hospital	610 NW 11th St, Hermiston, OR 97838	Umatilla	5/21/2020	5/19/2020	6
Hoffman Construction	5 NE MLK Blvd, Portland, OR 97232	Multnomah	6/13/2020	6/12/2020	6
First American Title Company	2892 Crescent Ave, Eugene, OR 97408	Lane	4/19/2020	4/10/2020	5
Wong's Potatoes	17600 Highway 39 Klamath Falls, Klamath Falls, OR 97603	Klamath	4/20/2020	4/20/2020	5
Fjord Limited	3099 N Pacific Highway, Woodburn, OR 97071	Marion	5/5/2020	4/28/2020	5
McGee Air Services	7000 NE Airport Way, Portland, OR 97218	Multnomah	6/30/2020	6/22/2020	5
Portland Spirit	110 SE Caruthers St, Portland, OR 97214	Multnomah	6/22/2020	6/18/2020	5
Safeway	2111 Adams Ave, La Grande, OR 97850	Union	6/28/2020	6/24/2020	5
ANM Hush Canna	130 W Clark St, Medford, OR 97501	Jackson	7/3/2020	6/27/2020	5
Polehn Farms	2121 Dry Hollow Rd, The Dalles, OR 97058	Wasco	7/2/2020	6/29/2020	5
Popeye's	5949 NE Martin Luther King Jr Blvd, Portland, OR 97211	Multnomah	7/1/2020	6/30/2020	5
Anderson Hay & Grain Co Inc.	23261 Hubbard Cutoff Rd NE, Aurora, OR 97002	Marion	7/6/2020	7/7/2020	5

Oregon's Weekly Surveillance Summary Novel Coronavirus (COVID-19)



Oregon Public Health Division

Published August 5, 2020

Weekly Schools and Child Care Outbreak Report

OHA is publishing data on cases in school and child care settings. Given a cluster of cases in space and time, within plausible incubation periods for the pathogen, OHA epidemiologists will consider cases to be related—i.e., part of a school or child care outbreak—unless a more likely alternative source for acquisition is identified. Any suspected school or child care outbreak is required to be reported to the local public health authority (see OAR 333-018-015). Local health department and tribal partners investigate to identify outbreaks in these settings. This list of outbreaks will be updated as investigations continue, and as we learn about epidemiologic links between cases. This list may not reflect all of the outbreaks in school and child care settings in Oregon.

To protect patient privacy, OHA is only reporting school and child care outbreaks with five or more cases and only for schools or child care settings with at least 30 students. If more than 50% of the population at the school or child care are COVID-19 cases, then we will not report specific case numbers. Case counts include all persons linked to the outbreak, which may include household members or other close contacts. The list below includes active school and child care outbreaks (Table 9), meaning that there has been a case within the past 28 days. Outbreaks that are resolved will be moved to a separate table (Table 10) of resolved outbreaks. In addition to the facilities listed in Table 9, OHA will report outbreaks in smaller schools and child care in aggregate if the threshold of 5 or more cases is met. To date, there have been three outbreaks of 5 of more cases in a school or child care with fewer than 30 students.

Table 9. Active schools and child care facilities reporting COVID-19 outbreaks (n=2).

Facility	Address	County	Investigation start date	Most recent onset	Total cases
Trout Creek Bible Camp	38105 SE Gordon Creek Rd. Corbett, OR 97019	Multnomah	7/21/2020	7/26/2020	25
Hall Boulevard KinderCare	11533 SW Hall Blvd, Tigard, OR 97223	Washington	7/13/2020	7/14/2020	5

Oregon's Weekly Surveillance Summary Novel Coronavirus (COVID-19)



Oregon Public Health Division

Published August 5, 2020

Table 10. Resolved schools and child care facilities reporting COVID-19 outbreaks (n=2).

Facility	Address	County	Investigation start date	Most recent onset	Total cases
Lake Grove KinderCare	3700 Red Cedar Way, Lake Oswego, OR 97035	Clackamas	6/16/2020	6/19/2020	29
Oregon Child Development	308 E 2nd St, Nyssa, OR 97913	Malheur	7/2/2020	6/30/2020	6

Weekly COVID-19 Hospitalizations

OHA is publishing data on the number of COVID-19 hospitalizations by hospital in the prior week; data are from HOSCAP. Table 11 lists all hospitals which, at some time during the week reported, had 10 or more suspected/confirmed COVID-19 patients. The left column shows the highest number of suspected and confirmed COVID-19 hospitalized patients for each hospital between 7/13/2020 and 7/19/2020. The right column shows the highest number of confirmed COVID-19 patients hospitalized during the same time period.

Table 11. Hospitals reporting 10 or more COVID-19 patients.

Hospital	Maximum Patients (Suspected and confirmed)	Maximum Patients (Confirmed only)
Salem Health Hospital	33	24
Providence Portland Medical Center	32	27
Providence St. Vincent Medical Center	30	21
OHSU Hospital	22	12
Legacy Emanuel Medical Center	19	16
St. Charles Bend	13	10
Legacy Mount Hood Medical Center	11	<10
Hillsboro Medical Center	11	<10
Adventist Health Portland	11	11

The hospitals listed in Table 12 reported 1–9 suspected or confirmed COVID-19 patients between 7/13/2020 through 7/19/2020. Hospitals not listed in either table did not report any suspected or confirmed patients during the week.

Table 12. Hospitals reporting 1–9 COVID-19 patients.

Hospital
Asante Ashland Community Hospital
Asante Rogue Regional Medical Center
Asante Three Rivers Medical Center
Coquille Valley Hospital
Good Samaritan Regional Medical Center
Good Shepherd Health Care System
Kaiser Permanente Sunnyside Medical Center

Data are provisional and subject to change.

Oregon's Weekly Surveillance Summary Novel Coronavirus (COVID-19)



Oregon Public Health Division

Kaiser Permanente Westside Medical Center
Legacy Good Samaritan Medical Center
Legacy Meridian Park Hospital
Legacy Silverton Medical Center
McKenzie-Willamette Medical Center
Mercy Medical Center
Mid-Columbia Medical Center
OHSU Doernbecher Children's Hospital
PeaceHealth Sacred Heart MC at Riverbend
Providence Hood River Memorial Hospital
Providence Medford Medical Center
Providence Milwaukie Hospital
Providence Seaside Hospital
Providence Willamette Falls Medical Center
Randall Children's Hospital at Legacy Emanuel
Samaritan Albany General Hospital
Samaritan Lebanon Community Hospital
Samaritan North Lincoln Hospital
Samaritan Pacific Communities Hospital
Sky Lakes Medical Center
St. Alphonsus Medical Center - Ontario
St. Anthony Hospital
VA Portland Health Care System
Willamette Valley Medical Center

Oregon's Weekly Surveillance Summary Novel Coronavirus (COVID-19)



Oregon Public Health Division

Published August 5, 2020

Cases by ZIP Code

OHA is publishing data on cases at the ZIP code level (Table 13). To protect patient privacy, ZIP codes with small populations or small numbers of cases will be aggregated. Cases from ZIP codes with fewer than 1,000 people will be reported as one number. ZIP codes that have fewer than 10 cases will be reported as "1–9". ZIP codes with no cases will have a "0". ZIP code populations were retrieved from the 2010 US Census Bureau ZIP Code Tabulation Area.

Table 13. COVID-19 cases by ZIP code

ZIP code	Case count	Cases per 10,000
97002	30	53.4
97003	155	59.9
97004	14	31.9
97005	176	70.7
97006	231	36.6
97007	163	24.3
97008	124	42.8
97009	35	45.1
97013	175	77.1
97014	1-9	n/a
97015	88	45.1
97016	11	18.1
97017	1-9	n/a
97018	1-9	n/a
97019	32	101.2
97021	0	0.0
97022	1-9	n/a
97023	24	24.4
97024	169	165.0
97026	82	214.9
97027	40	33.0
97030	296	80.7
97031	132	71.8
97032	82	162.6
97034	48	25.4
97035	69	28.9
97038	64	42.3
97040	1-9	n/a
97041	21	74.5

Oregon's Weekly Surveillance Summary Novel Coronavirus (COVID-19)



Oregon Public Health Division

97042	14	47.9
97045	196	38.2
97048	19	28.4
97049	1-9	n/a
97051	18	11.3
97053	1-9	n/a
97054	0	0.0
97055	47	27.1
97056	20	17.4
97058	150	75.6
97060	167	78.7
97062	185	67.4
97063	1-9	n/a
97064	1-9	n/a
97067	1-9	n/a
97068	60	21.2
97070	90	42.9
97071	548	190.3
97078	175	81.7
97080	321	78.5
97086	117	45.0
97089	42	35.0
97101	10	26.4
97103	37	21.9
97106	1-9	n/a
97107	0	0.0
97110	1-9	n/a
97111	11	34.9
97112	0	0.0
97113	207	146.2
97114	26	54.6
97115	19	45.9
97116	203	84.2
97119	10	22.6
97121	1-9	n/a
97123	381	85.5
97124	238	49.2

Oregon's Weekly Surveillance Summary Novel Coronavirus (COVID-19)



Oregon Public Health Division

97127	17	45.5
97128	171	47.3
97131	1-9	n/a
97132	114	40.3
97133	1-9	n/a
97136	1-9	n/a
97137	1-9	n/a
97138	15	15.0
97140	64	27.3
97141	19	14.5
97146	18	30.5
97148	1-9	n/a
97201	44	28.4
97202	85	21.9
97203	236	76.0
97204	1-9	n/a
97205	15	19.5
97206	211	44.3
97209	94	62.9
97210	29	26.6
97211	119	38.1
97212	57	23.6
97213	96	32.9
97214	113	47.5
97215	39	23.8
97216	87	55.8
97217	127	40.4
97218	85	58.4
97219	121	31.3
97220	175	61.4
97221	28	24.1
97222	149	42.6
97223	184	39.4
97224	110	35.3
97225	91	37.6
97227	14	36.4
97229	143	24.6

Oregon's Weekly Surveillance Summary Novel Coronavirus (COVID-19)



Oregon Public Health Division

97230	339	85.3
97231	13	30.4
97232	25	21.8
97233	519	131.8
97236	533	144.6
97239	35	24.7
97266	227	68.2
97267	107	34.7
97301	403	75.3
97302	150	40.4
97303	290	75.0
97304	181	63.6
97305	382	95.1
97306	172	62.9
97317	158	64.9
97321	64	25.7
97322	82	24.1
97324	1-9	n/a
97325	32	48.4
97327	1-9	n/a
97330	80	19.3
97331	1-9	n/a
97333	32	15.0
97338	32	16.0
97341	1-9	n/a
97344	1-9	n/a
97347	1-9	n/a
97348	1-9	n/a
97351	51	49.5
97352	13	23.2
97355	76	26.6
97358	0	0.0
97360	1-9	n/a
97361	27	24.0
97362	29	66.9
97365	309	287.6
97366	1-9	n/a

Oregon's Weekly Surveillance Summary Novel Coronavirus (COVID-19)



Oregon Public Health Division

97367	30	31.9
97368	1-9	n/a
97370	20	24.2
97374	1-9	n/a
97375	10	79.9
97376	1-9	n/a
97378	10	11.3
97380	10	40.8
97381	79	53.7
97383	42	43.8
97385	18	55.3
97386	16	11.8
97389	1-9	n/a
97391	15	28.1
97392	18	34.7
97394	1-9	n/a
97396	1-9	n/a
97401	83	20.5
97402	84	16.7
97403	19	16.3
97404	36	11.2
97405	47	10.5
97408	23	19.6
97411	1-9	n/a
97415	11	7.8
97417	1-9	n/a
97419	1-9	n/a
97420	29	10.6
97423	1-9	n/a
97424	16	9.1
97426	12	12.4
97431	1-9	n/a
97435	1-9	n/a
97437	1-9	n/a
97438	1-9	n/a
97439	18	12.5
97442	0	0.0

Oregon's Weekly Surveillance Summary Novel Coronavirus (COVID-19)



Oregon Public Health Division

97443	1-9	n/a
97444	1-9	n/a
97446	10	20.8
97448	1-9	n/a
97449	0	0.0
97452	1-9	n/a
97454	0	0.0
97455	1-9	n/a
97456	1-9	n/a
97457	1-9	n/a
97458	1-9	n/a
97459	41	29.1
97462	1-9	n/a
97463	1-9	n/a
97465	0	0.0
97467	1-9	n/a
97469	1-9	n/a
97470	31	15.5
97471	24	8.2
97477	52	14.1
97478	64	17.3
97479	35	36.8
97487	1-9	n/a
97488	1-9	n/a
97495	1-9	n/a
97496	1-9	n/a
97497	0	0.0
97498	1-9	n/a
97499	0	0.0
97501	126	29.9
97502	49	17.7
97503	61	57.9
97504	66	14.9
97520	17	6.9
97523	1-9	n/a
97524	23	15.9
97525	1-9	n/a

Oregon's Weekly Surveillance Summary Novel Coronavirus (COVID-19)



Oregon Public Health Division

97526	40	11.7
97527	26	7.7
97530	14	20.2
97532	1-9	n/a
97535	1-9	n/a
97537	1-9	n/a
97538	0	0.0
97539	1-9	n/a
97540	14	17.7
97541	1-9	n/a
97544	0	0.0
97601	75	33.4
97603	73	24.7
97623	1-9	n/a
97624	1-9	n/a
97630	29	56.9
97632	1-9	n/a
97633	11	80.8
97641	0	0.0
97701	163	27.6
97702	153	37.7
97703	77	23.2
97707	1-9	n/a
97708	1-9	n/a
97720	1-9	n/a
97734	16	57.4
97738	1-9	n/a
97739	11	10.0
97741	97	81.4
97753	1-9	n/a
97754	39	21.0
97756	93	27.7
97759	16	25.4
97760	22	32.6
97761	185	464.0
97801	350	162.6
97813	1-9	n/a

Oregon's Weekly Surveillance Summary Novel Coronavirus (COVID-19)



Oregon Public Health Division

97814	30	24.2
97818	194	466.5
97820	0	0.0
97824	1-9	n/a
97826	10	92.2
97827	11	41.9
97828	1-9	n/a
97836	12	60.5
97838	1189	469.1
97844	88	231.2
97845	1-9	n/a
97846	1-9	n/a
97850	337	198.8
97862	72	61.7
97865	0	0.0
97868	16	80.4
97869	0	0.0
97875	93	356.3
97882	292	376.3
97883	1-9	n/a
97885	1-9	n/a
97886	1-9	n/a
97913	113	204.5
97914	493	256.7
97918	44	97.0
Cases with unknown ZIP codes	148	n/a
ZIP codes with <1000 population or no population		
data	135	n/a