Oregon's Weekly Surveillance Summary Novel Coronavirus (COVID-19)



Oregon Public Health Division

Published August 19, 2020

#### **Background**

COVID-19 Weekly Report data will be finalized every Sunday at 11 p.m. PDT, and the report will be published on Wednesday. Please note that the data reported here are continually being updated. For daily up-to-date information, visit the OHA COVID-19 web page: <a href="https://govstatus.egov.com/OR-OHA-COVID-19">https://govstatus.egov.com/OR-OHA-COVID-19</a>.

As of 11 p.m. Sunday, August 16, there have been 23,451 cases of COVID-19 reported to the Oregon Health Authority. Of these, 1,217 (5.2%) are "presumptive" cases—i.e., people with COVID-19-like symptoms and close contact with a confirmed case, but who did not have a confirmatory laboratory test. Though not confirmed, presumptive cases are highly likely to have COVID-19, given their specific symptoms and known exposure. Presumptive cases are encouraged to seek testing to confirm that they do have COVID-19. Presumptive cases who test positive are recategorized as confirmed cases.

These data represent a snapshot of COVID-19 risk factors and clinical and demographic characteristics of cases, and they include data on cases with pending investigations. Not all cases have been interviewed at the time of this report. The data shown in this report come from Oregon's electronic disease surveillance system for reportable diseases.

During the week of August 9–August 15,\* 25,678 Oregonians were tested for COVID-19, and 5.4% of them had a positive result.† Not all positive tests represent new cases; some are from specimens collected from people who had already been counted as presumptive cases. The number includes tests done at all locations, including commercial non-hospital-based laboratories, hospital laboratories and Oregon State Public Health Laboratory.

#### **Weekly Report Summary**

During Monday, August 10, through Sunday, August 16, OHA recorded 1,963 new cases of COVID-19 infection—down from last week's tally of 2,122. In addition, 31 Oregonians were reported to have died, up from last week's toll of 29. The 23,451 cases reported in Oregon to date computes to 553 cases per 100,000 Oregonians); of these, 388 Oregonians (9.2 deaths per 100,000 Oregonians) are known to have died with COVID-19 since the beginning of the outbreak. Recent data on mortality in Oregon, including deaths related to COVID-19, are available at <a href="https://public.tableau.com/profile/oha.center.for.health.statistics#!/">https://public.tableau.com/profile/oha.center.for.health.statistics#!/</a>.

The percentage of tests positive was stable at 5.4%. New hospitalizations fell from 143 last week to 115 this week. The age group with the highest incidence of reported infection continues to be 20–29-year-olds, with rates decreasing in subsequent decades of life. COVID-19 hospitalization and death rates increase with age; 185 (48%) of 388 deaths have been among persons at least 80 years of age, and 289 (74%) in persons 70 and older. Additional data are available at

https://public.tableau.com/profile/oregon.health.authority.covid.19#!/vizhome/OregonCOVID-19CaseDemographicsandDiseaseSeverityStatewide/DemographicData.

About two-thirds of cases reported contact with a confirmed case, most commonly from someone in their household (Figures 1 & 6). Outbreaks in care facilities (Table 5) and workplaces (Table 7) continue to be reported and investigated by local public health authorities. A plurality continues to be "sporadic" (Figure 1), meaning that no source for the case was identified.

<sup>\*</sup> This date range aligns with CDC's "MMWR week."

<sup>&</sup>lt;sup>†</sup> Does not include antibody (serology) tests. Percent positivity is now calculated using specimen collection date.

Oregon's Weekly Surveillance Summary Novel Coronavirus (COVID-19)



Oregon Public Health Division

Published August 19, 2020

#### Clinical Characteristics, Risk Factors and Demographic Characteristics

Figure 1 shows the number of cases reported by week of onset and epidemiologic link. Figure 2 shows the number of sporadic cases reported by week of onset and race. Figure 3 shows the number of sporadic cases reported by week of onset and ethnicity. Figure 4 provides information on signs and symptoms from all COVID-19 cases. Of 23,451 cases, 17,748 (75.7%) reported having signs and symptoms of COVID-19. The most commonly reported symptoms are cough (n=11,837, 50.5%) and headache (n=11,203, 47.8%). Figure 3 provides information on the percentage of COVID-19 cases that report symptoms. Figure 4 provides information on risk factors from all COVID-19 cases. The most common risk factors are having contact with a known COVID-19 case prior to symptom onset (n=15,672, 66.8%) and having underlying medical conditions (n=10,700, 45.6%). Note that a person may report more than one sign/symptom or risk factor.

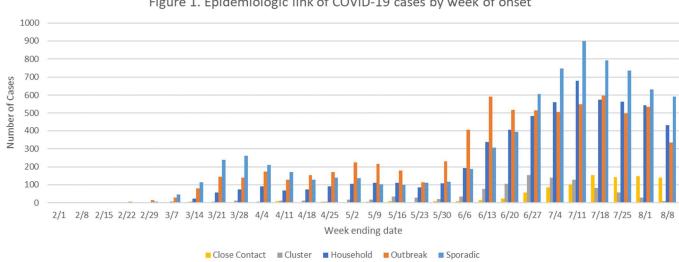
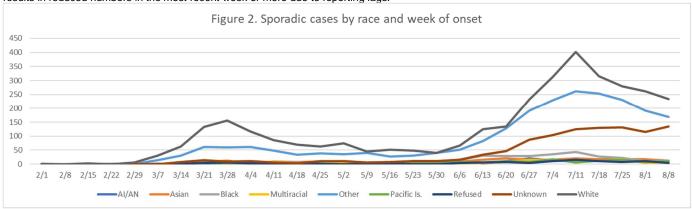


Figure 1. Epidemiologic link of COVID-19 cases by week of onset

Where displayed by week in this report, case data are categorized by week of reported symptom onset, not by date of case report. This results in reduced numbers in the most recent week or more due to reporting lags.

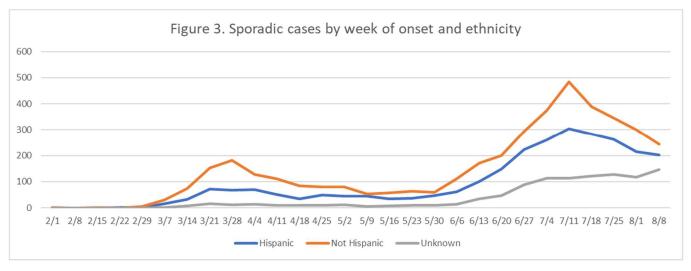


Oregon's Weekly Surveillance Summary Novel Coronavirus (COVID-19)



#### Oregon Public Health Division

Published August 19, 2020



#### Epidemiologic link designations

Sporadic: Cases who do not have known exposure to another case or outbreak.

Outbreak: Cases who have a shared, defined exposure with at least one other case. For example, a defined exposure could be an event, a workplace, a congregate facility, etc.

Cluster: Cases who had contact with another case, but the exposure is not well defined. For example, cases from two households who interacted many times prior to illness onset.

Household: Cases who were exposed to another case in their household.

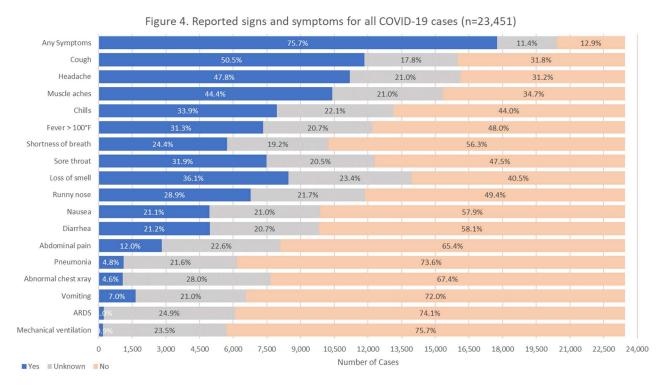
Close contact: Cases who were exposed to another case, not in their household. This designation was added on 7/15.

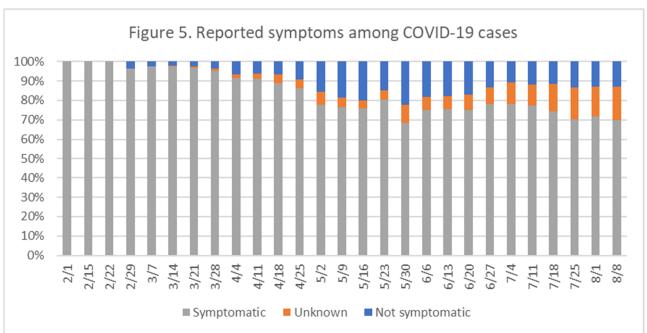
Due to the lag between case reporting and case investigation, the proportion of cases categorized as sporadic is high in the most recent week or more; some of these cases will be recategorized after investigation is completed.

Oregon's Weekly Surveillance Summary Novel Coronavirus (COVID-19)



Oregon Public Health Division





Oregon's Weekly Surveillance Summary Novel Coronavirus (COVID-19)



#### Oregon Public Health Division

■ Yes

Published August 19, 2020

Figure 6. Reported risk factors from all COVID-19 cases (n= 23,451) Contact with confirmed 12.2% 20.9% case Congregate living\* 14.3% 72.4% Health care worker 15.1% 74.9% 2.3% Direct patient care \*\* 26.2% Travel outside of home 16.3% 16.7% 67.0% Underlying conditions\*\*\* 9 3% 45.1% 6,000 7,500 9,000 12,000 13,500 15,000 16,500 18,000 19,500 24,000 3,000 Number of cases ■ Unknown

The following tables show the demographic characteristics for all COVID-19 cases. Tables 1 and 2 show case counts and severity by demographic categories. Figures 7 and 8 show the case demographic distribution by week of onset. Tables 3 and 4 show race and ethnicity, respectively. Figures 9 and 10 show race and ethnicity by week of onset, respectively.

Table 1. Severity and rates of COVID-19 by sex

■ No

Sex	Cases	% of total cases	Cases per 100,000a	Hospitalized	% Hospitalized	Deaths	Case fatality
Male	11,174	47.6%	519.6	996	8.9%	225	2.0%
Female	12,215	52.1%	568.0	917	7.5%	163	1.3%
Non-Binary	3	0%	n/a	0	0.0%	0	0%
Not available	59	0%	n/a	0	0.0%	0	0%
Total	23,451	100.0%	553.6	1,913	8.2%	388	1.7%

<sup>&</sup>lt;sup>a</sup> Population data were compiled from the 2019 Annual Oregon Population Report, which is produced by the Population Research Center, Portland State University

<sup>\*</sup>Congregate living situations include, but are not limited to, long-term care facilities, group homes, prisons, and shelters. Data include people with confirmed cases who live or work in congregate living situations.

<sup>\*</sup>Direct patient care is only asked if a case is a healthcare worker or volunteer. The denominator is the number of healthcare workers or volunteers.

<sup>\*\*\*\*</sup>Underlying medical conditions include cardiovascular disease, chronic liver disease, chronic lung disease, chronic renal disease, current or former smoker, diabetes mellitus, immunocompromised condition, neurologic and neurodevelopmental conditions, obesity, or other chronic diseases.

Oregon's Weekly Surveillance Summary Novel Coronavirus (COVID-19)



#### Oregon Public Health Division

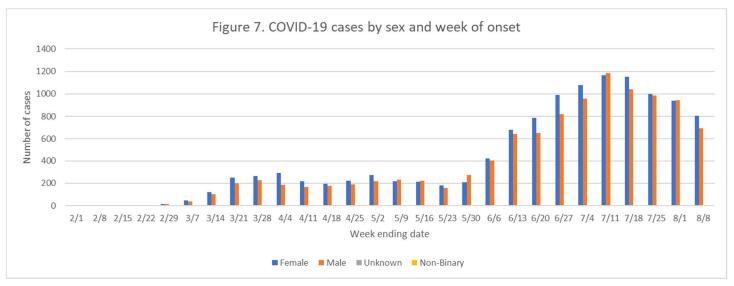


Table 2. Severity and rates of COVID-19 by age group

Age group	Cases	% of total cases	Cases per 100,000ª	Hospitalized	% Hospitalized	Deaths	Case fatality
0-9	1,086	4.6%	226.3	20	1.8%	0	0%
10-19	2,398	10.2%	482.7	25	1.0%	0	0%
20-29	5,052	21.5%	909.8	125	2.5%	1	0%
30-39	4,129	17.6%	713.3	171	4.1%	3	0%
40-49	3,898	16.6%	717.4	225	5.8%	7	0.2%
50-59	2,974	12.7%	555.8	314	10.6%	24	0.8%
60-69	1,896	8.1%	351.5	371	19.6%	64	3.4%
70-79	1,152	4.9%	338.7	377	32.7%	104	9.0%
80+	840	3.6%	501.1	282	33.6%	185	22.0%
Not available	26	0.1%	-	3	-	0	0.0%
Total	23,451	100.0%	553.6	1,913	8.2%	388	1.7%

<sup>&</sup>lt;sup>a</sup>Population data were compiled from the 2019 Annual Oregon Population Report, which is produced by the Population Research Center, Portland State University

Oregon's Weekly Surveillance Summary Novel Coronavirus (COVID-19)



#### Oregon Public Health Division

Published August 19, 2020

Figure 8. COVID-19 cases by age group and week of onset

Figure 8. COVID-19 cases by age group and week of onset

200
201
2/1 2/8 2/15 2/22 2/29 3/7 3/14 3/21 3/28 4/4 4/11 4/18 4/25 5/2 5/9 5/16 5/23 5/30 6/6 6/13 6/20 6/27 7/4 7/11 7/18 7/25 8/1 8/8

Week ending date

**-**40-49 **-**

Table 3. Severity and rates of COVID-19 by race<sup>a</sup>

Race	Cases	% of total cases	Cases per 100,000 <sup>b</sup>	Hospitalized	% Hospitalized	Deaths	Case fatality
White	9,456	40.3%	264.4	1017	10.8%	257	2.7%
Black	822	3.5%	1018.2	81	9.9%	9	1.1%
Asian	674	2.9%	372.1	78	11.6%	18	2.7%
American Indian/Alaska Native	561	2.4%	1151.1	56	10.0%	8	1.4%
Pacific Islander	472	2.0%	2841.3	62	13.1%	6	1.3%
Other	8,105	34.6%	n/a	463	5.7%	36	0.4%
>1 race	455	1.9%	226.4	25	5.5%	4	0.9%
Not available	2,906	12.4%	n/a	131	4.5%	50	1.7%
Total	23,451	100.0%	553.6	1,913	8.2%	388	1.7%

<sup>&</sup>lt;sup>a</sup>During the case investigation, people are asked to self-report their race, ethnicity, tribal affiliation, country of origin, or ancestry.

<sup>&</sup>lt;sup>b</sup>National Center for Health Statistics (NCHS). Estimates of the resident population of the U.S. by year, county, age, bridged race, Hispanic origin, and sex (Vintage 2018). 2) Census Bureau Population Estimates: U.S. Census bureau, Population Division, Annual Estimates of the Resident Population by Age, Sex, Race, and Hispanic Origin for counties (Vintage 2018)

<sup>°7,902 (97.5%)</sup> of the 8,105 persons who identify as "Other" race also self-identify as Hispanic or Latino.

Oregon's Weekly Surveillance Summary Novel Coronavirus (COVID-19)



#### Oregon Public Health Division

Published August 19, 2020

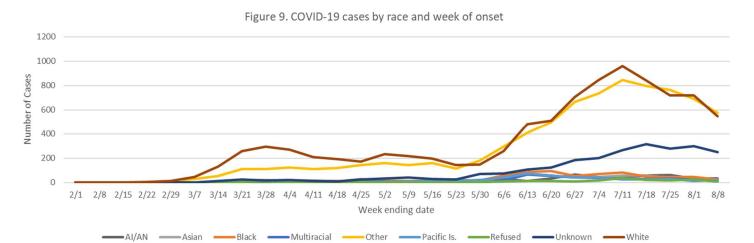
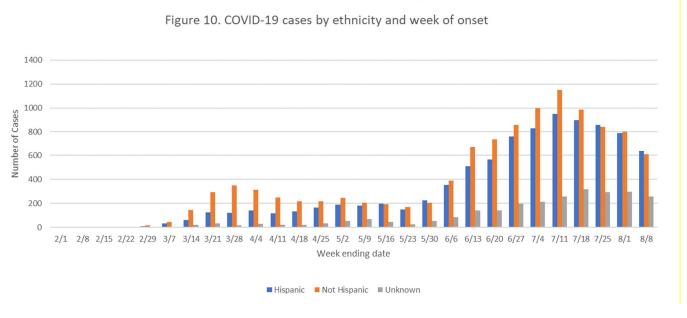


Table 4. Severity and rates of COVID-19 by ethnicity

Ethnicity	Case count	% of total cases	Cases per 100,000ª	Hospitalized	% Hospitalized	Deaths	Case fatality
Hispanic	9,313	39.7%	1712.6	534	5.7%	47	0.5%
Non-Hispanic	11,270	48.1%	305.2	1208	10.7%	275	2.4%
Not available	2,868	12.2%	n/a	171	6.0%	66	2.3%
Total	23,451	100.0%	553.6	1,913	8.2%	388	1.7%

<sup>a</sup>National Center for Health Statistics (NCHS). Estimates of the resident population of the US by year, county, age, bridged race, Hispanic origin, and sex (Vintage 2018). 2) Census Bureau Population Estimates: U.S. Census bureau, Population Division, Annual Estimates of the Resident Population by Age, Sex, Race, and Hispanic Origin for counties (Vintage 2018)



Oregon's Weekly Surveillance Summary Novel Coronavirus (COVID-19)



Oregon Public Health Division

Published August 19, 2020

#### Recovery

OHA staff periodically call people with reported COVID-19 who experienced fever, cough, shortness of breath or diarrhea and were initially interviewed before May 1, when OHA changed its definition of recovery, to inquire about resolution of symptoms. This group includes 1,885 people who were all diagnosed before mid-April and have not succumbed to their illness. Among these, 1,682 (88.8%) are considered to have recovered, and a recovery date is available for 1,386 people; their time to recovery is depicted in Figure 11. Of these 1,885 people, 20 (1.1%), have not yet recovered; and recovery status is not yet available for 183 (9.7%). People are assumed to have recovered three days after resolution of all symptoms. The median time to recovery among non-hospitalized symptomatic cases is 20 days (interquartile range: 15–29 days); among symptomatic cases who were hospitalized it is 26 days (interquartile range: 18–37 days).

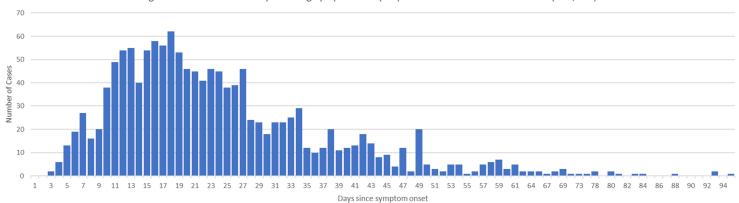


Figure 11. Time to recovery\* among symptomatic people\*\* with confirmed COVID-19 (n=1,386)

#### Weekly Care Facility, Senior Living Communities and Congregate Living Settings Report

OHA is publishing data on cases and deaths in care facilities, senior living communities, and congregate living settings that have three or more confirmed COVID-19 cases or one or more deaths (Table 5). Facilities with outbreaks that are considered resolved are moved to the closed outbreak list (Table 6). An outbreak is considered resolved if no new cases are identified for 28 days after the last case onset. This list does not include correctional facilities.

In addition to the facilities listed, OHA is aware of 17 congregate settings of five or fewer beds that have three or more confirmed COVID-19 cases or one or more deaths. Because foster homes typically have relatively few residents, OHA follows the Oregon Department of Human Services practice in not naming these locations to protect patient privacy.

To date, there has been one death of a staff person who worked in a congregate care setting from COVID-19. To protect patient privacy, OHA does not report employee deaths by workplace or other potentially identifying information. Similar information will be released in the future in weekly reports only if OHA determines that such information, in addition to other information it releases, and information released by other agencies, like the Centers for Medicaid and Medicare Services, cannot be used to identify an individual.

<sup>\*</sup>Three days after reported resolution of diarrhea, cough, shortness of breath and fever.

<sup>\*\*</sup>Includes cases who were interviewed about their date of recovery before a change in recovery definition on May

Oregon's Weekly Surveillance Summary Novel Coronavirus (COVID-19)



Oregon Public Health Division

Table 5. Active outbreaks in care facilities, senior living communities and congregate living settings with three or more confirmed COVID-19 cases or one or more COVID-19 related deaths (n=49)

Facility name	County	First reported	Total cases <sup>a</sup>	Total deaths <sup>a</sup>
Brookdale River Valley - Tualatin	Clackamas	6/3/2020	13	0
Arcadia Senior Living	Multnomah	6/16/2020	10	0
Hidden Lakes Independent Living	Marion	6/18/2020	7	1
The Springs at Wilsonville	Clackamas	6/18/2020	7	0
Avamere Rehabilitation of Beaverton	Clackamas	6/23/2020	8	0
Farmington Square Salem Assisted Living	Marion	6/23/2020	34	7
Capitol Manor	Polk	7/6/2020	8	0
Monterey Court	Clackamas	7/7/2020	21	5
Marquis Mt. Tabor	Multnomah	7/9/2020	7	0
Cedar Village	Marion	7/9/2020	4	0
Avamere Rehabilitation of Coos Bay	Coos	7/10/2020	5	0
Mt Bachelor Memory Care	Deschutes	7/11/2020	66	8
West Hills Heath and Rehabilitation	Multnomah	7/13/2020	3	0
Regency Hermiston Nursing and Rehab Center	Umatilla	7/13/2020	99	10
Hood River Care Center	Hood River	7/13/2020	3	0
Mountain Park Memory Care	Clackamas	7/14/2020	28	3
Dorian Place Assisted Living	Malheur	7/15/2020	23	3
Brookdale Wilsonville	Clackamas	7/18/2020	7	1
Bend Transitional Care	Deschutes	7/19/2020	3	0
Tabor Crest	Multnomah	7/20/2020	25	2
Terwilliger Plaza	Multnomah	7/21/2020	3	0
Friendship Health Center	Multnomah	7/21/2020	3	0
St. Andrews Memory Care	Multnomah	7/23/2020	4	0
Farmington Square Beaverton	Washington	7/23/2020	12	0
Harold Schnitzer Center for Living	Multnomah	07/24/2020	4	0
The Springs at Tanasbourne	Washington	07/26/2020	5	0
Tierra Rose Care Center	Marion	07/28/2020	10	0
Marquis Forest Grove Assisted Living	Washington	07/28/2020	8	0
Emerson House Memory Care	Multnomah	07/29/2020	28	0
Laurel Parc Bethany Village	Washington	07/29/2020	6	0
Pear Valley Senior Living	Jackson	07/30/2020	4	0
Hillside Place	Lincoln	07/30/2020	21	2
Rock of Ages	Yamhill	07/30/2020	29	2
Parkland Village	Yamhill	07/30/2020	4	1
Waterford Grand	Lane	07/30/2020	3	0

Oregon's Weekly Surveillance Summary Novel Coronavirus (COVID-19)



#### Oregon Public Health Division

Dallas Retirement Village	Polk	07/31/2020	4	0
O'hara's Manor	Multnomah	07/31/2020	30	2
Creekside Rehab	Multnomah	08/01/2020	36	3
Avamere Crestview	Multnomah	08/01/2020	20	1
Murray Highland Memory Care	Washington	08/01/2020	3	0
Morning Star Assisted Living and Memory Care	Washington	08/04/2020	14	2
Silvercreek Senior Living	Marion	08/05/2020	3	0
French Prairie Nursing and Rehab	Marion	08/05/2020	3	0
Life Care Rehabilitation	Yamhill	08/07/2020	5	0
Agape Care Home	Clackamas	08/08/2020	7	0
Regency Village Prineville	Crook	08/08/2020	7	0
Meadowbrook	Baker	08/09/2020	11	0
Maryville	Washington	08/09/2020	4	0
Country Meadows	Marion	08/10/2020	6	0
Total	-	-	678	53

<sup>&</sup>lt;sup>a</sup>Case and death counts include all cases and deaths associated with the outbreak (e.g., staff, residents, close contacts)

Table 6. Resolved outbreaks in care facilities, senior living communities and congregate living settings with three or more confirmed COVID-19 cases or one or more COVID-19 related death (n=70)

Facility name	County	First reported	Total cases <sup>a</sup>	Total deaths <sup>a</sup>
Oregon Veterans' Home Lebanon	Linn	3/11/2020	38	8
The Oaks at Sherwood Park	Marion	3/20/2020	14	1
Regency Park	Washington	3/21/2020	16	1
Astor House Senior Living	Yamhill	3/22/2020	15	7
Healthcare at Foster Creek	Multnomah	3/24/2020	120	34
Oregon Veterans' Home The Dalles	Wasco	3/26/2020	3	0
Raleigh Hills Senior Care	Washington	3/27/2020	1	1
Corvallis Manor	Benton	3/27/2020	19	3
Salem Transitional Care	Marion	3/27/2020	26	3
Shelter at Orenco Station	Washington	3/30/2020	4	0
Laurelhurst Village	Multnomah	3/30/2020	51	5
Marquis Marian Estates	Marion	3/30/2020	16	1
Village Health Care	Multnomah	4/1/2020	40	5
Avamere at Bethany	Washington	4/1/2020	12	1
Bonaventure	Washington	4/1/2020	1	1
Four Seasons Memory Care	Marion	4/2/2020	4	1
Jason Lee Manor Apartments	Marion	4/10/2020	2	1

Oregon's Weekly Surveillance Summary Novel Coronavirus (COVID-19)



#### Oregon Public Health Division

r dono r rodiur Biviolori			i delleried	7 tagast 10, 20
Avamere Court at Keizer	Marion	4/11/2020	7	1
Powell Valley Memory Care	Multnomah	4/13/2020	9	1
Country Meadows Village	Marion	4/13/2020	7	1
Cornerstone Care Options	Multnomah	4/16/2020	16	0
The Grove Assisted Living	Washington	4/17/2020	3	2
Countryside Living of Canby	Clackamas	4/19/2020	13	2
St. Andrews Memory Care	Multnomah	4/21/2020	3	0
Cherrywood Village	Multnomah	4/23/2020	6	1
Turner Residential Care	Marion	4/23/2020	1	1
Providence Benedictine	Marion	4/27/2020	6	0
Prestige Senior Living Orchard Heights	Polk	4/30/2020	55	11
Prestige Senior Living Riverwood	Washington	5/2/2020	11	1
Jennings - McCall Center	Washington	5/4/2020	9	2
Parkview Christian Assisted Living	Multnomah	5/4/2020	10	1
Prestige Post Acute Care and Rehabilitation-Milwaukie	Clackamas	5/9/2020	12	2
Odd Fellows Home	Multnomah	5/4/20202	9	1
Avamere Park Place	Washington	5/26/2020	6	0
High Lookee Lodge	Jefferson	5/26/2020	15	0
Bethesda Lutheran Communities	Washington	5/28/2020	3	0
Boone Ridge Senior Living	Marion	5/31/2020	6	1
The Springs at Willow Creek	Marion	6/2/2020	22	4
Regent Court Memory Care	Benton	6/3/2020	8	1
Marquis Hope Village	Clackamas	6/4/2020	112	11
Springs at Carmen Oaks	Clackamas	6/8/2020	29	0
Brookstone Alzheimer's Care Center	Marion	6/8/2020	67	13
Avamere Court at Keizer	Marion	6/9/2020	3	1
Green Valley Rehab	Lane	6/12/2020	3	0
McLoughlin Place	Clackamas	6/12/2020	30	3
Marquis Oregon City	Clackamas	6/14/2020	23	1
Avamere Rehabilitation of Newport	Lincoln	6/15/2020	50	7
Pacific Garden Memory Care Unit	Multnomah	6/15/2020	3	0
Pacifica Senior Living Portland	Multnomah	6/18/2020	17	1
Lakeview Long Term Care	Lincoln	6/21/2020	3	0
Grand Ronde Retirement Residence	Union	6/21/2020	5	0
Redwood Heights	Marion	6/21/2020	2	1
Oswego Place by Bonaventure	Clackamas	6/22/2020	21	0

Oregon's Weekly Surveillance Summary Novel Coronavirus (COVID-19)



#### Oregon Public Health Division

Published August 19, 2020

The Pearl at Kruze Way	Clackamas	6/23/2020	9	0
Avamere Rehabilitation of Clackamas	Clackamas	6/23/2020	3	0
Hawthorne Gardens	Multnomah	6/24/2020	21	4
Brookdale Assisted Living	Malheur	6/25/2020	37	5
Providence ElderPlace Glendoveer	Multnomah	6/30/2020	3	0
Hillside Independent Living	Yamhill	6/30/2020	7	0
EmpRes Hillsboro Health and Rehab Center	Washington	7/1/2020	25	0
Somerset Lodge	Clackamas	7/3/2020	5	0
Beaverton Lodge	Washington	7/10/2020	4	0
The Grove and The Gardens	Washington	7/15/2020	3	0
Sun Terrace	Umatilla	7/15/2020	8	2
Bonaventure of Salem	Marion	7/16/2020	1	1
Miramont Point Assisted Living	Clackamas	7/18/2020	6	0
The Suites Assisted Living	Josephine	7/19/2020	3	0
Cascade Terrace	Multnomah	7/21/2020	8	0
Touchmark in the West Hills	Washington	7/22/2020	3	0
Regency Park	Washington	7/23/2020	3	0
Total	-	-	1136	156

<sup>&</sup>lt;sup>a</sup>Case and death counts include all cases and deaths associated with the outbreak (e.g., staff, residents, close contacts)

#### **Weekly Workplace Outbreak Report**

OHA is publishing data on cases in workplace outbreaks. Given a cluster of cases in space and time, within plausible incubation periods for the pathogen, OHA epidemiologists will consider cases to be related—i.e., part of a workplace outbreak—unless a more likely alternative source for acquisition is identified. Any suspected workplace outbreak is required to be reported to the local public health authority (see OAR 333-018-015). Local health department and tribal partners investigate to identify workplace outbreaks. This list of outbreaks will be updated as investigations continue, and we learn about epidemiologic links between cases. This list may not reflect all the workplace outbreaks in Oregon.

To protect privacy, OHA is only reporting workplace outbreaks with five or more cases and only for workplaces with at least 30 workers. If more than 50% of the workers are COVID-19 cases, specific case numbers will not be reported. Case counts include all persons linked to the outbreak, which may include household members and other close contacts. The list below includes active workplace outbreaks (Table 7), meaning that there has been a case within the past 28 days. Outbreaks that are resolved are moved to a separate table of resolved outbreaks (Table 8).

The presence of correctional facilities and food packing and agricultural worksites on this list highlights the challenges of controlling COVID-19 in settings where people must work or live in proximity. People of color are overrepresented in agricultural and correctional settings, contributing to the higher rates of COVID-19 observed in these groups. OHA publishes these data in response to public request, but with some concern that workers or staff members at these workplaces might be subject to discrimination.

Oregon's Weekly Surveillance Summary Novel Coronavirus (COVID-19)



Oregon Public Health Division

Published August 19, 2020

State and local public health officials work intensively with staff at workplaces where outbreaks are identified to isolate sick workers, test and quarantine those who have been exposed and implement workplace changes to reduce risk of transmission. Unless otherwise noted, public health officials have determined that these workplaces, their workers and their products do not pose significant risk to the public. Workers of a business with a workplace outbreak should never be subjected to discrimination or excluded from patronizing other businesses. In fact, discriminating against workers or avoiding products might jeopardize the economic viability of essential local businesses.

Employers can support their workers with policies that ensure that ill workers are not in the workplace and are not penalized for taking sick leave. Employers should ensure that workers are aware of and understand these policies.

Eight COVID-19 deaths have been associated with the workplace outbreaks below. To protect patient privacy, OHA does not report employee deaths by workplace.

Table 7. Active workplace outbreaks with five or more confirmed COVID-19 cases (n=88)

Workplace	Address	County <sup>a</sup>	Investigation start date	Most recent onset	Total cases
Eastern Oregon Correctional					
Institution	2500 Westgate, Pendleton, OR 97801	Umatilla	7/8/2020	8/14/2020	209
Snake River Correctional					
Institution	777 Stanton Blvd, Ontario, OR 97914	Malheur	6/24/2020	8/14/2020	207
Pacific Seafood	213 SW Bay Blvd, Newport, OR 97365	Lincoln	6/2/2020	7/26/2020	187
Oregon State Penitentiary	2605 State St, Salem, OR 97310	Marion	4/2/2020	7/22/2020	185
Lamb Weston	78153 Westland Road, Hermiston, OR 97838	Umatilla	6/16/2020	8/4/2020	179
Shearer's Foods	78035 Highway 207, Hermiston, OR 97838	Umatilla	6/26/2020	8/9/2020	68
Bob's Red Mill	5000 SE International Way, Milwaukie, OR 97222	Clackamas	5/27/2020	7/23/2020	64
Amazon Troutdale	1250 NW Swigert Rd, Troutdale, OR 97060	Multnomah	5/21/2020	8/8/2020	55
Walmart Distribution Center	2650 US-395, Hermiston, OR 97838	Umatilla	6/30/2020	8/5/2020	54
	750 Columbia Ave NE, Boardman, OR				
Lamb Weston East	97818	Morrow	7/13/2020	8/7/2020	53
Walmart	1350 N 1st St, Hermiston, OR 97838	Umatilla	7/9/2020	7/25/2020	51
	80796 N Highway 395, Hermiston, OR				
Atkinson Staffing	97838	Umatilla	6/18/2020	8/13/2020	45
Salem Hospital	890 Oak Street SE, Salem, OR 97301	Marion	5/27/2020	8/8/2020	38
Good Shepherd Hospital	610 NW 11th St, Hermiston, OR 97838	Umatilla	7/16/2020	8/4/2020	36
Lamb Weston Boardman Pac	730 Columbia Ave NE, Boardman OR				
Center	97818	Morrow	7/1/2020	8/10/2020	35
Smith Frozen Foods, Inc.	101 E Depot St, Weston, OR 97886	Umatilla	7/24/2020	8/7/2020	32
Two Rivers Correctional	82911 Beach Access Rd, Umatilla, OR				
Institution	97882	Umatilla	6/24/2020	8/3/2020	32

Oregon's Weekly Surveillance Summary Novel Coronavirus (COVID-19)



#### Oregon Public Health Division

Oregon Fublic Health Division			i abiisiica i	rugust 19, 20.	20
Hill Meat Company	1503 NW 50th Street, Pendleton, OR 97801	Umatilla	6/26/2020	8/5/2020	32
Teeny Foods	3434 NE 170th way, Gresham OR 97230	Multnomah	6/8/2020	8/2/2020	29
McDonalds	1320 N 1St, Hermiston, OR 97838	Umatilla	7/21/2020	8/4/2020	29
Amazon Aumsville	4775 Depot Ct SE, Salem, OR 97317	Marion	5/21/2020	8/14/2020	29
Pan American Berry Growers	6826 55th Ave NE, Salem, 97305	Marion	7/30/2020	8/6/2020	28
Norris Blueberry Farms	13900 Garden Valley Road, Roseburg, OR 97471	Douglas	6/25/2020	7/30/2020	27
Lamb Weston West	600 Columbia Ave NW, Boardman, OR 97818	Morrow	7/28/2020	8/5/2020	26
Columbia Basin Onion	78727 Westland Rd, Hermiston, OR, 97838	Umatilla	8/1/2020	8/8/2020	24
Coca Cola Enterprises	9750 SW Barber St, Wilsonville, OR 97070	Clackamas	7/25/2020	8/2/2020	19
Threemile Canyon Farms	75906 Threemile Rd, Boardman, OR 97818	Morrow	6/30/2020	8/13/2020	18
Independent Transport LLC	207 NW 1st St, Boardman, OR 97818	Morrow	7/28/2020	8/8/2020	18
·	441 W Antelope Rd, White City, OR				
Amy's Kitchen	97503	Jackson	7/28/2020	8/10/2020	18
Azure Standard	500 Azure Ln, Moro, OR 97039	Sherman	5/31/2020	8/1/2020	17
The Kraft Heinz Company	175 NE 6th Ave, Ontario, OR 97914	Malheur	6/15/2020	8/12/2020	17
	16800 SE Evelyn St Ste 104,				
Imperfect Foods	Clackamas, OR 97015	Clackamas	6/30/2020	7/31/2020	17
Asante Rogue Regional Medical	2825 E Barnett Rd, Medford, OR				
Center	97504	Jackson	7/8/2020	8/1/2020	16
J. Frank Schmidt & Son Co.	9500 SE 327th Ave, Boring, OR 97009	Clackamas	7/28/2020	8/3/2020	16
Oregon Potato Company	650 Columbia Ave NE, Boardman, OR 97818	Morrow	6/26/2020	7/29/2020	15
Oregon State Hospital	2600 Center St NE, Salem, OR 97301	Marion	7/13/2020	8/3/2020	15
Classic Manufacturing	9325 SW Barber St, Wilsonville, OR 97206	Clackamas	7/28/2020	8/11/2020	15
Mission Linens	1331 NE 1st St, Bend, OR 97701	Deschutes	8/3/2020	8/3/2020	15
Securitas Security Services	251 NE Eldridge Drive, Boardman, OR 97818	Morrow	8/6/2020	8/9/2020	15
Orchard View Farms	4055 Skyline Rd, The Dalles, OR 97058	Wasco	6/15/2020	7/27/2020	14
Stahlbush farms	3122 SE Stahlbush Island Farms, Corvallis, OR 97333	Linn	7/30/2020	8/9/2020	14
Port of Morrow Warehousing	73336 Lewis and Clark Dr, Boardman, OR 97818	Morrow	8/1/2020	8/11/2020	14
MJ's Labor Services	81822 North S Hwy 395, Hermiston, OR 97838	Umatilla	7/11/2020	8/5/2020	13
Pacific Seafood	16797 SE 130th Ave, Clackamas, OR 97015	Clackamas	7/29/2020	7/30/2020	12
Unger Farms	6540 SW Iowa Hill Road, Cornelius, OR 97113	Washington	6/24/2020	7/27/2020	12

Oregon's Weekly Surveillance Summary Novel Coronavirus (COVID-19)



#### Oregon Public Health Division

Oregon Public Health Division			Published A	August 19, 20.	20
The Tefrulay Company	602 Anchor Way, Hood River, OR	Hood Divor	7/4/2020	7/20/2020	11
The Tofurky Company	97031 3505 Ocean Blvd SE, Coos Bay, OR	Hood River	7/4/2020	7/29/2020	11
Bay Cities Brokerage	97420	Coos	7/17/2020	8/3/2020	11
Day Cities Brokerage	2900 Pringle Rd SE Ste #150, Salem,	Coos	7/17/2020	0/3/2020	11
CabDoor	OR 97302	Marion	7/24/2020	7/25/2020	11
Bright Wood Quality Millwork	335 NW Hess St, Madras, OR 97741	Jefferson	7/13/2020	8/8/2020	10
Bright Wood Quality Millwork	2700 NW Stewart Pkwy, Roseburg,	Jellerson	1/13/2020	0/0/2020	10
Mercy Medical Center	OR 97471	Douglas	8/3/2020	8/5/2020	10
Walmart	1775 E Idaho Ave, Ontario, OR 97914	Malheur	7/1/2020	8/8/2020	10
vvaiiilait	300 W Harper Rd, Hermiston, OR	Mairieui	1/1/2020	0/0/2020	10
Home Depot	97838	Umatilla	7/24/2020	7/22/2020	9
Interfor	15555 S Hwy 211, Molalla, OR 97038	Clackamas	7/10/2020	8/8/2020	9
MacLaren Youth Correctional	2630 N Pacific Hwy, Woodburn, OR	Ciackailias	7/10/2020	0/0/2020	9
Facility	97071	Marion	6/26/2020	8/6/2020	9
1 acmty	600 NW 11th St #E15, Hermiston, OR	IVIATION	0/20/2020	0/0/2020	3
Family Health Associates	97838	Umatilla	6/18/2020	8/4/2020	9
Tarmy Hodili Hododiated	10600 NW Westside Rd, Carlton, OR	Omatina	0/10/2020	0/ 1/2020	<u> </u>
Carlton Farms	97111	Yamhill	7/19/2020	8/6/2020	9
	3551 Old Dufur Rd, The Dalles, OR		.,,	0,0,2020	
McClaskey Orchards	97058	Wasco	6/30/2020	7/23/2020	8
, c.	384 SE Combs Flat Rd, Prineville, OR	110000	3, 3, 3, 2, 2	7,10,100	
St. Charles Prineville	97754	Crook	7/28/2020	7/27/2020	8
	71320 Columbia Blvd, Boardman, OR				
Boardman Foods Inc.	97818	Morrow	7/12/2020	7/30/2020	8
	34075 E. Walls Road, Hermiston, OR				
River Point Farms	97838	Umatilla	7/16/2020	8/2/2020	8
J & J Snack Foods	103 E Depot St, Weston, OR 97886	Umatilla	7/30/2020	8/13/2020	8
FedEx Freight	28564 Westport Ln, Hermiston, OR 97838	Umatilla	7/23/2020	7/23/2020	8
	7007 NE Cornfoot Rd Dept 800,				
United States Postal Service	Portland, OR 97208	Multnomah	7/8/2020	7/27/2020	7
	7180 SW Sandburg St Suite 400,				
Whitaker/Ellis Construction	Tigard, OR 97223	Washington	7/30/2020	7/28/2020	7
Keystone RV Company	3000 Westgate, Pendleton, OR 97801	Umatilla	8/5/2020	7/31/2020	7
	7145 NE Progress Ct, Hillsboro, OR				
Roger Langeliers Construction Co	97124	Washington	8/4/2020	8/1/2020	7
McDonalds	2115 S Hwy 395, Stanfield, OR 97875	Umatilla	7/24/2020	8/1/2020	7
	4755 Brooklake Rd NE, Salem, OR				
Norpac	97302	Marion	8/8/2020	8/12/2020	7
Columbia River Dairy	66653 Taggares Ln, Boardman, OR 97818	Morrow	7/31/2020	8/13/2020	7
	14340 N Lombard St, Portland, OR				
Bell Carter Packaging	97203	Portland	7/8/2020	7/22/2020	6
	3300 Portland Rd, Newberg, OR				
Fred Meyer	97132	Yamhill	7/23/2020	7/30/2020	6
	380 S Pacific Hwy, Woodburn, OR				
BrucePac	97071	Marion	6/4/2020	7/24/2020	6

Oregon's Weekly Surveillance Summary Novel Coronavirus (COVID-19)



#### Oregon Public Health Division

			,	
5001 SE Johnson Creek Blvd,	Clackamas	7/19/2020	8/4/2020	6
·	Olackamas	7/15/2020	0/4/2020	U
97230	Multnomah	7/31/2020	8/4/2020	6
72600 Lewis and Clark Dr, Boardman, OR 97818	Morrow	8/11/2020	7/25/2020	6
5021 SE Powell Blvd, Portland, OR 97206	Multnomah	7/31/2020	8/3/2020	6
3101 NE Orchard Ave, McMinville, OR 97128	Yamhill	7/2/2020	8/4/2020	6
160 SW Miller Rd, Portland, OR 97225	Washington	8/11/2020	8/4/2020	6
80 NE Cedar St, Madras, OR 97741	Jefferson	8/9/2020	8/4/2020	6
13455 Lafayette Hwy, Dayton, OR 97114	Yamhill	7/2/2020	8/8/2020	6
502 Union Ave, Grants Pass, OR 97527	Josephine	8/10/2020	8/10/2020	6
1867 12th St, Hood River, OR 97031	Hood River	8/13/2020	8/13/2020	6
2945 NW Jetty Ave, Lincoln City, OR 97367	Lincoln	8/8/2020	8/14/2020	6
24307 SE Stark St, Gresham, OR 97030	Multnomah	8/2/2020	7/27/2020	5
6280 Keizer Station Blvd, Keizer, OR 97303	Marion	7/18/2020	7/29/2020	5
13939 SW Tualatin-Sherwood Rd, Sherwood, OR 97140	Washington	8/5/2020	8/6/2020	5
1140 N 1st St, Hermiston, OR 97838	Umatilla	8/7/2020	7/29/2020	5
945 N Pacific Hwy, Woodburn, OR	Marion	7/20/2020	8/7/2020	5
	Portland, OR 97222  13320 NE Jarrett St, Portland, OR 97230  72600 Lewis and Clark Dr, Boardman, OR 97818  5021 SE Powell Blvd, Portland, OR 97206  3101 NE Orchard Ave, McMinville, OR 97128  160 SW Miller Rd, Portland, OR 97225  80 NE Cedar St, Madras, OR 97741  13455 Lafayette Hwy, Dayton, OR 97114  502 Union Ave, Grants Pass, OR 97527  1867 12th St, Hood River, OR 97031  2945 NW Jetty Ave, Lincoln City, OR 97367  24307 SE Stark St, Gresham, OR 97030  6280 Keizer Station Blvd, Keizer, OR 97303  13939 SW Tualatin-Sherwood Rd, Sherwood, OR 97140  1140 N 1st St, Hermiston, OR 97838	Portland, OR 97222  13320 NE Jarrett St, Portland, OR 97230  Multnomah  72600 Lewis and Clark Dr, Boardman, OR 97818  5021 SE Powell Blvd, Portland, OR 97206  3101 NE Orchard Ave, McMinville, OR 97128  160 SW Miller Rd, Portland, OR 97225  80 NE Cedar St, Madras, OR 97741  Jefferson 13455 Lafayette Hwy, Dayton, OR 97114  502 Union Ave, Grants Pass, OR 97527  1867 12th St, Hood River, OR 97031  Lincoln 97367  24307 SE Stark St, Gresham, OR 97030  Multnomah  6280 Keizer Station Blvd, Keizer, OR 97303  Marion  13939 SW Tualatin-Sherwood Rd, Sherwood, OR 97140  Umatilla	Portland, OR 97222	Portland, OR 97222

<sup>&</sup>lt;sup>a</sup>County of workplace. COVID-19 cases may reside in multiple counties.

Table 8. Resolved workplace outbreaks with five or more confirmed COVID-19 cases (n=79)

Workplace	Address	County <sup>a</sup>	Investigation start date	Most recent onset	Total cases
Duckwall Fruit	3430 Davis Dr. Hood River, OR 97031	Hood River	5/28/2020	6/11/2020	69
Townsend Farms	23303 NE Sandy Blvd, Fairview, OR 97024	Multnomah	5/25/2020	5/31/2020	56
Townsend Farms	23303 NE Sandy Blvd, Fairview, OR 97024	Multnomah	4/30/2020	5/12/2020	51
Medelez Trucking	30522 Old Field Street, Hermiston OR 97838	Umatilla	4/29/2020	7/14/2020	48
National Frozen Foods	745 30th Ave SW, Albany, OR 97322	Linn	4/15/2020	5/10/2020	41
VA Medical Center	3710 SW US Veterans Hospital Rd, Portland, OR 97239	Multnomah	5/7/2020	5/13/2020	34
Bornsteins Seafood	9 Portway St, Astoria, OR 97103	Clatsop	5/2/2020	5/13/2020	33
Columbia River Processing	79588 Rippe Rd, Boardman, OR	Morrow	6/16/2020	7/3/2020	
(TCCA)	97013				32

Oregon's Weekly Surveillance Summary Novel Coronavirus (COVID-19)



#### Oregon Public Health Division

· ·				,	
Shutter Creek Correctional Institute	95200 Shutters Landing Ln, North Bend, OR 97459	Coos	4/7/2020	5/5/2020	28
monato	424 NW 14th Ave, Portland, OR	0000	17172020	0/0/2020	
JE Dunn Construction	97210	Multnomah	7/8/2020	7/17/2020	25
Reser's Food	6999 NE Century Blvd, Hillsboro, OR 97124	Washington	4/16/2020	6/9/2020	23
Townsend Farms	33865 NW Vadis Rd, Cornelius OR 97113	Washington	5/25/2020	6/13/2020	22
Mary's Harvest Fresh Foods	2705 NE Argyle St, Portland, OR 97211	Multnomah	6/17/2020	7/16/2020	21
Old Trapper	4071 24th Ave, Forest Grove, OR 97116	Washington	4/13/2020	6/24/2020	19
Oregon Harvesting Inc.	11335 SW Hillsboro Hwy, Hillsboro, OR 97123	Washington	6/25/2020	7/20/2020	19
Norpac	2498 Madrona Ave SE, Salem, OR 97301	Marion	6/5/2020	7/20/2020	18
Pacific Seafood	450 NE Skipanon Dr, Warrenton, OR 97146	Clatsop	5/8/2020	5/14/2020	15
Santiam Correctional Institute	4005 Aumsville Hwy SE, Salem, OR 97317	Marion	4/3/2020	6/7/2020	15
Morasch Meats	4050 NE 158th Ave, Portland, OR 97230	Multnomah	6/19/2020	7/7/2020	14
Local Ocean	213 SE Bay Blvd, Newport, OR 97365	Lincoln	6/10/2020	6/19/2020	12
Grand Ronde Hospital	900 Sunset Dr, La Grande, OR 97850	Union	6/24/2020	6/23/2020	12
A&K Design	8564 NE Alderwood Rd, Portland, OR 97220	Multnomah	7/8/2020	7/10/2020	12
Precision Lumber	11550 SE Jennifer St, Clackamas, OR 97015	Clackamas	6/17/2020	7/9/2020	12
Pacific Pine and Products	17634 US 395, Lakeview, OR 97630	Lake	6/26/2020	7/20/2020	12
Harry and David's	2800 S. Pacific Hwy, Medford, OR 97501	Jackson	6/9/2020	6/13/2020	11
BrucePac	811 N First St, Silverton, OR 97381	Marion	5/11/2020	6/20/2020	10
Adventist Hospital	10123 SE Market St, Portland, OR 97216	Multnomah	5/7/2020	5/9/2020	10
Oregon Health and Sciences University	3181 S.W. Sam Jackson Park Rd, Portland, OR 97239	Multnomah	4/8/2020	4/11/2020	10
National Performance Warehouse	5640 NE Wagon Dr, Hillsboro, OR 97124	Washington	6/18/2020	6/20/2020	10
Chaucer Foods	2238 Yew St, Forest Grove, OR 97116	Washington	5/31/2020	6/22/2020	10
Fremont Millwork	2949 Onyx Ave, Klamath Falls, OR 97603	Klamath	6/29/2020	6/30/2020	10
JM Eagle	31420 Roxbury Rd, Umatilla, OR 97882	Umatilla	7/8/2020	7/6/2020	10
Amstad Produce, Inc.	16300 SW 192nd Ave, Sherwood, OR 97410	Washington	4/26/2020	5/1/2020	9
Outdoors RV Manufacturing	62582 Pierce Rd, La Grande, OR 97850	Union	6/28/2020	6/23/2020	9

Oregon's Weekly Surveillance Summary Novel Coronavirus (COVID-19)



#### Oregon Public Health Division

oregen i abile i lealth Biviolen			i abilorica / ta	9401 10, 2021	,
Truitt Bros Inc.	556 Murlark Ave. NW, Salem, OR 97304	Polk	6/26/2020	7/7/2020	9
Fred Meyer	14700 SE McLoughlin Blvd, Milwaukie, OR 97267	Clackamas	6/3/2020	6/5/2020	8
Georgie's Beachside Grill	744 SW Elizabeth St, Newport, OR 97365	Lincoln	6/12/2020	6/24/2020	8
Dave's Killer Bread	5209 SE International Way, Milwaukie, OR 97222	Clackamas	5/2/2020	6/26/2020	8
Tenneson Orchards	5299 Millcreek Rd, Dallas, OR 97058	Wasco	6/19/2020	7/5/2020	8
Columbia Gorge Organic	3610 Central Vale Drive, Hood River, OR 97031	Hood River	7/4/2020	7/6/2020	8
Service Master	15790 SE Piazza Ave Ste 102, Clackamas, OR 97015	Clackamas	7/14/2020	7/5/2020	8
Romtec	18240 N Bank Rd, Roseburg, OR 97470	Douglas	7/1/2020	7/14/2020	8
Safeway	201 SW 20th St, Pendleton, OR 97801	Umatilla	8/5/2020	7/13/2020	8
Marlette Homes	400 W Elm Ave, Hermiston, OR 97838	Umatilla	7/8/2020	7/17/2020	8
Walker Brothers Farms	30203 Micka Rd, Malin, OR 97632	Klamath	7/14/2020	7/20/2020	8
MacLaren Youth Correctional Facility	2630 N Pacific Hwy, Woodburn, OR 97071	Marion	5/5/2020	5/11/2020	7
Physicians Building Group	1234 Commercial St SE, Salem, OR 97302	Marion	3/24/2020	3/24/2020	7
Pacific Motion Furniture	21249 SW 115th Ave, Tualatin, OR 97062	Washington	4/29/2020	4/20/2020	7
Meduri Farms	12375 Smithfield Road, Dallas, OR 97338	Polk	5/25/2020	5/19/2020	7
Electronic Assemblers	616 Industrial St # 30, Hood River, OR 97031	Hood River	6/1/2020	6/1/2020	7
McDonald's	1300 N Coast Hwy, Newport, OR 97365	Lincoln	6/16/2020	6/14/2020	7
Clearwater	325 SW Bay Blvd, Newport, OR 97365	Lincoln	6/5/2020	6/22/2020	7
Gutterman's Supply	1620 NE Argyle Dr. Portland, OR 97211	Multnomah	6/23/2020	6/22/2020	7
Pella Windows and Doors	18600 NE Wilkes Rd, Portland, OR 97230	Multnomah	7/7/2020	7/3/2020	7
Margarita Factory Beaverton	17005 NW Cornell Rd, Beaverton, OR 97006	Washington	6/25/2020	7/7/2020	7
Expeditors	2540 N Marine Drive, Portland, OR 97217	Multnomah	7/23/2020	7/20/2020	7
Purdy Professional Painting	13201 N Lombard St, Portland, OR	Multnomah	6/21/2020	4/16/2020	6
Cherriots Bus Service	555 Court St NE #5230, Salem, OR 97301	Marion	3/30/2020	3/27/2020	6
Hospital Service Corporation	18440 NE Portal Way, Portland, OR, 97230	Multnomah	4/3/2020	4/4/2020	6
Timber Products Company	25 E McAndrews Rd, Medford, OR 97501	Jackson	4/11/2020	4/3/2020	6
Fresh Del Monte	9243 N Rivergate Blvd, Portland, OR 97203	Multnomah	5/22/2020	5/21/2020	6

Oregon's Weekly Surveillance Summary Novel Coronavirus (COVID-19)



#### Oregon Public Health Division

Published August 19, 2020

Northwest Hazelnut Company	19748 OR-99E, Hubbard, OR 97032	Marion	5/12/2020	5/18/2020	6
Good Shepherd Hospital	610 NW 11th St, Hermiston, OR 97838	Umatilla	5/21/2020	5/19/2020	6
Hoffman Construction	5 NE MLK Blvd, Portland, OR 97232	Multnomah	6/13/2020	6/12/2020	6
	22815 NE Sandy Blvd, Fairview, OR				
Townsend Farms	97024	Multnomah	7/10/2020	7/9/2020	6
	19239 SE McLoughlin Blvd,				
Red, White & Blue Thrift Store	Gladstone, OR 97027	Clackamas	7/22/2020	7/12/2020	6
ANM Hush Canna	130 W Clark St, Medford, OR 97501	Jackson	7/3/2020	6/27/2020	6
	210 NW Couch St, Portland, OR				
Spyce Gentleman's Club	97209	Multnomah	7/24/2020	7/16/2020	6
First American Title Company	2892 Crescent Ave, Eugene, OR				
	97408	Lane	4/19/2020	4/10/2020	5
Wong's Potatoes	17600 Highway 39 Klamath Falls,				
	Klamath Falls, OR 97603	Klamath	4/20/2020	4/20/2020	5
Fjord Limited	3099 N Pacific Highway, Woodburn,				
	OR 97071	Marion	5/5/2020	4/28/2020	5
	7000 NE Airport Way, Portland, OR				
McGee Air Services	97218	Multnomah	6/30/2020	6/22/2020	5
	110 SE Caruthers St, Portland, OR				
Portland Spirit	97214	Multnomah	6/22/2020	6/18/2020	5
	2111 Adams Ave, La Grande, OR			_ , ,	
Safeway	97850	Union	6/28/2020	6/24/2020	5
5	2121 Dry Hollow Rd, The Dalles, OR		= 10.10.000	0/00/0000	_
Polehn Farms	97058	Wasco	7/2/2020	6/29/2020	5
	5949 NE Martin Luther King Jr Blvd,		<b>-</b> ///0000	0/00/0000	_
Popeye's	Portland, OR 97211	Multnomah	7/1/2020	6/30/2020	5
Andreas No. 1 and S. Contin. Co. 1 and	23261 Hubbard Cutoff Rd NE, Aurora,	Marian	7/0/0000	7/7/0000	_
Anderson Hay & Grain Co Inc	OR 97002	Marion	7/6/2020	7/7/2020	5
Pacific Ag	2995 S First St, Hermiston, OR 97838	Umatilla	7/29/2020	7/20/2020	5
Taco Bell	1677 N 1st St, Hermiston, OR 97838	Umatilla	7/17/2020	7/16/2020	5

#### **Weekly Schools and Child Care Outbreak Report**

OHA is publishing data on cases in school and child care settings. Given a cluster of cases in space and time, within plausible incubation periods for the pathogen, OHA epidemiologists will consider cases to be related—i.e., part of a school or child care outbreak—unless a more likely alternative source for acquisition is identified. Any suspected school or child care outbreak is required to be reported to the local public health authority (see OAR 333-018-015). Local health department and tribal partners investigate to identify outbreaks in these settings. This list of outbreaks will be updated as investigations continue, and as we learn about epidemiologic links between cases. This list may not reflect all of the outbreaks in school and child care settings in Oregon.

To protect patient privacy, OHA is only reporting school and child care outbreaks with five or more cases and only for schools or child care settings with at least 30 students. If more than 50% of the population at the school or child care are COVID-19 cases, then we will not report specific case numbers. Case counts include all persons linked to the outbreak, which may include household members or other close contacts. The list below includes active school and child care outbreaks (Table 9), meaning that there has been a case within the past 28 days. Outbreaks that are resolved will be moved to a separate table (Table 10) of resolved outbreaks. In addition

Oregon's Weekly Surveillance Summary Novel Coronavirus (COVID-19)



#### Oregon Public Health Division

Published August 19, 2020

to the facilities listed in Table 9, OHA will report outbreaks in smaller schools and child care in aggregate if the threshold of 5 or more cases is met. To date, there have been three outbreaks of 5 of more cases in a school or child care with fewer than 30 students.

Table 9. Active schools and child care facilities reporting COVID-19 outbreaks (n=1).

			Investigation	Most recent	Total
Facility	Address	County	start date	onset	cases
Trout Creek Bible Camp	38105 SE Gordon Creek Rd. Corbett, OR 97019	Multnomah	7/21/2020	8/3/2020	26

Oregon's Weekly Surveillance Summary Novel Coronavirus (COVID-19)



Oregon Public Health Division

Published August 19, 2020

Table 10. Resolved schools and child care facilities reporting COVID-19 outbreaks (n=3).

			Investigation	Most recent	Total
Facility	Address	County	start date	onset	cases
Lake Grove	3700 Red Cedar Way, Lake	Clackamas	6/16/2020	6/19/2020	29
KinderCare	Oswego, OR 97035	0.0.0	07 : 07 = 0 = 0	0, 10, 2020	
Oregon Child		Malheur	7/2/2020	6/30/2020	6
Development	308 E 2nd St, Nyssa, OR 97913	Mairieui	11212020	0/30/2020	0
Hall Boulevard	11533 SW Hall Blvd, Tigard, OR	Washington	7/13/2020	7/14/2020	5
KinderCare	97223	vvasiiiigtori	1/13/2020	1/14/2020	3

#### **Weekly COVID-19 Hospitalizations**

OHA is publishing data on the number of COVID-19 hospitalizations by hospital in the prior week; data are from HOSCAP. Table 11 lists all hospitals which, at some time during the week reported, had 10 or more suspected/confirmed COVID-19 patients. The left column shows the highest number of suspected and confirmed COVID-19 hospitalized patients for each hospital between 8/3/2020 and 8/9/2020. The right column shows the highest number of confirmed COVID-19 patients hospitalized during the same time period.

Table 11. Hospitals reporting 10 or more COVID-19 patients.

Hospital	Maximum Patients (Suspected and confirmed)	Maximum Patients (Confirmed only)
Providence Portland Medical Center	34	30
Salem Health Hospital	30	26
Providence St. Vincent Medical Center	26	24
St. Charles Bend	16	11
Legacy Emanuel Medical Center	16	12
OHSU Hospital	15	<10
Legacy Good Samaritan Medical Center	15	<10
Kaiser Permanente Westside Medical Center	15	15
Hillsboro Medical Center	12	<10

The hospitals listed in Table 12 reported 1–9 suspected or confirmed COVID-19 patients between 7/13/2020 through 7/19/2020. Hospitals not listed in either table did not report any suspected or confirmed patients during the week.

Table 12. Hospitals reporting 1-9 COVID-19 patients.

Hospital	
Adventist Health Portland	
Asante Ashland Community Hospital	
Asante Rogue Regional Medical Center	
Asante Three Rivers Medical Center	
Bay Area Hospital	

Oregon's Weekly Surveillance Summary Novel Coronavirus (COVID-19)



#### Oregon Public Health Division

Columbia Memorial Hospital
Good Samaritan Regional Medical Center
Good Shepherd Health Care System
Grande Ronde Hospital
Kaiser Permanente Sunnyside Medical Center
Legacy Meridian Park Hospital
Legacy Silverton Medical Center
McKenzie-Willamette Medical Center
Mercy Medical Center
Mid-Columbia Medical Center
OHSU Doernbecher Children's Hospital
PeaceHealth Sacred Heart MC at Riverbend
Providence Hood River Memorial Hospital
Providence Medford Medical Center
Providence Milwaukie Hospital
Providence Newberg Medical Center
Providence Seaside Hospital
Providence Willamette Falls Medical Center
Randall Children's Hospital at Legacy Emanuel
Samaritan Albany General Hospital
Samaritan Lebanon Community Hospital
Samaritan North Lincoln Hospital
Samaritan Pacific Communities Hospital
Santiam Hospital
Sky Lakes Medical Center
St. Alphonsus Medical Center - Ontario

Oregon's Weekly Surveillance Summary Novel Coronavirus (COVID-19)



Oregon Public Health Division

Published August 19, 2020

#### Cases by ZIP Code

OHA is publishing data on cases at the ZIP code level (Table 13). To protect patient privacy, ZIP codes with small populations or small numbers of cases will be aggregated. Cases from ZIP codes with fewer than 1,000 people will be reported as one number. ZIP codes that have fewer than 10 cases will be reported as "1–9". ZIP codes with no cases will have a "0". ZIP code populations were retrieved from the 2010 US Census Bureau ZIP Code Tabulation Area.

Table 13. COVID-19 cases by ZIP code

ZIP code	Case count	Cases per 100,000
97002	36	640.2
97003	184	710.9
97004	19	433.0
97005	246	987.7
97006	279	442.6
97007	225	336.1
97008	147	507.4
97009	46	592.6
97013	189	833.0
97014	1-9	n/a
97015	113	578.9
97016	18	295.9
97017	1-9	n/a
97018	1-9	n/a
97019	34	1075.6
97021	0	n/a
97022	13	349.3
97023	30	305.1
97024	185	1806.3
97026	98	2568.8
97027	44	362.7
97030	372	1013.8
97031	172	936.1
97032	87	1725.2
97034	54	285.6
97035	74	309.5
97038	79	522.7

Data are provisional and subject to change.

Oregon's Weekly Surveillance Summary Novel Coronavirus (COVID-19)



Oregon Public Health Division

97040	1-9	n/a
97041	27	958.5
97042	15	513.2
97045	226	440.0
97048	24	358.7
97049	1-9	n/a
97051	32	200.5
97053	1-9	n/a
97054	1-9	n/a
97055	53	305.5
97056	24	208.8
97058	184	927.5
97060	192	904.6
97062	221	805.6
97063	1-9	n/a
97064	1-9	n/a
97067	1-9	n/a
97068	70	247.3
97070	116	553.5
97071	680	2360.9
97078	206	961.2
97080	427	1044.3
97086	149	572.9
97089	59	492.2
97101	17	448.1
97103	43	255.1
97106	1-9	n/a
97107	0	n/a
97110	1-9	n/a
97111	14	443.6
97112	0	n/a
97113	220	1554.2
97114	35	735.0
97115	21	507.4
97116	224	929.3
97119	10	226.2
97121	1-9	n/a

Oregon's Weekly Surveillance Summary Novel Coronavirus (COVID-19)



Oregon Public Health Division

97123	434	974.5
97124	274	566.7
97127	20	534.8
97128	259	716.6
97131	1-9	n/a
97132	125	442.0
97133	1-9	n/a
97136	1-9	n/a
97137	1-9	n/a
97138	17	169.6
97140	72	306.7
97141	23	175.0
97146	20	338.7
97148	12	352.3
97201	50	322.9
97202	120	309.6
97203	272	876.2
97204	1-9	n/a
97205	16	208.1
97206	240	504.2
97209	109	729.1
97210	31	284.7
97211	140	447.9
97212	67	277.7
97213	106	362.8
97214	124	520.7
97215	67	409.2
97216	116	743.9
97217	141	448.5
97218	142	975.2
97219	130	335.8
97220	200	701.9
97221	34	292.3
97222	170	486.0
97223	207	443.3
97224	131	420.9
97225	104	430.2

Oregon's Weekly Surveillance Summary Novel Coronavirus (COVID-19)



Oregon Public Health Division

97227	14	363.9
97229	171	293.7
97230	392	986.1
97231	18	420.6
97232	31	270.2
97233	611	1552.1
97236	612	1660.7
97239	56	395.8
97266	272	816.8
97267	130	421.5
97301	533	995.9
97302	171	460.5
97303	326	843.2
97304	221	776.7
97305	505	1257.0
97306	189	690.8
97317	195	800.7
97321	86	345.0
97322	116	340.8
97324	1-9	n/a
97325	34	514.1
97327	1-9	n/a
97330	101	243.5
97331	1-9	n/a
97333	36	168.4
97338	40	199.6
97341	1-9	n/a
97344	1-9	n/a
97347	1-9	n/a
97348	1-9	n/a
97351	59	572.4
97352	13	232.0
97355	84	293.6
97358	0	n/a
97360	1-9	n/a
97361	40	355.3
97362	32	737.7

Oregon's Weekly Surveillance Summary Novel Coronavirus (COVID-19)



Oregon Public Health Division

97365	314	2922.6
97366	1-9	n/a
97367	62	658.5
97368	1-9	n/a
97370	23	278.1
97374	10	189.9
97375	11	878.6
97376	1-9	n/a
97378	15	168.9
97380	12	490.0
97381	85	577.8
97383	44	459.0
97385	18	552.7
97386	16	117.9
97389	1-9	n/a
97391	16	299.4
97392	26	500.9
97394	1-9	n/a
97396	1-9	n/a
97401	97	239.4
97402	100	198.6
97403	22	189.3
97404	41	127.1
97405	52	116.5
97408	32	273.2
97411	1-9	n/a
97415	14	99.6
97417	1-9	n/a
97419	1-9	n/a
97420	32	116.5
97423	1-9	n/a
97424	17	96.6
97426	14	144.1
97431	1-9	n/a
97435	1-9	n/a
97437	1-9	n/a
97438	1-9	n/a

Oregon's Weekly Surveillance Summary Novel Coronavirus (COVID-19)



Oregon Public Health Division

97439	18	125.5
97442	0	n/a
97443	1-9	n/a
97444	1-9	n/a
97446	18	374.1
97448	10	81.7
97449	0	n/a
97452	1-9	n/a
97454	0	n/a
97455	1-9	n/a
97456	1-9	n/a
97457	1-9	n/a
97458	1-9	n/a
97459	43	305.1
97462	1-9	n/a
97463	1-9	n/a
97465	0	n/a
97467	1-9	n/a
97469	1-9	n/a
97470	33	165.1
97471	37	127.1
97477	66	179.0
97478	91	245.9
97479	41	431.4
97487	10	118.4
97488	1-9	n/a
97495	1-9	n/a
97496	1-9	n/a
97497	0	n/a
97498	1-9	n/a
97499	0	n/a
97501	191	453.5
97502	62	223.9
97503	85	807.4
97504	111	249.8
97520	22	89.9
97523	11	175.6

Oregon's Weekly Surveillance Summary Novel Coronavirus (COVID-19)



Oregon Public Health Division

97524	27	186.7
97525	12	260.8
97526	59	172.5
97527	49	145.3
97530	15	216.9
97532	1-9	n/a
97535	1-9	n/a
97537	1-9	n/a
97538	0	n/a
97539	1-9	n/a
97540	28	353.1
97541	1-9	n/a
97544	0	n/a
97601	83	369.6
97603	75	254.0
97623	1-9	n/a
97624	1-9	n/a
97630	29	569.1
97632	1-9	n/a
97633	11	808.2
97641	0	n/a
97701	196	332.2
97702	179	441.1
97703	84	253.1
97707	1-9	n/a
97708	1-9	n/a
97720	1-9	n/a
97734	17	610.2
97738	1-9	n/a
97739	17	154.3
97741	146	1225.7
97753	1-9	n/a
97754	50	269.2
97756	117	348.7
97759	22	349.5
97760	24	355.2
97761	233	5844.0

Oregon's Weekly Surveillance Summary Novel Coronavirus (COVID-19)



Oregon Public Health Division

97801	460	2137.4
97813	1-9	n/a
97814	50	403.8
97818	277	6660.3
97820	0	n/a
97824	10	602.0
97826	15	1382.5
97827	13	494.7
97828	1-9	n/a
97836	14	706.0
97838	1375	5424.9
97844	109	2863.9
97845	1-9	n/a
97846	1-9	n/a
97850	348	2052.5
97862	113	968.6
97865	1-9	n/a
97868	19	954.3
97869	1-9	n/a
97875	113	4329.5
97882	331	4265.5
97883	1-9	n/a
97885	1-9	n/a
97886	12	1052.6
97913	143	2587.3
97914	685	3566.8
97918	61	1344.5
Cases with unknown ZIP codes	132	n/a
ZIP codes with <1000		
population or no population		,
data	330	n/a