Oregon's Weekly Surveillance Summary Novel Coronavirus (COVID-19)

Published September 30, 2020

Oregon Public Health Division

Background

COVID-19 Weekly Report data will be finalized every Sunday at 11 p.m. PDT, and the report will be published on Wednesday. Please note that the data reported here are continually being updated. For daily up-to-date information, visit the OHA COVID-19 web page: <u>https://govstatus.egov.com/OR-OHA-COVID-19</u>.

As of 11 p.m. Sunday, September 27, there have been 32,994 cases of COVID-19 reported to the Oregon Health Authority. Of these, 1,604 (4.9%) are "presumptive" cases—i.e., people with COVID-19-like symptoms and close contact with a confirmed case, but who did not have a confirmatory laboratory test. Though not confirmed, presumptive cases are highly likely to have COVID-19, given their specific symptoms and known exposure. Presumptive cases are encouraged to seek testing to confirm that they do have COVID-19. Presumptive cases who test positive are recategorized as confirmed cases.

These data represent a snapshot of COVID-19 risk factors and clinical and demographic characteristics of cases, and they include data on cases with pending investigations. Not all cases have been interviewed at the time of this report. The data shown in this report come from Oregon's electronic disease surveillance system for reportable diseases.

During the week of September 20–September 26,^{*} 24,243 Oregonians were tested for COVID-19, and 6.3% of them had a positive result.[†] Not all positive tests represent new cases; some are from specimens collected from people who had already been counted as presumptive cases. The number includes tests done at all locations, including commercial non-hospital-based laboratories, hospital laboratories and Oregon State Public Health Laboratory.

Please note the original version of this document posted on September 30, 2020 had an additional school listed on the list of schools with COVID-19 cases. This school is not currently offering in-person instruction and should not have been reported. OHA apologizes and thanks readers who brought the errors to attention.

Weekly Report Summary

During Monday, September 21, through Sunday, September 27, OHA recorded 1,999 new cases of COVID-19 infection—up 32% from last week's tally of 1,511. The number of Oregonians newly tested rose 29%, to 24,243, while the percentage of tests that were positive was unchanged from last week's report at 6.2%. Eighteen Oregonians were reported to have died in association with COVID-19—the same number as last week. One hundred and forty-three Oregonians were hospitalized, up from 116 in the previous week. The 32,994 cases reported in Oregon to date computes to 779 cases per 100,000 Oregonians; of these, 547 Oregonians—1.7% of all cases reported to date—have died in association with COVID-19, giving a mortality rate of 12.9 deaths per 100,000 Oregonians. Recent data on mortality in Oregon, including deaths related to COVID-19, are available at https://public.tableau.com/profile/oha.center.for.health.statistics.

The age group with the highest incidence of reported infection continues to be 20–29-year-olds. Persons <30 years of age have accounted for 37% of reported cases but only 9% of hospitalizations and 0.64 of deaths, Reported COVID-19 case rates decrease in subsequent decades of life, but hospitalization and death rates increase with age; 264 (48%) of the 547 deaths have been among persons at least 80 years of age, and 377 (75%) in persons 70 and older. Additional data are available at

^{*} This date range aligns with CDC's "MMWR week."

[†] Does not include antibody (serology) tests. Percent positivity is now calculated using specimen collection date.

Oregon's Weekly Surveillance Summary Novel Coronavirus (COVID-19)



Oregon Public Health Division

Published September 30, 2020

https://public.tableau.com/profile/oregon.health.authority.covid.19#!/vizhome/OregonCOVID-19CaseDemographicsandDiseaseSeverityStatewide/DemographicData.

Clinical Characteristics, Risk Factors and Demographic Characteristics

Figure 1 shows the number of cases reported by week of onset and epidemiologic link. Figure 2 shows the number of sporadic cases reported by week of onset and race. Figure 3 shows the number of sporadic cases reported by week of onset and ethnicity. Figure 4 provides information on signs and symptoms from all COVID-19 cases. Of 32.994 cases, 25.198 (76.4%) reported having signs and symptoms of COVID-19. The most commonly reported symptoms are cough (n=16,825, 51.0%) and headache (n=15,976, 48.4%). Figure 3 provides information on the percentage of COVID-19 cases that report symptoms. Figure 4 provides information on risk factors from all COVID-19 cases. The most common risk factors are having contact with a known COVID-19 case prior to symptom onset (n=22,515 68.2%) and having underlying medical conditions (n=14,891, 45.1%). Note that a person may report more than one sign/symptom or risk factor.

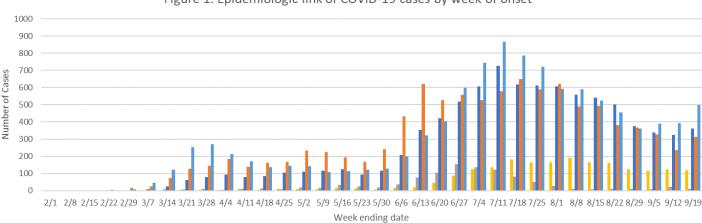
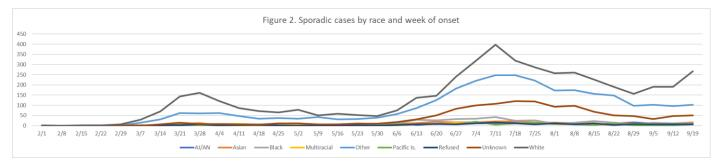


Figure 1. Epidemiologic link of COVID-19 cases by week of onset

Close Contact III Cluster Household Outbreak Sporadic

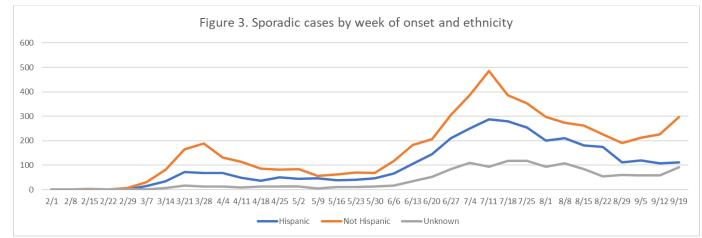
Where displayed by week in this report, case data are categorized by week of reported symptom onset, not by date of case report. This results in reduced numbers in the most recent week or more due to reporting lags.



Oregon's Weekly Surveillance Summary Novel Coronavirus (COVID-19)

Oregon Public Health Division

Published September 30, 2020



Epidemiologic link designations

Sporadic: Cases who do not have known exposure to another case or outbreak. Outbreak: Cases who have a shared, defined exposure with at least one other case. For example, a defined exposure could be an event, a workplace, a congregate facility, etc.

Cluster: Cases who had contact with another case, but the exposure is not well defined. For example, cases from two households who interacted many times prior to illness onset.

Household: Cases who were exposed to another case in their household.

Close contact: Cases who were exposed to another case, not in their household. This designation was added on 7/15.

Due to the lag between case reporting and case investigation, the proportion of cases categorized as sporadic is high in the most recent week or more; some of these cases will be recategorized after investigation is completed.

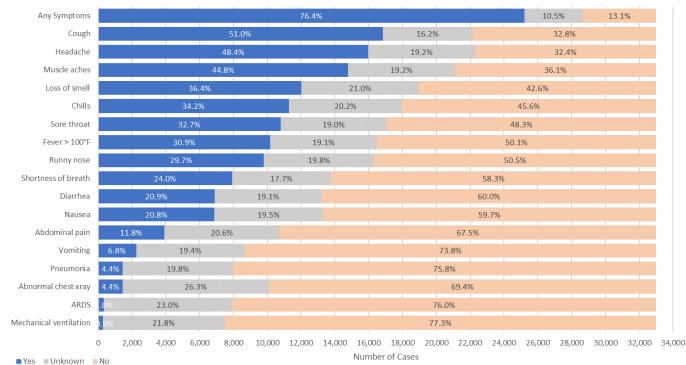
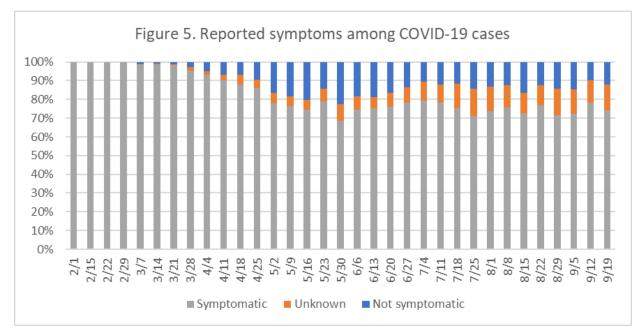


Figure 4. Reported signs and symptoms for all COVID-19 cases

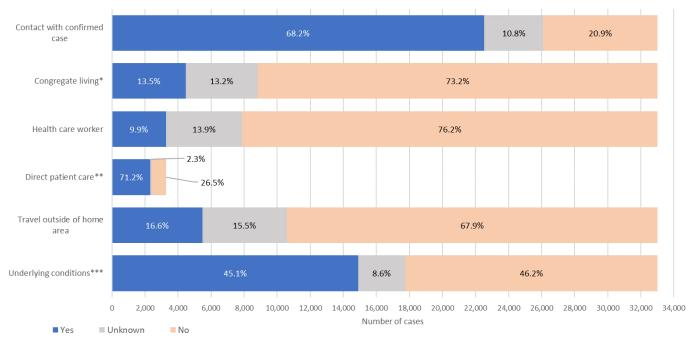
Oregon's Weekly Surveillance Summary Novel Coronavirus (COVID-19)

Oregon Public Health Division

Published September 30, 2020







*Congregate living situations include, but are not limited to, long-term care facilities, group homes, prisons, and shelters. Data include people with confirmed cases who live or work in congregate living situations.

Direct patient care is only asked if a case is a healthcare worker or volunteer. The denominator is the number of healthcare workers or volunteers. *Underlying medical conditions include cardiovascular disease, chronic liver disease, chronic lung disease, chronic renal disease, current or former smoker, diabetes mellitus, immunocompromised condition, neurologic and neurodevelopmental conditions, obesity, or other chronic diseases.

Oregon's Weekly Surveillance Summary Novel Coronavirus (COVID-19)

Oregon Public Health Division

Published September 30, 2020

The following tables show the demographic characteristics for all COVID-19 cases. Tables 1 and 2 show case counts and severity by demographic categories. Figures 7 and 8 show the case demographic distribution by week of onset. Tables 3 and 4 show race and ethnicity, respectively. Figures 9 and 10 show race and ethnicity by week of onset, respectively.

Table 1. Severity and rates of COVID-19 by sex

Sex	Cases	% of total cases	Cases per 100,000 ^a	Hospitalized	% Hospitalized	Deaths	Case fatality
Male	15,847	48.0%	736.8	1350	8.5%	313	2.0%
Female	17,044	51.7%	792.5	1186	7.0%	234	1.4%
Non-Binary	3	0%	n/a	0	0.0%	0	0%
Not available	100	0%	n/a	2	2.0%	0	0%
Total	32,994	100.0%	778.8	2,538	7.7%	547	1.7%

^a Population data were compiled from the 2019 Annual Oregon Population Report, which is produced by the Population Research Center, Portland State University

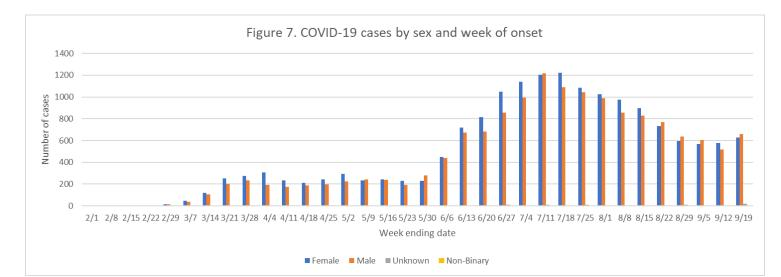


Table 2. Severity and rates of COVID-19 by age group

Age group	Cases	% of total cases	Cases per 100,000ª	Hospitalized	% Hospitalized	Deaths	Case fatality
0-9	1,549	4.7%	322.7	27	1.7%	0	0%
10-19	3,445	10.4%	693.5	32	0.9%	0	0%
20-29	7,149	21.7%	1287.5	170	2.4%	2	0%
30-39	5,831	17.7%	1007.3	204	3.5%	4	0%
40-49	5,366	16.3%	987.5	296	5.5%	13	0.2%
50-59	4,184	12.7%	782.0	412	9.8%	37	0.9%
60-69	2,638	8.0%	489.1	499	18.9%	83	3.1%

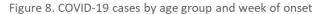
Oregon's Weekly Surveillance Summary Novel Coronavirus (COVID-19)

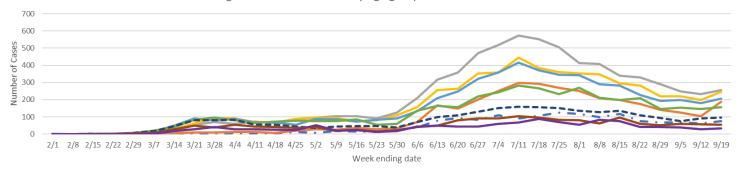
Oregon Public Health Division

Published September 30, 2020

-							
70-79	1,611	4.9%	473.7	498	30.9%	144	8.9%
80+	1,205	3.7%	718.8	399	33.1%	264	21.9%
Not available	16	0.0%	-	1	-	0	0.0%
Total	32,994	100.0%	778.8	2,538	7.7%	547	1.7%

^aPopulation data were compiled from the 2019 Annual Oregon Population Report, which is produced by the Population Research Center, Portland State University





- · 0-9 - 10-19 - 20-29 - 30-39 - 40-49 - 50-59 - - 60-69 - 70-79 - 80+

Table 3. Severity and rates of COVID-19 by race^a

Race	Cases	% of total cases	Cases per 100,000 ^b	Hospitalized	% Hospitalized	Deaths	Case fatality
White	13,807	41.8%	386.1	1398	10.1%	361	2.6%
Black	1,132	3.4%	1402.2	99	8.7%	12	1.1%
Asian	964	2.9%	532.3	93	9.6%	19	2.0%
American Indian/Alaska Native	826	2.5%	1694.8	82	9.9%	12	1.5%
Pacific Islander	595	1.8%	3581.7	83	13.9%	7	1.2%
Other	11,170	33.9%	n/a	597	5.3%	61	0.5%
>1 race	625	1.9%	311.0	32	5.1%	9	1.4%
Not available	3,875	11.7%	n/a	154	4.0%	66	1.7%
Total	32,994	100.0%	778.8	2,538	7.7%	547	1.7%

^aDuring the case investigation, people are asked to self-report their race, ethnicity, tribal affiliation, country of origin, or ancestry.

^bNational Center for Health Statistics (NCHS). Estimates of the resident population of the U.S. by year, county, age, bridged race, Hispanic origin, and sex (Vintage 2018). 2) Census Bureau Population Estimates: U.S. Census bureau, Population Division, Annual Estimates of the Resident Population by Age, Sex, Race, and Hispanic Origin for counties (Vintage 2018)

°10,872 (97.3%) of the 11,170 persons who identify as "Other" race also self-identify as Hispanic or Latino.

Oregon's Weekly Surveillance Summary Novel Coronavirus (COVID-19)

Oregon Public Health Division

Published September 30, 2020

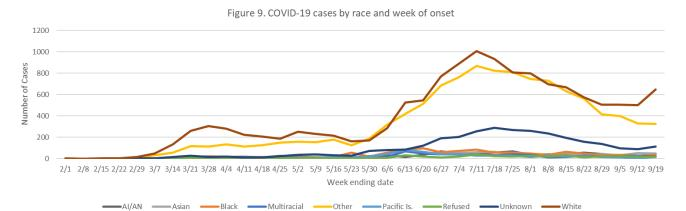


Table 4. Severity and rates of COVID-19 by ethnicity

Ethnicity	Case count	% of total cases	Cases per 100,000ª	Hospitalized	% Hospitalized	Deaths	Case fatality
Hispanic	12,788	38.8%	2351.7	696	5.4%	76	0.6%
Non-Hispanic	16,424	49.8%	444.8	1631	9.9%	378	2.3%
Not available	3,782	11.5%	n/a	211	5.6%	93	2.5%
Total	32,994	100.0%	778.8	2,538	7.7%	547	1.7%

^aNational Center for Health Statistics (NCHS). Estimates of the resident population of the US by year, county, age, bridged race, Hispanic origin, and sex (Vintage 2018). 2) Census Bureau Population Estimates: U.S. Census bureau, Population Division, Annual Estimates of the Resident Population by Age, Sex, Race, and Hispanic Origin for counties (Vintage 2018)

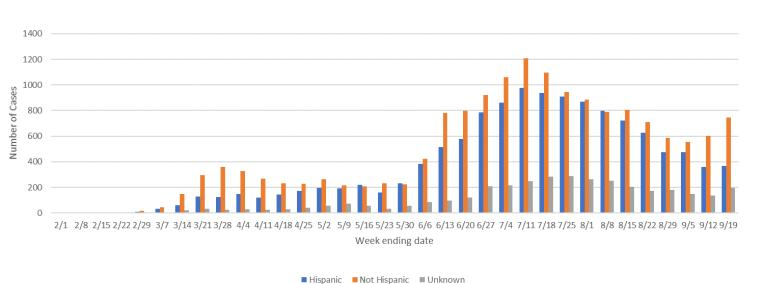


Figure 10. COVID-19 cases by ethnicity and week of onset

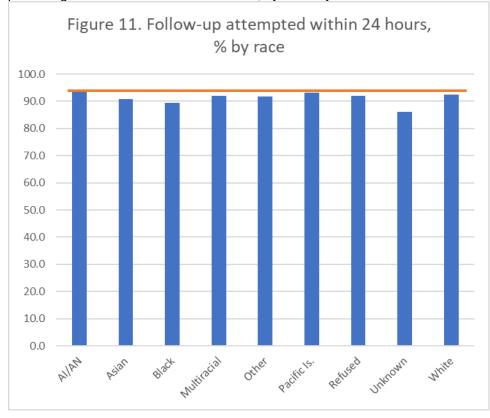
Oregon's Weekly Surveillance Summary Novel Coronavirus (COVID-19)

Published September 30, 2020

Follow-up

Oregon Public Health Division

Figure 11 shows the percentage of cases that were called within 24 hours of being reported to public health by race. Figure 12 shows the percentage of cases that were called within 24 hours of being reported to public health by ethnicity. Figure 13 shows the percentage of cases that were interviewed, by race. Figure 14 shows the percentage of cases that were interviewed, by race. Figure 14 shows the percentage of cases that were interviewed, by race.

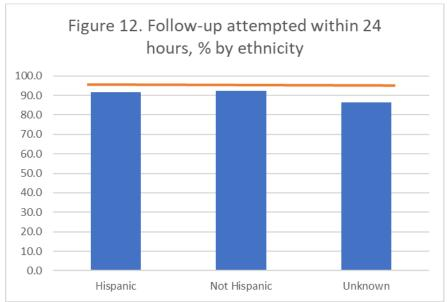


^a Race and ethnicity data are collected when cases are interviewed. Race and ethnicity data for cases that were not interviewed are abstracted from laboratory reports and medical records if it is available.

^b The orange line represents the state metric for timely follow up for all cases: 95%.

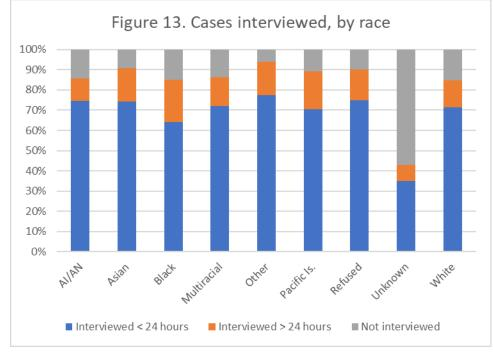
Oregon's Weekly Surveillance Summary Novel Coronavirus (COVID-19)

Oregon Public Health Division



^a Race and ethnicity data are collected when cases are interviewed. Race and ethnicity data for cases that were not interviewed are abstracted from laboratory reports and medical records if it is available.

^b The orange line represents the state metric for timely follow up for all cases: 95%.

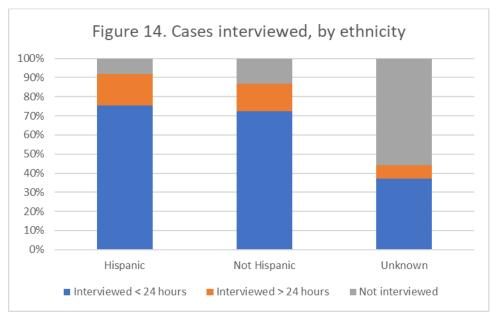


^a Race and ethnicity data are collected when cases are interviewed. Race and ethnicity data for cases that were not interviewed are abstracted from laboratory reports and medical records if it is available.

Published September 30, 2020

Oregon's Weekly Surveillance Summary Novel Coronavirus (COVID-19)

Oregon Public Health Division



^a Race and ethnicity data are collected when cases are interviewed. Race and ethnicity data for cases that were not interviewed are abstracted from laboratory reports and medical records if it is available.

Published September 30, 2020

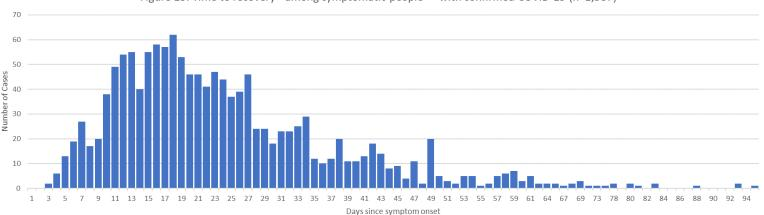
Oregon's Weekly Surveillance Summary Novel Coronavirus (COVID-19)

Published September 30, 2020

Recovery

Oregon Public Health Division

OHA staff periodically call people with reported COVID-19 who experienced fever, cough, shortness of breath or diarrhea and were initially interviewed before May 1, when OHA changed its definition of recovery, to inquire about resolution of symptoms. This group includes 1,884 people who were all diagnosed before mid-April and have not succumbed to their illness. Among these, 1,682 (88.8%) are considered to have recovered, and a recovery date is available for 1,387 people; their time to recovery is depicted in Figure 15. Of these 1,884 people, 16 (0.8%), have not yet recovered; and recovery status is not available for 186 (9.8%). People are assumed to have recovered three days after resolution of all symptoms. The median time to recovery among non-hospitalized symptomatic cases is 20 days (interquartile range: 15–29 days); among symptomatic cases who were hospitalized it is 26 days (interquartile range: 18–37 days).



^{*}Three days after reported resolution of diarrhea, cough, shortness of breath and fever. ^{*}Includes cases who were interviewed about their date of recovery before a change in recovery definition on May ^{**}This was last updated on 9/16; Data will be updated again as new information is available.

Figure 15. Time to recovery st among symptomatic people stst with confirmed COVID-19 (n=1,387)

Oregon's Weekly Surveillance Summary Novel Coronavirus (COVID-19)



Oregon Public Health Division

Published September 30, 2020

Weekly Care Facility, Senior Living Communities and Congregate Living Settings Report

OHA is publishing data on cases and deaths in care facilities, senior living communities, and congregate living settings that have three or more confirmed COVID-19 cases or one or more deaths (Table 5). Facilities with outbreaks that are considered resolved are moved to the closed outbreak list (Table 6). An outbreak is considered resolved if no new cases are identified for 28 days after the last case onset. Facilities will be removed from the closed outbreak list after 56 days. This list does not include correctional facilities.

In addition to the facilities listed, OHA is aware of 48 congregate settings of five or fewer beds that have three or more confirmed COVID-19 cases or one or more deaths. Because foster homes typically have relatively few residents, OHA follows the Oregon Department of Human Services practice in not naming these locations to protect patient privacy.

To date, there has been one death of a staff person who worked in a congregate care setting from COVID-19. To protect patient privacy, OHA does not report employee deaths by workplace or other potentially identifying information. Similar information will be released in the future in weekly reports only if OHA determines that such information, in addition to other information it releases, and information released by other agencies, like the Centers for Medicaid and Medicare Services, cannot be used to identify an individual.

Table 5. Active outbreaks in care facilities, senior living communities and congregate living settings with three or more confirmed COVID-19 cases or one or more COVID-19 related deaths (n=32)

Facility name	County	First reported	Total casesª	Total deaths ^a
Miramont Pointe Assisted Living	Clackamas	7/19/2020	14	1
Wellsprings Assisted Facility	Malheur	7/20/2020	6	1
Touchmark in the West Hills	Washington	7/22/2020	7	0
Tierra Rose Care Center	Marion	7/28/2020	18	0
Creekside Rehabilitation and Nursing	Multnomah	8/1/2020	49	6
Morning Star Assisted Living and Memory Care	Washington	8/4/2020	21	9
French Prairie Nursing and Rehab	Marion	8/5/2020	92	10
Meadowbrook Place	Baker	8/9/2020	27	2
Maryville	Washington	8/9/2020	51	3
Country Meadows	Marion	8/10/2020	9	0
Gracelen Terrace	Multnomah	8/10/2020	11	0
Marquis Hope Village	Clackamas	8/13/2020	4	0
Redwood Heights	Marion	8/22/2020	7	0
Robison Health and Rehab Center	Multnomah	8/25/2020	3	0
Evergreen Memory Care Facility	Lane	8/25/2020	39	10
Regency Redmond	Deschutes	8/28/2020	4	0
Nyssa Gardens	Malheur	8/28/2020	9	0
Avamere at Sandy	Clackamas	8/31/2020	9	0
Pioneer Place	Malheur	8/31/2020	39	1

Oregon's Weekly Surveillance Summary Novel Coronavirus (COVID-19)



Oregon Public Health Division

Published September 30, 2020

Umpqua Valley	Douglas	8/31/2020	3	0
Marquis Centennial	Multnomah	9/5/2020	54	0
Pacific Health and Rehab	Washington	9/5/2020	3	0
Melody Court Memory Care	Multnomah	9/5/2020	11	0
St. Anthony Village	Multnomah	9/7/2020	4	0
Springs at Willow Creek	Marion	9/9/2020	16	0
Heartwood Place	Marion	9/10/2020	20	0
Flagstone Senior Living	Wasco	9/13/2020	48	1
Battlecreek Memory Care	Marion	9/18/2020	3	0
Avamere at Three Fountains	Jackson	9/18/2020	4	0
Sapphire at Gateway	Multnomah	9/21/2020	20	0
Farmington Square	Lane	9/22/2020	8	0
The Oaks at Sherwood Park	Marion	9/22/2020	4	0
Springs at Veranda Park	Jackson	9/22/2020	5	0
Marquis Vermont Hills	Multnomah	9/25/2020	3	0
Total	-	-	625	44

^aCase and death counts include all cases and deaths associated with the outbreak (e.g., staff, residents, close contacts)

Table 6. Recently resolved outbreaks in care facilities, senior living communities and congregate living settings with three or more confirmed COVID-19 cases or one or more COVID-19 related death (n=54)

Facility name	County	First reported	Total cases ^a	Total deaths ^a
Brookdale River Valley - Tualatin	Clackamas	6/3/2020	12	0
Arcadia Senior Living	Multnomah	6/16/2020	11	1
Hidden Lakes Independent Living	Marion	6/18/2020	7	1
Laurelhurst Village Rehabilitation	Multnomah	6/18/2020	4	1
Farmington Square Salem Assisted Living	Marion	6/23/2020	34	8
Hawthorne Gardens	Multnomah	6/24/2020	26	4
Brookdale Assisted Living	Malheur	6/25/2020	37	5
Guardian Angel Homes	Umatilla	6/26/2020	18	1
Hillside Independent Living	Yamhill	6/30/2020	12	0
Gresham Post Acute Care & Rehab	Multnomah	7/6/2020	3	0
Capitol Manor	Polk	7/6/2020	9	0
Monterey Court	Clackamas	7/7/2020	22	5
Cedar Village	Marion	7/9/2020	3	0
Marquis Mt. Tabor	Multnomah	7/9/2020	7	0
Avamere Rehabilitation of Coos Bay	Coos	7/10/2020	5	0
Mt Bachelor Memory Care	Deschutes	7/11/2020	68	8

Oregon's Weekly Surveillance Summary Novel Coronavirus (COVID-19)



Oregon Public Health Division

Published September 30, 2020

West Hills Health and Rehabilitation	Multnomah	7/13/2020	3	0
Hood River Care Center	Hood River	7/13/2020	4	0
Regency Hermiston	Umatilla	7/13/2020	97	14
Mountain Park Memory Care	Clackamas	7/14/2020	34	4
Dorian Place Assisted Living	Malheur	7/15/2020	23	3
Sun Terrace	Umatilla	7/15/2020	10	2
Bend Transitional Care	Deschutes	7/19/2020	3	0
Forest Grove Rehabilitation and Care Center	Washington	7/19/2020	4	0
Tabor Crest	Multnomah	7/20/2020	24	3
Terwilliger Plaza	Multnomah	7/21/2020	12	0
Friendship Health Center	Multnomah	7/21/2020	4	0
Regency Park	Washington	7/23/2020	22	1
St. Andrews Memory Care	Multnomah	7/23/2020	22	0
Farmington Square Beaverton	Washington	7/23/2020	14	1
Harold Schnitzer Center for Living	Multnomah	7/24/2020	4	0
The Springs at Tanasbourne	Washington	7/26/2020	6	1
Marquis Forest Grove Assisted Living	Washington	7/28/2020	8	0
Emerson House	Multnomah	7/29/2020	46	5
Laurel Parc Bethany Village	Washington	7/29/2020	6	0
Avamere Rehabilitation of Oregon City	Clackamas	7/30/2020	3	0
The Taft House	Multnomah	7/30/2020	7	0
Hillside Place	Lincoln	7/30/2020	28	4
Parkland Village	Yamhill	7/30/2020	4	1
Waterford Grand	Lane	7/30/2020	3	0
Pear Valley Senior Living	Jackson	7/30/2020	4	0
Rock of Ages	Yamhill	7/30/2020	38	2
Dallas Retirement Village	Polk	7/31/2020	6	2
O'hara's Manor	Multnomah	7/31/2020	30	2
Murray Highland Memory Care	Washington	8/1/2020	35	5
Avamere Crestview of Portland	Multnomah	8/1/2020	29	2
Prestige Senior Living Orchard Heights	Polk	8/3/2020	3	0
Silver Creek Senior Living	Marion	8/5/2020	4	0
Life Care Rehabilitation	Yamhill	8/7/2020	21	1
Regency Village Prineville	Crook	8/8/2020	7	0
Lancaster Village	Marion	8/13/2020	7	1

Oregon's Weekly Surveillance Summary Novel Coronavirus (COVID-19)



Oregon Public Health Division

Published September 30, 2020

Ashley Manor Hermiston	Umatilla	8/13/2020	13	0
Marquis Mill Park Post Acute Rehab	Multnomah	8/14/2020	3	0
Mary's Woods	Clackamas	8/15/2020	5	0
Providence Benedictine Mt. Angel	Marion	8/17/2020	7	0
Springs Clackamas Woods	Clackamas	8/20/2020	3	0
Prestige Care Milwaukie	Clackamas	8/31/2020	3	0
Riverside Manor	Malheur	8/21/2020	3	1
Windsor Health and Rehab	Marion	8/24/2020	6	0
Prestige Care Milwaukie	Clackamas	8/31/2020	3	0
Total	-	-	890	89

^aCase and death counts include all cases and deaths associated with the outbreak (e.g., staff, residents, close contacts)

Weekly Workplace Outbreak Report

OHA is publishing data on cases in workplace outbreaks. Given a cluster of cases in space and time, within plausible incubation periods for the pathogen, OHA epidemiologists will consider cases to be related—i.e., part of a workplace outbreak—unless a more likely alternative source for acquisition is identified. Any suspected workplace outbreak is required to be reported to the local public health authority (see OAR 333-018-015). Local health department and tribal partners investigate to identify workplace outbreaks. This list of outbreaks will be updated as investigations continue, and we learn about epidemiologic links between cases. This list may not reflect all the workplace outbreaks in Oregon.

To protect privacy, OHA is only reporting workplace outbreaks with five or more cases and only for workplaces with at least 30 workers. If more than 50% of the workers are COVID-19 cases, specific case numbers will not be reported. Case counts include all persons linked to the outbreak, which may include household members and other close contacts. The list below includes active workplace outbreaks (Table 7), meaning that there has been a case within the past 28 days. Outbreaks that are resolved are moved to a separate table of resolved outbreaks (Table 8). Outbreaks are removed from the closed outbreak list after 56 days.

The presence of correctional facilities and food packing and agricultural worksites on this list highlights the challenges of controlling COVID-19 in settings where people must work or live in proximity. People of color are overrepresented in agricultural and correctional settings, contributing to the higher rates of COVID-19 observed in these groups. OHA publishes these data in response to public request, but with some concern that workers or staff members at these workplaces might be subject to discrimination.

State and local public health officials work intensively with staff at workplaces where outbreaks are identified to isolate sick workers, test and quarantine those who have been exposed and implement workplace changes to reduce risk of transmission. Unless otherwise noted, public health officials have determined that these workplaces, their workers and their products do not pose significant risk to the public. Workers of a business with a workplace outbreak should never be subjected to discrimination or excluded from patronizing other businesses. In fact, discriminating against workers or avoiding products might jeopardize the economic viability of essential local businesses.

Employers can support their workers with policies that ensure that ill workers are not in the workplace and are not penalized for taking sick leave. Employers should ensure that workers are aware of and understand these policies.

Oregon's Weekly Surveillance Summary Novel Coronavirus (COVID-19)



Oregon Public Health Division

Published September 30, 2020

Nine COVID-19 deaths have been associated with the workplace outbreaks below. To protect patient privacy, OHA does not report employee deaths by workplace.

Table 7. Active workplace outbreaks with five or more confirmed COVID-19 cases (n=61)

Eastern Oregon Correctional InstitutionLamb WestonTwo Rivers Correctional InstitutionPacific Seafood	777 Stanton Blvd, Ontario, OR 97914 2500 Westgate, Pendleton, OR 97801 78153 Westland Road, Hermiston, OR 97838 82911 Beach Access Rd, Umatilla, OR 97882	Malheur Umatilla Umatilla	6/24/2020 7/8/2020 6/16/2020	9/25/2020 9/22/2020	436 334
Eastern Oregon Correctional InstitutionLamb WestonTwo Rivers Correctional InstitutionPacific Seafood	2500 Westgate, Pendleton, OR 97801 78153 Westland Road, Hermiston, OR 97838 82911 Beach Access Rd, Umatilla, OR 97882	Umatilla	7/8/2020	9/22/2020	
InstitutionLamb WestonTwo Rivers CorrectionalInstitutionPacific Seafood	78153 Westland Road, Hermiston, OR 97838 82911 Beach Access Rd, Umatilla, OR 97882				334
Lamb Weston Two Rivers Correctional Institution Pacific Seafood	78153 Westland Road, Hermiston, OR 97838 82911 Beach Access Rd, Umatilla, OR 97882				334
Two Rivers Correctional Institution Pacific Seafood	97838 82911 Beach Access Rd, Umatilla, OR 97882	Umatilla	6/16/2020	0/04/0000	
Institution Pacific Seafood	97882			9/21/2020	186
		Umatilla	6/24/2020	9/13/2020	110
	450 NE Skipanon Dr, Warrenton, OR 97146	Clatsop	9/15/2020	9/25/2020	86
	750 Columbia Ave NE, Boardman, OR 97818	Morrow	7/13/2020	9/21/2020	67
	2650 US-395, Hermiston, OR 97838	Umatilla	6/30/2020	9/12/2020	65
Amazon Troutdale	1250 NW Swigert Rd, Troutdale, OR 97060	Multnomah	5/21/2020	9/10/2020	63
Walmart	1350 N 1st St, Hermiston, OR 97838	Umatilla	7/9/2020	9/23/2020	58
	9500 SE 327th Ave, Boring, OR 97009	Clackamas	7/28/2020	9/2/2020	49
	890 Oak Street SE, Salem, OR 97301	Marion	5/27/2020	9/7/2020	48
	730 Columbia Ave NE, Boardman OR				
Center	97818	Morrow	7/1/2020	9/15/2020	44
Good Shepherd Hospital	610 NW 11th St, Hermiston, OR 97838	Umatilla	7/16/2020	9/20/2020	42
	20789 SW 115th Ave, Tualatin, OR				
0	97062	Washington	8/21/2020	9/13/2020	41
	101 E Depot St, Weston, OR 97886	Umatilla	7/24/2020	9/21/2020	39
	4775 Depot Ct SE, Salem, OR 97317	Marion	5/21/2020	9/13/2020	37
	441 W Antelope Rd, White City, OR 97503	Jackson	7/28/2020	9/13/2020	36
	75906 Threemile Rd, Boardman, OR				
	97818	Morrow	6/30/2020	9/6/2020	26
McDonald's	245 Barnett Rd, Medford, OR 97504	Jackson	9/6/2020	9/16/2020	21
Oregon State Hospital	2600 Center St NE, Salem, OR 97301	Marion	7/13/2020	9/21/2020	20
Beaverton Toyota	4300 SW Murray Blvd, Beaverton, OR 97005	Washington	8/27/2020	9/13/2020	18
	29995 S Elisha Rd, Canby, OR 97013	Clackamas	8/18/2020	9/13/2020	18
-	2900 Pringle Rd SE Ste #150, Salem,				
	OR 97302	Marion	7/24/2020	9/6/2020	15
:	300 W Harper Rd, Hermiston, OR				
	97838	Umatilla	7/24/2020	9/7/2020	14
	25 E McAndrews Rd, Medford, OR		- /		
Timber Products Company Data are provisional and subject	97501	Jackson	8/19/2020 Page	9/14/2020	13

Oregon's Weekly Surveillance Summary Novel Coronavirus (COVID-19)



Oregon Public Health Division

Published September 30, 2020

Westside Drywall	2755 Pacific Hwy, Hubbard, OR 97032	Marion	8/21/2020	9/13/2020	13
Cascade Acoustics	19335 SW Teton Ave, Tualatin, OR 97062	Washington	9/16/2020	9/17/2020	13
MHA Resource Company	5120 NE 42nd Ave, Portland, OR 97218	Multnomah	9/12/2020	9/7/2020	13
Pacific Coast Fruit	201 NE 2nd Ave Ste 100, Portland, OR 97232	Multnomah	6/22/2020	9/7/2020	12
BrucePac	380 S Pacific Hwy, Woodburn, OR 97071	Marion	6/4/2020	9/12/2020	12
Boardman Foods Inc.	71320 Columbia Blvd, Boardman, OR 97818	Morrow	7/12/2020	9/23/2020	12
Beef Northwest Feeders	66407 Taggares Ln, Boardman, OR 97818	Morrow	8/10/2020	9/22/2020	11
New Season Foods, Inc	2329 Yew St, Forest Grove, OR 97116	Washington	9/23/2020	9/23/2020	11
Willamette Valley Pie Company	1651 Eska Way, Silverton, OR 97381	Marion	8/9/2020	9/13/2020	10
Ascentron	994 Antelope Rd, White City, OR 97503	Jackson	8/24/2020	9/15/2020	9
SDLA Courier Service	15000 N Lombard St, Portland, OR 97203	Multnomah	8/4/2020	9/8/2020	9
Don Pancho Authentic Mexican Food Work	3060 Industrial Way NE, Salem, OR 97301	Marion	7/19/2020	9/7/2020	9
Amalgamated Sugar	105 E Main Street, Nyssa, OR 97913	Malheur	8/21/2020	9/14/2020	9
Precision Cast Parts	5001 SE Johnson Creek Blvd, Portland, OR 97222	Clackamas	7/19/2020	9/5/2020	9
Ranch and Home	2500 S Hwy 395, Hermiston, OR 97838	Umatilla	9/3/2020	9/10/2020	8
Bailey Nurseries	14301 SE Wallace Rd, Dayton, OR 97114	Yamhill	9/9/2020	9/9/2020	8
Nissan of Salem	2755 Mission St SE, Salem, OR 97302	Marion	9/14/2020	9/15/2020	8
Lowes Distribution Center	1001 Reeves Pkwy, Lebanon, OR 97355	Linn	9/17/2020	9/19/2020	8
Marion Ag Service, Inc	7746 St Paul Hwy, St Paul, OR 97137	Marion	8/26/2020	9/4/2020	7
Panda Express Keizer	2675 Jorie Lane NE, Keizer, OR 97303	Marion	9/11/2020	9/21/2020	7
SYGMA Network	13019 SE Jennifer St #404, Clackamas, OR 97015	Clackamas	9/24/2020	9/27/2020	7
Dennis Uniform	135 SE Hawthorne Blvd, Portland, OR 97214	Multnomah	8/11/2020	9/20/2020	6
Freres Lumber	141 14th St, Lyons, OR 97358	Linn	8/16/2020	9/14/2020	6
Roseburg VA Health Care System	913 NW Garden Valley Blvd, Roseburg, OR 97471	Douglas	9/18/2020	9/25/2020	6
Ardent Mills	21151 SW 115th Ave, Tualatin, OR 97062	Washington	9/20/2020	9/15/2020	6
Jet Industries	1935 Silverton Rd NE, Salem, OR 97301	Marion	9/12/2020	9/18/2020	6
Essex General Construction	1604 NE Glisan St, Portland, OR 97232	Multnomah	9/24/2020	9/23/2020	6
Summit Bank	96 E Broadway, Eugene, OR 97401	Lane	9/6/2020	9/6/2020	6

Oregon's Weekly Surveillance Summary Novel Coronavirus (COVID-19)



Oregon Public Health Division

Published September 30, 2020

1030 OR-99, Eugene, OR 97402				
1030 OK-99, Eugene, OK 97402	Lane	9/21/2020	9/18/2020	5
6 Marine Dr NE, Boardman, OR 97818	Morrow	8/10/2020	9/22/2020	5
653 S Springbrook Rd, Newberg, OR,				
97132	Yamhill	9/8/2020	9/16/2020	5
1010 North Main St, Mount Angel, OR				
97362	Marion	9/23/2020	9/21/2020	5
333 S Woodland Ave, Woodburn, OR				
97071	Marion	9/20/2020	9/23/2020	5
24499 SW Grahams Ferry Rd,				
Wilsonville, OR 97070	Washington	9/15/2020	9/15/2020	5
2700 NW Stewart Pkwy, Roseburg,				
OR 97471	Douglas	9/25/2020	9/23/2020	5
	653 S Springbrook Rd, Newberg, OR, 97132 1010 North Main St, Mount Angel, OR 97362 333 S Woodland Ave, Woodburn, OR 97071 24499 SW Grahams Ferry Rd, Wilsonville, OR 97070 2700 NW Stewart Pkwy, Roseburg,	653 S Springbrook Rd, Newberg, OR, 97132Yamhill1010 North Main St, Mount Angel, OR 97362Marion333 S Woodland Ave, Woodburn, OR 97071Marion24499 SW Grahams Ferry Rd, Wilsonville, OR 97070Washington2700 NW Stewart Pkwy, Roseburg, OR 97471Douglas	653 S Springbrook Rd, Newberg, OR, 97132 Yamhill 9/8/2020 1010 North Main St, Mount Angel, OR 97362 Marion 9/23/2020 333 S Woodland Ave, Woodburn, OR 97071 Marion 9/20/2020 24499 SW Grahams Ferry Rd, Wilsonville, OR 97070 Washington 9/15/2020 2700 NW Stewart Pkwy, Roseburg, OR 97471 Douglas 9/25/2020	653 S Springbrook Rd, Newberg, OR, 97132 Yamhill 9/8/2020 9/16/2020 1010 North Main St, Mount Angel, OR 97362 Marion 9/23/2020 9/21/2020 333 S Woodland Ave, Woodburn, OR 97071 Marion 9/20/2020 9/23/2020 24499 SW Grahams Ferry Rd, Wilsonville, OR 97070 Washington 9/15/2020 9/15/2020 2700 NW Stewart Pkwy, Roseburg, OR 97471 Douglas 9/25/2020 9/23/2020

County e in multiple co

Table 8. Recently resolved workplace outbreaks with five or more confirmed COVID-19 cases (n=59)

Vorkplace Address		County ^a	Investigation start date	Most recent onset	Total cases
	78035 Highway 207, Hermiston, OR		0/00/0000	0.100.10000	70
Shearer's Foods	97838	Umatilla	6/26/2020	8/29/2020	72
Atkinson Staffing	80796 N Highway 395, Hermiston, OR 97838	Umatilla	6/18/2020	8/21/2020	57
Columbia River Processing (TCCA)	79588 Rippe Rd, Boardman, OR 97013	Morrow	6/16/2020	8/31/2020	40
Hill Meat Company	1503 NW 50th Street, Pendleton, OR 97801	Umatilla	6/26/2020	8/13/2020	34
McDonalds	1320 N 1St, Hermiston, OR 97838	Umatilla	7/21/2020	8/25/2020	33
Pan American Berry Growers	6826 55th Ave NE, Salem, 97305	Marion	7/30/2020	8/11/2020	31
Teeny Foods	3434 NE 170th way, Gresham OR 97230	Multnomah	6/8/2020	8/15/2020	30
Lamb Weston West	600 Columbia Ave NW, Boardman, OR 97818	Morrow	7/28/2020	8/31/2020	28
Columbia Basin Onion	78727 Westland Rd, Hermiston, OR, 97838	Umatilla	8/1/2020	8/24/2020	26
Independent Transport LLC	207 NW 1st St, Boardman, OR 97818	Morrow	7/28/2020	8/31/2020	26
Classic Manufacturing	9325 SW Barber St, Wilsonville, OR 97206	Clackamas	7/28/2020	8/31/2020	25
Port of Morrow Warehousing	73336 Lewis and Clark Dr, Boardman, OR 97818	Morrow	8/1/2020	8/26/2020	22
Si Casa Express	502 Union Ave, Grants Pass, OR 97527	Josephine	8/10/2020	8/17/2020	21
MJ's Labor Services	81822 North S Hwy 395, Hermiston, OR 97838	Umatilla	7/11/2020	8/24/2020	20
The Kraft Heinz Company	175 NE 6th Ave, Ontario, OR 97914	Malheur	6/15/2020	8/27/2020	20
Imperfect Foods	16800 SE Evelyn St Ste 104, Clackamas, OR 97015	Clackamas	6/30/2020	8/19/2020	18

Oregon's Weekly Surveillance Summary Novel Coronavirus (COVID-19)

Oregon Public Health Division



Oregon

8			•		
River Point Farms	34075 E. Walls Road, Hermiston, OR 97838	Umatilla	7/16/2020	8/13/2020	17
	10600 NW Westside Rd, Carlton, OR	Uniatilia	1/10/2020	0/13/2020	17
Carlton Farms	97111	Yamhill	7/19/2020	8/22/2020	17
Oregon Potato Company	650 Columbia Ave NE, Boardman, OR	Morrow	6/26/2020	8/24/2020	
	97818				17
Mission Linens	1331 NE 1st St, Bend, OR 97701	Deschutes	8/3/2020	8/9/2020	15
	3122 SE Stahlbush Island Farms,				
Stahlbush farms	Corvallis, OR 97333	Linn	7/30/2020	8/10/2020	15
	16797 SE 130th Ave, Clackamas, OR		- /	- /	
Pacific Seafood	97015	Clackamas	7/29/2020	8/30/2020	14
Santos Labor Force	945 N Pacific Hwy, Woodburn, OR 97071	Marion	7/20/2020	8/7/2020	11
BasX Solutions	3500 SW 21st PI, Redmond, OR	Deschutes	8/15/2020	8/20/2020	11
Bask boldions	97756	Deschates	0/10/2020	0/20/2020	
	2700 NW Stewart Pkwy, Roseburg,				
Mercy Medical Center	OR 97471	Douglas	8/3/2020	8/5/2020	10
Bright Wood Quality Millwork	335 NW Hess St, Madras, OR 97741	Jefferson	7/13/2020	8/8/2020	10
Walmart	1775 E Idaho Ave, Ontario, OR 97914	Malheur	7/1/2020	8/8/2020	10
Interfor	15555 S Hwy 211, Molalla, OR 97038	Clackamas	7/10/2020	8/21/2020	10
	7145 NE Progress Ct, Hillsboro, OR				
Roger Langeliers Construction Co	97124	Washington	8/4/2020	8/6/2020	9
MacLaren Youth Correctional	2630 N Pacific Hwy, Woodburn, OR		0/00/0000	0/0/0000	
Facility	97071	Marion	6/26/2020	8/6/2020	9
Norpac	4755 Brooklake Rd NE, Salem, OR 97302	Marion	8/8/2020	8/14/2020	9
Noipac	2770 NW Yeon Ave, Portland, OR	IVIATION	0/0/2020	0/14/2020	3
ESCO Group LLC	97210	Multnomah	8/16/2020	8/17/2020	9
	4009 SW Hwy 101, Lincoln City, OR				
Inn at Spanish Head	97367	Lincoln	8/20/2020	8/20/2020	9
Keystone RV Company	3000 Westgate, Pendleton, OR 97801	Umatilla	8/5/2020	8/25/2020	9
J & J Snack Foods	103 E Depot St, Weston, OR 97886	Umatilla	7/30/2020	9/1/2020	9
	22815 NE Sandy Blvd, Fairview, OR				
Townsend Farms	97024	Multnomah	7/10/2020	8/11/2020	8
Columbia River Dairy	66653 Taggares Ln, Boardman, OR	Morrow	7/31/2020	8/13/2020	7
Desifie Francistere Industries	97818	We abie star	0/07/0000	0/47/2020	7
Pacific Furniture Industries	21249 SW 115th Ave, Tualatin, OR 97062	Washington	8/27/2020	8/17/2020	7
Pacific Ag	2995 S First St, Hermiston, OR 97838	Umatilla	7/29/2020	8/25/2020	7
Ezequiel Labor Contracting	320 N Pacific Hwy #130, Woodburn,	Marion	7/3/2020	8/28/2020	7
	OR 97071	Marion	.,0,2020	0,20,2020	
Willamette Valley Fruit Company	2994 82nd Ave NE, Salem, OR 97305	Marion	8/4/2020	8/31/2020	7
	16345 SE Evelyn St, Clackamas, OR				-
General Sheet Metal Works	97015	Clackamas	8/30/2020	9/1/2020	7
	13320 NE Jarrett St, Portland, OR				
Oregon Spice Company	97230	Multnomah	7/31/2020	8/29/2020	6
Performance Insulation + Energy	13939 SW Tualatin-Sherwood Rd,		0/5/0000	0/0/0000	_
Services Inc	Sherwood, OR 97140	Washington	8/5/2020	8/6/2020	6

Data are provisional and subject to change.

Page 19 of 31

Oregon's Weekly Surveillance Summary Novel Coronavirus (COVID-19)

Oregon Public Health Division



	11 NW 4th Ave, Milton-Freewater, OR				
Garrett Packing Company	97862	Umatilla	8/12/2020	8/10/2020	6
Rosauers Supermarkets	1867 12th St, Hood River, OR 97031	Hood River	8/13/2020	8/13/2020	6
Surf Tides Resort	2945 NW Jetty Ave, Lincoln City, OR 97367	Lincoln	8/8/2020	8/14/2020	6
Domino's Pizza	10586 SE 32nd Ave, Milwaukie, OR 97222	Clackamas	8/13/2020	8/17/2020	6
West Coast Metals	17401 NE Halsey St, Ste B, Portland, OR 97230	Multnomah	8/29/2020	8/30/2020	6
Kaiser Permanente Lancaster	2400 Lancaster Dr NE, Salem, OR 97305	Marion	7/19/2020	8/28/2020	6
Pacific Seafood	63501 Boat Basin Rd, Charleston, OR 97420	Coos	8/26/2020	8/31/2020	6
Lead Point Business Services	16810 SE 120th Ave, Clackamas, OR 97015	Clackamas	7/31/2020	8/18/2020	5
Goschie Farms	7365 Meridian Rd NE, Silverton, OR 97381	Marion	8/26/2020	8/23/2020	5
Chipotle Mexican Grill	2048 NE Stucki Rd, Hillsboro, OR 97124	Washington	8/30/2020	8/24/2020	5
WinCo Foods	7330 NE Butler St, Hillsboro, OR 97124	Washington	9/1/2020	8/29/2020	5

Weekly Child Care Outbreak Report

OHA is publishing data on cases in child care settings. Given a cluster of cases in space and time, within plausible incubation periods for the pathogen, OHA epidemiologists will consider cases to be related—i.e., part of a child care outbreak—unless a more likely alternative source for acquisition is identified. Any suspected child care outbreak is required to be reported to the local public health authority (see OAR 333-018-015). Local health department and tribal partners investigate to identify outbreaks in these settings. This list of outbreaks will be updated as investigations continue, and as we learn about epidemiologic links between cases. This list may not reflect all of the outbreaks in child care settings in Oregon.

As of September 23, 2020, OHA will report child care outbreaks with 2 or more cases in child care settings with the capacity for more than 16 students. Previously, OHA reported child care outbreaks with five or more cases and in settings with at least 30 students. Case counts include all persons linked to the outbreak, which may include household members or other close contacts. The list below includes active child care outbreaks (Table 9), meaning that there has been a case within the past 28 days. Outbreaks that are resolved will be moved to a separate table (Table 10) of resolved outbreaks. Outbreaks will be removed from the list of resolved outbreaks after 56 days.

Address	County	Investigation start date	Most recent onset	Total cases
4400 SW 11th St, Gresham, 97060	Multnomah	9/21/2020	9/26/2020	4
4646 Barger Dr, Eugene, 97030	Lane	09/21/2020	09/18/2020	5
	4400 SW 11th St, Gresham, 97060	4400 SW 11th St, Gresham, 97060 Multnomah	AddressCountystart date4400 SW 11th St, Gresham, 97060Multnomah9/21/2020	AddressCountystart dateonset4400 SW 11th St, Gresham, 97060Multnomah9/21/20209/26/2020

Oregon's Weekly Surveillance Summary Novel Coronavirus (COVID-19)

Oregon Public Health Division

Published September 30, 2020

Oregon Child	308 E 2nd St, Nyssa, 97913	Malheur	09/16/2020	09/16/2020	
Development Center-					
Malheur					5
Little Village Learning	445 High St SE #140, Salem,	Marion	09/07/2020	09/13/2020	
Center	97761				20
Blue Skies and	15760 SW Davis Rd, Beaverton,	Washington	09/08/2020	09/09/2020	
Butterflies Daycare	97351				3
Oregon Child	482 SE 3rd St, Ontario, 97914	Malheur	09/05/2020	09/23/2020	
Development Center-					
Ontario					3

Table 10. Recently resolved child care facilities reporting recently resolved COVID-19 outbreaks (n=2).

			Investigation	Most recent	Total
Facility	Address	County	start date	onset	cases
	865 NW Reiman Ave, Corvallis,				
Mari's Place Childcare	97266	Benton	09/04/2020	08/26/2020	3
Faces of America	1687 Summer Street, Salem,				
Daycare	97756	Marion	08/24/2020	08/26/2020	5

Weekly COVID-19 and Kindergarten-12th Grade School Report

OHA is publishing data on COVID-19 cases associated with schools that offer in-person instruction. This is to inform the public of potential COVID-19 exposure and to provide transparency surrounding COVID-19 in schools. School is defined as any place of learning for students from kindergarten through twelfth grade, or a subset, with at least 30 students enrolled. This includes, but is not limited to, public schools, private schools, parochial and charter schools. Staff is defined as any person who works full time or part-time at the school, regardless of their position. A volunteer is defined as any person who volunteers onsite.

Table 11 below includes all schools that have 1 or more cases of COVID-19 in students or staff/volunteers where the most recent onset occurred within the past 28 days. Schools that have 1 or more cases of COVID-19 in students or staff/volunteers where the most recent onset occurred more than 28 days ago will be moved to a separate table. Archived schools with COVID-19 cases, defined as a school with no new cases for 56 days after the last case's onset, will be removed from the COVID-19 Weekly Report.

School Name	Address	County	Students	Staff/ volunteer	Most recent onset
St. Mary's Academy	1112 Cherry Heights Rd, The Dalles, OR 97058	Wasco	1	3	09/04/2020
Irrigon Junior Senior High School	315 E Wyoming St, Irrigon, OR 97844	Morrow	0	2	09/14/2020
Kalmiopsis Elementary School	650 Easy St, Brookings, OR 97415	Curry	1	0	09/18/2020
Kingsview Christian School	1850 Clark St, North Bend, OR 97459	Coos	2	0	09/17/2020
Sutherlin East Elementary School	323 E 3 rd Ave, Sutherlin, OR 97479	Douglas	1	0	09/24/2020

Table 11. Schools with recent COVID-19 Cases (n=5)

Oregon's Weekly Surveillance Summary Novel Coronavirus (COVID-19)

Oregon Public Health Division

Published September 30, 2020

Weekly COVID-19 Hospitalizations

OHA is publishing data on the number of COVID-19 hospitalizations by hospital in the prior week; data are from HOSCAP. Table 11 lists all hospitals which, at some time during the week reported, had 10 or more suspected/confirmed COVID-19 patients. The left column shows the highest number of suspected and confirmed COVID-19 hospitalized patients for each hospital between 9/14/2020 and 9/20/2020. The right column shows the highest number of confirmed COVID-19 patients hospitalized during the same time period.

Table 12. Hospitals reporting 10 or more COVID-19 patients.

Hospital	Maximum Patients (Suspected and confirmed)	Maximum Patients (Confirmed only)
Salem Health Hospital	29	19
Providence Portland Medical Center	18	16
Providence St. Vincent Medical Center	13	10
OHSU Hospital	13	<10
Legacy Good Samaritan Medical Center	12	<10
Legacy Emanuel Medical Center	12	<10
Kaiser Permanente Westside Medical Center	12	12
McKenzie-Willamette Medical Center	11	<10
Hillsboro Medical Center	11	<10

The hospitals listed in Table 12 reported 1–9 suspected or confirmed COVID-19 patients between 9/14/2020 through 9/20/2020. Hospitals not listed in either table did not report any suspected or confirmed patients during the week.

Table 13. Hospitals reporting 1–9 COVID-19 patients.

Hospital
Adventist Health Portland
Asante Ashland Community Hospital
Asante Rogue Regional Medical Center
Asante Three Rivers Medical Center
Columbia Memorial Hospital
Good Samaritan Regional Medical Center
Good Shepherd Health Care System
Grande Ronde Hospital
Kaiser Permanente Sunnyside Medical Center
Legacy Meridian Park Hospital
Legacy Mount Hood Medical Center
Legacy Silverton Medical Center

Oregon's Weekly Surveillance Summary Novel Coronavirus (COVID-19)

Oregon Public Health Division

Mercy Medical Center Mid-Columbia Medical Center OHSU Doernbecher Children's Hospital PeaceHealth Sacred Heart MC at Riverbend Providence Hood River Memorial Hospital Providence Medford Medical Center Providence Milwaukie Hospital Providence Newberg Medical Center Providence Willamette Falls Medical Center Randall Children's Hospital at Legacy Emanuel Samaritan Albany General Hospital Samaritan Lebanon Community Hospital Samaritan North Lincoln Hospital Santiam Hospital Sky Lakes Medical Center St. Alphonsus Medical Center - Ontario St. Anthony Hospital St. Charles Madras

VA Portland Health Care System



Published September 30, 2020

Oregon's Weekly Surveillance Summary Novel Coronavirus (COVID-19)

Oregon Public Health Division

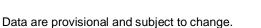
Published September 30, 2020

Cases by ZIP Code

OHA is publishing data on cases at the ZIP code level (Table 13). To protect patient privacy, ZIP codes with small populations or small numbers of cases will be aggregated. Cases from ZIP codes with fewer than 1,000 people will be reported as one number. ZIP codes that have fewer than 10 cases will be reported as "1–9". ZIP codes with no cases will have a "0". ZIP code populations were retrieved from the 2010 US Census Bureau ZIP Code Tabulation Area.

Table 14. COVID-19 cases by ZIP code

ZIP code	Case count	Cases per 100,000
97002	48	853.6
97003	240	927.2
97004	23	524.2
97005	302	1212.6
97006	358	567.9
97007	339	506.3
97008	199	686.9
97009	63	811.6
97013	271	1194.5
97014	1-9	n/a
97015	196	1004.0
97016	30	493.2
97017	1-9	n/a
97018	10	512.3
97019	34	1075.6
97021	1-9	n/a
97022	21	564.2
97023	52	528.9
97024	235	2294.5
97026	126	3302.8
97027	54	445.1
97030	514	1400.8
97031	196	1066.7
97032	115	2280.4



Oregon's Weekly Surveillance Summary Novel Coronavirus (COVID-19)



Oregon Public Health Division

97034	76	402.0	
97035	91	380.6	
97038	108	714.6	
97040	10	803.9	
97041	36	1278.0	
97042	19	650.0	
97045	347	675.6	
97048	37	553.0	
97049	1-9	n/a	
97051	57	357.2	
97053	1-9	n/a	
97054	1-9	n/a	
97055	75	432.3	
97056	31	269.6	
97058	252	1270.3	
97060	260	1224.9	
97062	267	973.2	
97063	1-9	n/a	
97064	12	346.4	
97067	13	608.0	
97068	94	332.1	
97070	162	773.0	
97071	1056	3666.3	
97078	271	1264.5	
97080	548	1340.2	
97086	226	868.9	
97089	90	750.9	
97101	27	711.6	
97103	70	415.2	
97106	29	637.4	
97107	0	0	
97110	1-9	n/a	
97111	15	475.3	
97112	0	0	
97113	287	2027.6	
97114	49	1029.0	
97115	23	555.7	

Published September 30, 2020

Oregon's Weekly Surveillance Summary Novel Coronavirus (COVID-19)



Oregon Public Health Division

97116	296	1228.0	
97119	18	407.2	
97121	10	723.1	
97123	617	1385.4	
97124	370	765.3	
97127	29	775.4	
97128	404	1117.8	
97131	1-9	n/a	
97132	164	580.0	
97133	13	325.0	
97136	1-9	n/a	
97137	1-9	n/a	
97138	29	289.4	
97140	91	387.7	
97141	36	274.0	
97146	80	1354.8	
97148	19	557.8	
97201	70	452.1	
97202	173	446.3	
97203	325	1047.0	
97204	1-9	n/a	
97205	23	299.2	
97206	301	632.4	
97209	127	849.5	
97210	45	413.3	
97211	189	604.7	
97212	90	373.0	
97213	141	482.6	
97214	153	642.5	
97215	109	665.6	
97216	165	1058.1	
97217	189	601.2	
97218	188	1291.1	
97219	175	452.1	
97220	327	1147.6	
97221	45	386.9	
97222	224	640.4	

Oregon's Weekly Surveillance Summary Novel Coronavirus (COVID-19)



Oregon Public Health Division

97223	287	614.6	
97224	181	581.6	
97225	143	591.5	
97227	25	649.9	
97229	239	410.5	
97230	534	1343.3	
97231	18	420.6	
97232	43	374.8	
97233	830	2108.4	
97236	782	2122.0	
97239	73	515.9	
97266	397	1192.2	
97267	174	564.2	
97301	772	1442.5	
97302	236	635.6	
97303	449	1161.3	
97304	297	1043.8	
97305	811	2018.6	
97306	255	932.0	
97317	283	1162.0	
97321	119	477.4	
97322	210	616.9	
97324	1-9	n/a	
97325	43	650.1	
97327	1-9	n/a	
97330	152	366.5	
97331	27	1121.3	
97333	65	304.1	
97338	56	279.4	
97341	1-9	n/a	
97344	1-9	n/a	
97347	1-9	n/a	
97348	1-9	n/a	
97351	95	921.7	
97352	21	374.7	
97355	105	367.0	
97358	1-9	n/a	

Published September 30, 2020

Oregon's Weekly Surveillance Summary Novel Coronavirus (COVID-19)



Oregon Public Health Division

Published September 30, 20)20
----------------------------	-----

97360	1-9	n/a	
97361	66	586.2	
97362	60	1383.1	
97365	315	2931.9	
97366	10	684.9	
97367	92	977.1	
97368	1-9	n/a	
97370	33	399.0	
97374	13	246.9	
97375	14	1118.2	
97376	1-9	n/a	
97378	29	326.5	
97380	14	571.7	
97381	120	815.7	
97383	61	636.3	
97385	24	736.9	
97386	24	176.9	
97389	1-9	n/a	
97391	19	355.5	
97392	35	674.2	
97394	1-9	n/a	
97396	1-9	n/a	
97401	246	607.1	
97402	199	395.3	
97403	42	361.4	
97404	106	328.6	
97405	89	199.4	
97408	51	435.5	
97411	1-9	n/a	
97415	22	156.6	
97417	1-9	n/a	
97419	1-9	n/a	
97420	71	258.4	
97423	13	190.9	
97424	40	227.4	
97426	18	185.3	
97431	1-9	n/a	

Oregon's Weekly Surveillance Summary Novel Coronavirus (COVID-19)



Oregon Public Health Division

97435	1-9	n/a	
97437	1-9	n/a	
97438	1-9	n/a	
97439	22	153.4	
97442	1-9	n/a	
97443	1-9	n/a	
97444	1-9	n/a	
97446	33	685.8	
97448	18	147.0	
97449	1-9	n/a	
97452	1-9	n/a	
97454	1-9	n/a	
97455	1-9	n/a	
97456	1-9	n/a	
97457	27	264.5	
97458	1-9	n/a	
97459	57	404.4	
97462	13	330.1	
97463	1-9	n/a	
97465	1-9	n/a	
97467	1-9	n/a	
97469	1-9	n/a	
97470	38	190.1	
97471	51	175.3	
97477	123	333.6	
97478	150	405.3	
97479	43	452.4	
97487	28	331.4	
97488	1-9	n/a	
97495	1-9	n/a	
97496	10	131.0	
97497	0	0	
97498	1-9	n/a	
97499	1-9	n/a	
97501	402	954.5	
97502	122	440.5	
97503	154	1462.8	

Published September 30, 2020

Oregon's Weekly Surveillance Summary Novel Coronavirus (COVID-19)



Oregon Public Health Division

97504	215	483.8	
97520	62	253.4	
97523	12	191.6	
97524	59	408.1	
97525	18	391.2	
97526	83	242.7	
97527	79	234.3	
97530	19	274.7	
97532	1-9	n/a	
97535	29	574.6	
97537	19	274.6	
97538	0	0	
97539	1-9	n/a	
97540	48	605.3	
97541	1-9	n/a	
97544	0	0	
97601	118	525.4	
97603	97	328.5	
97623	1-9	n/a	
97624	18	514.3	
97630	32	627.9	
97632	1-9	n/a	
97633	13	955.2	
97641	0	0	
97701	223	378.0	
97702	269	662.8	
97703	116	349.5	
97707	1-9	n/a	
97708	1-9	n/a	
97720	1-9	n/a	
97734	27	969.1	
97738	1-9	n/a	
97739	24	217.8	
97741	183	1536.3	
97753	1-9	n/a	
97754	59	317.6	
97756	163	485.8	

Published September 30, 2020

Oregon's Weekly Surveillance Summary Novel Coronavirus (COVID-19)



Oregon Public Health Division

Published	September	30,	2020
-----------	-----------	-----	------

		1	
97759	28	444.9	
97760	29	429.2	
97761	315	7900.7	
97801	604	2806.6	
97813	10	768.0	
97814	88	710.7	
97818	355	8535.7	
97820	0	0	
97824	10	602.0	
97826	25	2304.1	
97827	15	570.8	
97828	15	480.2	
97836	11	554.7	
97838	1545	6095.6	
97844	131	3441.9	
97845	1-9	n/a	
97846	1-9	n/a	
97850	386	2276.6	
97862	157	1345.8	
97865	1-9	n/a	
97868	22	1105.0	
97869	1-9	n/a	
97875	132	5057.5	
97882	462	5953.6	
97883	11	444.8	
97885	1-9	n/a	
97886	13	1140.4	
97913	267	4830.8	
97914	1209	6295.2	
97918	123	2711.0	
Cases with unknown ZIP			
codes	202	n/a	
ZIP codes with <1000 population or no population			
data	415	n/a	