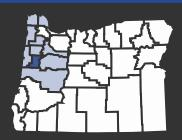
BENTON COUNTY



Population 92,101

Persons in Poverty 16.0 %

78.0 %

mammogram within past 2 years

among patients 50-74 years old, 2014-17; estimate is unadjusted to estimate the overall burden of disease in this county; interpret between counties with caution.

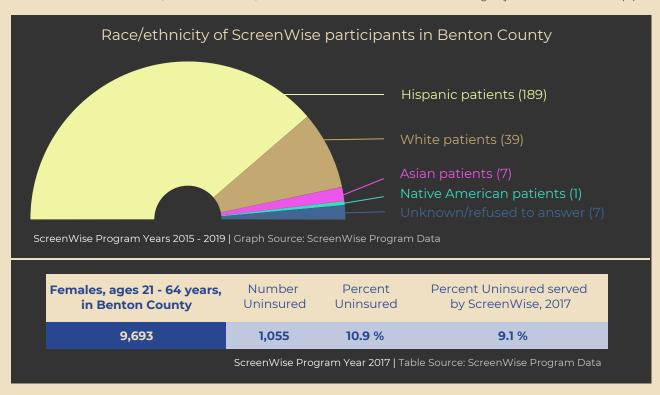
Source: Oregon Behavioral Risk Factors Surveillance System 2014-2017 county combined

77.2 %

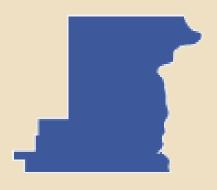
Pap test within past 3 years

among patients 21-65 years old with a cervix, 2014-17; estimate is age-adjusted and is comparable between counties.

Source: Oregon Behavioral Risk Factors Surveillance System 2014-2017 county combined; age-adjusted to the 2000 standard population.



Active ScreenWise Providers in Benton County



BENTON COUNTY
HEALTH SERVICES HEALTH CENTER

LINCOLN HEALTH CENTER

MONROE HEALTH CENTER

SAMARITAN FAMILY MEDICINE

SAMARITAN OBSTETRICS & GYNECOLOGY -CORVALLIS