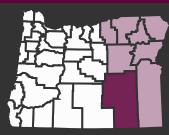
## **HARNEY** COUNTY



Population
7,329
Persons in Poverty
15.7 %

--.- % \*

## Pap test within past 3 years

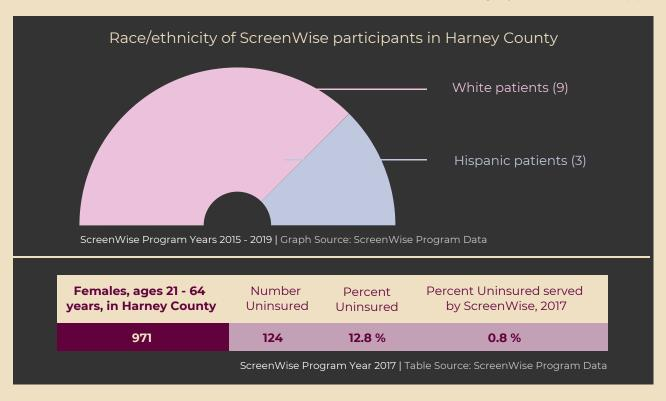
## mammogram within past 2 years

among patients 50-74 years old, 2014-17; estimate is unadjusted to estimate the overall burden of disease in this county; interpret between counties with caution.


Source: Oregon Behavioral Risk Factors Surveillance System 2014-2017 county combined

among patients 21-65 years old with a cervix, 2014-17; estimate is age-adjusted and is comparable between counties.

Source: Oregon Behavioral Risk Factors Surveillance System 2014-2017 county combined; age-adjusted to the 2000 standard population.



## Active ScreenWise Providers in Harney County



HARNEY COUNTY HEALTH DEPARTMENT