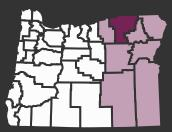
UMATILLA COUNTY



Population
77,516
Persons in Poverty
15.6 %

69.2 %

mammogram within past 2 years

among patients 50-74 years old, 2014-17; estimate is unadjusted to estimate the overall burden of disease in this county; interpret between counties with caution.

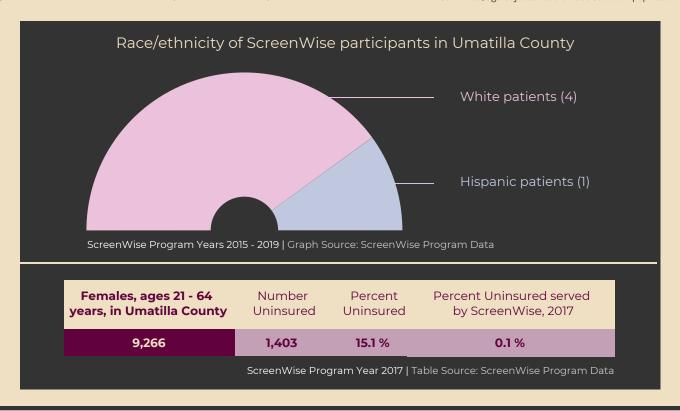
Source: Oregon Behavioral Risk Factors Surveillance System 2014-2017 county combined

80.8 %


Pap test within past 3 years

among patients 21-65 years old with a cervix, 2014-17; estimate is age-adjusted and is comparable between counties.

Source: Oregon Behavioral Risk Factors Surveillance System 2014-2017 county combined; age-adjusted to the 2000 standard population.



Active ScreenWise Providers in Umatilla County



No providers available at this time. Please visit our website for the most up-to-date information.