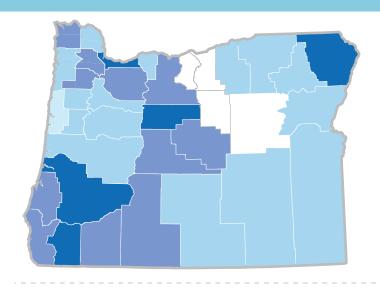
2018-2019 Program Year **Participant Information**

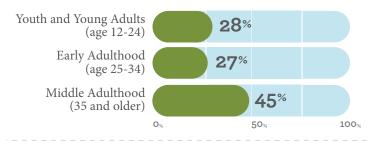




IDA savers come from all regions of Oregon.

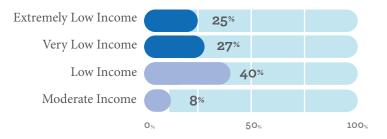
- 5 or more IDAs per 1000 residents living on low
- 3-4 IDAs per 1000 residents living on low incomes
- 1-2 IDAs per 1000 residents living on low incomes
- Less than 1 IDA per 1000 residents living on low incomes
- o IDAs opened in the last three years

IDA savers are all ages.

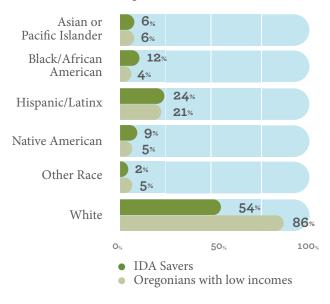


Most savers are living on extremely low or very low household incomes

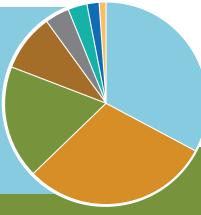
(less than 50% of the area median income).



Oregon's communities of color are reached by the IDA Initiative.



IDA participants plan and save for asset-building goals.



33⁸ Home Purchase



4[%] Assistive Technology





3⁸ Home Renovation



18[%] Microenterprise



2[%] Rental



9[%] Vehicle



1⁸ Retirement

Managed by Neighborhood Partnerships, the 30-year-old, 501(c)(3) nonprofit partner of the State of Oregon.