OREGON HIGHER EDUCATION COMMUNITY COLLEGES SNAPSHOT







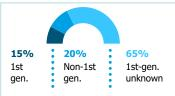


Race/Ethnicity

1% Asian American/Asian suppressed Black/African American Latino/a/x/Hispanic 0.8% Native American/Alaska Native 0.4% Native Hawaiian/Pacific Islander 1% Multi-racial 62% White 11% Not reported

Students of color are increasingly represented on campuses. Currently, nearly 27% of higher education students identify as students of color.

1st-Generation Status



Primary Area of Instruction (most credits)



39%

of 1st

COA Components

50% Room/board

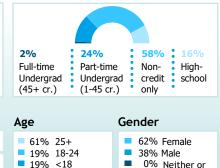
■ 27% Tuition/fees

8% Personal exp.

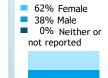
6% Books/supplies

9% Transportation

Enrollment Level



0% Not reported



AFFORDABILITY

Total students

FAFSA filers



of students were unable to meet expenses with expected resources: family contributions, student earnings, and grant aid.

Unable to Meet College Expenses with Expected Resources

suppressed of Asian American/Asian suppressed of Black/African American 50% of Latino/a/x/Hispanic suppressed of Native American/Alaska Native suppressed of Native Hawaiian/Pacific Islander suppressed of Multi-racial

of White

Average Cost of Attendance (COA)

\$19,514 \$15,189 COA after public student aid \$14,563 COA after institutional + public aid

Longer Time to Completion Increases Cost



4.0 Years 4.0 Years

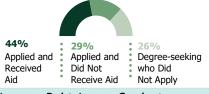


Associate degree Bachelor's degree

Students Receiving Financial Aid

Federal Pell 311	Oregon Promise 81
OR Opportunity Grant 176	Institutional Aid 201

of Non-1st Students Seeking Financial Aid generation : generation



Average Debt Among Graduates


\$11,650

Inc. students with \$0 debt Federal Loans

Loans fill the gap - 17% of undergraduates have federal loans. Graduation rates rise with grants and fall with loans.

OUTCOMES

Credential-Seeking



college students complete an associate degree or certificate, or transfer to a university within 4 years

Completion Rates

suppressed of Asian American/Asian suppressed of Black/African American 42% of Latino/a/x/Hispanic suppressed of Native American/Alaska Native suppressed of Native Hawaiian/Pacific Islander suppresseof Multi-racial 54% of White

Retention Rate

68% Students continuing after 1st year **Bachelor's Completion Rate** if continued to junior year

82% 1st-time Freshmen suppressed Transfer Students

Annual Earnings from Oregon Employment



of 1st of Non-1st generation

certificates (statewide) 5 years

ΔΠ

Associate degree (statewide \$35,193

Bachelor's degree \$43,953

N/A \$54,376

Median earnings 5 and 10 years after graduation.

Number of Students Transferring and Completing



124 Associate degrees 45 Career certificates





For institution snapshots, visit www.oregon.gov/highered/research/Pages/snapshots.aspx. See back of this document for data notes and definitions. Created by HECC Office of Research and Data in April 2018. Data in this version published 10/14/2022. Suggested citation: Oregon Higher Education Coordinating Commission. (2022). Statewide Higher Education Snapshots. Salem: Oregon.

OREGON HIGHER EDUCATION STATEWIDE SHAPSHOTS: Definitions HECC Office of Research and Data (Data are from academic year 2017-18 except where noted)

ons in Oregon: Oregon resident, is include all public community colleges, The number of Students in Public uplicated total count of students bregon resident admitted and ram at public universities and all sted and nonadmitted undergraduate courses. Both sectors include high uplicated total count of students or nonadmitted, and includes other or nonadmitted, and includes high college students, shows the percentage ion (CTE), Developmental Education is. Students in the non-credit group are Personal Enrichment, and other types. St-generation student is one who ent household earned a certificate or elegree, or bachelor's degree.
courses. Both sectors include high ual-credit/accelerated learning courses. gender, "not reported" includes other or nonadmitted, and includes high college students, shows the percentage ion (CTE), Developmental Education s. Students in the non-credit group are Personal Enrichment, and other types. st-generation student is one who ent household earned a certificate or elegree, or bachelor's degree. elor's degree in 4 years), 1-44 credits,
gender, "not reported" includes other or nonadmitted, and includes high college students, shows the percentage ion (CTE), Developmental Education s. Students in the non-credit group are Personal Enrichment, and other types. st-generation student is one who ent household earned a certificate or e degree, or bachelor's degree. elor's degree in 4 years), 1-44 credits,
college students, shows the percentage ion (CTE), Developmental Education s. Students in the non-credit group are Personal Enrichment, and other types. st-generation student is one who ent household earned a certificate or e degree, or bachelor's degree. elor's degree in 4 years), 1-44 credits,
ent household earned a certificate or e degree, or bachelor's degree. elor's degree in 4 years), 1-44 credits,
elor's degree in 4 years), 1-44 credits,
ed a complete FAFSA/ORSAA. Students ne families.
(EFC), public grant aid, and own portunity Grant formula).
ethnic group, suppressed.
xpenses, transportation, and other e included by adjusting to full-time
ion-1st-generation students unable to ection above.
those who filed a FAFSA/ORSAA. dent undergraduates, regardless of a
nting six or more credits, who were not nd did or did not receive aid as well as
th federal loans includes Oregon
the total cost of attenance. omise grant = \$1,000-\$3,398
o students.
ent in LDC/CTE/Dev.Ed. after high . Excludes students who earn an
2 cohort who earned a bachelor's of students who earned an associate were new to the college in fall 2014, an award of fewer than 18 credits.
 e. It compares first-time freshmen who udents from any Oregon community ne university as a transfer student.
n fall 2017. For community college Il 2017or received an award before or olled in dual-credit courses after the y the end of 2 years (the VFA
eneration students. For definition of
regon in 2017-18, 10 and 5 years after e recipients whether or not they
s at public university during the from any Oregon community college s earning more than one degree or
ing fewer than 10 students.