# Seaside SD 10

503-738-5591 | 2600 Spruce Dr Ste 100, Seaside 97138



#### STUDENTS WE SERVE^

#### **1,618** Student Enrollment

^Student enrollment as of October 1, 2019

#### **DEMOGRAPHICS**

#### American Indian/Alaska Native

Students: 1% Teachers: 0%

Asian

Students: 2% Teachers: 1%

#### **Black/African American**

Students: <1% Teachers: 0%

# Hispanic/Latino

Students: **28%** Teachers: **2%** 

#### Multiracial

Students: **3%** Teachers: **1%** 

### Native Hawaiian/Pacific Islander

Students: <1%
Teachers: 0%

White

Students: 66% Teachers: 96%

# **INTRODUCTION**

The At-A-Glance School and District profiles tell a story about Oregon's schools and districts. This year's profiles do not include statewide assessments data, class size data, or attendance data as a result of the necessary statewide school closures and the implementation of Distance Learning for All. The profiles present all available data not impacted by the state's response to COVID-19.

#### **ACADEMIC SUCCESS**

#### **ON-TIME GRADUATION**

Students earning a diploma within four years. Cohort includes students who were first-time ninth graders in 2015-16 graduating in 2018-19.

District: **77%** Oregon Average: **80%** 

#### **FIVE-YEAR COMPLETION**

Students earning a high school diploma or GED within five years. \\

District: **77**% Oregon Average: **86**%

# OUR STAFF (ROUNDED FTE)

9 Administrators

87 Teachers

42 Educational assistants

5 Counselors/Psychologists

**0** Licensed Librarians

84% of licensed teachers with more than 3 years of experience

District website: www.seaside.k12.or.us

For more information please visit: www.oregon.gov/ode/reports-and-data/ | Seismic Safety: www.oregongeology.org/sub/projects/rvs/activity-updates/status.html

Institution ID = 1935



# Seaside SD 10

503-738-5591 | 2600 Spruce Dr Ste 100, Seaside 97138



# OUTCOMES

On-Time Graduation and Five-Year Completion rates separated by student group.

ON-TIME GRADUATION
American Indian/Alaska Native:*
Asian:*
Black/African American:*
Hispanic/Latino:
Multiracial:*
Native Hawaiian/Pacific Islander:*
White:
Free/Reduced Price Lunch:
Ever English Learner:
Students with Disabilities:
Migrant:*
Talented and Gifted:*
Female:
Male:
Non-Binary: Coming in 2021-22



# **Broadway Middle School**

Grades: 6-8

503-738-5560 | 2600 Spruce Dr Ste 200, Seaside 97138



# STUDENTS WE SERVE^

#### **393** Student Enrollment

^Student enrollment as of October 1, 2019

#### **DEMOGRAPHICS**

# **American Indian/Alaska Native**

Students: 1% Teachers: 0%

#### **Asian**

Students: 2% Teachers: 0%

#### **Black/African American**

Students: 1% Teachers: 0%

# Hispanic/Latino

Students: **31%** Teachers: **0%** 

### Multiracial

Students: 3% Teachers: 0%

# Native Hawaiian/Pacific Islander

Students: 1% Teachers: 0%

#### White

Students: **62%** Teachers: **100%** 

# INTRODUCTION

The At-A-Glance School and District profiles tell a story about Oregon's schools and districts. This year's profiles do not include statewide assessments data, class size data, or attendance data as a result of the necessary statewide school closures and the implementation of Distance Learning for All. The profiles present all available data not impacted by the state's response to COVID-19.

# **REQUIRED VACCINATIONS**

97%

# **OUR STAFF (ROUNDED FTE)**

18 Teachers

**4** Educational assistants

1 Counselors/Psychologists


85% Average Teacher retention rate

89% of licensed teachers with more than 3 years of experience

No: Same principal for the last 3 years?

School website: www.seaside.k12.or.us

For more information please visit: <a href="www.oregon.gov/ode/reports-and-data/">www.oregon.gov/ode/reports-and-data/</a> | Seismic Safety: <a href="wwww.oregon.gov/ode/reports-and-data/">www.oregon.gov/ode/reports-and-data/</a> | Seismic Safe





# **Gearhart Elementary School**

Grades: K-5

503-738-8348 | 1002 Pacific Way, Gearhart 97138



# STUDENTS WE SERVE^

#### **285** Student Enrollment

^Student enrollment as of October 1, 2019

#### **DEMOGRAPHICS**

# **American Indian/Alaska Native**

Students: 1% Teachers: 0%

#### **Asian**

Students: 1% Teachers: 0%

#### **Black/African American**

Students: <1%
Teachers: 0%

# Hispanic/Latino

Students: **19%** Teachers: **5%** 

### Multiracial

Students: 5% Teachers: 0%

# Native Hawaiian/Pacific Islander

Students: **0%** Teachers: **0%** 

#### White

Students: **74%** Teachers: **95%** 

# INTRODUCTION

The At-A-Glance School and District profiles tell a story about Oregon's schools and districts. This year's profiles do not include statewide assessments data, class size data, or attendance data as a result of the necessary statewide school closures and the implementation of Distance Learning for All. The profiles present all available data not impacted by the state's response to COVID-19.

# **REQUIRED VACCINATIONS**

89%

# **OUR STAFF (ROUNDED FTE)**

**17** Teachers

13 Educational assistants


1 Counselors/Psychologists

86% Average Teacher retention rate

**78%** of licensed teachers with more than 3 years of experience

Yes: Same principal for the last 3 years?

School website: www.seaside.k12.or.us





# **Seaside Heights Elementary School**

Grades: K-5

503-738-5161 | 2000 Spruce Dr, Seaside 97138



# STUDENTS WE SERVE^

#### **435** Student Enrollment

^Student enrollment as of October 1, 2019

#### **DEMOGRAPHICS**

# **American Indian/Alaska Native**

Students: 1% Teachers: 0%

#### **Asian**

Students: 2% Teachers: 0%

#### **Black/African American**

Students: <1%
Teachers: 0%

# Hispanic/Latino

Students: **34%** Teachers: **0%** 

### Multiracial

Students: 3% Teachers: 0%

# Native Hawaiian/Pacific Islander

Students: <1%
Teachers: 0%

#### White

Students: **59%** Teachers: **100%** 

# INTRODUCTION

The At-A-Glance School and District profiles tell a story about Oregon's schools and districts. This year's profiles do not include statewide assessments data, class size data, or attendance data as a result of the necessary statewide school closures and the implementation of Distance Learning for All. The profiles present all available data not impacted by the state's response to COVID-19.

# **REQUIRED VACCINATIONS**

92%

# **OUR STAFF (ROUNDED FTE)**

24 Teachers

18 Educational assistants


1 Counselors/Psychologists

86% Average Teacher retention rate

84% of licensed teachers with more than 3 years of experience

No: Same principal for the last 3 years?

School website: pacificseaside10or.schoolinsites.com





# **Seaside High School**

Grades: 9-12

503-738-5586 | 2600 Spruce Dr Ste 200, Seaside 97138



# Oregon achieves . . . together!

# STUDENTS WE SERVE^ 462 Student Enrollment

^Student enrollment as of October 1, 2019

#### **DEMOGRAPHICS**

# **American Indian/Alaska Native**

Students: <1% Teachers: 0%

Asian

Students: 2% Teachers: 3%

# **Black/African American**

Students: <1% Teachers: 0%

# Hispanic/Latino

Students: **24%** Teachers: **0%** 

#### Multiracial

Students: 2% Teachers: 3%

# Native Hawaiian/Pacific Islander

Students: 1% Teachers: 0%

White

Students: 72% Teachers: 94%

# **REQUIRED VACCINATIONS**

95%

# **INTRODUCTION**

The At-A-Glance School and District profiles tell a story about Oregon's schools and districts. This year's profiles do not include statewide assessments data, class size data, or attendance data as a result of the necessary statewide school closures and the implementation of Distance Learning for All. The profiles present all available data not impacted by the state's response to COVID-19.

#### ACADEMIC SUCCESS

#### **ON-TIME GRADUATION**

Students earning a diploma within four years. Cohort includes students who were first-time ninth graders in 2015-16 graduating in 2018-19

School: 77% District: 77% Oregon Average: 80%

#### **FIVE-YEAR COMPLETION**

Students earning a high school diploma or GED within five years.

School: 77% District: 77% Oregon Average: 86%

# OUR STAFF (ROUNDED FTE)

25 Teachers

**7** Educational assistants

2 Counselors/Psychologists

92% Average Teacher retention rate

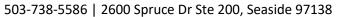
89% of licensed teachers with more than 3 years of experience

Yes: Same principal for the last 3 years?



# **Seaside High School**

Grades: 9-12





# OUTCOMES

On-Time Graduation and Five-Year Completion rates separated by student group.

ON-TIME GRADUATION	FIVE-YEAR COMPLETION
American Indian/Alaska Native:*	American Indian/Alaska Native:
Asian:*	Asian:
Black/African American:*	Black/African American:
Hispanic/Latino:71%	Hispanic/Latino:
Multiracial:*	Multiracial:
ative Hawaiian/Pacific Islander:*	Native Hawaiian/Pacific Islander:
/hite:	White:
ee/Reduced Price Lunch:	Free/Reduced Price Lunch:
er English Learner:	Ever English Learner:
dents with Disabilities: 55%	Students with Disabilities:
grant:*	Migrant:
lented and Gifted:*	Talented and Gifted:
emale:	Female:
ale: <b>75%</b>	Male:
Non-Binary: Coming in 2021-22	Non-Binary: Coming in 2021-22



# The Cannon Beach Academy

Grades: K-5

503-440-9878 | 3781 S Hemlock St, Cannon Beach 97110



# STUDENTS WE SERVE^

#### **43** Student Enrollment

^Student enrollment as of October 1, 2019

#### **DEMOGRAPHICS**

# **American Indian/Alaska Native**

Students: 2% Teachers: 0%

#### **Asian**

Students: **0%** Teachers: **0%** 

#### **Black/African American**

Students: **0%** Teachers: **0%** 

# Hispanic/Latino

Students: **28%** Teachers: **25%** 

#### Multiracial

Students: **0%** Teachers: **0%** 

# Native Hawaiian/Pacific Islander

Students: **0%** Teachers: **0%** 

#### White

Students: **70%** Teachers: **75%** 

# INTRODUCTION

The At-A-Glance School and District profiles tell a story about Oregon's schools and districts. This year's profiles do not include statewide assessments data, class size data, or attendance data as a result of the necessary statewide school closures and the implementation of Distance Learning for All. The profiles present all available data not impacted by the state's response to COVID-19.

# **REQUIRED VACCINATIONS**

0%

# **OUR STAFF (ROUNDED FTE)**

4 Teachers

<1 Educational assistants

O Counselors/Psychologists

79% Average Teacher retention rate

33% of licensed teachers with more than 3 years of experience

Yes: Same principal for the last 3 years?

School website: thecannonbeachacademy.org

