OREGON DEPARTMENT OF EDUCATION

Sweet Home SD 55

541-367-7126 | 1920 Long St, Sweet Home 97386



STUDENTS WE SERVE^

2,323 Student Enrollment

^Student enrollment as of October 1, 2019

Oregon achieves . . . together!

DEMOGRAPHICS

American Indian/Alaska Native

Students: 1% Teachers: 0%

Asian

Students: 1% Teachers: 1%

Black/African American

Students: <1% Teachers: 0%

Hispanic/Latino

Students: **6%** Teachers: **6%**

Multiracial

Students: **6%** Teachers: **0%**

Native Hawaiian/Pacific Islander

Students: <1%
Teachers: 0%

White

Students: 86% Teachers: 94%

INTRODUCTION

The At-A-Glance School and District profiles tell a story about Oregon's schools and districts. This year's profiles do not include statewide assessments data, class size data, or attendance data as a result of the necessary statewide school closures and the implementation of Distance Learning for All. The profiles present all available data not impacted by the state's response to COVID-19.

ACADEMIC SUCCESS

ON-TIME GRADUATION

Students earning a diploma within four years. Cohort includes students who were first-time ninth graders in 2015-16 graduating in 2018-19.

District: **85**% Oregon Average: **80**%

FIVE-YEAR COMPLETION

Students earning a high school diploma or GED within five years.

District: **83**% Oregon Average: **86**%

OUR STAFF (ROUNDED FTE)

12 Administrators

123 Teachers

81 Educational assistants

8 Counselors/Psychologists

0 Licensed Librarians

73% of licensed teachers with more than 3 years of experience

District website: www.sweethome.k12.or.us

For more information please visit: www.oregon.gov/ode/reports-and-data/ | Seismic Safety: www.oregongeology.org/sub/projects/rvs/activity-updates/status.html

Institution ID = 2102



Sweet Home SD 55

541-367-7126 | 1920 Long St, Sweet Home 97386



OUTCOMES

On-Time Graduation and Five-Year Completion rates separated by student group.

ON-TIME GRADUATION		FIVE-YEAR COMPLETION	
American Indian/Alaska Native:	*	American Indian/Alaska Native:	*
Asian:	*	Asian:	*
Black/African American:	*	Black/African American:	*
Hispanic/Latino:	79%	Hispanic/Latino:	*
Multiracial:	*	Multiracial:	88%
Native Hawaiian/Pacific Islander:	*	Native Hawaiian/Pacific Islander:	*
White:	85%	White:	82%
Free/Reduced Price Lunch:	81%	Free/Reduced Price Lunch:	75%
Ever English Learner:	*	Ever English Learner:	*
Students with Disabilities:	65%	Students with Disabilities:	71%
Migrant:	*	Migrant:	*
Talented and Gifted:	>95%	Talented and Gifted:	92%
Female:	90%	Female:	83%
Male:	80%	Male:	82%
Non-Binary: Coming in 2021-22		Non-Binary: Coming in 2021-22	



Foster Elementary School

Grades: K-6

541-367-7180 | 5526 Poplar, Foster 97345



STUDENTS WE SERVE^

330 Student Enrollment

^Student enrollment as of October 1, 2019

DEMOGRAPHICS

American Indian/Alaska Native

Students: 1% Teachers: 0%

Asian

Students: 1% Teachers: 5%

Black/African American

Students: <1%
Teachers: 0%

Hispanic/Latino

Students: **6%** Teachers: **0%**

Multiracial

Students: 6% Teachers: 0%

Native Hawaiian/Pacific Islander

Students: **0%** Teachers: **0%**

White

Students: **85%** Teachers: **95%**

INTRODUCTION

The At-A-Glance School and District profiles tell a story about Oregon's schools and districts. This year's profiles do not include statewide assessments data, class size data, or attendance data as a result of the necessary statewide school closures and the implementation of Distance Learning for All. The profiles present all available data not impacted by the state's response to COVID-19.

REQUIRED VACCINATIONS

94%

OUR STAFF (ROUNDED FTE)

17 Teachers

13 Educational assistants


1 Counselors/Psychologists

87% Average Teacher retention rate

65% of licensed teachers with more than 3 years of experience

Yes: Same principal for the last 3 years?

School website: www.sweethome.k12.or.us/elementary/foster





Hawthorne Elementary School

Grades: K-6

541-367-7167 | 3205 Long St, Sweet Home 97386



STUDENTS WE SERVE^

355 Student Enrollment

^Student enrollment as of October 1, 2019

DEMOGRAPHICS

American Indian/Alaska Native

Students: 1% Teachers: 0%

Asian

Students: 1% Teachers: 0%

Black/African American

Students: **0%** Teachers: **0%**

Hispanic/Latino

Students: **5%** Teachers: **5%**

Multiracial

Students: 4% Teachers: 0%

Native Hawaiian/Pacific Islander

Students: **0%** Teachers: **0%**

White

Students: 90% Teachers: 95%

INTRODUCTION

The At-A-Glance School and District profiles tell a story about Oregon's schools and districts. This year's profiles do not include statewide assessments data, class size data, or attendance data as a result of the necessary statewide school closures and the implementation of Distance Learning for All. The profiles present all available data not impacted by the state's response to COVID-19.

REQUIRED VACCINATIONS

96%

OUR STAFF (ROUNDED FTE)

19 Teachers

22 Educational assistants


1 Counselors/Psychologists

85% Average Teacher retention rate

80% of licensed teachers with more than 3 years of experience

Yes: Same principal for the last 3 years?

School website: www.sweethome.k12.or.us/elementary/hawthorne





Holley Elementary School

Grades: K-6

541-367-7162 | 40336 Crawfordsville Dr, Sweet Home 97386



STUDENTS WE SERVE^

147 Student Enrollment

^Student enrollment as of October 1, 2019

DEMOGRAPHICS

American Indian/Alaska Native

Students: **0%** Teachers: **0%**

Asian

Students: **0%** Teachers: **0%**

Black/African American

Students: **0%** Teachers: **0%**

Hispanic/Latino

Students: **7%** Teachers: **0%**

Multiracial

Students: 5% Teachers: 0%

Native Hawaiian/Pacific Islander

Students: **0%** Teachers: **0%**

White

Students: **88%** Teachers: **100%**

INTRODUCTION

The At-A-Glance School and District profiles tell a story about Oregon's schools and districts. This year's profiles do not include statewide assessments data, class size data, or attendance data as a result of the necessary statewide school closures and the implementation of Distance Learning for All. The profiles present all available data not impacted by the state's response to COVID-19.

REQUIRED VACCINATIONS

93%

OUR STAFF (ROUNDED FTE)

7 Teachers

5 Educational assistants


<1 Counselors/Psychologists

86% Average Teacher retention rate

78% of licensed teachers with more than 3 years of experience

No: Same principal for the last 3 years?

School website: www.sweethome.k12.or.us/elementary/holley





Oak Heights Elementary School

Grades: K-6

541-367-7165 | 605 Elm St, Sweet Home 97386



STUDENTS WE SERVE^

286 Student Enrollment

^Student enrollment as of October 1, 2019

DEMOGRAPHICS

American Indian/Alaska Native

Students: 1% Teachers: 0%

Asian

Students: **0%** Teachers: **0%**

Black/African American

Students: **0%** Teachers: **0%**

Hispanic/Latino

Students: **7%** Teachers: **6%**

Multiracial

Students: **9%** Teachers: **0%**

Native Hawaiian/Pacific Islander

Students: **0%** Teachers: **0%**

White

Students: 83% Teachers: 94%

INTRODUCTION

The At-A-Glance School and District profiles tell a story about Oregon's schools and districts. This year's profiles do not include statewide assessments data, class size data, or attendance data as a result of the necessary statewide school closures and the implementation of Distance Learning for All. The profiles present all available data not impacted by the state's response to COVID-19.

REQUIRED VACCINATIONS

95%

OUR STAFF (ROUNDED FTE)

14 Teachers

8 Educational assistants


1 Counselors/Psychologists

87% Average Teacher retention rate

93% of licensed teachers with more than 3 years of experience

No: Same principal for the last 3 years?

School website: www.sweethome.k12.or.us/elementary/oakheights





Sweet Home Charter School

Grades: K-6

541-367-1833 | 28721 Liberty Rd, Sweet Home 97386



STUDENTS WE SERVE^

142 Student Enrollment

^Student enrollment as of October 1, 2019

DEMOGRAPHICS

American Indian/Alaska Native

Students: 1% Teachers: 0%

Asian

Students: **0%** Teachers: **0%**

Black/African American

Students: **0%** Teachers: **0%**

Hispanic/Latino

Students: 4% Teachers: 0%

Multiracial

Students: 4% Teachers: 0%

Native Hawaiian/Pacific Islander

Students: **0%** Teachers: **0%**

White

Students: 91% Teachers: 100%

INTRODUCTION

The At-A-Glance School and District profiles tell a story about Oregon's schools and districts. This year's profiles do not include statewide assessments data, class size data, or attendance data as a result of the necessary statewide school closures and the implementation of Distance Learning for All. The profiles present all available data not impacted by the state's response to COVID-19.

REQUIRED VACCINATIONS

94%

OUR STAFF (ROUNDED FTE)

9 Teachers

9 Educational assistants


O Counselors/Psychologists

73% Average Teacher retention rate

78% of licensed teachers with more than 3 years of experience

No: Same principal for the last 3 years?

School website: www.sweethomecharterschool.org





Sweet Home High School

Grades: 9-12

541-367-7142 | 1641 Long St, Sweet Home 97386



Oregon achieves . . . together!

691 Student Enrollment

STUDENTS WE SERVE^

^Student enrollment as of October 1, 2019

DEMOGRAPHICS

American Indian/Alaska Native

Students: 2% Teachers: 0%

Asian

Students: 1% Teachers: 0%

Black/African American

Students: <1% Teachers: 0%

Hispanic/Latino

Students: **7%** Teachers: **7%**

Multiracial

Students: **5%** Teachers: **0%**

Native Hawaiian/Pacific Islander

Students: <1%
Teachers: 0%

White

Students: 85% Teachers: 93%

REQUIRED VACCINATIONS

96%

INTRODUCTION

The At-A-Glance School and District profiles tell a story about Oregon's schools and districts. This year's profiles do not include statewide assessments data, class size data, or attendance data as a result of the necessary statewide school closures and the implementation of Distance Learning for All. The profiles present all available data not impacted by the state's response to COVID-19.

ACADEMIC SUCCESS

ON-TIME GRADUATION

Students earning a diploma within four years. Cohort includes students who were first-time ninth graders in 2015-16 graduating in 2018-19

School: **85**% District: **85**% Oregon Average: **80**%

FIVE-YEAR COMPLETION

Students earning a high school diploma or GED within five years.

School: **83**% District: **83**% Oregon Average: **86**%

OUR STAFF (ROUNDED FTE)

37 Teachers

14 Educational assistants

2 Counselors/Psychologists

81% Average Teacher retention rate

71% of licensed teachers with more than 3 years of experience

Yes: Same principal for the last 3 years?



Sweet Home High School

Grades: 9-12

541-367-7142 | 1641 Long St, Sweet Home 97386



OUTCOMES

On-Time Graduation and Five-Year Completion rates separated by student group.

ON-TIME GRADUATION	
American Indian/Alaska Native:*	
Asian:*	
Black/African American:*	
Hispanic/Latino:	
Multiracial:*	
Native Hawaiian/Pacific Islander:*	
White:	
Free/Reduced Price Lunch:	
Ever English Learner:*	
Students with Disabilities:	
Migrant:*	
Talented and Gifted:>95%	
Female:	
Male: 80 %	
Non-Binary: Coming in 2021-22	



Sweet Home Junior High School

Grades: 7-8

541-367-7187 | 880 22nd Ave, Sweet Home 97386



STUDENTS WE SERVE^

372 Student Enrollment

^Student enrollment as of October 1, 2019

DEMOGRAPHICS

American Indian/Alaska Native

Students: 1% Teachers: 0%

Asian

Students: 1% Teachers: 0%

Black/African American

Students: <1%
Teachers: 0%

Hispanic/Latino

Students: **6%** Teachers: **17%**

Multiracial

Students: 6% Teachers: 0%

Native Hawaiian/Pacific Islander

Students: **0%** Teachers: **0%**

White

Students: **85%** Teachers: **83%**

INTRODUCTION

The At-A-Glance School and District profiles tell a story about Oregon's schools and districts. This year's profiles do not include statewide assessments data, class size data, or attendance data as a result of the necessary statewide school closures and the implementation of Distance Learning for All. The profiles present all available data not impacted by the state's response to COVID-19.

REQUIRED VACCINATIONS

96%

OUR STAFF (ROUNDED FTE)

19 Teachers

8 Educational assistants

1 Counselors/Psychologists

73% Average Teacher retention rate

57% of licensed teachers with more than 3 years of experience

Yes: Same principal for the last 3 years?

School website: www.sweethome.k12.or.us/juniorhigh

