

Eagle Charter School

Grades: K-5

503-339-7114 | 999A Locust Ave NE, Salem 97301



STUDENTS WE SERVE^

144 Student Enrollment

^Student enrollment as of October 1, 2019

DEMOGRAPHICS

American Indian/Alaska Native

Students: **0%** Teachers: **10%**

Asian

Students: 1% Teachers: 0%

Black/African American

Students: 2% Teachers: 0%

Hispanic/Latino

Students: 19% Teachers: 0%

Multiracial

Students: **10%** Teachers: **0%**

Native Hawaiian/Pacific Islander

Students: **0%** Teachers: **0%**

White

Students: **68%** Teachers: **90%**

INTRODUCTION

The At-A-Glance School and District profiles tell a story about Oregon's schools and districts. This year's profiles do not include statewide assessments data, class size data, or attendance data as a result of the necessary statewide school closures and the implementation of Distance Learning for All. The profiles present all available data not impacted by the state's response to COVID-19.

REQUIRED VACCINATIONS

98%

OUR STAFF (ROUNDED FTE)

5 Teachers

0 Educational assistants


<1 Counselors/Psychologists

86% Average Teacher retention rate

63% of licensed teachers with more than 3 years of experience

No: Same principal for the last 3 years?

School website: www.eaglecharterschoolsalem.org





Four Rivers Community School

Grades: K-12

541-889-3715 | 2449 SW 4th Ave, Ontario 97914



Oregon achieves . . . together!

344 Student Enrollment

STUDENTS WE SERVE^

^Student enrollment as of October 1, 2019

DEMOGRAPHICS

American Indian/Alaska Native

Students: **0%** Teachers: **0%**

Asian

Students: 1% Teachers: 0%

Black/African American

Students: **0%** Teachers: **0%**

Hispanic/Latino

Students: **80%** Teachers: **48%**

Multiracial

Students: 2% Teachers: 0%

Native Hawaiian/Pacific Islander

Students: **0%** Teachers: **0%**

White

Students: 17% Teachers: 52%

REQUIRED VACCINATIONS

98%

INTRODUCTION

The At-A-Glance School and District profiles tell a story about Oregon's schools and districts. This year's profiles do not include statewide assessments data, class size data, or attendance data as a result of the necessary statewide school closures and the implementation of Distance Learning for All. The profiles present all available data not impacted by the state's response to COVID-19.

ACADEMIC SUCCESS

ON-TIME GRADUATION

Students earning a diploma within four years. Cohort includes students who were first-time ninth graders in 2015-16 graduating in 2018-19

School: * District: * Oregon Average: **80%**

FIVE-YEAR COMPLETION

Students earning a high school diploma or GED within five years.

School: * District: * Oregon Average: 86%

OUR STAFF (ROUNDED FTE)

18 Teachers

7 Educational assistants

O Counselors/Psychologists

91% Average Teacher retention rate

72% of licensed teachers with more than 3 years of experience

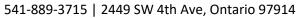
Yes: Same principal for the last 3 years?

School website: www.4riverscs.org



Four Rivers Community School

Grades: K-12





OUTCOMES

On-Time Graduation and Five-Year Completion rates separated by student group.

ON-TIME GRADUATION		FIVE-YEAR COMPLETION	
American Indian/Alaska Native:	*	American Indian/Alaska Native:	*
Asian:	*	Asian:	*
Black/African American:	*	Black/African American:	*
Hispanic/Latino:	*	Hispanic/Latino:	*
Multiracial:	*	Multiracial:	*
Native Hawaiian/Pacific Islander:	*	Native Hawaiian/Pacific Islander:	*
White:	*	White:	*
Free/Reduced Price Lunch:	*	Free/Reduced Price Lunch:	*
Ever English Learner:	*	Ever English Learner:	*
Students with Disabilities:	*	Students with Disabilities:	*
Migrant:	*	Migrant:	*
Talented and Gifted:	*	Talented and Gifted:	*
Female:	*	Female:	*
Male:	*	Male:	*
Non-Binary: Coming in 2021-22		Non-Binary: Coming in 2021-22	



The Cottonwood School of Civics and Science

Grades: K-8

503-244-1697 | 0640 SW Bancroft St, Portland 97239



STUDENTS WE SERVE^

207 Student Enrollment

^Student enrollment as of October 1, 2019

DEMOGRAPHICS

American Indian/Alaska Native

Students: **0%** Teachers: **0%**

Asian

Students: 3% Teachers: 0%

Black/African American

Students: 2% Teachers: 0%

Hispanic/Latino

Students: **9%** Teachers: **0%**

Multiracial

Students: 8% Teachers: 0%

Native Hawaiian/Pacific Islander

Students: **0%** Teachers: **0%**

White

Students: **77%** Teachers: **100%**

INTRODUCTION

The At-A-Glance School and District profiles tell a story about Oregon's schools and districts. This year's profiles do not include statewide assessments data, class size data, or attendance data as a result of the necessary statewide school closures and the implementation of Distance Learning for All. The profiles present all available data not impacted by the state's response to COVID-19.

REQUIRED VACCINATIONS

67%

OUR STAFF (ROUNDED FTE)

9 Teachers

0 Educational assistants


O Counselors/Psychologists

76% Average Teacher retention rate

89% of licensed teachers with more than 3 years of experience

Yes: Same principal for the last 3 years?

School website: www.thecottonwoodschool.org





The Ivy School

Grades: K-8

503-288-8553 | 5420 N. Interstate, Portland 97217



STUDENTS WE SERVE^

296 Student Enrollment

^Student enrollment as of October 1, 2019

DEMOGRAPHICS

American Indian/Alaska Native

Students: 1% Teachers: 0%

Asian

Students: 2% Teachers: 0%

Black/African American

Students: 4% Teachers: 9%

Hispanic/Latino

Students: 11% Teachers: 9%

Multiracial

Students: **7%** Teachers: **0%**

Native Hawaiian/Pacific Islander

Students: <1% Teachers: 0%

White

Students: **75%** Teachers: **82%**

INTRODUCTION

The At-A-Glance School and District profiles tell a story about Oregon's schools and districts. This year's profiles do not include statewide assessments data, class size data, or attendance data as a result of the necessary statewide school closures and the implementation of Distance Learning for All. The profiles present all available data not impacted by the state's response to COVID-19.

REQUIRED VACCINATIONS

68%

OUR STAFF (ROUNDED FTE)

9 Teachers

7 Educational assistants

O Counselors/Psychologists

68% Average Teacher retention rate

71% of licensed teachers with more than 3 years of experience

No: Same principal for the last 3 years?

School website: www.theivyschool.org

