Creating an Email Account Using Gmail by Google

Using a Mobile Device

Accessing the Internet

- ➤Open a web browser
 - ➤ Such as:
 - ➤ Internet Explorer
 - > Firefox
 - **>** Safari
 - ➤ Google Chrome
 - > etc.

Locating Gmail

- ➤Go to the search bar
- ➤Type <u>www.gmail.com</u>
- > Press the Go or Arrow button

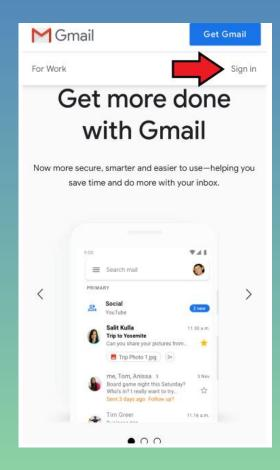
Q Search or enter website name



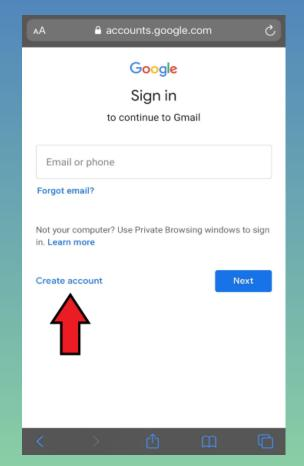


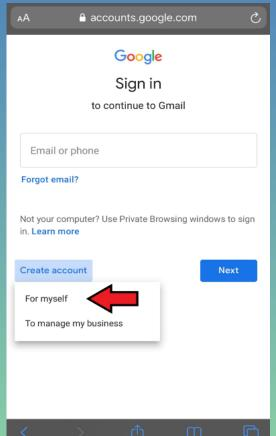
Creating an Account

➤ Click Sign in to create account

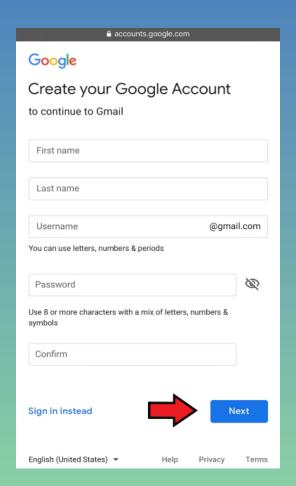


- ➤ Click Create account
- ➤ Click For myself

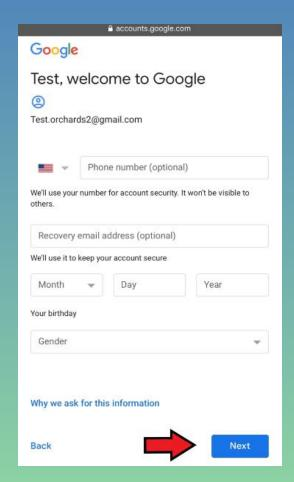




- Enter your information in the boxes
- **≻**Click Next



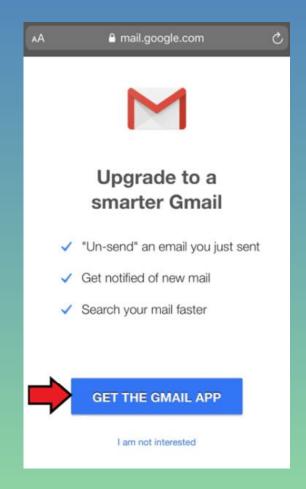
- Enter additional information in the boxes
- **≻**Click Next



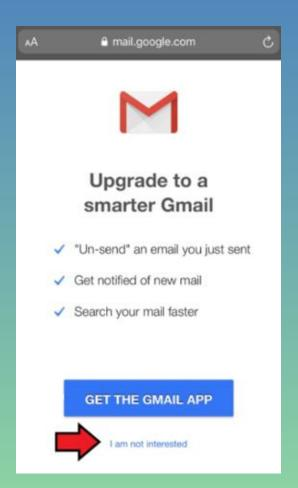
- ➤ Read the Privacy and Terms
 - ➤ Scroll to the bottom of the page
- ➤ Click I agree



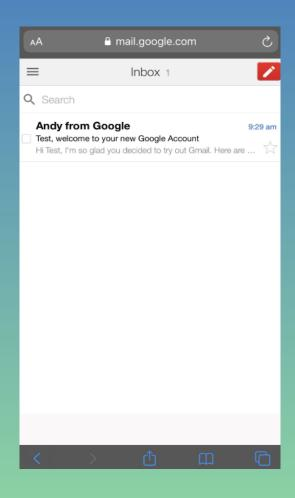
- ➤ To get the Gmail Application
 - ➤ Click GET THE GMAIL APP
 - ➤ Will be taken to application store
 - ➤ Download the Application



- ➤ To not get the Gmail Application
 - ➤ Click I am not interested



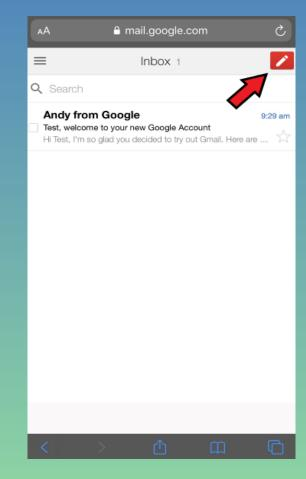
Main/Inbox Screen



Sending/Receiving/Replying to Emails

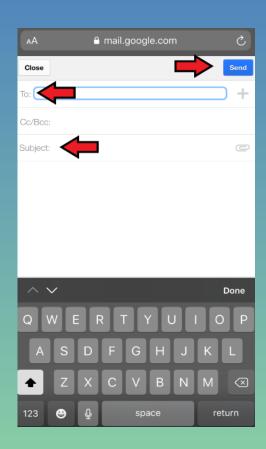
Sending an Email

- ➤On Inbox screen
 - ➤ Click Compose button



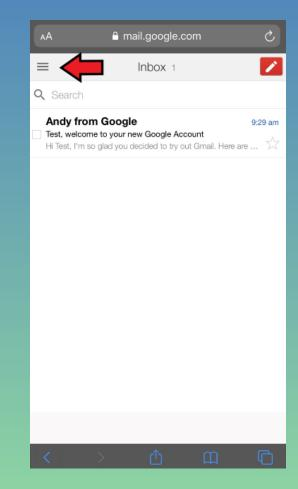
Sending an Email (continued)

- ➤ New message screen will appear
- Fill in the boxes
 - ➤ To -Address email will be sent to
 - ➤ Subject Title of email
 - ➤ Enter message below Subject box
- **≻**Click Send



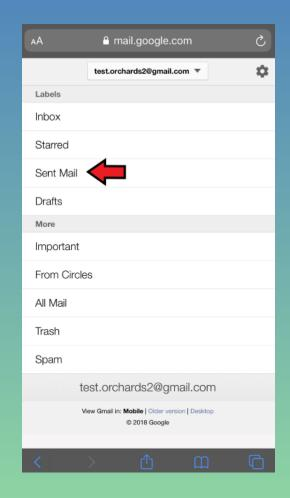
Viewing Sent Emails

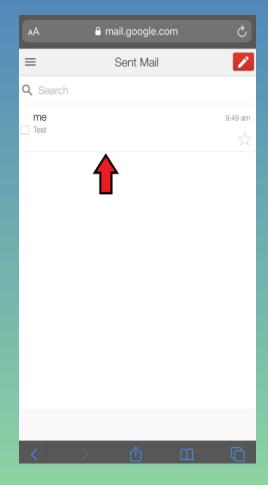
➤ Click Menu button on Inbox screen



Viewing Sent Emails (continued)

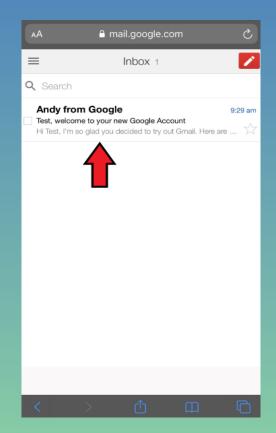
- ➤ Click Sent Mail
 - > Click on the sent email

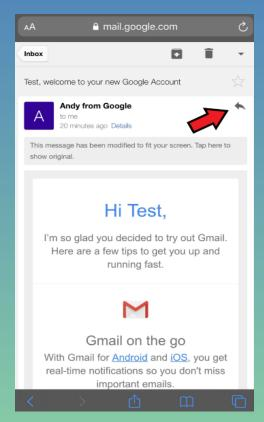




Viewing/Replying to an Email

- ➤ Viewing an email in your inbox
 - ➤ Click on an email
 - > The message will open
- ➤ While viewing the message
 - ➤ Click Reply button shown by arrow

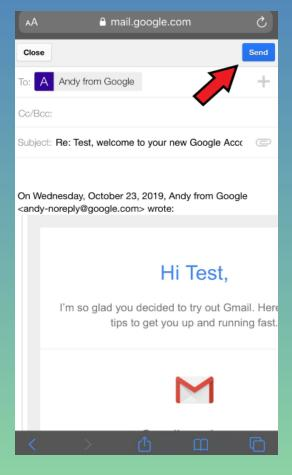




Viewing/Replying to an Email (continued)

- ➤ Click on Reply
 - ➤ Type your message
- **≻**Click Send





Logging In and Out of Gmail

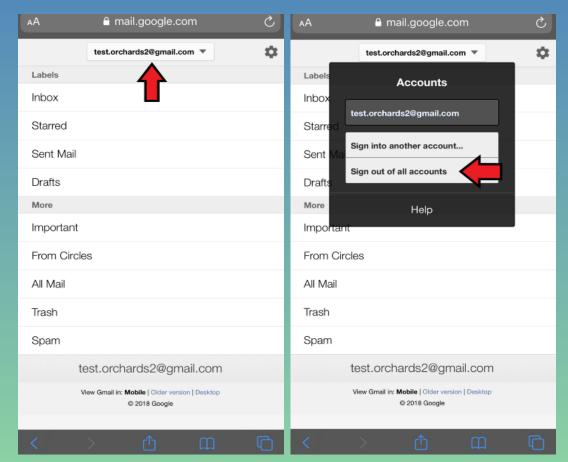
Logging Out of Gmail

Click the Menu button



Logging out of Gmail (continued)

- ➤ Click on email address drop-down
- ➤ Click Sign out of all accounts



Logging In-After Account was Created

- ➤Go to <u>www.gmail.com</u>
- ➤ Click on your email account
- >Enter your password
- **≻**Click Next
 - > This takes you to your Inbox

