Oregon Acute Care Hospitals Financial and Utilization Trends

4th Quarter 2017
Presented September 2018

Oregon Health Authority
Health Policy & Analytics Division
Office of Health Analytics





TABLE OF CONTENTS

About This Report	. 3
Hospital Types	. 4
Executive Summary	. 5
Year-End Overview: Long-Term Trends6–	-9
Fourth Quarter Details	10
Net Patient Revenue	11
Operating Expense	12
Operating Margin1	13
Total Margin1	14
Charity Care1	15
Bad Debt	16
Uncompensated Care	17
Payer Mix1	18
Inpatient Discharges	19
Emergency Department Visits2	20
Outpatient Surgeries2	21
Appendix — Hospital Category Definitions2	22
Appendix — Hospital List by Category2	23
Appendix — Data Property Comparisons2	24
Appendix — Notes	25
Appendix — Detailed Data by Hospital2	26

ABOUT THIS REPORT

Hospitals play an important role in the health care system, both as institutions that provide medical, surgical, and nursing care around the clock, and as employers, research institutions, and centers to train the health care workforce. According to Centers for Medicare and Medicaid Services reporting, hospital care accounts for over 30% of all health care spending in the United States each year. As Oregon continues its large-scale health care transformation efforts, tracking costs and utilization of hospitals is an important part of monitoring the impact of these efforts.

This report depicts financial and utilization information for Oregon's acute care inpatient hospitals. Nine quarters of data are presented. The report compares the most recent quarter's data with like quarters from previous years. As hospital trends are affected by seasonal variations, more attention should be placed on longer term trends rather than quarter-to-quarter variation.

The data source for this report is Databank. Databank is a database of self-reported financial and utilization information. Hospitals submit Databank data to the Oregon Health Authority on a quarterly basis. This report is not intended to substitute for audited financial statements. A comparison table highlighting some key differences between these data sources may be found in the Appendix.

Historically Kaiser hospitals have not reported financial data to Databank, and have therefore been excluded from the financial measures detailed in this report. However, Kaiser recently began submitting financial data, which will be incorporated into this report's financial summaries beginning with the first quarter of 2018. Kaiser hospitals will continue to submit utilization data as usual.

Please direct questions or comments about this report to:

Steven Ranzoni, MPH
Hospital Policy Adviser
Oregon Health Authority
Office of Health Analytics
Stacey Schubert, MPH
Research and Data Manager
Oregon Health Authority
Office of Health Analytics

steven.ranzoni@dhsoha.state.or.us stacey.s.schubert@dhsoha.state.or.us

Access datasets and find information about Databank at:

http://www.oregon.gov/oha/HPA/ANALYTICS/Pages/Hospital-Reporting.aspx

HOSPITAL TYPES

Hospital data are presented in four categories: All hospitals, DRG hospitals, Type A hospitals and Type B hospitals. Definitions, details and a map of their respective locations are displayed below.



All hospitals: There are 60 acute care inpatient hospitals in Oregon, excluding federal hospitals and long term care and rehabilitation facilities. Hospitals are grouped into three categories: DRG, Type A and Type B.



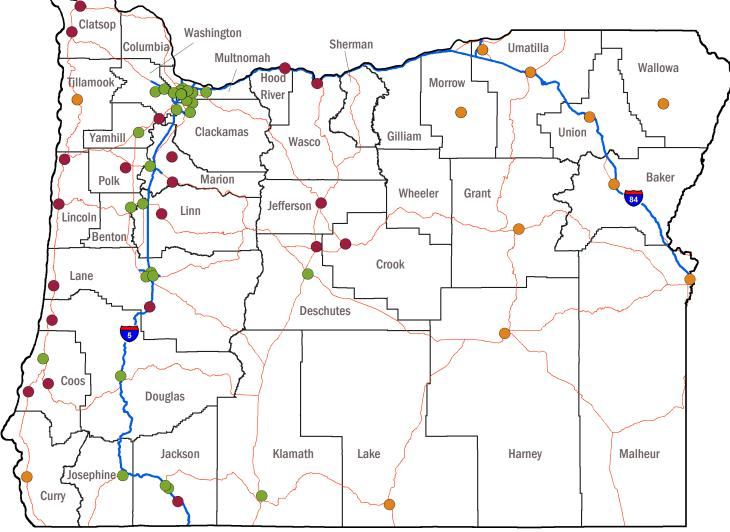
There are 28 **DRG hospitals** in Oregon. These are typically large, urban hospitals that receive payments based on the prospective Diagnostic Related Group (DRG) system.



There are 12 **Type A** hospitals in Oregon. These hospitals are small (fewer than 50 beds) and are located more than 30 miles from another hospital.



There are 20 **Type B** hospitals in Oregon. These hospitals are small (fewer than 50 beds) and are located within 30 miles of another hospital.



A complete list of all hospitals and their individual performances can be found in the Appendix.

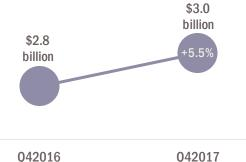
Sources: Hospital graphics by Flaticon (www.flaticon.com). State graphic by Alec Dhuse (www.thenounproject.com)

EXECUTIVE SUMMARY

In the fourth quarter of 2017 total statewide net patient revenue increased more sharply than operating expense for the first time in two years. Net patient revenue increased 5.5% compared with the fourth quarter of 2016, while operating expense increased just 4.5% in the same period. However, due to the historic trend, statewide total operating expense remained approximately \$65.5 million higher than net patient revenue in the fourth quarter of 2017.

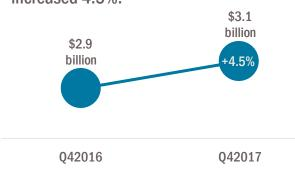
Statewide utilization measures were all up slightly in the fourth quarter of 2017. Hospital emergency department visits increased 0.2% compared with the fourth quarter of 2016, but emergency departments have seen almost 16,000 fewer patients in 2017 compared with the previous year due to decreased utilization in the first two quarters.

1 Total net patient revenue rose 5.5%.



In the fourth quarter of 2017, statewide total net patient revenue climbed 5.5% (to \$3.0 billion) compared with the same quarter in 2016.

2 Total statewide operating expense increased 4.5%.



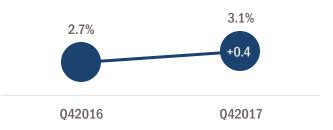
In the fourth quarter of 2017, statewide total operating expense increased by more than \$131 million compared with the fourth of 2016.

3 Emergency department visits increased slightly.



In the fourth quarter of 2017, there were 659 more visits to the emergency department statewide than during the fourth quarter of 2016. Year to date, emergency department visits are much lower than 2016 due to decreased utilization during the first two quarters.

Uncompensated care as a percent of gross patient revenue increased 0.4 percentage points.



In the fourth quarter of 2017, statewide median uncompensated care as a percent of gross patient revenue rose slightly compared with the fourth quarter of 2016.

2017

YEAR-END OVERVIEW

Long-Term Trends

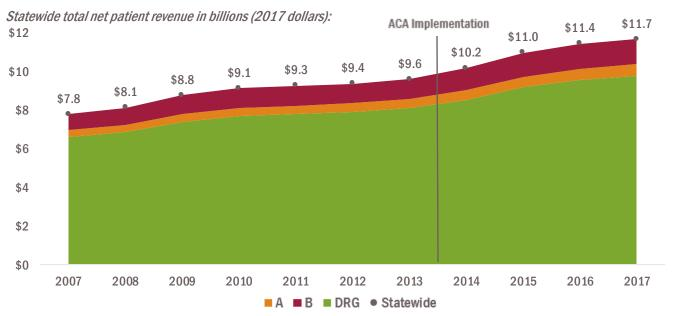
The following three pages examine long-term trends for some highlighted financial and utilization measures in Oregon. The implementation of the Affordable Care Act in 2014 had a large impact on many of these measures. Graphs on the following pages examine annual data going back to 2007.



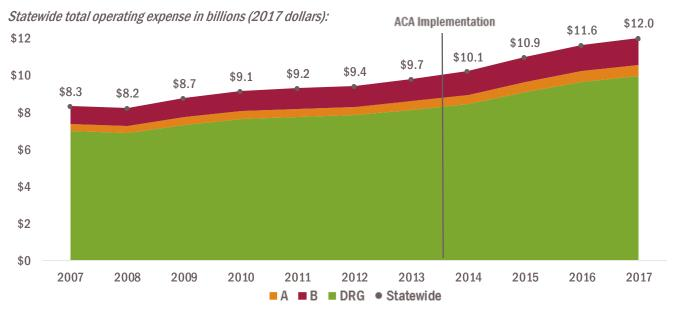
LONG-TERM TRENDS: YEAR-END OVERVIEW

Statewide total net patient revenue and operating expense have both climbed steadily over the last ten years. Net patient revenue grew at a compound annual growth rate of 3.5% from 2007 to 2013, and 4.8% from 2014 to 2017. The implementation of the ACA had a greater impact on operating expense, which grew at a compound annual growth rate of 2.7% from 2007 to 2013, and 5.7% from 2014 to 2017. Revenue and expense figures have been adjusted for inflation using the Consumer Price Index (Bureau of Labor Statistics (U.S.). Consumer Price Index [Internet]. Washington (DC): United States Department of Labor; [cited 2018 Sept 4]. Available from: https://www.bls.gov/cpi/.) The compounded annual growth rate is calculated using inflation adjusted values.

The compounded annual growth rate for total statewide net patient revenue was 3.5% prior to ACA implementation, and increased to 4.8% after implementation.



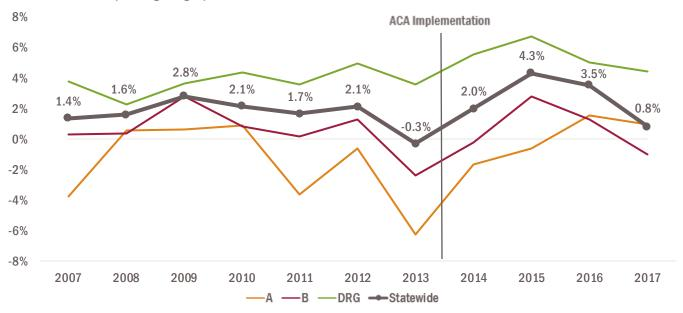
The compounded annual growth rate for total statewide operating expense was 2.7% prior to ACA implementation, and increased to 5.7% after implementation.



LONG-TERM TRENDS: YEAR-END OVERVIEW (CONT.)

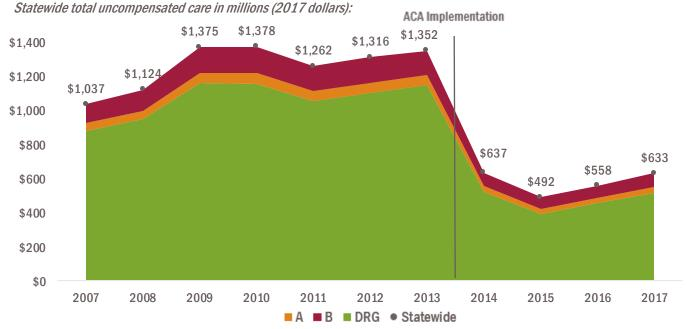
3 Statewide median operating margin increased rapidly in 2014 and 2015, but has fallen again in the last two years.

Statewide median operating margin percent:



Statewide median operating margin dipped below zero in 2013 before making sharp gains in 2014 and 2015. When an individual hospital reports a negative operating margin this indicates that hospital is operating at a loss. A statewide median operating margin below zero is cause for concern for hospitals' financial health. Following the implementation of the ACA statewide median operating margin increased rapidly, but has fallen again in the last year.

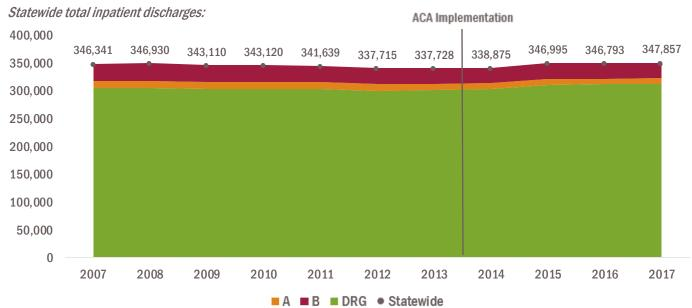
Total statewide uncompensated care has risen slightly in the last two years, but is still only about half what it was prior to ACA implementation.



Total statewide uncompensated care dropped sharply in 2014 following the implementation of the ACA. Uncompensated care increased slightly in recent years, but remains far lower than amounts reported prior to 2014. Figures adjusted for inflation.

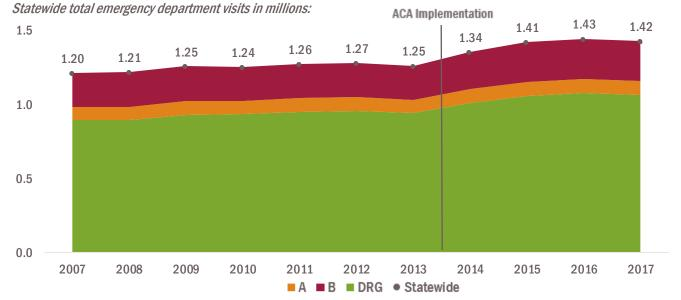
LONG-TERM TRENDS: YEAR-END OVERVIEW (CONT.)

A count of total statewide inpatient discharges has remained relatively consistent over the last ten years.



The total number of statewide inpatient discharges has fluctuated less over the past decade than many of the other summary measures examined here. The lowest number of inpatient discharges reported in the last decade was in 2012, with 337,715 discharges. 2017 represents a ten-year high for total inpatient discharges, with 347,857 discharges reported. There was a slight downward trend from 2007 through 2013, with an uptick following the implementation of the ACA. 2015 saw the greatest relative growth by far, with a 2.4% increase compared with 2014.

6 Total statewide emergency department visits grew following ACA implementation, but have slowed in the last year.



Statewide emergency department visits experienced rapid growth following the implementation of the ACA. 2014 saw the greatest relative growth in the last decade, a 7.4% increase compared with 2013. 2017 is the first year since implementation that ED utilization has fallen, with a 1.1% decrease compared with 2016.

2017

FOURTH QUARTER DETAILS

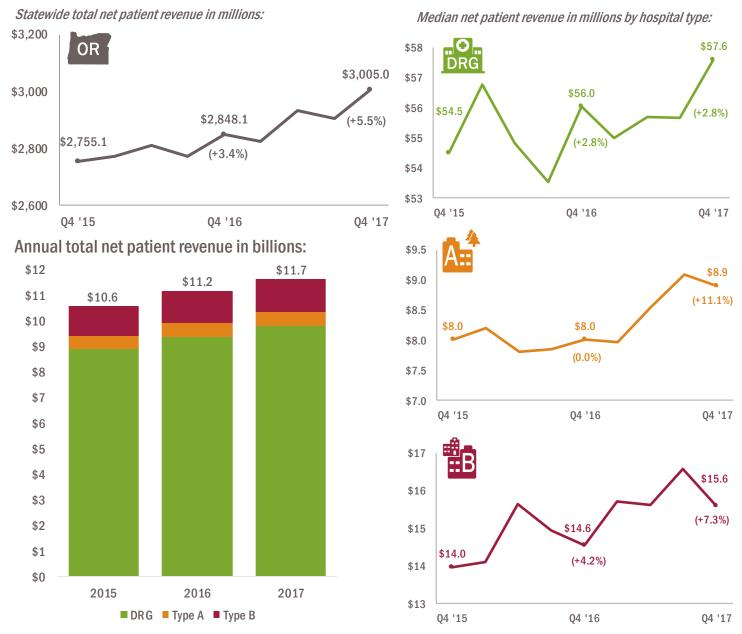
The following pages present detailed data focused on the fourth quarter of 2017. The report compares the most recent quarter's data with like quarters from previous years. As hospital trends are affected by seasonal variations, more attention should be placed on longer term trends rather than quarter-to-quarter variation.



NET PATIENT REVENUE

In the fourth quarter of 2017, statewide total net patient revenue rose by 5.5% compared with the fourth quarter of 2016. Median net patient revenue increased among all three hospital types: by 11.1% among Type A hospitals, 7.3% among Type B hospitals and 2.8% among DRG hospitals. Total annual net patient revenue increased by \$470 million in 2017 compared with the previous year. Kaiser recently began submitting financial data to Databank, which will be incorporated into this report beginning in 2018, but is not currently represented in the figures on this page.

Statewide total net patient revenue increased 5.5% when compared with Q4 2016.

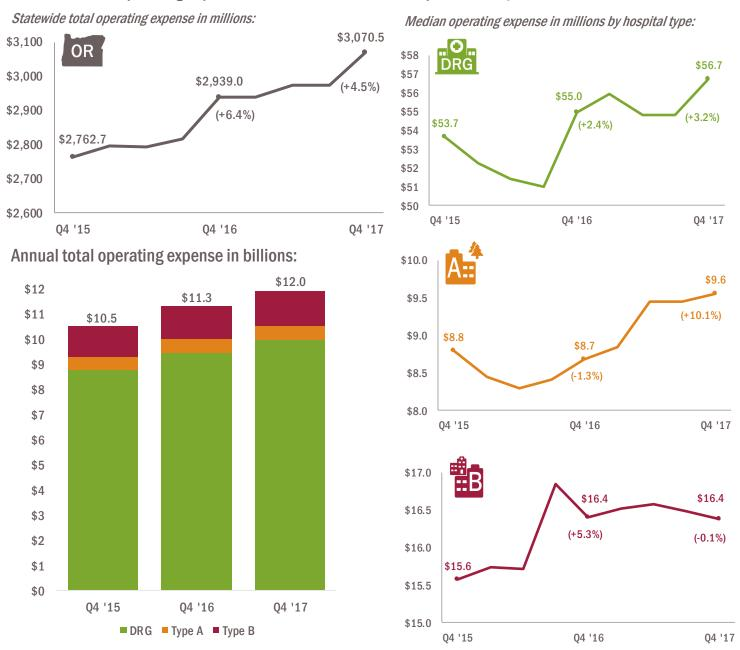


Net patient revenue is the amount a hospital expects to receive for services after accounting for contractual allowances to third party payers and for uncompensated care. This includes payments made for providing health care, such as surgeries, emergency services, lab tests, imaging, etc. Net patient revenue is calculated by taking the total amount of money billed for patient care (gross patient revenue) and subtracting uncompensated care and contractual amounts.

OPERATING EXPENSE

Annual total operating expense for 2017 was \$12.0 billion, exceeding net patient revenue for the year by \$288 million. In the fourth quarter of 2017, statewide total operating expense increased 4.5% compared with the fourth quarter of 2016. Statewide annual total operating expense increased by \$611 million compared with 2016. Median operating expense increased among Type A and DRG hospitals, by 10.1% and 3.2% respectively, but fell slightly among Type B hospitals. Kaiser recently began submitting financial data to Databank, which will be incorporated into this report beginning in 2018, but is not currently represented in the figures on this page.

Statewide total operating expense increased 4.5% when compared with Q4 2016.

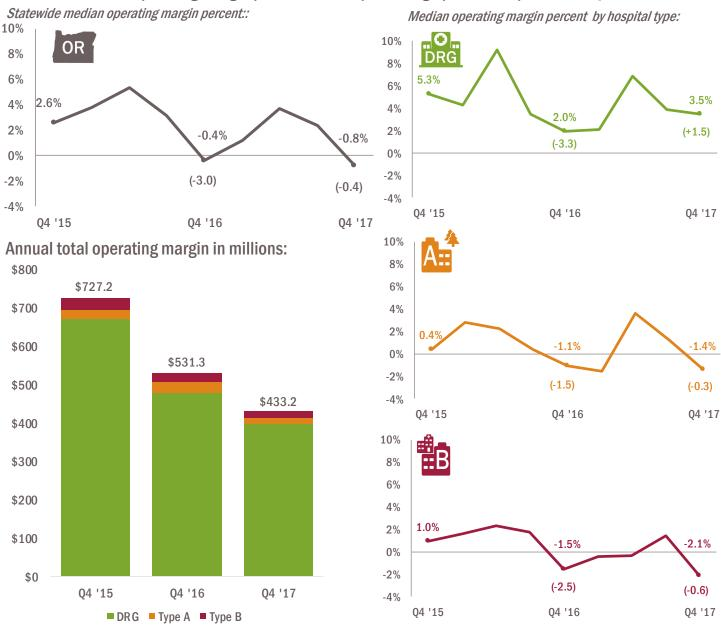


Operating expense is the sum of all expenses incurred for the purpose of operating a hospital. These include salary and benefit expenses, medical and office supplies, facility and depreciation costs. Expenses are accounted on an accrual basis, meaning it is recorded as the expense occurs, not when the expense is actually paid.

OPERATING MARGIN

In the fourth quarter of 2017, statewide median operating margin fell 0.4 percentage points compared with the fourth quarter of 2016. Type A and B hospitals saw decreases in median operating margin, of 0.3 and 0.6 percentage points, respectively. Median operating margin rose 1.5 percentage points among DRG hospitals. Oregon hospitals had \$433 million in operating margin in 2017, a decline of \$98 million compared with the previous year. These decreases in operating margin were driven by operating expenses increasing more quickly than net patient revenue. Kaiser recently began submitting financial data to Databank, which will be incorporated into this report beginning in 2018, but is not currently represented in the figures on this page.

Statewide median operating margin percent fell 0.4 percentage points compared with Q4 2016.



Operating margin is calculated as a ratio of operating revenue minus operating expenses divided by operating revenue. Operating revenue includes net patient revenue as well as revenue from other non-patient hospital services, such as cafeteria sales. Operating expenses are the expenses associated with running a hospital, such as supplies, salaries, rentals, professional fees, and insurance. A positive operating margin means that the hospital is making a profit, while a negative margin means the hospital is operating at a loss.

TOTAL MARGIN

In the fourth quarter of 2017, statewide median total margin remained flat compared with the fourth quarter of 2016. Median total margin increased among DRG and Type A hospitals, by 2.7 and 0.6 percentage points respectively, while it fell 3.2 percentage points among Type B hospitals. Annual total margin increased by \$49 million in 2017 compared with the previous year. Kaiser recently began submitting financial data to Databank, which will be incorporated into this report beginning in 2018, but is not currently represented in the figures on this page.

Statewide median total margin percent was flat compared with Q4 2016.

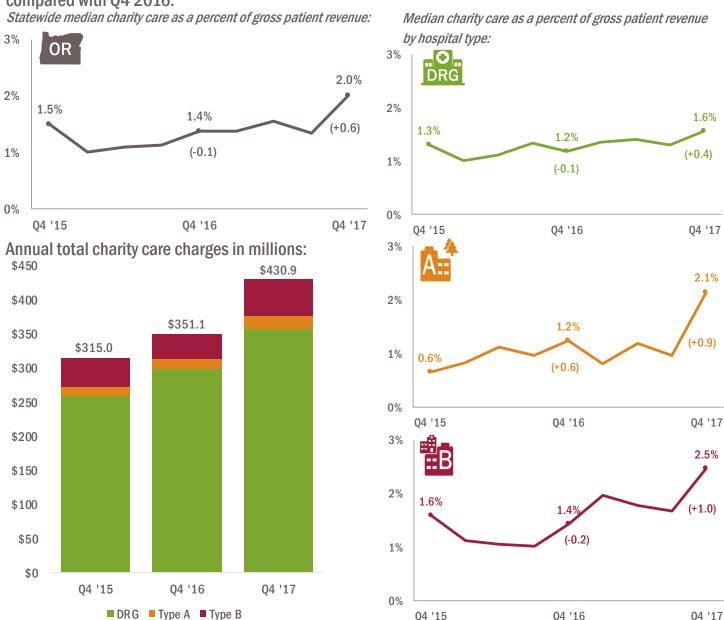


Total margin compares revenue and expenses from all sources, including investments, tax subsidies, and operations. It is calculated by dividing all sources of income by all expenses. The total margin includes revenue from sources not related to patient care or hospital operation. Therefore, a hospital with a negative operating margin could still have a positive total margin and be profitable overall despite hospital services operating at a loss.

CHARITY CARE

In the fourth quarter of 2017, statewide median charity care as a percent of gross patient revenue increased 0.6 percentage points compared with the fourth quarter of 2016. Although it remains low compared with spending prior to the implementation of the ACA, total reported charity care charges have grown sharply year over year due primarily to annual increases in gross charges, an expansion in charity care criteria, and some changes to the way hospitals identify patients eligible for charity care. In late 2015, Oregon hospitals announced a voluntary commitment to provide charity care to patients earning up to 200% of the federal poverty level. In recent years, some hospitals have also made changes to their methods for identifying patients eligible for charity care, shifting some bad debt charges to charity care. Kaiser recently began submitting financial data to Databank, which will be incorporated into this report beginning in 2018, but is not currently represented in the figures on this page.

Statewide median charity care as a percent of gross patient revenue increased 0.6 percentage points compared with Q4 2016.

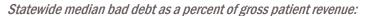


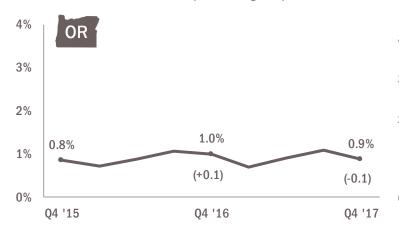
Charity care includes services that are provided for free or at a reduced cost to eligible patients. Each hospital or health system determines its own criteria for providing charity care based on factors such as income, employment status, or alternative sources of funds. The value of charity care is based on a hospital's full established charges and may be equal to the full charge or any portion of it the hospital elects to provide for free. Charity care is expressed here as percent of gross patient revenue.

BAD DEBT

In the fourth quarter of 2017, median bad debt as a percent of gross patient revenue fell slightly at the state level. Total annual bad debt charges increased \$6.5 million in 2017 compared with the previous year. Like charity care, bad debt remains low compared with such spending prior to the implementation of the ACA. In recent years, some hospitals have made changes to their methods for identifying patients eligible for charity care, shifting some bad debt charges to charity care. Kaiser recently began submitting financial data to Databank, which will be incorporated into this report beginning in 2018, but is not currently represented in the figures on this page.

Statewide median bad debt percent fell slightly compared with Q4 2016.



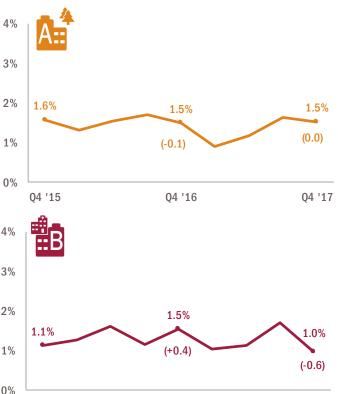


Median bad debt as a percent of gross patient revenue by hospital type:



Annual total bad debt charges in millions: \$250





04 '16

Bad debt occurs when patients do not pay all or part of their bill for services. It is an unpaid bill for care, based on a hospital's full established charges, for which a hospital expects payment but is unable to collect. Bad debt can include unpaid components of the total bill such as co-payments and co-insurance. Like charity care, bad debt is expressed here as a percent of gross patient revenue.

Q4 '15

Q4 '17

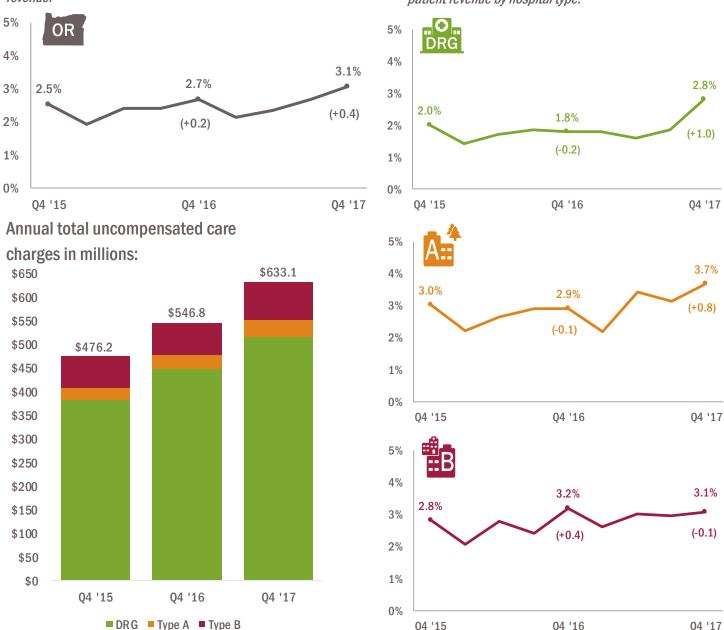
UNCOMPENSATED CARE

In the fourth quarter of 2017, statewide median uncompensated care as a percent of gross patient revenue increased by 0.4 percentage points compared with the fourth quarter of 2016. Total annual uncompensated care charges increased \$86.3 million in 2017 compared with the previous year. Uncompensated care as a percentage of gross patient revenue remains low while total charges have increased due to year over year increases in gross charges. Like charity care and bad debt, uncompensated care amounts remain low compared with such spending prior to the implementation of the ACA. Kaiser recently began submitting financial data to Databank, which will be incorporated into this report beginning in 2018, but is not currently represented in the figures on this page.

Statewide median uncompensated care increased slightly compared with Q4 2016.

Statewide median uncompensated care as a percent of gross patient revenue:

Median uncompensated care as a percent of gross patient revenue by hospital type:



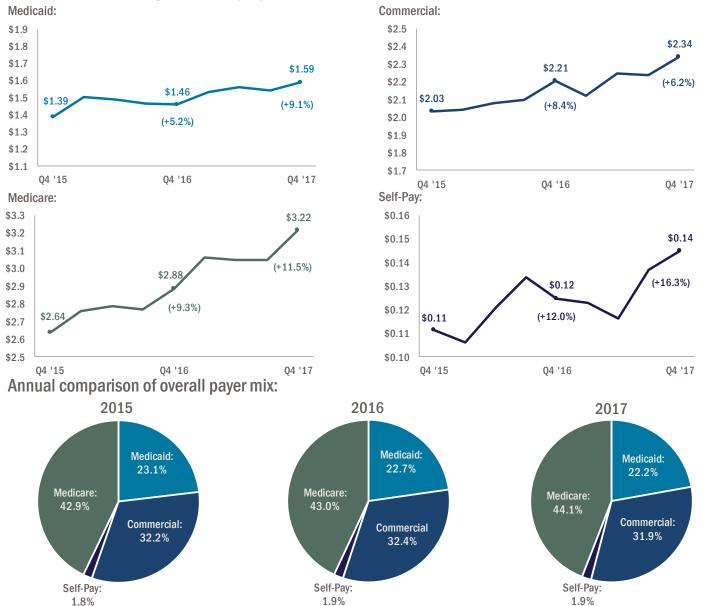
Uncompensated care is the total of charity care and bad debt charges. It measures the total value of care, based on established charges, that a hospital provides without receiving payment. Because it represents care provided without reimbursement, uncompensated care can directly affect revenue and margin numbers.

PAYER MIX

In the fourth quarter of 2017, gross charges to all four payer types increased. Self-pay charges saw the largest relative growth, with a 16.3% year over year increase. Year to date payer mix has remained relatively consistent over the last three years. Medicaid charges accounted for 22.7% of total hospital charges in 2016, but fell 0.5 percentage points to account for 22.2% of total charges in 2017. Commercial charges declined similarly, while Medicare's proportional share of total charges increased by 1.1 percentage points. These increases to Medicare charges are unsurprising as a generation of baby boomers ages into Medicare. Oregon's 65 and over population increased by 29,000 between July 2016 and July 2017. Kaiser recently began submitting financial data to Databank, which will be incorporated into this report beginning in 2018, but is not currently represented in the figures on this page.

Gross charges to all four payer types payers increased compared with Q4 2016.

Total statewide patient charges in billions by payer:

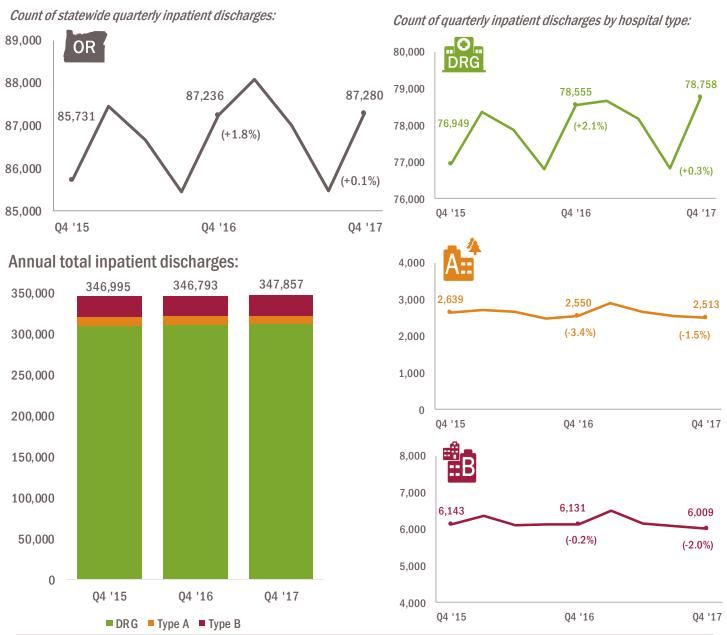


Total charges are the charges billed to each category of payer, or the entity that assumes the majority of the financial responsibility for the hospital bill. **Payer mix** is the share of hospital charges attributed to different payers. It is calculated by dividing a payer's total charges by the total charges made to all payers. This report includes four broad payer categories: Medicaid, Medicare, commercial, and self-pay. Since each payer reimburses hospitals at different rates, the payer mix can provide insight into hospitals' larger financial performances.

INPATIENT DISCHARGES

In the fourth quarter of 2017, statewide inpatient discharges increased slightly compared with the fourth quarter of 2016. Inpatient discharges increased 0.3% among DRG hospitals, while falling 1.5% among Type A hospitals and 2.0% among Type B hospitals. Total annual inpatient discharges increased 0.3% in 2017, but this growth falls below statewide population growth. Oregon's population grew 1.6% between July 2016 and July 2017.³

Statewide inpatient discharges increased slightly compared with Q4 2016.

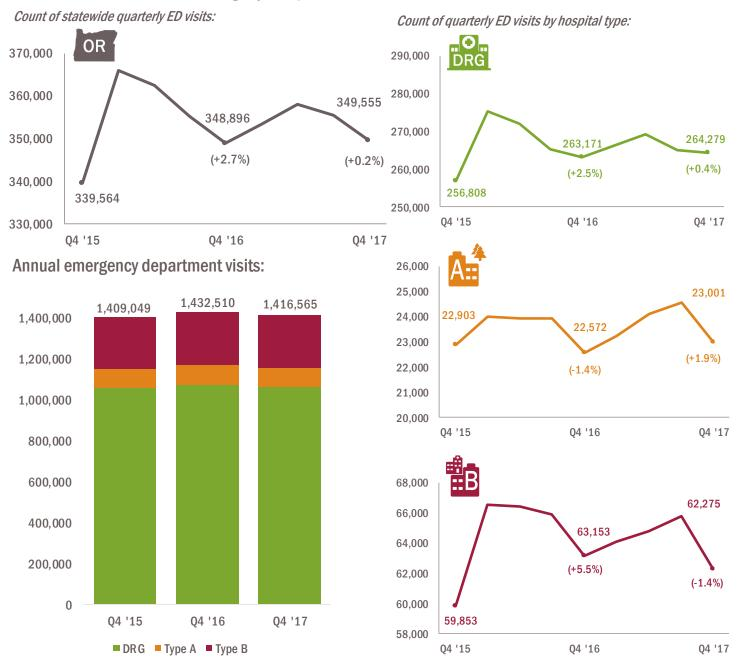


Inpatient discharge occurs when a patient is formally released from the hospital after being admitted and lodged for at least 24 hours. This report represents Inpatient Discharges as a count of hospitalizations. It is not a count of unique individuals, however, as a single person can be admitted to the hospital multiple times in a year. Inpatient discharges are acute care only and do not count rehabilitation, long term care or specialized psychiatric care.

EMERGENCY DEPARTMENT VISITS

In the fourth quarter of 2017, statewide emergency department visits rose 0.2% compared with the fourth quarter of 2016. However, total annual emergency department visits declined in 2017 compared with 2016 due to decreased utilization in the first two quarters. DRG and Type A hospitals both saw emergency department utilization rise slightly (by 0.4% and 1.9% respectively) in the fourth quarter of 2017 compared with the same quarter in 2016, while emergency department visits decreased 1.4% among Type B hospitals. Although year over year utilization is up statewide in the fourth quarter, this growth doesn't trend with population growth, which increased 1.6% between July 2016 and July 2017.³

Statewide ED visits increased slightly compared with Q4 2016.

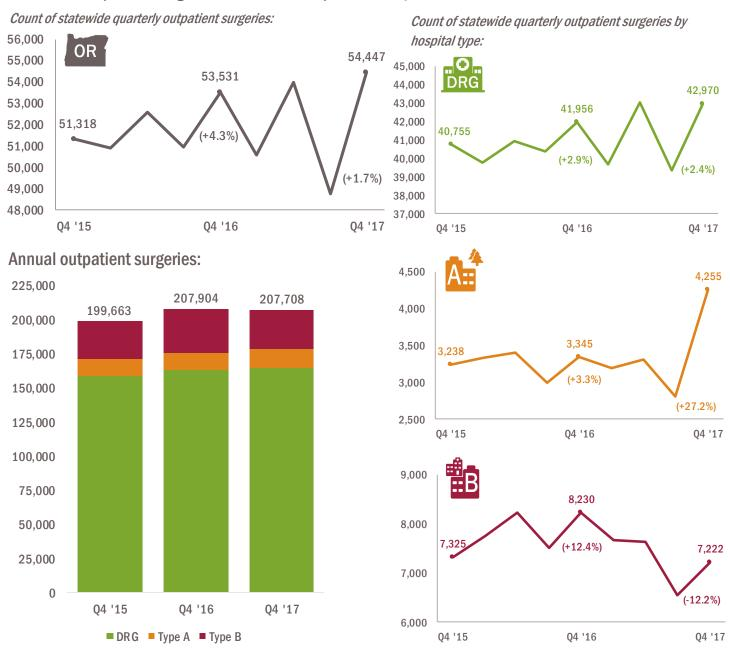


Emergency department visits are reported as the number of visits to a hospital emergency department that do not result in a hospital admission. A person that visits the emergency department and is then admitted is counted as an inpatient discharge. These numbers represent unique visits to the ED, not unique individuals.

OUTPATIENT SURGERIES

In the fourth quarter of 2017, statewide outpatient surgeries increased 1.7% compared with the fourth quarter of 2016. Outpatient surgeries increased 2.4% among DRG hospitals and 27.2% among Type A hospitals, while falling 12.2% among Type B hospitals. The spike in utilization among Type A hospitals is likely a reporting error, and may be attributed to Grand Ronde, which reported a 249% year over year increase in the outpatient surgeries in the fourth quarter of 2017. Total annual outpatient surgeries were down slightly statewide, falling 0.1% compared with 2016, in spite of Oregon's population increase.³

Statewide outpatient surgeries rose 1.7% compared with Q4 2016.



Outpatient surgeries include surgeries performed at the hospital that do not require an overnight stay. These discharges consist primarily of non-emergency, planned services in which the patient is treated and released in the same day. Outpatient surgery numbers do not include standard lab work, clinic visits or most diagnostic imaging work.

APPENDIX—Hospital Category Definitions

This report relies on the three categories previously described (DRG, Type A, and Type B) to group hospitals based on their size and distance from another hospital. All of the 60 acute care inpatient hospitals fall into one (and only one) of these three categories. However, there are several other state and federal designations that can impact a hospital's financial and utilization measures. When hospital categorization tools are expanded, some hospitals may meet criteria to be defined in multiple ways. The following table provides details and definitions for the all such hospital categorizations, as well as counts for the number of each type of hospital in Oregon. These counts are not cumulative, as some hospitals may be categorized in multiple ways. The next page contains a complete list of Oregon's 60 acute care inpatient hospitals by category.

	Designation	Number	Description
	DRG	28	DRG hospitals are typically large urban hospitals that receive standard Medicare
	DNG	20	Diagnostic Related Group (DRG) based reimbursement.
	Type A	12	Type A hospitals are small hospitals (with 50 or fewer beds) that are located
S	турол		more than 30 miles from another hospital.
Oregon Designations	Type B	20	Type B hospitals are small hospitals (with 50 or fewer beds) that are located
igna			within 30 miles of another hospital.
Des	Type C	2	Type C hospitals are rural hospitals with more than 50 beds that are not a
gon			referral center. These hospitals are also uniformly DRG hospitals.
0re			Health district hospitals are hospitals under the control of a formal health
			district. In most cases the controlling entity is the local county government.
	Health District	12	Being a part of a health district allows these hospitals access to additional funds
			from tax sources to contribute to operations. This allows many hospitals to
			continue to operate in rural areas when they otherwise could not afford to do so.
	CAH Critical Access Hospital	25	Critical access hospitals are designated by the Centers for Medicare & Medicaid Services (CMS). This designation impacts the reimbursement hospitals receive from Medicare. There are a number of specific criteria a hospital must meet to be considered a critical access hospital, but in general it must be located in a rural area and serve patients with limited access to other hospitals. In exchange
Federal Designations			for providing additional services that it might not otherwise provide due to cost, Medicare will reimburse the hospital at a higher rate than other hospitals receive for the same services. These services mostly relate to expanded emergency services such as a 24 hour emergency room and ambulance transportation.
Jesig	SCH		Sole community hospitals are rural hospitals located at least 35 miles from
ral	Sole Community Hospital	8	another hospital, in which no more than 25% of Medicare beneficiaries are
eqe-			admitted to other like hospitals.
ш.	RRC		Rural referral centers are hospitals located in a rural area (with a few exceptions)
	Rural Referral Center	8	in which at least 50% of Medicare patients are referrals, and 60% of Medicare
			patients live at least 25 miles away.
	Frontier Hospital	7	Frontier hospitals are hospitals located in a frontier county, defined as a county with a population density of six or fewer people per square mile.
			with a population density of six or fewer people per square mile.
	Non Profit	5.0	State and federal governments grant non-profit status, which exempts hospitals
	Non-Profit	58	from most property and income taxes. Since most hospitals in Oregon are non-
			profit, hospitals with for-profit status are indicated on the following page.

APPENDIX—Hospital List by Category

Facility Name DRD Type A S C S C S C S S C S S S S S S S S S S	7.1. Tarto 17. Troopital alot 6,			n Design	ations			Feder	al Desigr	nations	
Abentis Relicial Center Abanta Relinand Community Hospital Abanta Relicial Center Abanta Relicial Center Bay Area Relicial Center Bay Area Relicial Center Columbia Memodal Hospital Cory General Hospital Abanta Relicial Center Gene General Hospital Abanta Relicial Center Gene General Hospital Abanta Relicial Center Abanta Relicial Center Core Correct Hospital Abanta Relicial Center Core Correct Hospital Abanta Relicial Center Legacy General Hospital Abanta Relicial Center Legacy Short Model Center Leg	Facility Name	DRG	Туре	Туре	Туре		САН			Frontier	
Santer Assistand Community insignated Assistant Rouges Valley Michael a Conter Assistant Rouges Valley Michael a Conter Assistant Rouges Valley Assistant State Valley Val	Adventist Medical Center	√		_		Diotilot				поориш	110111
Asanta Ropes Valley Medical Conterte 18th year New Stephal 18th year New Stephal 18th Year New Stephal 18th Year New Stephal 20th Memorial Respital 20th Memorial Respital 20th Memorial Respital 20th Memorial Respital 20th Year New Stephal 20th Year New Year New Stephal 20th Year New Ste		*		\checkmark				√			
Abante Times Rivers Medical Contert Blow Mountain Hospital Conjuille Valley Hospital Valley Conjuille Valley Conjuille Valley Conjuille Valley Valley Conjuille Valley Valley Conjuille Valley Valley Valley Conjuille Valley V		√		*							
Bay Anse Noorstall Hospital Columbia Memorial Hospital Columbia Memorial Hospital Curry General Hospital Curry Medical Conter Curry General Hospital Curry Gener		√			√						
Bible Mountain Hospital Congulin Valley Hospital Valley Congulin Valley Valley Valley Congulin Valley Valley Congulin Valley Valley Congulin Valle		√						√	√		
Columbia Memorial Hospital Curry General Hospital Curry General Hospital Curry General Hospital Good Samarians Regional Medical Center Good Sampheral Medical Center University Center Homes Potrict Hospital Homes Potrict Hospital Homes Potrict Hospital Homes Potrict Hospital Legics Potral Medical Center Medical Medical Medical Center No Medical Center Medical Medical Medical Center No Medical Center Medical Medical Medical Center No Medical Center N			√			\checkmark	√			√	
Cognible Valley Hospital Cond Semplement Medical Center Good Shephent Medical Center Gond Rond Hospital W				\checkmark			√				
Cours General Hospital Good Samarham Egolom Medical Center Homey District Hospital Homey District Home				√		\checkmark	√				
Good Snepherd Medical Center Grande Rode Hospital Hampy District Hospital Kaiser Sunnyside Medical Center Laker District Hospital Lagery Grander Medical Center Med-Colimbia Medical Center Medical Medical Center Medica			√			√	√				
Good Shepherd Medical Center Good Shepherd Medical Center Homey District Hospital Legacy Condo Samaritan Hospital Legacy Emanuel Medical Center Legacy Good Samaritan Hospital Legacy Emanuel Medical Center Legacy Mount Hood Medical Center Lower Umprasa Mospital Mockarize Williameth Medical Center Lower Umprasa Mospital Mockarize Williameth Medical Center Worty Medical Center W		\checkmark							√		
Grande Ronde Hospital Wall Hammy District Hospital Wall Hammy District Hospital Lake District Hospital Lake District Hospital Lake District Hospital Lagory Famusum Middeal Center Lagory Famusum Middeal Center Lagory Middeal Center Mide Columbia Mideral Center Mide Columbia Mideral Center Mid			✓				√				
Kolser Sunnyside Medical Center Adolew Nestadde Medical Center Legacy Enamele Medical Center Legacy Enamele Medical Center Legacy Enamele Medical Center Legacy Sundards Annabards Hospital Legacy Medical Park Medical Center Legacy Silverton Medical Center Mid-County Impuse Medical Center Will County Impuse Medical Center Will	-		✓				√				
Kaber Wasteld medical Center Lake District Hospital Legacy Foundamie Medical Center Legacy Sould Samartian Hospital Legacy Medical Center Legacy Sould Sould Center Legacy Medical Center Legacy Sould Medical Center Mc Control Medical Center PeaceHealth Cottage Grove Medical Center PeaceHealth Socred Heart Medical Center PeaceHealth Socred Heart Medical Center PeaceHealth Socred Heart Medical Center Providence Mod River Memorial Hospital Providence Medical Center Providence Mindrol Medical Center Providence Nod River Memorial Hospital Providence Nod River Medical Center Providence Nod Riv	·		√			\checkmark	√			√	
Kaiser Westade Medical Center Legacy Good Samarhan Hospital Legacy Emanuel Medical Center Legacy Good Samarhan Hospital Legacy Food Samarhan Hospital Legacy Seven Medical Center Legacy Medical Center Legacy Mount floor Medical Center Legacy Seven Medical Center Lower Umpqua Hospital McCourba Medical Center Lower Umpqua Hospital McCourba Medical Center Mcry Medical Center Mcry Medical Center McCourba Medical Center Will Will McCourba Medical Center Will McCourba Medical Center Will Will McCourba McCourba McCourba		\checkmark									
Legacy Emanuel Medical Center Legacy Mendish Park Medical Center Legacy Mendish Park Medical Center Legacy Sheroth Medical Center Legacy Sheroth Medical Center Legacy Sheroth Medical Center Lower Umpaya Hospital Mercy Medical Center Lower Umpaya Hospital Mercy Medical Center Newbend Mercy Medical Center Newbend Mercy Medical Center Newbend Mercy Medical Center Newbend Mercy Mercy Medical Center Mercy Mercy Medical Center Mercy Mercy Medical Center Mercy Mercy Mercy Medical Center Mercy Merc		✓									
Legacy Emanuel Medical Center Legacy Mendish Park Medical Center Legacy Mendish Park Medical Center Legacy Sheroth Medical Center Legacy Sheroth Medical Center Legacy Sheroth Medical Center Lower Umpaya Hospital Mercy Medical Center Lower Umpaya Hospital Mercy Medical Center Newbend Mercy Medical Center Newbend Mercy Medical Center Newbend Mercy Medical Center Newbend Mercy Mercy Medical Center Mercy Mercy Medical Center Mercy Mercy Medical Center Mercy Mercy Mercy Medical Center Mercy Merc	Lake District Hospital		√			\checkmark	√			√	
Legacy Mount Hood Medical Center Legacy Swerton Medical Center Will Despital McKenzie-Williamette Medical Center Will Columbia Medical Center PeaceHealth Sacred Heart Medical Center-Revebend PeaceHealth Sacred Heart Medical Center Will Despital Heart Sacred Heart Medical Center Providence Nilmantkis Hospital Will Despital Heart Sacred Heart Medical Center Will Despital Heart Sacred Heart S		\checkmark			1			1	1		
Legacy Month OM Medical Center Legacy Silverton Medical Center Legacy Silverton Medical Center Legacy Silverton Medical Center Lower Umpqua Hospital Mercy Medical Center Mercy M		√									
Lagacy Mount Hood Medical Center Lover Umproa Hospital McKenzie-Williamette Medical Center McKenzie-Williamette Medical Center Mid-Columbia Medical Center Mid-Columbia Medical Center Mid-Columbia Medical Center Mid-Columbia Medical Center PacaceHealth Cottage Grow Medical Center PacaceHealth Gottage Grow Medical Center PeaceHealth Sacred Heart Medical Center PeaceHealth Sacred Heart Medical Center - U Providence Mountain Hospital - V Providence Mountain Hospital - V Providence Middical Center Providence Middical Center Providence Seasible Hospital Providence VIII Middical Center Providence Williamette Falls Samartian Hospital Siriners Hospital For Chitcher St Anthony Hospital St Charles - Bedenium St Charles - Bedenium St Charles - Princeville Tillamook Regional Medical Center Mid-Outher Mospital Wallows Memorial Hospital		√									
Legacy Sherton Medical Center Lower Umpqua Hospital McKenzie-Williamette Medical Center Morey Medical Center Morey Medical Center ONSU Hospital McColumbia Medical Center ONSU Hospital PeaceHealth Cottage Grove Medical Center PeaceHealth Cottage Grove Medical Center PeaceHealth Cottage Grove Medical Center PeaceHealth Peace Harbor Medical Center PeaceHealth Sacred Heart Medical Center - Werbend Providence Memorial Hospital - Hepper Providence Memorial Hospital - Werbend Milwaukie Hospital Providence Newberg Medical Center Providence Portland Medical Center Providence Portland Medical Center Providence St Vincent Medical Center Providence St		√									
Lower Umpqua Hospital McKenzie-Willamette Medical Center Mercy Medical Center Mercy Medical Center Mid-Oolumbia Medical Center Mid-Oolumbia Medical Center Mid-Oolumbia Medical Center PeaceHealth Cottage Grove Medical Center PeaceHealth Sacred Heart Medical Center - W PeaceHealth Sacred Heart Medical Center - UD Providence Medical Hospital Providence Heart Medical Center Providence Medical Medical Center Providence Newberg Medical Center Providence Newberg Medical Center Providence Sacial Hospital Providence Structure Medical Center - V Providence Medical Center - Saker City Salant Alphonsus Medical Center - Saker City Salant Alphonsus Medical Center - Ondroi Salant Alphonsus Medical Center - Ondroi Salant Alphonsus Medical Center - V Salant Alphonsus Medical Center - Ondroi Salant Alphonsus Medical Center - V Salant Alphonsus Medical Center - Saker City Salant Alphonsus Medical Center - Saker City Salant Alphonsus Medical Center - V Salant Alphonsus Medical Center - Saker City Salant Alphonsus Medical Center - V Salant Alphon				\checkmark							
McKenzie-Willamette Medical Center Mic-Columbia Medical Center Wick Dospital PeaceHealth Cottage Grove Medical Center PeaceHealth Cottage Grove Medical Center PeaceHealth Peace Harbor Medical Center PeaceHealth Sacred Heart Medical Center-UD Poneer Memorial Hospital - Reppere Providence Medical Center-UD Poneer Memorial Hospital - Reppere Providence Medical Center-UD Providence Newberg Medical Center-UD Providence Newberg Medical Center-UD Providence Styling Medical Center-UD Providence Medical Center-UD Providence Medical Center-UD Providence Styling Medical Center-UD Providence Medical Center-UD Provid				√		\checkmark	√				
Mercy Medical Center Mid-Columbia Medical Center Wide State of the S		√									√
Mid-Columbia Medical Center OHSU Hospital PeaceHealth Ottage Grove Medical Center PeaceHealth Cottage Grove Medical Center PeaceHealth Cottage Grove Medical Center		√			√			√	√		
OHSU Hospital PeaceHealth Cottage Grove Medical Center PeaceHealth Peace Harbor Medical Center PeaceHealth Peace Harbor Medical Center - Riverhood PeaceHealth Sacred Heart Medical Center - Riverhood PeaceHealth Sacred Heart Medical Center - UD Ploneer Memorial Hospital - Heppener Providence How Medical Center - UD Providence How Medical Center - V Providence How Hospital - Heppener Providence Milwaukie Hospital Providence Milwaukie Hospital Providence Seaside Hospital Providence Seaside Hospital Providence Seaside Hospital Providence Seaside Hospital Providence Williametre Falls Saint Alphonsus Medical Center - V Providence Williametre Falls Saint Alphonsus Medical Center - Ortatrio Salem Hospital Samaritan Albary General Hospital Samaritan North Lincoin Hospital Sanaritan Memorial Hospital Sanaritan Memorial Hospital Sanaritan Memorial Hospital Sanaritan North Lincoin Hospital Sanaritan North Lincoin Hospital Sanaritan Memorial Hospital Sanaritan North Lincoin Hospital Sit Charles- Redmond St Charles- Redmond St Charles- Princivile Hilliamonk Regional Medical Center Julily Community Hospital Wallows Memorial Hospital Wallows Memorial Hospital				\checkmark				√	√		
PeaceHealth Cottage Grove Medical Center PeaceHealth Sacred Heart Medical Center - Riverbend PeaceHealth Sacred Heart Medical Center - UD PeaceHealth Sacred Heart Medical Center - UD PeaceHealth Sacred Heart Medical Center - UD Providence Memorial Hospital - Heppner Providence Medorf Medical Center - UD Providence Medical Center Providence Medical Center Providence Medical Center Providence Medical Center Providence Newberg Medical Center Providence Portland Medical Center Providence Portland Medical Center Providence Statistic Hospital Providence St Vincent Medical Center Providence St Vincent Medical Center Providence Williamette Falls Saint Alphonsus Medical Center - Ontario Salem Hospital Samaritan Albany General Hospital Samaritan Lebanon Community Hospital Samaritan Lebanon Community Hospital Samaritan Pacific Communities Hospital Samaritan Pacific Communities Hospital Sanaritan Pacific Communities Hospital Southern Coos Hospital Selector St Charles - Bend St Charles - Redmond St Charles - Redmond St Charles - Redmond Memorial Hospital West Valley Hospital West Valley Hospital West Valley Hospital		√									
PeaceHealth Sacred Heart Medical Center - New Peace Health Sacred Heart Medical Center - UD PeaceHealth Sacred Heart Medical Center - UD Ploneer Memorial Hospital - Heppner Providence Medical Center - UD Providence Medical Center Providence Seaside Hospital Providence				\checkmark			√				
PeaceHealth Sacred Heart Medical Center - Riverbend PeaceHealth Sacred Heart Medical Center - U Powdere Memorial Hospital Heppiner Providence Hood River Memorial Hospital Providence Medical Center Providence Medical Center Providence Medical Center Providence Newberg Medical Center Providence Portland Medical Center Providence Portland Medical Center Providence St Vincent Medical Center Providence St Vincent Medical Center Providence Williamette Falls Saint Alphonsus Medical Center - Ontario Salien Hospital Samaritan Albany General Hospital Samaritan North Lincoln Hospital Samaritan North Lincoln Hospital Samaritan North Lincoln Hospital Samaritan Pacific Community Hospital Samaritan Pocific Community Hospital Sanaritan Momorial Hospital Sanaritan South Lincoln Hospital Sanaritan Momorial Hospital				√			√				
PeaceHealth Sacred Heart Medical Center - UD Pioneer Memorial Hospital - Heppner Providence Memorial Hospital Hospital Providence Medical Center Providence Melikaukie Hospital Providence Melikaukie Hospital Providence Melikaukie Hospital Providence Memorial Mospital Providence Memorial Mospital Providence Memorial Mospital Providence Portland Medical Center Providence Portland Medical Center Providence Seaside Mospital Providence Seaside Mospital Providence Seaside Mospital Providence Williamette Falls Saint Alphonsus Medical Center - Baker City Saint Alphonsus Medical Center - Ontario Salem Hospital Samaritan Albany General Hospital Samaritan North Lincoln Hospital Samaritan North Lincoln Hospital Samaritan Pocific Communitles Hospital Samaritan Pocific Communitles Hospital Samaritan Pocific Communitles Hospital Samaritan Memorial Hospital Sinines Mospital Scholarer Six Anthony Hospital Seasing Medical Center Six Anthony Hospital St Charles - Bend St Charles - Band St Charles - Madras St Charles - Madras St Charles - Princylle Tillamook Regional Medical Center Juality Community Hospital Vallowa Memorial Hospital		√									
Providence Memorial Hospital - Heppner Providence Mod River Memorial Hospital Providence Mod River Memorial Hospital Providence Milwaukie Hospital Providence Milwaukie Hospital Providence Milwaukie Hospital Providence Newberg Medical Center Providence Seaside Hospital Providence Seaside Hospital Providence St Vincent Medical Center Providence St Vincent Medical Center Providence St Vincent Medical Center Providence Willamette Falis Saint Alphonsus Medical Center - Ontario Samaritan Albany General Hospital Samaritan Lebanon Community Hospital Samaritan North Lincoln Hospital Samaritan North Lincoln Hospital Samaritan North Lincoln Hospital Samaritan Pacific Communities Hospital Sanaritan Memorial Hospital Sanaritan Memorial Hospital Soft Charles - Hospital Alphany St Charles - Bend St Charles - Bend St Charles - Pinieville Tillamook Regional Medical Center Tuality Community Hospital Wellow Memorial Hospital Wellow Memorial Hospital Wellow Memorial Hospital		√									
Providence Hood River Memorial Hospital Providence Medford Medical Center Providence Medford Medical Center Providence Newberg Medical Center Providence Newberg Medical Center Providence Seaside Hospital Providence Seaside Hospital Providence St Vincent Medical Center Providence St Vincent Medical Center Providence Williamette Falls Saint Alphonsus Medical Center - Ontario Saint Alphonsus Medical Center - Ontario Salem Hospital Samaritan Albany General Hospital Samaritan Lebanon Community Hospital Samaritan Pacific Communities Hospital Sanaritan Pacific Communities Hospital Sanaritan Memorial Hospital Sky Lakes Medical Center Sky Lakes Medical Center St Charles - Bend St Charles - Bend St Charles - Bend St Charles - Madras St Charles - Redmond St Charles			√			\checkmark	√			\checkmark	
Providence Medford Medical Center Providence Milwaukie Hospital Providence Portland Medical Center Providence Portland Medical Center Providence Portland Medical Center Providence Seaside Hospital Providence St Vincent Medical Center Providence St Vincent Medical Center Providence St Vincent Medical Center Providence Williamette Falls Saint Alphonsus Medical Center- Baker City Saint Alphonsus Medical Center- Ontario Salem Hospital Samaritan Albany General Hospital Samaritan Lebanon Community Hospital Samaritan Lebanon Community Hospital Samaritan Pacific Communities Hospital Samaritan Pacific Communities Hospital Santiam Memorial Hospital Santiam Memorial Hospital St Anthony Hospital St Charles- Bend St Charles- Bend St Charles- Bend St Charles- Bend St Charles- Finewile Illiamook Regional Medical Center Juality Community Hospital Vincent Memorial Hospital				\checkmark			√				
Providence Milwaukie Hospital Providence Newberg Medical Center Providence Portland Medical Center Providence Seaside Hospital Providence Statice Hospital Providence Willamette Falls Providence Will		\checkmark									
Providence Newberg Medical Center Providence Portland Medical Center Providence Staside Hospital Providence St Vincent Medical Center Providence Williamette Falls Saint Alphonsus Medical Center - Baker City Saint Alphonsus Medical Center - Ontario Salem Hospital Samaritan Albary General Hospital Samaritan Lebanon Community Hospital Samaritan Portin Lincoln Hospital Samaritan Portin Lincoln Hospital Samaritan Pospital Semanitan Morth Lincoln Hospital Samaritan Memorial Hospital Shriners Hospital For Children Sky Lakes Medical Center Suthem Coos Hospital & Health Center St Anthony Hospital St Charles - Bend St Charles - Hadron St Charles - Prineville Tillamook Regional Medical Center Tuality Community Hospital West Valley Hospital		√									
Providence Portland Medical Center Providence St Vincent Medical Center Providence St Vincent Medical Center Providence St Vincent Medical Center				\checkmark				√			
Providence Seaside Hospital Providence St Vincent Medical Center Providence Williamette Falls Saint Alphonsus Medical Center - Baker City Saint Alphonsus Medical Center - Ontario Salem Hospital Samaritan Albany General Hospital Samaritan Lebanon Community Hospital Samaritan North Lincoln Hospital Samaritan Pacific Communities Hospital Santian Memorial Hospital Santian Memorial Hospital Santian Memorial Hospital Southern Coos Hospital & Health Center St Charles - Bend St Charles - Bend St Charles - Redmond St Charles - Redmond St Charles - Redmond Wallow Memorial Hospital West Valley Hospital West Valley Hospital		\checkmark									
Providence St Vincent Medical Center Providence Willamette Falls Saint Alphonsus Medical Center - Baker City Saint Alphonsus Medical Center - Ontario Salem Hospital Samaritan Albany General Hospital Samaritan Albany General Hospital Samaritan North Lincoln Hospital Samaritan North Lincoln Hospital Samaritan North Lincoln Hospital Samaritan Memorial Hospital Santiam Memorial Hospital Southern Coos Hospital & Health Center Southern Coos Hospital & Health Center St Charles - Bend St Charles - Bend St Charles - Redmond St Charles - Redmond St Charles - Redmond St Charles - Redmond Memorial Hospital West Valley Hospital West Valley Hospital West Valley Hospital				\checkmark			√				
Providence Willamette Falls Saint Alphonsus Medical Center - Baker City Saint Alphonsus Medical Center - Ontario Samaritan Albany General Hospital Samaritan Albany General Hospital Samaritan Lebanon Community Hospital Samaritan North Lincoln Hospital Samaritan North Lincoln Hospital Samaritan Pacific Communities Hospital Samaritan Memorial Hospital Shriners Hospital for Children Sky Lakes Medical Center Syl Lakes Medical Center Southern Coos Hospital & Health Center St Charles - Bend St Charles - Madras St Charles - Madras St Charles - Redmond St Charles - Redmond St Charles - Prineville Illiamook Regional Medical Center Juality Community Hospital West Valley Hospital		√									
Saint Alphonsus Medical Center - Baker City Saint Alphonsus Medical Center - Ontario Salem Hospital Samaritan Albany General Hospital Samaritan North Lincoln Hospital Samaritan North Lincoln Hospital Samaritan North Lincoln Hospital Santiam Memorial Hospital Santiam Memorial Hospital Southern Coos Hospital & Health Center St Anthony Hospital St Charles - Bend St Charles - Redmond St Charles - Prineville Illamook Regional Medical Center Wallows Memorial Hospital Wallows Memorial Hospital St Charles - Prineville Wallows Memorial Hospital											
Saint Alphonsus Medical Center - Ontario Salem Hospital Samaritan Albany General Hospital Samaritan North Lincoln Hospital Samaritan North Lincoln Hospital Samaritan Pacific Communities Hospital Santiam Memorial Hospital Shriners Hospital for Children Sky Lakes Medical Center Suthern Coos Hospital & Health Center St Anthony Hospital & Health Center St Charles - Bend St Charles - Redmond St Charles - Prineville Illiamook Regional Medical Center Wallowa Memorial Hospital West Valley Hospital V J J J J J J J J J J J J J J J J J J			√				√			√	
Salem Hospital Samaritan Albany General Hospital Samaritan Lebanon Community Hospital Samaritan North Lincoln Hospital Samaritan North Lincoln Hospital Samaritan Pacific Communities Hospital Samaritan Pacific Communities Hospital Santiam Memorial Hospital Santiam Memorial Hospital Striners Hospital for Children Sky Lakes Medical Center Southern Coos Hospital & Health Center St Anthony Hospital St Charles - Bend St Charles - Bend St Charles - Redmond St Charles - Redmond St Charles - Prineville Tillamook Regional Medical Center Wallowa Memorial Hospital Wallowa Memorial Hospital West Valley Hospital	•							√	√	√	
Samaritan Albany General Hospital Samaritan Lebanon Community Hospital Samaritan North Lincoln Hospital Samaritan North Lincoln Hospital Samaritan Pacific Communities Hospital Santiam Memorial Hospital Santiam Memorial Hospital Shriners Hospital for Children Sky Lakes Medical Center Southern Coos Hospital & Health Center St Anthony Hospital St Charles - Bend St Charles - Redmond St Charles - Redmond St Charles - Rejonal Medical Center Tuality Community Hospital West Valley Hospital	•	√									
Samaritan Lebanon Community Hospital Samaritan North Lincoln Hospital Samaritan Pacific Communities Hospital Santiam Memorial Hospital Shriners Hospital for Children Sky Lakes Medical Center Southern Coos Hospital & Health Center St Charles - Bend St Charles - Redmond St Charles - Prineville Tillamook Regional Medical Center Tuality Community Hospital West Valley Hospital	·	√									
Samaritan North Lincoln Hospital Samaritan Pacific Communities Hospital Santiam Memorial Hospital Shriners Hospital for Children Sky Lakes Medical Center Southern Coos Hospital & Health Center St Anthony Hospital St Charles - Bend St Charles - Redmond St Charles - Redmond St Charles - Prineville Tillamook Regional Medical Center Tuality Community Hospital Wallowa Memorial Hospital West Valley Hospital				\checkmark			√				
Samaritan Pacific Communities Hospital Santiam Memorial Hospital Shriners Hospital for Children Sky Lakes Medical Center Southern Coos Hospital & Health Center St Anthony Hospital St Charles - Bend St Charles - Redmond St Charles - Redmond St Charles - Prineville Tillamook Regional Medical Center Tuality Community Hospital Wallowa Memorial Hospital West Valley Hospital						\checkmark					
Santiam Memorial Hospital Shriners Hospital for Children Sky Lakes Medical Center Southern Coos Hospital & Health Center St Anthony Hospital St Charles - Bend St Charles - Redmond St Charles - Prineville Tillamook Regional Medical Center Tuality Community Hospital Wallowa Memorial Hospital West Valley Hospital	•										
Shriners Hospital for Children Sky Lakes Medical Center Southern Coos Hospital & Health Center St Anthony Hospital St Charles - Bend St Charles - Redmond St Charles - Prineville Tillamook Regional Medical Center Tuality Community Hospital Wallowa Memorial Hospital West Valley Hospital											
Sky Lakes Medical Center Southern Coos Hospital & Health Center St Anthony Hospital St Charles - Bend St Charles - Redmond St Charles - Prineville Tillamook Regional Medical Center Tuality Community Hospital Wallowa Memorial Hospital West Valley Hospital	-	√									
Southern Coos Hospital & Health Center St Anthony Hospital St Charles - Bend St Charles - Redmond St Charles - Prineville Tillamook Regional Medical Center Tuality Community Hospital Wallowa Memorial Hospital West Valley Hospital	·							√	√		
St Anthony Hospital St Charles - Bend St Charles - Madras St Charles - Redmond St Charles - Prineville Tillamook Regional Medical Center Tuality Community Hospital Wallowa Memorial Hospital West Valley Hospital				\checkmark		\checkmark	√				
St Charles - Bend St Charles - Madras St Charles - Redmond St Charles - Prineville St Charles - Prineville Tillamook Regional Medical Center Tuality Community Hospital Wallowa Memorial Hospital West Valley Hospital		1	√								
St Charles - Madras St Charles - Redmond St Charles - Prineville St Charles - Prineville Tillamook Regional Medical Center Tuality Community Hospital Wallowa Memorial Hospital West Valley Hospital		√							√		
St Charles - Redmond St Charles - Prineville St Charles - Prineville Tillamook Regional Medical Center Tuality Community Hospital Wallowa Memorial Hospital West Valley Hospital				\checkmark		\checkmark	√				
St Charles - Prineville Tillamook Regional Medical Center Tuality Community Hospital Wallowa Memorial Hospital West Valley Hospital		1						\checkmark	\checkmark		
Tillamook Regional Medical Center Tuality Community Hospital Wallowa Memorial Hospital West Valley Hospital		1	1				√				
Tuality Community Hospital Wallowa Memorial Hospital West Valley Hospital		1	√						1		
Wallowa Memorial Hospital West Valley Hospital West Valley Hospital		\checkmark			1			-	 		
West Valley Hospital ✓ ✓ ✓ ✓ ✓ ✓ ✓ ✓ ✓ ✓ ✓ ✓ ✓ ✓ ✓ ✓ ✓ ✓ ✓			√			√	√		 	√	
		1		\checkmark				 	1		
	Willamette Valley Medical Center	√									√

APPENDIX — Data Property Comparisons

The Oregon Health Authority collects two separate but complementary hospital financial datasets: Audited Financials and Databank. This report uses Databank. These databases contain some of the same data elements, but key differences distinguish them. The following table highlights these differences.

Data Property	Audited Financial	Databank		
Report created	Audited Financial Highlights	Oregon Acute Care Hospitals: Finance and		
Troport oroutou	/ dated i manolal inglinging	Utilization Trends (this report)		
Unit of analysis	Individual hospital	Individual hospital		
	Hospital fiscal year:			
Unit of time for data collection	Oregon hospitals are each on one of four fiscal years	Calendar month		
Data source	Produced by third party accounting	Self-reported on an accrual basis by hospital		
Data Source	and self-reported on FR-3 form	via electronic submissions		
Data submission schedule	Annually: 120 days after close of	Quarterly: Data due to OHA 60 days after the		
Data Submission Schedule	hospital fiscal year	close of each calendar quarter due date		
	The previous fiscal year is available	Quarterly data are available approximately		
Data set availability	in June	three months after the close of each quarter;		
	III Julio	full year data are available in April		
	Yes: Provided as a summary of			
Hospital level data	audited financial statements on	Yes		
	form FR-3			
	Reports a health system wide	Reports only utilization numbers (no financial		
Kaiser data*	audited financial (no hospital level metrics)	data)		
Net Property, Plant and				
Equipment	Yes	No		
4-1	DATA ELEMENTS COLLEC	TED		
		Gross charges, contractual amounts, accounts		
	Only contractual amounts for	receivable and inpatient utilization for		
Payer information	Medicare, Medicaid and Other are	Medicare, Medicaid, Commercial and Self-pay		
	collected on form FR-3	payers		
		Facility payroll, physician payroll, community		
Expense information	Total operating expense,	benefit, supply, depreciation, interest, bad		
	nonoperational loses	debt and other expenses available		
		Inpatient, swing bed, distinct part unit,		
Utilization information	No	outpatient, home health, emergency		
Utilization information	No	department and clinic visits; inpatient		
		discharges available by payer		

^{*} Kaiser has historically been exempted in statute from certain financial reporting requirements, but has recently begun submitting financial data to Databank, which will be incorporated into financial reports in the future.

APPENDIX — Notes

The following appendix pages contain individual hospital results for the measures included in this report. All data, with the exception of payer mix data, are provided as year to date results for the past five years, from 2013 to 2017. Payer mix data are provided as year to date charge totals for each payer type, but only for the year covered in this report.

Historically Kaiser hospitals have not reported financial data to Databank, and have therefore been excluded from the financial measures detailed in this report. However, Kaiser recently began submitting financial data, which will be incorporated into this report's financial summaries beginning in the first quarter of 2018. Kaiser hospitals will continue to submit utilization data as usual. Some information is not available for Kaiser Westside (as it recently opened), and for Shriner's Children's Hospital (as it recently became a DRG hospital).

- 1. Population Research Center (US). Estimates of Broad Age Groups by County 2017 [Internet]. Portland (OR); Portland State University, College of Urban and Public Affairs; [cited 2018 August 31]. Available from: http://www.pdx.edu/prc/population-reports-estimates
- 2. Population Research Center (US). Estimates of Broad Age Groups by County 2016 [Internet]. Portland (OR); Portland State University, College of Urban and Public Affairs; [cited 2018 August 31]. Available from: http://www.pdx.edu/prc/population-reports-estimates
- 3. Population Research Center (US). Certified Population Estimates, July 1, 2017 [Internet]. Portland (OR); Portland State University, College of Urban and Public Affairs; [cited 2018 August 31]. Available from: http://www.pdx.edu/prc/population-reports-estimates

et Patient Revenue - Total Dollar Hospital Name	Q4 2013	Q4 2014	Q4 2015	Q4 2016	Q4 20:
OHSU Hospital	\$1,241,988,671	\$1,347,024,867	\$1,508,543,669	\$1,631,115,435	\$1,727,874,8
Providence St Vincent Med Ctr	\$774,709,663	\$748,621,442	\$781,777,519	\$816,509,893	\$859,031,5
Providence Portland Med Center	\$592,038,363	\$577,241,089	\$649,760,242	\$694,393,122	\$718,077,1
Salem Hospital	\$546,332,665	\$599,585,861	\$638,303,695	\$671,549,844	\$707,146,4
Legacy Emanuel Med Center	\$522,397,879	\$585,647,710	\$606,850,051	\$667,569,139	\$699,902,4
PeaceHealth Sacred Heart Riverbend	\$530,148,707	\$596,661,763	\$614,043,927	\$626,316,723	\$666,538,8
St Charles - Bend	\$403,241,919	\$445,618,135	\$487,153,880	\$516,076,195	\$529,738,
Asante Rogue Med Center	\$370,559,351	\$417,137,110	\$456,002,225	\$473,581,698	\$490,633,
Good Samaritan Regional Med Ctr	\$313,143,090	\$319,229,261	\$363,046,093	\$388,879,012	\$399,454,
Legacy Good Samaritan Med Ctr	\$277,438,643	\$294,575,193	\$320,201,945	\$317,518,271	\$327,420,
Adventist Med Center	\$275,928,663	\$294,984,498	\$286,684,234	\$287,221,392	\$283,328,
Legacy Meridian Park Med Center	\$182,828,988	\$197,800,583	\$219,794,760	\$228,389,368	\$231,708,
Mercy Med Center	\$179,627,487	\$189,918,765	\$210,374,675	\$219,596,707	\$227,485,
Sky Lakes Med Center	\$170,800,352	\$190,701,540	\$207,147,214	\$222,920,421	\$222,902,
McKenzie-Willamette Med Ctr	\$133,654,013	\$149,763,336	\$184,202,535	\$192,918,443	\$202,603,
Legacy Meridian Park Med Center Mercy Med Center Sky Lakes Med Center McKenzie-Willamette Med Ctr Providence Medford Med Center Bay Area Hospital	\$158,118,000	\$167,991,558	\$167,435,209	\$179,401,200	\$195,624,
Bay Area Hospital	\$135,883,821	\$146,681,642	\$159,345,894	\$174,632,046	\$189,405,
Asante Three Rivers Med Center	\$114,411,446	\$136,700,708	\$147,047,808	\$155,853,896	\$173,701,
Tuality Healthcare	\$149,619,895	\$159,383,662	\$157,522,232	\$163,521,491	\$167,076,
Samaritan Albany Hospital	\$143,689,601	\$154,478,119	\$168,822,652	\$157,823,842	\$165,940,
Legacy Mt Hood Med Center	\$113,727,825	\$128,453,803	\$139,344,045	\$146,300,235	\$147,235,
Providence Willamette Falls	\$94,099,141	\$109,092,359	\$118,642,679	\$122,920,737	\$123,921
Willamette Valley Med Ctr	\$94,003,478	\$102,364,613	\$104,800,608	\$106,953,906	\$111,909
PeaceHealth Sacred Heart University	\$86,732,644	\$97,646,028	\$107,949,048	\$106,572,269	\$109,183
Providence Milwaukie Hospital	\$84,623,414	\$86,624,992	\$92,301,636	\$93,813,159	\$100,948
Shriners	\$15,609,320	\$13,686,574	\$12,968,464	\$14,150,240	\$17,147
Kaiser Westside Med Ctr	\$0	\$0	\$0	\$0	
Kaiser Sunnyside Med Center	\$0	\$0	\$0	\$0	
Good Shepherd Med Center	\$75,390,457	\$81,412,946	\$87,042,178	\$86,761,420	\$91,094
Grande Ronde Hospital	\$66,143,802	\$70,327,379	\$76,792,561	\$86,974,768	\$89,139
Tillamook County Gen Hospital	\$53,610,535	\$62,591,148	\$72,426,592	\$76,617,175	\$83,256
St Alphonsus Med Ctr-Ontario	\$56,019,706	\$58,559,947	\$64,679,660	\$67,830,826	\$72,403
St Anthony Hospital	\$50,680,511	\$62,980,645	\$62,611,862	\$69,243,132	\$69,245
St Alphonsus Med Ctr-Ontario St Anthony Hospital Curry General Hospital St Alphonsus Med Ctr-Baker City	\$24,665,291	\$29,797,136	\$33,736,172	\$33,391,308	\$37,720
St Alphonsus Med Ctr-Baker City	\$31,057,148	\$31,962,887	\$29,042,561	\$30,358,785	\$31,302
Lake District Hospital	\$17,717,255	\$19,984,511	\$22,115,375	\$23,496,026	\$26,277
Lake District Hospital Blue Mountain Hospital	\$14,725,735	\$17,029,259	\$19,487,070	\$21,668,503	\$24,046
Wallowa Memorial Hospital	\$16,091,949	\$16,014,119	\$18,768,705	\$20,104,405	\$22,619
Harney District Hospital	\$15,792,038	\$18,791,952	\$20,775,951	\$23,323,044	\$21,152
Pioneer Memorial Heppner	\$7,288,005	\$6,838,732	\$8,319,284	\$8,231,917	\$9,693
Providence Newberg Med Center	\$83,630,000	\$95,188,542	\$104,358,037	\$110,941,056	\$114,275
Samaritan Lebanon Hospital	\$79,157,590	\$89,711,876	\$101,901,353	\$112,526,478	\$113,474
Columbia Memorial Hospital	\$67,712,025	\$76,121,136	\$88,269,237	\$98,801,883	\$112,875
Mid-Columbia Med Center	\$95,699,213	\$105,471,443	\$109,702,337	\$114,936,031	\$107,571
St Charles - Redmond	\$66,547,960	\$76,680,453	\$83,366,605	\$86,735,683	\$89,231
Legacy Silverton Med Ctr	\$90,789,542	\$98,206,512	\$103,715,225	\$110,506,580	\$88,506
Samaritan Pacific Comm Hospital	\$66,800,248	\$72,318,243	\$82,742,634	\$89,704,624	\$87,939
Providence Hood River Hospital	\$67,734,101	\$73,182,163	\$75,260,367	\$83,184,350	\$86,483
PeaceHealth Peace Harbor	\$56,896,441	\$69,099,834	\$70,516,983	\$69,900,943	\$69,265
Providence Hood River Hospital PeaceHealth Peace Harbor Providence Seaside Hospital Ashland Comm Hospital	\$47,703,000	\$50,706,715	\$54,328,837	\$58,624,273	\$65,233
Ashland Comm Hospital	\$43,629,374	\$45,045,991	\$50,082,173	\$58,346,762	\$62,528
Samaritan North Lincoln Hospital	\$43,054,807	\$45,657,149	\$52,162,876	\$57,661,355	\$59,614
Samaritan North Lincoln Hospital Santiam Memorial Hospital St Charles Pringuille	\$34,711,577	\$37,431,343	\$40,940,836	\$46,540,887	\$49,709
St Charles - Prineville	\$26,641,425	\$25,997,108	\$28,766,509	\$31,289,521	\$35,554
PeaceHealth Cottage Grove	\$24,815,132	\$28,203,712	\$28,613,276	\$29,655,113	\$33,069
West Valley Hospital	\$20,155,308	\$23,935,604	\$26,166,580	\$26,342,635	\$27,408
St Charles - Madras	\$23,181,351	\$24,452,913	\$26,989,832	\$27,174,795	\$26,851
Coquille Valley Hospital	\$22,860,975	\$20,931,120	\$20,157,793	\$24,606,989	\$25,038
	¢4E ECO 040	¢10 762 161	\$20,190,116	\$20 827 013	\$22,173
Lower Umpqua Hospital	\$15,562,240	\$18,763,161	\$20,180,116	\$20,837,013	\$22,113

hoi	ating Expense - Total Dollar Ai	mounts (year to dat	e)			
	Hospital Name	Q4 2013	Q4 2014	Q4 2015	Q4 2016	Q4 2017
	OHSU Hospital	\$1,203,908,139	\$1,324,298,545	\$1,453,451,586	\$1,613,662,084	\$1,742,492,22
	Providence St Vincent Med Ctr	\$729,021,000	\$697,877,567	\$730,430,224	\$781,173,187	\$811,242,86
	Providence Portland Med Center	\$645,410,000	\$645,246,113	\$720,454,335	\$781,022,001	\$801,370,90
	Legacy Emanuel Med Center	\$526,261,392	\$569,649,274	\$606,770,095	\$662,250,602	\$735,806,09
	Salem Hospital	\$545,345,894	\$590,101,137	\$629,455,014	\$676,990,625	\$694,368,38
	PeaceHealth Sacred Heart Riverbend	\$492,863,170	\$506,999,760	\$535,557,505	\$577,991,894	\$606,803,25
	St Charles - Bend	\$430,616,779	\$460,033,527	\$512,473,709	\$555,294,714	\$589,957,73
	Asante Rogue Med Center	\$353,278,504	\$381,791,625	\$408,936,701	\$440,625,945	\$474,754,11
	Good Samaritan Regional Med Ctr	\$335,003,220	\$335,792,214	\$369,024,180	\$414,118,060	\$434,150,81
	Adventist Med Center	\$319,343,990	\$347,802,567	\$341,762,143	\$342,436,795	\$349,750,00
40	Legacy Good Samaritan Med Ctr	\$271,910,435	\$284,755,959	\$310,492,894	\$316,643,230	\$318,985,34
픙	Sky Lakes Med Center	\$166,751,196	\$184,078,256	\$201,340,037	\$224,792,072	\$232,692,64
DRG Hospitals	Providence Medford Med Center	\$171,450,000	\$185,530,866	\$198,210,349	\$214,625,844	\$231,396,74
So	Mercy Med Center	\$170,268,100	\$184,560,959	\$199,908,120	\$202,835,021	\$211,988,60
Ĭ	Legacy Meridian Park Med Center	\$166,118,060	\$183,134,428	\$195,472,352	\$203,733,116	\$206,997,97
2	Tuality Healthcare	\$164,027,503	\$174,947,701	\$178,199,149	\$185,653,077	\$191,190,55
lefta	Samaritan Albany Hospital	\$157,947,606	\$162,715,562	\$174,993,090	\$174,431,164	\$189,275,42
	Bay Area Hospital	\$131,408,809	\$142,023,870	\$154,000,214	\$169,311,380	\$178,099,61
	Asante Three Rivers Med Center	\$117,019,715	\$129,459,227	\$141,530,334	\$156,089,361	\$168,169,03
	McKenzie-Willamette Med Ctr	\$120,335,927	\$126,202,417	\$138,241,979	\$150,048,436	\$163,048,17
	Legacy Mt Hood Med Center	\$110,376,379	\$119,705,274	\$132,423,605	\$142,581,053	\$145,021,50
	Providence Willamette Falls	\$96,312,115	\$108,769,082	\$116,515,456	\$125,721,581	\$127,406,53
	PeaceHealth Sacred Heart University	\$92,501,890	\$101,502,990	\$114,403,243	\$117,486,472	\$119,285,78
	Providence Milwaukie Hospital	\$84,981,439	\$90,345,223	\$94,426,432	\$101,944,567	\$106,705,43
	Willamette Valley Med Ctr	\$88,646,873	\$91,457,428	\$94,387,649	\$97,730,625	\$100,194,86
	Shriners	\$39,200,621	\$37,869,360	\$37,079,479	\$38,331,843	\$42,216,60
	Kaiser Sunnyside Med Center	\$0	\$0	\$0	\$0	9
	Kaiser Westside Med Ctr	\$0	\$0	\$0	\$0	
	Grande Ronde Hospital	\$66,152,830	\$69,085,315	\$75,631,910	\$86,474,635	\$97,979,55
	Good Shepherd Med Center	\$68,089,742	\$73,457,105	\$77,765,418	\$82,533,657	\$89,933,56
<u>v</u>	Tillamook County Gen Hospital	\$55,095,478	\$63,745,602	\$71,316,565	\$72,308,268	\$78,683,04
Type A Hospitals	St Alphonsus Med Ctr-Ontario	\$62,454,005	\$60,773,061	\$65,234,174	\$71,377,516	\$74,698,34
sb	St Anthony Hospital	\$55,631,513	\$58,611,199	\$57,884,997	\$60,616,841	\$63,449,09
운	Curry General Hospital	\$25,296,466	\$30,521,403	\$36,318,241	\$35,102,587	\$42,782,30
A	St Alphonsus Med Ctr-Baker City	\$32,522,541	\$33,373,734	\$31,225,065	\$32,599,025	\$31,816,67
e	Lake District Hospital	\$19,786,883	\$20,956,971	\$23,719,258	\$25,837,136	\$28,012,01
₹	Blue Mountain Hospital	\$18,101,832	\$19,087,732	\$20,936,735	\$22,155,573	\$25,221,60
	Harney District Hospital	\$19,193,141	\$21,382,266	\$22,406,419	\$23,041,996	\$25,003,77
	Wallowa Memorial Hospital	\$17,627,745	\$17,300,226	\$18,623,386	\$21,125,722	\$21,927,01
	Pioneer Memorial Heppner	\$8,544,077	\$9,049,798	\$9,703,811	\$10,585,110	\$11,483,73
	Legacy Silverton Med Ctr	\$95,620,571	\$101,969,050	\$110,968,191	\$115,734,646	\$132,461,06
	Samaritan Lebanon Hospital	\$86,908,977	\$94,091,436	\$104,969,749	\$115,621,957	\$123,700,20
	Mid-Columbia Med Center	\$104,604,689	\$110,322,679	\$116,669,301	\$127,104,136	\$119,129,68
	Providence Newberg Med Center	\$83,340,000	\$90,600,208	\$96,090,945	\$104,696,121	\$105,638,17
	Columbia Memorial Hospital	\$66,909,985	\$74,696,756	\$87,699,489	\$94,391,116	\$104,142,53
	St Charles - Redmond	\$74,919,817	\$83,860,354	\$91,173,714	\$92,293,330	\$99,846,9
<u>s</u>	Samaritan Pacific Comm Hospital	\$67,335,749	\$73,034,950	\$81,086,858	\$89,453,793	\$92,441,1
B Hospitals	Providence Hood River Hospital PeaceHealth Peace Harbor	\$68,452,169	\$80,009,507	\$84,025,963	\$93,308,913	\$91,748,3
g		\$62,581,865	\$71,605,559	\$73,255,608	\$75,097,438	\$79,958,7
욷	Providence Seaside Hospital	\$50,372,000	\$53,073,989	\$61,459,938	\$67,762,620	\$68,879,12
m	Samaritan North Lincoln Hospital	\$45,667,290	\$48,136,245	\$54,846,072	\$59,840,222	\$63,058,7
e	Ashland Comm Hospital	\$47,248,896	\$50,843,748	\$46,692,114	\$54,079,472	\$52,910,5
Type	Santiam Memorial Hospital	\$38,818,184	\$40,783,950	\$41,093,776	\$45,450,754 \$25,044,051	\$49,521,5
	St Charles - Prineville	\$36,313,667	\$33,913,009	\$31,861,843	\$35,944,051	\$39,756,4
	PeaceHealth Cottage Grove	\$28,176,179	\$27,805,414	\$31,231,498	\$34,829,327	\$36,838,7
	St Charles - Madras	\$27,380,404	\$29,015,891	\$31,265,029	\$33,519,771	\$34,798,4
	Coquille Valley Hospital	\$22,601,352	\$23,180,666	\$26,024,325	\$27,725,311	\$26,494,96
		¢00 E0E 4E4	\$00.0E4.070	COE 044 040	¢0E 400 000	AAA 4AA A
	Lower Umpqua Hospital West Valley Hospital	\$20,585,454 \$20,129,592	\$22,251,679 \$21,313,296	\$25,044,816 \$22,681,280	\$25,480,293 \$23,848,310	\$26,138,04 \$24,976,27

Hospital Name	Q4 2013	Q4 2014	Q4 2015	Q4 2016	Q4 20
McKenzie-Willamette Med Ctr	10.5%	16.2%	26.7%	24.1%	20.
Legacy Meridian Park Med Center	10.5%	8.9%	12.9%	12.2%	12.
Willamette Valley Med Ctr	6.4%	11.3%	10.7%	9.4%	11.
PeaceHealth Sacred Heart Riverbend	9.5%	16.8%	16.4%	11.3%	10.
Mercy Med Center	9.7%	9.6%	13.1%	13.0%	10.
Providence St Vincent Med Ctr	7.8%	8.6%	9.6%	7.0%	8.
Salem Hospital	4.2%	5.5%	6.8%	4.9%	7.
Bay Area Hospital	4.4%	4.1%	6.0%	5.1%	7.
Asante Three Rivers Med Center	-1.2%	7.4%	7.7%	5.1%	6
Legacy Good Samaritan Med Ctr	4.2%	6.0%	6.9%	3.7%	6
Asante Rogue Med Center	7.3%	11.0%	13.7%	10.1%	5
	8.2%	8.7%	11.1%	10.0%	5
Legacy Mt Hood Med Center	6.2%	9.5%	8.8%	5.3%	4
Sky Lakes Med Center Legacy Mt Hood Med Center OHSU Hospital St Charles - Bend Adventist Med Center Legacy Emanuel Med Center	6.7%	5.6%	7.8%	5.2%	4
St Charles - Bend	3.0%	6.7%	6.7%	4.0%	:
St Citaties - Della					
Adventist Med Center	0.9%	1.5%	2.0%	4.1%	(
	2.3%	5.4%	5.2%	5.9%	
Providence Willamette Falls	0.1%	1.9%	4.9%	2.6%	(
Tuality Healthcare	-1.5%	-0.3%	-4.4%	-3.4%	-
Providence Portland Med Center	0.3%	-1.9%	1.1%	-0.3%	-1
Samaritan Albany Hospital	-2.6%	2.7%	3.5%	-2.2%	-:
Good Samaritan Regional Med Ctr	-2.9%	-1.7%	2.3%	-2.2%	-:
Providence Milwaukie Hospital	2.3%	-2.2%	1.6%	-6.6%	
PeaceHealth Sacred Heart University	-2.4%	-1.1%	-1.1%	-4.9%	-
Providence Medford Med Center	-4.0%	-6.9%	-13.4%	-16.4%	-1
Shriners	-142.8%	-157.1%	-171.0%	-153.6%	-13
Kaiser Sunnyside Med Center	NA	NA	NA	NA	
Kaiser Westside Med Ctr	NA	NA	NA	NA	
St Anthony Hospital	-5.8%	10.4%	8.0%	15.5%	1
Good Shepherd Med Center	14.8%	13.8%	15.0%	10.9%	
Tillamook County Gen Hospital	-0.1%	0.3%	3.7%	7.4%	
Wallowa Memorial Hospital	-8.8%	-7.4%	1.5%	-3.5%	
St Alphonsus Med Ctr-Baker City	-2.5%	-2.4%	-2.8%	-3.8%	
St Alphonsus Med Ctr-Ontario	-6.9%	3.4%	7.2%	3.0%	
Blue Mountain Hospital	-18.6%	-7.7%	-4.1%	0.1%	
Grande Ronde Hospital Lake District Hospital	2.7%	4.5%	5.2%	4.1%	-
Lake District Hospital	-6.7%	-2.3%	-5.5%	-7.2%	-
Harney District Hospital	-15.2%	-3.8%	-2.9%	5.5%	-1
Curry General Hospital	1.9%	-1.1%	-4.0%	-3.5%	-1
Pioneer Memorial Heppner	-11.9%	-24.9%	-12.1%	-23.8%	-1
Ashland Comm Hospital	-6.2%	-9.9%	7.6%	9.4%	1
Providence Newberg Med Center	5.5%	8.7%	11.2%	7.9%	1
St Charles - Prineville	-6.1%	-4.9%	12.5%	7.8%	1
West Valley Hospital	2.2%	11.7%	15.4%	11.2%	1
Columbia Memorial Hospital	5.2%	5.6%	4.1%	7.0%	1
St Charles - Redmond	4.5%	8.9%	9.3%	11.2%	
Samaritan North Lincoln Hospital	-1.3%	-1.2%	-0.9%	1.7%	
Santiam Memorial Hospital	-9.0%	-6.9%	0.5%	3.3%	
Samaritan Memorial Hospital Samaritan Lebanon Hospital Samaritan Pacific Comm Hospital	-1.4%	2.2%	4.7%	4.2%	
Samaritan Pacific Comm Hospital	1.6%	2.1%	3.8%	2.8%	-
Providence Seaside Hospital	-4.0%	-1.9%	-6.6%	-10.5%	-
Providence Seaside Hospital	-5.5%	3.7%	-3.2%	-6.9%	-
Mid-Columbia Med Center	-3.5%	-0.3%	1.8%	-3.1%	-
Flovidence flood River flospital	-0.5%	-7.6%	-9.2%	-10.7%	-
Coquille Valley Hospital	2.6%	-0.2%	-26.6%	-10.3%	-
St Charles - Madras	-10.1%	-5.5%	4.8%	0.3%	
Lower Umpqua Hospital	-17.9%	-2.5%	-9.2%	-9.0%	-
Southern Coos Hospital	-7.9%	-7.8%	-3.2%	-3.9%	-
PeaceHealth Peace Harbor	-4.3%	2.9%	4.5%	-0.6%	-1
Legacy Silverton Med Ctr	-1.2%	0.4%	-1.7%	0.9%	-1

	Margin - Percent of Gross Patie Hospital Name	Q4 2013	Q4 2014	Q4 2015	Q4 2016	Q4 201
	McKenzie-Willamette Med Ctr	10.5%	16.2%	26.7%	24.1%	20.
	Legacy Meridian Park Med Center	18.1%	13.5%	14.3%	15.5%	17.
	Mercy Med Center	13.1%	11.3%	13.0%	15.5%	16.
	Salem Hospital	12.0%	8.3%	7.7%	8.0%	15.
	Willamette Valley Med Ctr	6.4%	11.3%	10.7%	9.4%	11.
	PeaceHealth Sacred Heart Riverbend	9.9%	17.0%	16.5%	11.8%	11.
	St Charles - Bend	14.5%	11.8%	2.4%	7.2%	10.
	Providence St Vincent Med Ctr	7.7%	8.6%	20.5%	7.2%	9.
	Asante Three Rivers Med Center	13.0%	10.8%	11.6%	10.7%	8.
	Legacy Good Samaritan Med Ctr	8.1%	8.3%	7.5%	5.4%	8.
	Asante Rogue Med Center	17.7%	13.5%	16.5%	14.7%	8.
(0)	Sky Lakes Med Center	9.7%	9.6%	12.9%	11.2%	7.
	Bay Area Hospital	3.0%	6.2%	6.4%	5.6%	7.
	Legacy Mt Hood Med Center	7.8%	10.5%	9.1%	6.0%	6.
2	OHSU Hospital	7.3%	6.5%	8.4%	6.6%	5.
5	Legacy Emanuel Med Center	4.2%	6.3%	5.3%	5.5%	2
5	Tuality Healthcare	0.0%	0.9%	-3.6%	-1.9%	1.
	Adventist Med Center	0.9%	1.5%	2.0%	4.1%	0
	Providence Willamette Falls	0.1%	1.9%	7.9%	2.8%	-0
	Providence Portland Med Center	0.1%	-1.9%	5.4%	-0.4%	-0
	Good Samaritan Regional Med Ctr	-2.2%	-1.0%	2.8%	-1.8%	-2
	Samaritan Albany Hospital	-2.2%	3.0%	3.8%	-1.9%	-2
	Providence Milwaukie Hospital	2.3%	-2.2%	4.5%	-6.5%	-2
	PeaceHealth Sacred Heart University	-1.9%	-0.8%	-0.9%	-4.0%	-4
	Providence Medford Med Center	-4.0%	-6.9%	-11.8%	-16.2%	-15
	Shriners	-142.8%	-157.1%	-171.0%	-153.6%	-131
	Kaiser Sunnyside Med Center	-142.6 % NA	-157.1% NA	-171.0% NA	-155.0% NA	-131
	•	NA NA	NA NA	NA NA	NA NA	
	Kaiser Westside Med Ctr	3.9%	11.9%	8.1%	17.2%	20
	St Anthony Hospital					12
	Wallowa Memorial Hospital	2.6%	0.8%	8.2%	2.7%	
2	Good Shepherd Med Center	20.8%	15.4%	18.7%	15.2%	12
2	Pioneer Memorial Heppner	7.4%	-0.9%	7.3%	1.5%	7
7	Tillamook County Gen Hospital	2.2%	2.2%	4.6%	8.2%	7
É	Blue Mountain Hospital	-6.6%	2.0%	4.2%	7.9%	7
T	St Alphonsus Med Ctr-Ontario	-4.7%	4.1%	6.5%	4.4%	4
Ð	Lake District Hospital	7.8%	2.7%	3.5%	1.1%	3
⋚	St Alphonsus Med Ctr-Baker City	-2.1%	-1.9%	-3.1%	-3.7%	2
	Grande Ronde Hospital	7.7%	6.4%	6.3%	8.9%	2
	Curry General Hospital	4.7%	1.4%	-1.1%	0.7%	-6
	Harney District Hospital	-7.6%	2.1%	2.6%	10.5%	-10
	Ashland Comm Hospital	-6.1%	-9.9%	7.6%	9.4%	17
	Samaritan North Lincoln Hospital	1.2%	1.2%	1.3%	4.0%	14
	Columbia Memorial Hospital	6.8%	6.6%	3.6%	7.9%	13
	Providence Newberg Med Center	5.5%	8.7%	11.4%	7.9%	11
	St Charles - Prineville	-5.9%	-4.7%	12.6%	8.1%	11
	West Valley Hospital	2.2%	11.7%	15.4%	11.2%	10
^	St Charles - Redmond	4.6%	9.0%	9.3%	11.2%	8
ยบรุปเนยเร	Lower Umpqua Hospital	-6.6%	5.6%	-1.2%	0.5%	1
Ĕ.	Santiam Memorial Hospital	-8.8%	-6.8%	3.0%	3.5%	1
3	Samaritan Lebanon Hospital	0.0%	3.3%	5.7%	5.0%	1
	Samaritan Pacific Comm Hospital	3.1%	3.4%	5.0%	4.0%	(
_ و	PeaceHealth Cottage Grove	-4.7%	4.2%	-3.0%	-5.5%	-(
•	Coquille Valley Hospital	6.1%	3.7%	-23.0%	-5.7%	-(
2	Southern Coos Hospital	3.7%	10.7%	2.2%	2.1%	-1
	Providence Seaside Hospital	-4.0%	-1.9%	-5.7%	-10.4%	-:
	Mid-Columbia Med Center	-2.0%	-0.3%	2.6%	-2.2%	
	Providence Hood River Hospital	-0.5%	-7.6%	-4.9%	-10.3%	-3
	St Charles - Madras	-10.1%	-5.5%	5.3%	0.6%	
	PeaceHealth Peace Harbor	-10.1%	-5.5% 3.2%	4.6%	0.6%	-4 -9
	reaceneauu reace Haroor					_(

Hospital Name	Q4 2013	Q4 2014	Q4 2015	Q4 2016	Q4 20
Legacy Emanuel Med Center	\$69,951,667	\$30,268,724	\$26,958,729	\$47,336,010	\$51,220,
OHSU Hospital	\$89,455,737	\$46,636,486	\$30,002,399	\$33,817,787	\$34,513,
Providence St Vincent Med Ctr	\$64,300,000	\$32,159,628	\$29,586,122	\$26,599,225	\$29,872,
Providence Portland Med Center	\$62,193,000	\$25,308,444	\$25,877,621	\$18,273,211	\$27,826
Salem Hospital	\$55,279,752	\$22,352,018	\$20,960,942	\$21,902,753	\$22,662
Legacy Mt Hood Med Center	\$25,853,578	\$9,642,390	\$12,814,279	\$18,491,630	\$21,586
Legacy Good Samaritan Med Ctr	\$33,610,178	\$11,544,015	\$12,040,417	\$16,224,761	\$18,549
Asante Rogue Med Center	\$39,761,438	\$17,327,154	\$10,800,677	\$13,798,181	\$18,000
St Charles - Bend	\$27,925,661	\$13,760,195	\$8,529,174	\$7,122,635	\$17,484
PeaceHealth Sacred Heart Riverbend	\$46,889,386	\$18,747,628	\$7,291,977	\$10,020,728	\$15,495
Legacy Meridian Park Med Center	\$16,877,977	\$6,499,710	\$7,485,511	\$12,734,360	\$15,163
	\$29,605,000	\$11,606,605	\$10,602,795	\$11,579,228	\$11,334
Providence Medford Med Center Asante Three Rivers Med Center Tuality Healthcare Good Samaritan Regional Med Ctr Sky Lakes Med Center Adventist Med Center	\$24,320,650	\$7,845,020	\$7,319,050	\$7,340,943	\$10,459
Tuelity Healthears					
Tuality Healthcare	\$11,196,974	\$7,046,946	\$4,776,383	\$7,076,184	\$9,566
Good Samaritan Regional Med Ctr	\$24,254,523	\$7,154,223	\$9,477,236	\$9,276,697	\$9,476
Sky Lakes Med Center	\$15,493,053	\$10,594,760	\$6,276,780	\$8,856,399	\$9,216
	\$18,103,882	\$18,847,471	\$8,895,145	\$6,452,865	\$7,081
Providence Milwaukie Hospital	\$12,784,131	\$5,288,577	\$5,312,637	\$3,827,519	\$6,190
Mercy Med Center	\$16,588,088	\$4,026,993	\$657,086	\$3,422,007	\$5,803
Providence Willamette Falls	\$12,246,768	\$3,749,065	\$5,052,706	\$2,987,252	\$5,10
Samaritan Albany Hospital	\$9,566,178	\$4,628,514	\$5,272,328	\$5,429,990	\$4,16
PeaceHealth Sacred Heart University	\$10,293,946	\$3,821,014	\$1,083,966	\$2,166,002	\$3,49
Bay Area Hospital	\$5,578,984	\$2,305,044	\$1,507,426	\$2,692,082	\$2,102
Shriners	\$549,621	\$904,701	\$158,835	\$207,578	\$800
Willamette Valley Med Ctr	\$2,385,136	\$1,112,315	\$710,108	\$711,370	\$772
McKenzie-Willamette Med Ctr	\$5,265,589	\$589,507	\$10,022	\$61,106	\$67
Kaiser Sunnyside Med Center	\$0	\$0	\$0	\$0	
Kaiser Westside Med Ctr	\$0	\$0	\$0	\$0	
Good Shepherd Med Center	\$10,659,798	\$3,192,075	\$2,969,444	\$3,554,372	\$4,463
St Alphonsus Med Ctr-Ontario	\$5,404,553	\$4,574,339	\$2,524,449	\$3,599,459	\$4,250
Granda Ponda Hospital	\$4,099,901	\$1,808,341	\$1,807,656	\$2,559,717	\$3,44
Tillamook County Gen Hospital	\$6,414,754	\$3,246,619	\$2,995,907	\$2,050,721	\$2,29
St Anthony Hospital	\$2,350,855	\$1,553,454	\$824,521	\$1,219,639	\$1,34
Tillamook County Gen Hospital St Anthony Hospital St Alphonsus Med Ctr-Baker City Lake District Hospital Wallowa Memorial Hospital Curry General Hospital	\$1,587,958	\$623,698	\$640,543	\$679,979	\$74
Lake District Hospital	\$415,373	\$321,217	\$267,913	\$483,522	\$60
Wellows Memorial Heavited					
Wallowa Memorial Hospital	\$338,568	\$130,995	\$131,935	\$157,762	\$29
Curry General Hospital	\$1,396,283	\$367,131	\$321,471	\$378,336	\$28
Harney District Hospital	\$457,812	\$358,422	\$198,378	\$204,967	\$21
Pioneer Memorial Heppner	\$98,713	\$95,320	\$86,612	\$52,056	\$15
Blue Mountain Hospital	\$732,766	\$133,227	\$85,326	-\$42,998	\$12
Legacy Silverton Med Ctr	\$10,374,247	\$6,301,254	\$3,440,364	\$4,029,054	\$8,02
Providence Newberg Med Center	\$11,295,000	\$4,951,697	\$5,786,753	\$4,879,843	\$5,88
Mid-Columbia Med Center	\$6,962,164	\$4,717,449	\$5,162,581	\$3,609,629	\$5,51
Samaritan Lebanon Hospital	\$5,497,386	\$3,684,959	\$4,888,206	\$4,560,131	\$4,85
St Charles - Redmond	\$6,520,330	\$2,777,618	\$2,451,193	\$2,107,218	\$4,39
Providence Hood River Hospital	\$6,220,272	\$4,244,576	\$3,840,180	\$2,991,185	\$4,29
Samaritan Pacific Comm Hospital	\$4,515,230	\$2,723,329	\$3,531,764	\$3,409,845	\$3,95
Samaritan Pacific Collin Hospital Ashland Comm Hospital Providence Seaside Hospital Columbia Memorial Hospital	\$2,748,365	\$2,336,372	\$2,950,262	\$2,306,838	\$2,64
Ashland Comm Hospital	\$1,528,085	\$1,286,890	\$1,024,697	\$1,711,253	\$2,51
Providence Seaside Hospital	\$6,043,000	\$1,931,974	\$2,822,559	\$1,325,297	\$2,42
Columbia Memorial Hospital	\$3,142,648	\$1,445,114	\$1,980,872	\$2,418,289	\$2,36
· ·	\$2,077,588	\$1,115,793	\$933,811	\$679,073	\$1,77
St Charles - Prineville PeaceHealth Peace Harbor St Charles - Madras	\$4,563,919	\$1,543,193	\$984,789	\$869,067	\$1,77
St Charles - Madras					
St Glianes - Madras	\$1,813,859	\$999,195	\$720,695	\$611,628	\$1,32
West Valley Hospital	\$2,438,960	\$983,780	\$909,088	\$857,104	\$1,06
PeaceHealth Cottage Grove	\$1,710,578	\$618,371	\$411,782	\$376,308	\$89
Santiam Memorial Hospital	\$1,453,998	\$783,971	\$386,578	\$660,439	\$806
Coquille Valley Hospital	\$249,872	\$226,404	\$207,564	\$117,012	\$209
Southern Coos Hospital	\$213,282	\$88,000	\$132,327	\$38,378	\$77
Lower Umpqua Hospital	\$916,642	\$613,350	\$122,565	\$197,333	\$6

Hospital Name	ear to date) Q4 2013	Q4 2014	Q4 2015	Q4 2016	Q4 201
Salem Hospital	\$38,035,388	\$21,387,036	\$23,867,462	\$31,337,336	\$34,454,26
OHSU Hospital	\$52,454,406	\$32,094,787	\$17,707,340	\$16,550,539	\$14,782,40
PeaceHealth Sacred Heart Riverbe		\$4,814,227	\$12,474,392	\$16,108,629	\$14,269,83
Legacy Emanuel Med Center	\$29,820,149	\$14,639,929	-\$300,707	\$4,266,916	\$11,143,50
Tuality Healthcare	\$17,965,796	\$9,358,668	\$9,173,112	\$11,936,723	\$10,573,79
Asante Rogue Med Center	\$11,593,530	\$2,584,147	\$2,660,784	\$4,706,091	\$8,622,51
Adventist Med Center	\$22,310,134	\$4,500,983	\$6,432,556	\$3,580,431	\$6,132,03
Providence St Vincent Med Ctr	\$12,624,000	\$5,124,906	\$0	\$2,793,464	\$6,126,41
St Charles - Bend Asante Three Rivers Med Center	\$19,661,910 \$6,233,854	\$8,097,226	\$4,067,795	\$10,040,215	\$5,848,9° \$5,824,8
Mercy Med Center	\$8,676,956	\$2,079,183 \$6,758,262	\$1,799,013 \$5,456,370	\$3,592,370 -\$213,545	\$5,820,78
	\$12,604,688	\$6,873,992	\$7,163,339	\$7,690,874	\$5,542,13
McKenzie-Willamette Med Ctr Willamette Valley Med Ctr Providence Portland Med Center PeaceHealth Sacred Heart Univers	\$8,492,324	\$4,735,952	\$3,147,260	\$3,036,140	\$3,999,2
Providence Portland Med Center	\$9,546,000	\$5,140,732	\$793,196	\$4,106,926	\$3,930,9
PeaceHealth Sacred Heart Univers		\$1,916,540	\$4,016,614	\$4,792,133	\$3,811,8
Sky Lakes Med Center	\$14,208,360	\$15,848,807	\$11,006,211	\$16,910,986	\$3,464,9
Sky Lakes Med Center Samaritan Albany Hospital	\$6,632,045	\$2,471,058	\$2,498,185	\$2,203,779	\$2,830,6
Good Samaritan Regional Med Ctr		\$6,991,157	\$950,835	\$4,033,366	\$2,616,2
Providence Willamette Falls	\$3,900,204	\$2,236,815	\$1,156,029	\$1,850,801	\$2,065,9
Legacy Good Samaritan Med Ctr	\$8,856,973	\$4,502,435	-\$546,909	\$1,487,901	\$1,853,5
Legacy Meridian Park Med Center	\$8,672,453	\$4,590,925	\$3,216,446	\$1,251,093	\$1,536,9
Providence Milwaukie Hospital	\$2,673,104	\$1,609,013	\$811,487	\$1,096,345	\$1,297,4
Bay Area Hospital	\$12,125,212	\$7,028,129	\$1,090,384	\$1,528,795	\$1,196,8
Providence Medford Med Center	\$3,007,000	\$913,478	\$727,298	-\$4,196,523	\$902,0
Legacy Mt Hood Med Center	\$12,443,092	\$6,388,980	\$3,234,948	-\$629,631	\$456,8
Shriners	\$0	\$0	\$0	\$0	, , , , ,
Kaiser Westside Med Ctr	\$0	\$0	\$0	\$0	
Kaiser Sunnyside Med Center	\$0	\$0	\$0	\$0	
Good Shepherd Med Center	\$5,205,629	\$4,358,334	\$3,314,462	\$3,586,297	\$4,143,4
Tillamook County Gen Hospital	\$1,185,078	\$1,089,323	\$929,144	\$1,072,616	\$2,357,3
St Alphonsus Med Ctr-Ontario	\$4,084,227	\$2,777,042	\$1,960,900	\$1,491,262	\$2,289,2
Harney District Hospital	\$1,391,223	\$1,148,726	\$1,396,042	\$1,485,049	\$1,490,2
Grande Ronde Hospital	\$3,118,965	\$2,291,094	\$1,403,178	\$1,791,398	\$1,414,2
Curry General Hospital	\$633,087	\$340,026	\$1,164,533	\$1,490,049	\$1,156,6
Harney District Hospital Grande Ronde Hospital Curry General Hospital St Anthony Hospital	\$2,863,839	\$2,715,174	\$1,328,522	\$1,229,802	\$998,5
Blue Mountain Hospital	\$758,059	\$762,491	\$406,666	\$142,389	\$980,6
Blue Mountain Hospital Wallowa Memorial Hospital	\$340,282	\$522,937	\$195,729	\$443,250	\$663,9
St Alphonsus Med Ctr-Baker City	\$1,413,829	\$974,147	\$594,945	\$685,785	\$543,6
Lake District Hospital	\$1,083,916	\$682,218	\$551,345	\$775,942	\$392,3
Pioneer Memorial Heppner	\$266,344	\$130,643	\$84,012	\$117,771	\$144,8
Samaritan Pacific Comm Hospital	\$4,298,389	\$2,206,438	\$992,224	\$4,543,830	\$4,534,5
Columbia Memorial Hospital	\$4,996,181	\$3,485,540	\$3,454,746	\$2,326,020	\$3,409,4
Mid-Columbia Med Center	\$5,298,162	\$2,201,283	\$1,880,279	\$3,419,515	\$3,296,5
Samaritan Lebanon Hospital	\$4,823,881	\$2,213,377	\$1,313,046	\$2,086,620	\$2,389,8
West Valley Hospital	\$2,490,233	\$1,592,724	\$1,839,569	\$2,367,689	\$2,240,4
Santiam Memorial Hospital	\$3,483,382	\$2,037,522	\$1,382,961	\$2,007,991	\$2,059,6
Providence Seaside Hospital	\$1,025,000	\$937,023	\$250,570	\$837,797	\$1,474,2
Providence Newberg Med Center	\$1,490,000	\$1,425,362	\$712,657	\$845,271	\$1,356,8
Providence Seaside Hospital Providence Newberg Med Center PeaceHealth Peace Harbor Coquille Valley Hospital St Charles Principal	\$1,767,078	\$1,016,762	\$1,350,547	\$1,763,246	\$1,093,6
Coquille Valley Hospital	\$1,374,702	\$1,681,571	\$2,658,638	\$840,177	\$1,074,0
St Charles - Prineville	\$1,546,089	\$1,352,161	\$537,225	\$1,353,238	\$921,
PeaceHealth Cottage Grove	\$1,885,380	\$1,186,930	\$872,728	\$1,115,604	\$862,2
PeaceHealth Cottage Grove Lower Umpqua Hospital Samaritan North Lincoln Hospital	\$1,095,301	\$189,432	\$616,337	\$779,873	\$848,6
Samaritan North Lincoln Hospital	\$2,827,413	\$1,504,926	\$424,294	\$609,866	\$666,
Providence Hood River Hospital	\$676,618	\$522,634	\$248,155	\$195,727	\$640,8
Legacy Silverton Med Ctr	\$4,237,936	-\$81,004	\$3,227,885	\$485,842	\$476,9
Southern Coos Hospital	\$882,925	\$823,013	\$614,104	\$198,097	\$338,4
St Charles - Madras	\$2,244,192	\$1,886,657	\$868,234	\$935,387	\$311,8
St Charles - Redmond	\$4,326,447	\$2,528,668	\$1,718,564	\$3,326,893	\$296,5
Ashland Comm Hospital	\$1,752,928	\$2,016,394	\$271,944	\$1,496,971	-\$1,787,1

ncompensated Care - Total Cha		04.004.4	040045	040040	04004
Hospital Name	Q4 2013	Q4 2014	Q4 2015	Q4 2016	Q4 201
Legacy Emanuel Med Center	\$99,771,816	\$44,908,653	\$26,658,022	\$51,602,926	\$62,363,93
Salem Hospital	\$93,315,140	\$43,739,054	\$44,828,404	\$53,240,089	\$57,117,1
OHSU Hospital	\$141,910,143	\$78,731,273	\$47,709,739	\$50,368,326	\$49,295,69
Providence St Vincent Med Ctr	\$76,924,000	\$37,284,534	\$29,586,122	\$29,392,689	\$35,999,3
Providence Portland Med Center	\$71,739,000	\$30,449,176	\$26,670,817	\$22,380,137	\$31,757,13
PeaceHealth Sacred Heart Riverbend	\$75,549,875	\$23,561,855	\$19,766,369	\$26,129,357	\$29,764,88
Asante Rogue Med Center	\$51,354,968	\$19,911,301	\$13,461,461	\$18,504,272	\$26,622,92
St Charles - Bend	\$47,587,571	\$21,857,421	\$12,596,969	\$17,162,850	\$23,333,9
Legacy Mt Hood Med Center Legacy Good Samaritan Med Ctr	\$38,296,670	\$16,031,370	\$16,049,227	\$17,861,999	\$22,043,1
Tuality Healthcare	\$42,467,151 \$29,162,770	\$16,046,450 \$16,405,614	\$11,493,508 \$13,949,495	\$17,712,662 \$19,012,907	\$20,403,1 \$20,139,9
	\$25,550,430	\$11,090,635	\$10,701,957	\$13,985,453	\$16,698,4
Asante Three Rivers Med Center	\$30,554,504	\$9,924,203	\$9,118,063	\$10,933,313	\$16,283,8
Adventist Med Center	\$40,414,016	\$23,348,454	\$15,327,701	\$10,033,296	\$10,283,8
Sky Lakes Med Center	\$29,701,413	\$26,443,567	\$17,282,991	\$25,767,385	\$12,681,8
Providence Medford Med Center	\$32,612,000	\$12,520,083	\$11,330,093	\$7,382,705	\$12,001,0
Legacy Meridian Park Med Center Asante Three Rivers Med Center Adventist Med Center Sky Lakes Med Center Providence Medford Med Center Good Samaritan Regional Med Ctr	\$32,338,304	\$14,145,380	\$10,428,071	\$13,310,063	\$12,230,4
Mercy Med Center	\$25,265,044	\$10,785,255	\$6,113,456	\$3,208,462	\$11,623,8
Providence Milwaukie Hospital	\$15,457,235	\$6,897,590	\$6,124,124	\$4,923,864	\$7,487,8
PeaceHealth Sacred Heart University	\$16,974,754	\$5,737,554	\$5,100,580	\$6,958,135	\$7,308,9
Providence Willamette Falls	\$16,146,972	\$5,985,880	\$6,208,735	\$4,838,053	\$7,172,6
Samaritan Albany Hospital	\$16,198,223	\$7,099,572	\$7,770,513	\$7,633,769	\$6,996,6
McKenzie-Willamette Med Ctr	\$17,870,277	\$7,463,499	\$7,173,361	\$7,751,980	\$5,609,3
Willamette Valley Med Ctr	\$10,877,460	\$5,848,267	\$3,857,368	\$3,747,510	\$4,771,2
Bay Area Hospital	\$17,704,196	\$9,333,173	\$2,597,810	\$4,220,877	\$3,299,7
Shriners	\$549,621	\$904,701	\$158,835	\$207,578	\$806,8
Kaiser Sunnyside Med Center	\$0	\$0	\$0	\$0	Ψ000,0
Kaiser Westside Med Ctr	\$0	\$0	\$0	\$0	
Good Shepherd Med Center	\$15,865,427	\$7,550,409	\$6,283,906	\$7,140,669	\$8,606,9
St Alphonsus Med Ctr-Ontario	\$9,488,780	\$7,351,381	\$4,485,349	\$5,090,721	\$6,539,6
Grande Ronde Hospital	\$7,218,866	\$4,099,435	\$3,210,834	\$4,351,115	\$4,855,1
Tillamook County Gen Hospital	\$7,599,832	\$4,335,942	\$3,925,051	\$3,123,337	\$4,650,
St Anthony Hospital	\$5,214,694	\$4,268,628	\$2,153,043	\$2,449,441	\$2,342,8
Tillamook County Gen Hospital St Anthony Hospital St Anthony Hospital Curry General Hospital St Alphonsus Med Ctr-Baker City Blue Mountain Hospital	\$1,849,035	\$1,507,148	\$1,594,420	\$1,690,016	\$1,706,6
Curry General Hospital	\$2,029,370	\$707,157	\$1,486,004	\$1,868,385	\$1,440,
St Alphonsus Med Ctr-Baker City	\$3,001,787	\$1,597,845	\$1,235,488	\$1,365,764	\$1,286,
Blue Mountain Hospital	\$1,490,825	\$895,718	\$491,992	\$99,391	\$1,106,0
Lake District Hospital	\$1,499,289	\$1,003,435	\$819,258	\$1,259,464	\$998,3
Wallowa Memorial Hospital	\$678,850	\$653,932	\$327,664	\$601,012	\$956,
Pioneer Memorial Heppner	\$365,057	\$225,963	\$170,624	\$169,827	\$300,
Mid-Columbia Med Center	\$12,260,326	\$6,918,732	\$7,042,860	\$7,029,144	\$8,811,6
Legacy Silverton Med Ctr	\$14,612,183	\$6,220,250	\$6,668,249	\$4,514,896	\$8,503,0
Samaritan Pacific Comm Hospital	\$8,813,619	\$4,929,767	\$4,523,988	\$7,953,675	\$8,487,
Providence Newberg Med Center	\$12,785,000	\$6,377,059	\$6,499,410	\$5,725,114	\$7,243,
Samaritan Lebanon Hospital	\$10,321,267	\$5,898,336	\$6,201,252	\$6,646,751	\$7,240,9
Columbia Memorial Hospital	\$8,138,829	\$4,930,654	\$5,435,618	\$4,744,309	\$5,773,
Providence Hood River Hospital	\$6,896,890	\$4,767,210	\$4,088,335	\$3,186,912	\$4,933,4
St Charles - Redmond Providence Seaside Hospital Samaritan North Lincoln Hospital West Valley Hospital	\$10,846,777	\$5,306,286	\$4,169,757	\$5,434,111	\$4,688,
Providence Seaside Hospital	\$7,068,000	\$2,868,997	\$3,073,129	\$2,163,094	\$3,896,
Samaritan North Lincoln Hospital	\$5,575,778	\$3,841,298	\$3,374,556	\$2,916,704	\$3,311,
West Valley Hospital	\$4,929,193	\$2,576,504	\$2,748,657	\$3,224,793	\$3,309,
Santiam Memorial Hospital	\$4,937,380	\$2,821,493	\$1,769,539	\$2,668,430	\$2,866,
Santiam Memorial Hospital St Charles - Prineville	\$3,623,677	\$2,467,954	\$1,471,036	\$2,032,311	\$2,697,
PeaceHealth Peace Harbor	\$6,330,997	\$2,559,955	\$2,335,336	\$2,632,313	\$2,684,
PeaceHealth Cottage Grove	\$3,595,958	\$1,805,301	\$1,284,510	\$1,491,912	\$1,759,
St Charles - Madras	\$4,058,051	\$2,885,852	\$1,588,929	\$1,547,015	\$1,639,
Coquille Valley Hospital	\$1,624,574	\$1,907,975	\$2,866,202	\$957,189	\$1,283,
Lower Umpqua Hospital	\$2,011,943	\$802,782	\$738,902	\$977,206	\$913,
				40.000.004	A700
Ashland Comm Hospital	\$3,281,013	\$3,303,284	\$1,296,641	\$3,208,224	\$728,

	Mix - Total Charges (year to date) Hospital Name	Medicaid	Commercial	Medicare	Self-P
	Adventist Med Center	\$167,026,784	\$254,439,668	\$413,417,676	\$18,445,8
	Asante Rogue Med Center	\$321,712,894	\$355,812,451	\$837,938,497	\$25,758,2
	Asante Three Rivers Med Center	\$143,122,532	\$108,601,583	\$343,890,054	\$12,343,4
	Bay Area Hospital	\$85,320,992	\$140,100,660	\$232,983,181	\$22,273,5
	Good Samaritan Regional Med Ctr	\$137,065,108	\$266,751,763	\$400,736,440	\$11,408,1
	Kaiser Sunnyside Med Center	\$0	\$0	\$0	
	Kaiser Westside Med Ctr	\$0	\$0	\$0	
	Legacy Emanuel Med Center	\$688,576,653	\$636,085,633	\$397,306,129	\$33,538,7
	Legacy Good Samaritan Med Ctr	\$156,583,523	\$264,307,913	\$411,776,212	\$14,846,0
	Legacy Meridian Park Med Center	\$70,235,490	\$194,049,342	\$303,796,410	\$14,762,4
	Legacy Mt Hood Med Center	\$138,680,910	\$105,939,036	\$189,310,768	\$14,288,8
	McKenzie-Willamette Med Ctr	\$161,147,615	\$396,112,919	\$174,142,563	\$10,272,
	Mercy Med Center	\$151,643,497	\$167,643,296	\$349,728,746	\$9,134,3
3	OHSU Hospital	\$951,826,807	\$1,529,959,230	\$1,246,215,079	\$47,047,0
	PeaceHealth Sacred Heart Riverbend	\$360,759,418	\$446,632,325	\$896,500,275	\$19,227,3
2	PeaceHealth Sacred Heart University	\$72,639,148	\$57,298,374	\$115,227,813	\$6,010,6
	Providence Medford Med Center	\$117,380,674	\$150,097,031	\$342,661,171	\$9,009,6
	Providence Milwaukie Hospital	\$46,930,376	\$81,273,816	\$108,210,888	\$5,874,0
	Providence Portland Med Center	\$300,077,850	\$584,282,228	\$700,076,896	\$21,950,4
	Providence St Vincent Med Ctr	\$276,687,829	\$725,046,800	\$820,549,836	\$23,868,3
	Providence Willamette Falls	\$61,909,431	\$109,099,482	\$102,322,412	\$5,196,4
	Salem Hospital	\$344,048,450	\$443,354,766	\$776,037,368	\$29,880,
	Samaritan Albany Hospital	\$81,629,323	\$111,276,265	\$150,974,606	\$6,009,
	Shriners	\$29,531,229	\$28,223,095	\$0	\$2,354,4
	Sky Lakes Med Center	\$138,929,193	\$159,399,515	\$311,263,016	\$11,969,
	St Charles - Bend	\$217,728,437	\$328,678,647	\$703,767,200	\$28,792,0
	Tuality Healthcare	\$104,052,209	\$110,913,082	\$210,652,217	\$19,867,8
	Willamette Valley Med Ctr	\$88,254,523	\$105,013,540	\$185,935,024	\$4,776,
	Blue Mountain Hospital	\$5,957,607	\$10,268,586	\$17,506,920	\$1,512,3
	Curry General Hospital	\$10,651,232	\$19,658,333	\$30,531,453	\$1,373,
2	Good Shepherd Med Center	\$38,833,884	\$55,293,256	\$48,185,717	\$5,879,9
2	Grande Ronde Hospital	\$33,155,252	\$52,249,250	\$63,117,164	\$3,067,
ט פ	Harney District Hospital Lake District Hospital	\$7,762,664	\$7,680,194	\$12,373,676	\$1,026,
2	Pioneer Memorial Heppner	\$7,026,932	\$11,077,694	\$14,363,486	\$1,406, \$409,
<	St Alphonsus Med Ctr-Baker City	\$2,186,929	\$2,655,221	\$4,951,415	
ב ב	St Alphonsus Med Ctr-Daker City St Alphonsus Med Ctr-Ontario	\$13,217,675 \$44,942,726	\$16,049,296	\$29,322,906	\$1,321,5 \$5,502,5
-	St Anthony Hospital		\$47,787,378 \$52,854,269	\$74,331,363 \$51,731,786	\$2,185,
	Tillamook County Gen Hospital	\$26,439,055 \$39,251,360	\$41,400,184	\$51,731,786 \$53,443,395	\$5,092,
Appendix of the first section	Wallowa Memorial Hospital	\$5,577,089	\$8,115,892	\$18,655,291	\$586,
	Ashland Comm Hospital	\$24,228,480	\$39,083,644	\$83,876,881	\$3,228,
	Columbia Memorial Hospital	\$39,869,609	\$75,398,111	\$109,534,689	\$6,876,
	Coquille Valley Hospital	\$8,576,419	\$6,775,146	\$25,534,552	\$1,128,
	Legacy Silverton Med Ctr	\$63,575,278	\$81,906,260	\$55,127,563	\$7,104,
	Lower Umpqua Hospital	\$9,335,905	\$8,131,376	\$22,854,881	\$593,
	Mid-Columbia Med Center	\$50,442,832	\$66,756,923	\$132,772,998	\$4,027,
	PeaceHealth Cottage Grove	\$13,280,013	\$10,478,305	\$24,012,109	\$1,320,
2	PeaceHealth Peace Harbor	\$17,519,618	\$21,699,330	\$68,954,348	\$1,584,
Ĭ	Providence Hood River Hospital	\$26,957,700	\$60,424,689	\$68,095,615	\$3,260,
2	Providence Newberg Med Center	\$43,556,650	\$96,065,408	\$94,952,992	\$4,971,
	Providence Seaside Hospital	\$25,042,366	\$36,467,887	\$72,077,552	\$2,258,
וב	Samaritan Lebanon Hospital	\$56,923,819	\$64,862,425	\$105,988,665	\$5,193,
2	Samaritan North Lincoln Hospital	\$24,904,061	\$27,658,356	\$52,279,306	\$2,381,
-	Samaritan Pacific Comm Hospital	\$39,924,968	\$44,539,140	\$86,699,377	\$4,639,
	Santiam Memorial Hospital	\$22,402,702	\$30,669,154	\$42,480,492	\$4,039, \$4,430,
	Southern Coos Hospital	\$4,671,027	\$5,744,613	\$15,689,320	\$394,
	St Charles - Madras	\$22,305,324	\$11,012,625	\$19,353,363	\$1,283,
	St Charles - Mauras St Charles - Prineville	\$17,397,520	\$13,239,149	\$38,004,442	\$1,283,
	St Charles - Prinevine St Charles - Redmond	\$54,182,704	\$52,148,806	\$91,480,618	\$4,137,
	or onunos reuniona	Ψ0¬,10∠,10¬	V02,170,000	ψ31, 1 00,010	φ4,137,

Salem Hosp Providence Servidence	ith Sacred Heart Riverbend spital e St Vincent Med Ctr sanuel Med Center e Portland Med Center - Bend gue Med Center od Samaritan Med Ctr aritan Regional Med Ctr wided Center vidian Park Med Center stside Med Ctr Willamette Med Ctr ee Rivers Med Center e Medford Med Center	29,248 23,142 22,587 27,298 18,230 22,325 19,067 15,052 15,514 10,269 10,077 12,034 8,160 2,880 6,458	28,285 24,113 23,958 25,611 17,573 21,680 15,801 15,255 16,657 10,334 9,838 11,468 8,668	29,499 23,163 24,381 25,803 18,739 23,147 16,854 15,708 17,550 10,597 10,621	30,171 24,694 24,189 25,353 19,225 21,827 18,152 16,349 16,229 10,265 10,297	29,36 25,5: 25,1: 24,66 21,0' 19,86 18,86 16,50 15,82 9,88
Salem Hosp Providence Seacy Ema Providence Seacy Ema Providence I Kaiser Sunn St Charles - Asante Rogu Legacy Good Good Saman Adventist M Legacy Meri Kaiser West McKenzie-W Asante Three Mercy Med G Providence I Bay Area Ho Legacy Mt H Sky Lakes M Tuality Healt Providence I Samaritan A Providence I PeaceHealtt Shriners St Alphonsu Good Sheph Tillamook C St Anthony I Grande Ron St Alphonsu Curry Gener Wallowa Me Lake District Blue Mounta Harney Distr Pioneer Mer Legacy Silve Providence I St Charles - Mid-Columbia Samaritan L	spital e St Vincent Med Ctr ianuel Med Center e Portland Med Center - Bend gue Med Center od Samaritan Med Ctr iaritan Regional Med Ctr Med Center erdian Park Med Center stside Med Ctr Willamette Med Ctr iee Rivers Med Center e Medford Med Center e Medford Med Center	22,587 27,298 18,230 22,325 19,067 15,052 15,514 10,269 10,077 12,034 8,160 2,880 6,458	23,958 25,611 17,573 21,680 15,801 15,255 16,657 10,334 9,838 11,468	24,381 25,803 18,739 23,147 16,854 15,708 17,550 10,597 10,621	24,189 25,353 19,225 21,827 18,152 16,349 16,229 10,265	25,1: 24,68 21,0° 19,88 18,88 16,50
Providence S Legacy Ema Providence I Kaiser Sunn St Charles - Asante Rogu Legacy Good Good Samal Adventist M Legacy Meri Kaiser West McKenzie-W Asante Three Mercy Med G Providence I Bay Area Ho Legacy Mt H Sky Lakes M Tuality Healt Providence I Samaritan A Providence I PeaceHealtt Shriners St Alphonsu Good Sheph Tillamook C St Anthony I Grande Ron St Alphonsu Curry Gener Wallowa Me Lake District Blue Mount Harney Distr Pioneer Mer Legacy Silve Providence I St Charles - Mid-Columb Columbitan	e St Vincent Med Ctr sanuel Med Center e Portland Med Center unyside Med Center - Bend gue Med Center od Samaritan Med Ctr saritan Regional Med Ctr Med Center eridian Park Med Center stside Med Ctr Willamette Med Ctr wee Rivers Med Center d Center e Medford Med Center	27,298 18,230 22,325 19,067 15,052 15,514 10,269 10,077 12,034 8,160 2,880 6,458	25,611 17,573 21,680 15,801 15,255 16,657 10,334 9,838 11,468	25,803 18,739 23,147 16,854 15,708 17,550 10,597 10,621	25,353 19,225 21,827 18,152 16,349 16,229 10,265	24,68 21,0° 19,88 18,88 16,5 15,82
Legacy Ema Providence I Kaiser Sunn St Charles - Asante Rogu Legacy Good Good Samal Adventist M. Legacy Meri Kaiser West: McKenzie-W. Asante Three Mercy Med G Providence I Bay Area Ho Legacy Mt H Sky Lakes M Tuality Healt Providence I Samaritan A Providence I PeaceHealtt Shriners St Alphonsu Good Sheph Tillamook C: St Anthony I Grande Ron St Alphonsu Curry Genera Wallowa Me Lake District Blue Mounta Harney Distr Pioneer Mer Legacy Silve Providence I St Charles - Mid-Columb Columbia M Samaritan A	anuel Med Center e Portland Med Center unyside Med Center - Bend gue Med Center od Samaritan Med Ctr aritan Regional Med Ctr Med Center erdian Park Med Center stside Med Ctr Willamette Med Ctr gee Rivers Med Center d Center e Medford Med Center	18,230 22,325 19,067 15,052 15,514 10,269 10,077 12,034 8,160 2,880 6,458	17,573 21,680 15,801 15,255 16,657 10,334 9,838 11,468	18,739 23,147 16,854 15,708 17,550 10,597 10,621	19,225 21,827 18,152 16,349 16,229 10,265	21,0° 19,88 18,86 16,50 15,82
Providence I Kaiser Sunn St Charles - Asante Rogu Legacy Good Good Samal Adventist M Legacy Meri Kaiser West McKenzie-W Asante Three Mercy Med G Providence I Bay Area Ho Legacy Mt H Sky Lakes M Tuality Healt Providence I Villamette I Samaritan A Providence I PeaceHealtt Shriners St Alphonsu Good Sheph Tillamook C St Anthony I Grande Ron St Alphonsu Curry Gener Wallowa Me Lake District Blue Mount Harney Distr Pioneer Mer Legacy Silve Providence I St Charles - Mid-Columbia M Samaritan L	e Portland Med Center Inyside Med Center - Bend gue Med Center od Samaritan Med Ctr Initian Regional Med Ctr Initian Park Med Center	22,325 19,067 15,052 15,514 10,269 10,077 12,034 8,160 2,880 6,458	21,680 15,801 15,255 16,657 10,334 9,838 11,468	23,147 16,854 15,708 17,550 10,597 10,621	21,827 18,152 16,349 16,229 10,265	19,88 18,80 16,50 15,82
Kaiser Sunn St Charles - Asante Rogu Legacy Good Good Samal Adventist M. Legacy Meri Kaiser West: McKenzie-W Asante Three Mercy Med G Providence I Bay Area Ho Legacy Mt H Sky Lakes M Tuality Healt Providence I Samaritan A Providence I PeaceHealtt Shriners St Alphonsu Good Sheph Tillamook C St Anthony I Grande Ron St Alphonsu Curry Gener Wallowa Me Lake District Blue Mount: Harney Distr Pioneer Mer Legacy Silve Providence I St Charles - Mid-Columbi Columbia M Samaritan L Providence I St Charles - Mid-Columbi Columbia M Samaritan L	nyside Med Center - Bend gue Med Center od Samaritan Med Ctr aritan Regional Med Ctr Med Center eridian Park Med Center stside Med Ctr Willamette Med Ctr de Rivers Med Center d Center e Medford Med Center	19,067 15,052 15,514 10,269 10,077 12,034 8,160 2,880 6,458	15,801 15,255 16,657 10,334 9,838 11,468	16,854 15,708 17,550 10,597 10,621	18,152 16,349 16,229 10,265	18,80 16,50 15,82
St Charles - Asante Rogu Legacy Good Good Samal Adventist Mi Legacy Meri Kaiser West: McKenzie-W Asante Three Mercy Med G Providence I Bay Area Ho Legacy Mt H Sky Lakes M Tuality Healt Providence I Samaritan A Providence I PeaceHealtt Shriners St Alphonsu Good Sheph Tillamook C St Anthony I Grande Ron St Alphonsu Curry Gener Wallowa Me Lake District Blue Mount: Harney Distr Pioneer Mer Legacy Silve Providence I St Charles - Mid-Columbi Columbia M Samaritan L	- Bend gue Med Center od Samaritan Med Ctr aritan Regional Med Ctr Med Center eridian Park Med Center stside Med Ctr Willamette Med Ctr ee Rivers Med Center d Center e Medford Med Center	15,052 15,514 10,269 10,077 12,034 8,160 2,880 6,458	15,255 16,657 10,334 9,838 11,468	15,708 17,550 10,597 10,621	16,349 16,229 10,265	16,50 15,82
Asante Rogu Legacy Good Good Samal Adventist Mi Legacy Meri Kaiser West: McKenzie-W Asante Three Mercy Med G Providence I Bay Area Ho Legacy Mt H Sky Lakes M Tuality Healt Providence I Samaritan A Providence I PeaceHealtt Shriners St Alphonsu Good Sheph Tillamook C St Anthony I Grande Ron St Alphonsu Curry Gener Wallowa Me Lake District Blue Mount: Harney Distr Pioneer Mer Legacy Silve Providence I St Charles - Mid-Columbia M Samaritan L Providence I St Charles - Mid-Columbia M Samaritan L Providence I St Charles - Mid-Columbia M Samaritan L Providence I	gue Med Center od Samaritan Med Ctr aritan Regional Med Ctr Med Center vidian Park Med Center stside Med Ctr Willamette Med Ctr ee Rivers Med Center d Center e Medford Med Center	15,514 10,269 10,077 12,034 8,160 2,880 6,458	16,657 10,334 9,838 11,468	17,550 10,597 10,621	16,229 10,265	15,8
Legacy Good Good Samal Adventist M. Legacy Meri Kaiser West: McKenzie-W. Asante Three Mercy Med G Providence I Bay Area Ho Legacy Mt H Sky Lakes M Tuality Healt Providence I Samaritan A Providence I PeaceHealtt Shriners St Alphonsu Good Sheph Tillamook C St Anthony I Grande Ron St Alphonsu Curry Gener Wallowa Me Lake District Blue Mount: Harney Distr Pioneer Mer Legacy Silve Providence I St Charles - Mid-Columb Columbia M Samaritan L	od Samaritan Med Ctr aritan Regional Med Ctr Med Center vidian Park Med Center stside Med Ctr Willamette Med Ctr ee Rivers Med Center d Center e Medford Med Center	10,269 10,077 12,034 8,160 2,880 6,458	10,334 9,838 11,468	10,597 10,621	10,265	
Good Samal Adventist M. Legacy Meri Kaiser West: McKenzie-W. Asante Three Mercy Med G Providence I Bay Area Ho Legacy Mt H Sky Lakes M Tuality Healt Providence I Samaritan A Providence I PeaceHealtt Shriners St Alphonsu Good Sheph Tillamook C St Anthony I Grande Ron St Alphonsu Curry Gener Wallowa Me Lake District Blue Mount: Harney Distr Pioneer Mer Legacy Silve Providence I St Charles - Mid-Columb Columbia M Samaritan L Providence I St Charles - Mid-Columbia Columbia M Samaritan L	aritan Regional Med Ctr Med Center vidian Park Med Center stside Med Ctr Willamette Med Ctr vee Rivers Med Center d Center e Medford Med Center	10,077 12,034 8,160 2,880 6,458	9,838 11,468	10,621		9,8
Adventist M. Legacy Meri Kaiser West McKenzie-W. Asante Three Mercy Med G. Providence I Bay Area Ho Legacy Mt H Sky Lakes M. Tuality Healt Providence I Samaritan A Providence I PeaceHealtt Shriners St Alphonsu Good Sheph Tillamook C. St Anthony I Grande Ron St Alphonsu Curry Gener. Wallowa Me Lake District Blue Mount: Harney Distr Pioneer Mer Legacy Silve Providence I St Charles - Mid-Columb. Columbia M Samaritan L Providence I Samaritan L Providence I St Charles - Mid-Columb. Columbia M Samaritan L	Med Center oridian Park Med Center stside Med Ctr Willamette Med Ctr oee Rivers Med Center d Center e Medford Med Center	12,034 8,160 2,880 6,458	11,468		10,297	
Legacy Meri Kaiser West: McKenzie-W Asante Three Mercy Med G Providence I Bay Area Ho Legacy Mt H Sky Lakes M Tuality Heali Providence I Samaritan A Providence I PeaceHealti Shriners St Alphonsu Good Sheph Tillamook C St Anthony I Grande Ron St Alphonsu Curry Gener Wallowa Me Lake District Blue Mount: Harney Distr Pioneer Mer Legacy Silve Providence I St Charles - Mid-Columbi Columbia M Samaritan L	eridian Park Med Center stside Med Ctr Willamette Med Ctr ee Rivers Med Center d Center e Medford Med Center	8,160 2,880 6,458		4	-,	9,8
Kaiser West- McKenzie-W Asante Three Mercy Med G Providence I Bay Area Ho Legacy Mt H Sky Lakes M Tuality Healt Providence I Samaritan A Providence I Samaritan A Providence I Shriners St Alphonsu Good Sheph Tillamook C St Anthony I Grande Ron St Alphonsu Curry Gener Wallowa Me Lake District Blue Mount Harney Distr Pioneer Mer Legacy Silve Providence I St Charles - Mid-Columbia M Samaritan L Providence I Samaritan L	stside Med Ctr Willamette Med Ctr ree Rivers Med Center d Center e Medford Med Center	2,880 6,458	8.668	10,313	10,216	9,2
McKenzie-W Asante Three Mercy Med G Providence I Bay Area Ho Legacy Mt H Sky Lakes M Tuality Healt Providence I Samaritan A Providence I PeaceHealtt Shriners St Alphonsu Good Sheph Tillamook C St Anthony I Grande Ron St Alphonsu Curry Gener Wallowa Me Lake District Blue Mount: Harney Distr Pioneer Mer Legacy Silve Providence I St Charles - Mid-Columbia M Samaritan L Providence I Samaritan L	Willamette Med Ctr ee Rivers Med Center d Center e Medford Med Center	6,458	-,500	9,000	8,804	8,9
Asante Three Mercy Med (Providence Bay Area Ho Legacy Mt H Sky Lakes M Tuality Healt Providence Willamette \ Samaritan A Providence PeaceHealt Shriners St Alphonsu Good Sheph Tillamook C St Anthony H Grande Ron St Alphonsu Curry Genera Wallowa Me Lake District Blue Mounta Harney Distr Pioneer Mer Legacy Silve Providence St Charles - Mid-Columbia M Samaritan L Providence Providence Providence St Charles - Mid-Columbia M Samaritan L	ree Rivers Med Center d Center e Medford Med Center		7,671	7,983	8,198	8,6
Mercy Med (Providence Bay Area Ho Legacy Mt H Sky Lakes M Tuality Healt Providence Willamette Samaritan A Providence PeaceHealt Shriners St Alphonsu Good Sheph Tillamook Ct St Anthony H Grande Ron St Alphonsu Curry Genera Wallowa Me Lake District Blue Mounta Harney Distr Pioneer Mer Legacy Silve Providence St Charles - Mid-Columbi Columbia M Samaritan L Providence St Charles - Mid-Columbia M Samaritan L	d Center e Medford Med Center		6,530	7,585	7,996	3,8
Providence I Bay Area Ho Legacy Mt H Sky Lakes M Tuality Healt Providence I Willamette V Samaritan A Providence I PeaceHealtt Shriners St Alphonsu Good Sheph Tillamook C St Anthony I Grande Ron St Alphonsu Curry Genera Wallowa Me Lake District Blue Mounta Harney Distr Pioneer Mer Legacy Silve Providence I St Charles - Mid-Columbi Columbia M Samaritan L Providence I	e Medford Med Center	6,992	7,572	6,887	6,917	7,2
Bay Area Ho Legacy Mt H Sky Lakes M Tuality Healt Providence I Willamette V Samaritan A Providence I PeaceHealtt Shriners St Alphonsu Good Sheph Tillamook Ct St Anthony H Grande Ron St Alphonsu Curry Genera Wallowa Me Lake District Blue Mounta Harney Distr Pioneer Mer Legacy Silve Providence I St Charles - Mid-Columbi Samaritan L Providence A		7,167	6,938	7,249	7,170	7,:
Legacy Mt H Sky Lakes M Tuality Healt Providence I Willamette V Samaritan A Providence I PeaceHealtt Shriners St Alphonsu Good Sheph Tillamook Ct St Anthony I Grande Ron St Alphonsu Curry Genera Wallowa Me Lake District Blue Mounta Harney Distr Pioneer Mer Legacy Silve Providence I St Charles - Mid-Columbia M Samaritan L Providence I	lospital	6,386	6,276	6,493	6,879	6,
Legacy Mt H Sky Lakes M Tuality Healt Providence I Willamette V Samaritan A Providence I PeaceHealtt Shriners St Alphonsu Good Sheph Tillamook Ct St Anthony I Grande Ron St Alphonsu Curry Genera Wallowa Me Lake District Blue Mounta Harney Distr Pioneer Mer Legacy Silve Providence I St Charles - Mid-Columbia M Samaritan L Providence I		5,774	5,835	5,812	5,878	6,4
Sky Lakes M Tuality Healt Providence I Willamette V Samaritan A Providence I PeaceHealtt Shriners St Alphonsu Good Sheph Tillamook C St Anthony I Grande Ron St Alphonsu Curry Genera Wallowa Me Lake District Blue Mounta Harney Distr Providence I St Charles Mid-Columbi Columbia M Samaritan L	Hood Med Center	5,848	5,768	6,376	6,255	6,0
Tuality Healt Providence \(\) Willamette \(\) Samaritan A Providence \(\) PeaceHealti Shriners St Alphonsu Good Sheph Tillamook C St Anthony I Grande Ron St Alphonsu Curry Genera Wallowa Me Lake District Blue Mounta Harney Distr Pioneer Mer Legacy Silve Providence \(\) St Charles - Mid-Columbia Moamaritan L Providence A Samaritan L Providence A		5,105	5,183	5,132	5,095	5,
Providence \(\) Willamette \(\) Samaritan A \(\) Providence \(\) PeaceHealtl Shriners \(\) St Alphonsu \(\) Good Sheph Tillamook C \(\) St Anthony \(\) Grande Ron \(\) St Alphonsu \(\) Curry Genera Wallowa Me \(\) Lake District Blue Mounta Harney District Pioneer Mer \(\) Legacy Silve \(\) Providence \(\) St Charles \(\) Mid-Columbia M \(\) Samaritan L \(\) Providence \(\) A \(\) Samaritan L \(\) Providence \(\) A \(\) Samaritan L \(\) Providence \(\) A \(\) Providence \(\) A \(\) Samaritan L \(\) Providence \(\) A \(\) A \(\) Providence \(\) A \(\) Providence \(\) A \(\) A \(\) A \(\) A \(\) Providence \(\) A \(\)		4,643	4,448	4,089	4,182	4,
Willamette V Samaritan A Providence I PeaceHealti Shriners St Alphonsu Good Sheph Tillamook C St Anthony I Grande Ron St Alphonsu Curry Genera Wallowa Me Lake District Blue Mounta Harney Distr Pioneer Mer Legacy Silve Providence I St Charles - Mid-Columb Columbia M Samarian L		4,578	5,049	5,103	4,800	4,
Samaritan A Providence I PeaceHealtI Shriners St Alphonsu Good Sheph Tillamook C St Anthony I Grande Ron St Alphonsu Curry Genera Wallowa Me Lake District Blue Mounta Harney Distr Pioneer Mer Legacy Silve Providence I St Charles - Mid-Columbia M Samaritan L Providence I		3,656	3,419	3,356	3,454	3,
Providence le PeaceHealt! Shriners St Alphonsu Good Sheph Tillamook C. St Anthony le Grande Ron. St Alphonsu Curry Genera Wallowa Me Lake District Blue Mounta Harney District Pioneer Mer Legacy Silve Providence le St Charles - Mid-Columbia M. Samaritan L. Providence and Providence le Providence and Samaritan L. Providence and Providence le Providence le St Charles - Mid-Columbia M. Samaritan L. Providence le Providence	•	3,625	3,612	3,544	3,152	3,
PeaceHealtl Shriners St Alphonsu Good Sheph Tillamook C. St Anthony I. Grande Ron. St Alphonsu Curry Genera Wallowa Me Lake District Blue Mounta Harney Distr Pioneer Mer Legacy Silve Providence I. St Charles Mid-Columbi Columbia M Samaitan L						
Shriners St Alphonsu Good Sheph Tillamook C. St Anthony I Grande Ron St Alphonsu Curry Gener. Wallowa Me Lake District Blue Mounta Harney Distr Pioneer Mer Legacy Silve Providence I St Charles - Mid-Columbia M Samaritan L	·	2,794	2,604	2,913	2,707	2,
St Alphonsu Good Sheph Tillamook Cc St Anthony Ic Grande Ron St Alphonsu Curry Genera Wallowa Me Lake District Blue Mounta Harney Distr Pioneer Mer Legacy Silve Providence Ic St Charles - Mid-Columbia Moamaritan L	Ith Sacred Heart University	2,432	2,770	2,611	2,795	2,
Good Sheph Tillamook C. St Anthony H. Grande Ron St Alphonsu Curry Genera Wallowa Me Lake District Blue Mounta Harney Distr Pioneer Mer Legacy Silve Providence I St Charles - Mid-Columb Columbia M Samaritan L	Mad Obs Oakada	537	435	333	372	0
Tillamook Cc St Anthony H Grande Ron St Alphonsu Curry Genera Wallowa Me Lake District Blue Mounta Harney Distr Pioneer Mer Legacy Silve Providence I St Charles - Mid-Columbia M Samaritan L		2,596	2,488	2,439	2,114	2,
St Anthony H Grande Ron St Alphonsu Curry Gener Wallowa Me Lake District Blue Mounta Harney Distr Pioneer Mer Legacy Silve Providence I St Charles - Mid-Columba Mountain Mountain Moun		1,887	1,864	1,801	1,623	1,
Wallowa Me Lake District Blue Mounta Harney Distr Pioneer Mer Legacy Silve Providence I St Charles - Mid-Columbia Columbia M Samaritan L	County Gen Hospital	866	914	1,320	1,233	1,
Wallowa Me Lake District Blue Mounta Harney Distr Pioneer Mer Legacy Silve Providence I St Charles - Mid-Columbia Columbia M Samaritan L		1,476	1,409	1,400	1,395	1,
Wallowa Me Lake District Blue Mounta Harney Distr Pioneer Mer Legacy Silve Providence I St Charles - Mid-Columbia Columbia M Samaritan L		1,458	1,423	1,456	1,361	1,
Wallowa Me Lake District Blue Mounta Harney Distr Pioneer Mer Legacy Silve Providence I St Charles - Mid-Columbia Columbia M Samaritan L	sus Med Ctr-Baker City	791	726	675	709	
Wallowa Me Lake District Blue Mounta Harney Distr Pioneer Mer Legacy Silve Providence I St Charles - Mid-Columbia Columbia M Samaritan L		402	447	469	430	
Harney Distr Pioneer Mer Legacy Silve Providence I St Charles - Mid-Columbia M Samaritan L	lemorial Hospital	490	471	488	443	
Harney Distr Pioneer Mer Legacy Silve Providence I St Charles - Mid-Columbia M Samaritan L		444	402	398	382	
Pioneer Mer Legacy Silve Providence I St Charles - Mid-Columbia M Samaritan L	ntain Hospital	294	255	306	316	
Legacy Silve Providence I St Charles - Mid-Columbia M Samaritan L	strict Hospital	367	323	279	366	
Providence I St Charles - Mid-Columb Columbia M Samaritan L	emorial Heppner	47	36	54	52	
St Charles - Mid-Columbia Columbia M Samaritan L	verton Med Ctr	3,177	3,128	2,941	2,904	3,
Mid-Columbia M Columbia M Samaritan L	e Newberg Med Center	2,368	2,636	2,780	2,674	2,
Columbia M Samaritan L	- Redmond	2,258	2,330	2,574	2,528	2,
Samaritan L	nbia Med Center	2,449	2,403	2,407	2,406	2
Drovidence I	Memorial Hospital	1,521	1,587	1,595	1,578	1
Providence I Ashland Cor Samaritan P	Lebanon Hospital	1,631	1,591	1,714	1,700	1.
Ashland Cor Samaritan P	e Hood River Hospital	1,548	1,549	1,571	1,518	1.
Samaritan P	omm Hospital	1,398	1,300	1,306	1,293	1
D III III	Pacific Comm Hospital	1,396	1,261	1,318	1,303	1
Реасенеац	Ith Peace Harbor	915	1,057	1,024	1,044	1
	lemorial Hospital	1,003	1,009	1,036	930	
	· ·	1,074	1,034	1,006	955	
	North Lincoln Hospital	842	836	933	983	
St Charles -	North Lincoln Hospital e Seaside Hospital	613	581	580	628	
	e Seaside Hospital	681	582	571	567	
	e Seaside Hospital - Prineville	824	647	614	658	
	e Seaside Hospital - Prineville alley Hospital	340	442	393	422	
	e Seaside Hospital - Prineville alley Hospital - Madras					
	e Seaside Hospital - Prineville alley Hospital - Madras Ith Cottage Grove	310	292	309	346	
Southern Co West Valley	e Seaside Hospital - Prineville alley Hospital - Madras Ith Cottage Grove oqua Hospital	211	332 169	230 167	198 113	

	gency Department Visits - Cour Hospital Name	Q4 2013	Q4 2014	Q4 2015	Q4 2016	Q4 201
	Salem Hospital	93,337	97,582	105,645	110,999	109,7
	Providence St Vincent Med Ctr	65,459	59,702	61,193	65,748	65,6
	Legacy Emanuel Med Center	48,170	51,439	54,383	55,299	56,4
	Kaiser Sunnyside Med Center	46,130	47,099	50,462	51,992	53,4
	Providence Portland Med Center	49,818	51,965	54,531	54,599	51,6
	PeaceHealth Sacred Heart Riverbend	46,110	49,601	50,114	48,798	48,1
	Adventist Med Center	49,880	52,928	55,004	48,398	44,7
	Legacy Mt Hood Med Center	41,501	44,758	45,608	45,329	43,6
	McKenzie-Willamette Med Ctr	30,364	35,901	44,927	47,658	43,5
	Mercy Med Center	41,537	41,034	41,580	42,528	41,6
	OHSU Hospital	36,411	37,145	38,745	38,616	37,3
ord nospitals	Asante Rogue Med Center	31,973	35,070	35,672	37,553	37,3
<u>₹</u>	St Charles - Bend	28,593	32,493	32,192	34,775	35,5
7	Tuality Healthcare	37,833	38,273	38,192	35,761	33,8
	Asante Three Rivers Med Center	31,940	31,822	32,488	33,798	32,3
5	PeaceHealth Sacred Heart University	24,105	26,272	29,126	30,292	30,9
5	Kaiser Westside Med Ctr	7,327	22,227	26,397	29,123	30,9
	Legacy Meridian Park Med Center	27,983	29,747	31,116	31,036	30,
	Providence Milwaukie Hospital	28,024	31,185	31,684	31,047	29,:
	Sky Lakes Med Center	19,321	21,848	24,129	27,222	28,
	Bay Area Hospital	20,818	21,351	21,473	23,866	28,
	Providence Willamette Falls	25,539	26,859	28,125	28,596	28,
	Providence Medford Med Center	27,197	28,584	29,265	30,093	28,
	Samaritan Albany Hospital	21,594	23,903	26,616	26,628	27,
	Willamette Valley Med Ctr	22,704	24,928	26,421	26,309	25,
	Good Samaritan Regional Med Ctr	17,621	20,561	22,074	22,198	22,
	-					
	Legacy Good Samaritan Med Ctr	21,486	23,609	22,186	17,712	18,
_	Shriners Cond Shaphard Mod Contar	0 18,328	18,232	19,822	20,021	20,
	Good Shepherd Med Center					
	Grande Ronde Hospital	11,244	11,645	12,211	12,847	13,
<u>0</u>	St Alphonsus Med Ctr-Ontario	17,559	16,360	13,615	12,929	12
2	St Anthony Hospital	11,240	12,745	13,107	12,207	11,
3	Tillamook County Gen Hospital	9,023	9,359	10,078	10,331	10
	St Alphonsus Med Ctr-Baker City	6,792	7,252	7,356	7,262	7
-	Curry General Hospital	3,958	4,500	5,042	5,239	5
10	Blue Mountain Hospital	2,760	3,106	3,511	3,895	3
⋚∥	Harney District Hospital	2,873	3,285	3,319	2,981	3
	Lake District Hospital	3,455	3,574	3,478	3,380	3
	Wallowa Memorial Hospital	2,138	2,282	2,451	2,553	2
	Pioneer Memorial Heppner	781	781	920	832	
	Legacy Silverton Med Ctr	23,795	26,726	27,518	28,038	24
	Providence Newberg Med Center	17,114	19,037	20,666	21,227	21
	St Charles - Redmond	17,060	19,534	20,377	20,405	20
	Samaritan Lebanon Hospital	14,530	17,239	18,027	19,150	19
	Mid-Columbia Med Center	14,850	15,908	16,638	16,622	15
	Samaritan Pacific Comm Hospital	12,292	14,845	15,868	15,870	15
,	West Valley Hospital	12,075	12,725	13,997	14,795	14
ยอรุกเสเร	Santiam Memorial Hospital	10,509	11,524	12,318	12,867	13
Ē	St Charles - Madras	11,033	11,961	13,005	13,311	13
2	Columbia Memorial Hospital	13,149	13,046	13,255	13,786	12
	St Charles - Prineville	9,190	10,976	11,584	12,167	12
<u> </u>	PeaceHealth Cottage Grove	10,502	11,907	11,519	11,676	11
<u>ă</u>	Providence Hood River Hospital	7,982	8,851	9,983	10,913	10
	Samaritan North Lincoln Hospital	8,777	9,238	9,718	9,631	10
	Providence Seaside Hospital	8,441	9,023	9,520	9,477	9
	PeaceHealth Peace Harbor	7,320	8,064	8,497	9,330	9
						8
	Ashland Comm Hospital	7,249	8,216	8,353	9,277	
	Coquille Valley Hospital Southern Coos Hospital	5,231 3,503	6,050 3,845	6,019 4,459	6,102 4,371	6, 4,
	SHITTING HOSTITAL	3.503	3.845	4.459	4.371	4

Hospital Name	Q4 2013	ies (year to date) Q4 2014	Q4 2015	Q4 2016	Q4 201
OHSU Hospital	17,174	17,949	19,030	19,784	21,49
Providence St Vincent Med Ctr	19,142	19,326	12,866	13,439	13,50
Providence Portland Med Center	16,320	14,560	9,819	10,150	8,86
Asante Rogue Med Center	6,887	8,093	8,180	7,591	8,12
Legacy Good Samaritan Med Ctr	7,009	7,263	7,700	7,680	7,99
St Charles - Bend	7,064	7,416	7,433	8,135	7,64
Legacy Emanuel Med Center	7,549	7,768	8,070	7,912	7,63
Sky Lakes Med Center	4,316	5,066	5,222	6,723	6,91
Salem Hospital	6,375	6,652	6,371	6,179	6,45
Adventist Med Center	7,615	7,667	7,948	7,328	6,36
Good Samaritan Regional Med Ctr	5,518	5,669	6,039	5,980	6,33
Asante Three Rivers Med Center PeaceHealth Sacred Heart Riverbend Kaiser Westside Med Ctr Kaiser Sunnyside Med Center Samaritan Albany Hospital Mercy Med Center	3,432	4,026	4,579	5,503	6,2
PeaceHealth Sacred Heart Riverbend	6,005	6,620	6,612	6,694	6,0
Kaiser Westside Med Ctr	981	4,080	5,593	6,150	5,98
Kaiser Sunnyside Med Center	2,428	4,664	5,024	5,114	5,4
Samaritan Albany Hospital	5,432	5,356	5,096	4,892	4,74
Mercy Med Center	3,693	3,835	3,754	4,017	4,1
Providence Medford Med Center	7,389	7,008	3,574	3,791	4,0
McKenzie-Willamette Med Ctr	4,485	5,022	4,041	3,616	4,0
Bay Area Hospital	2,657	2,846	4,106	4,104	3,9
Tuality Healthcare	3,491	3,547	3,713	3,637	3,8
Legacy Meridian Park Med Center	3,472	3,515	3,683	3,772	3,5
Providence Willamette Falls	3,036	2,925	2,926	3,123	2,8
Legacy Mt Hood Med Center	2,047	2,044	2,201	2,405	2,8
Willamette Valley Med Ctr	2,220	2,184	2,339	2,509	2,7
Providence Milwaukie Hospital	4,761	4,773	2,096	2,099	2,4
Shriners	668	703	778	753	8
PeaceHealth Sacred Heart University	0	0	0	0	_
St Anthony Hospital	1,809	2,191	1,986	2,171	2,3
Grande Ronde Hospital	1,767	1,641	1,671	1,554	2,3
Good Shenhard Med Center	2,515	2,784	2,651	2,393	2,0
St Alphonsus Med Ctr-Ontario	2,068	1,997	1,965	1,739	1,7
Curry General Hospital	324	272	352	1,009	1,3
Tillamook County Gen Hospital	1,179	1,373	1,599	1,678	1,2
St Alphonsus Med Ctr-Ontario Curry General Hospital Tillamook County Gen Hospital St Alphonsus Med Ctr-Baker City	987	1,022	1,185	1,143	1,1
Blue Mountain Hospital	155	140	592	764	7
Blue Mountain Hospital Lake District Hospital Wallows Momerial Hospital	401	390	361	328	3
Wallowa Memorial Hospital	215	171	173	165	1
Harney District Hospital	121	96	218	141	-
Pioneer Memorial Heppner	0	0	0	0	
Samaritan Lebanon Hospital	2,259	2,381	2,314	3,078	2,7
St Charles - Redmond	2,315	2,457	2,567	2,605	2,6
Columbia Memorial Hospital	2,073	1,888	2,014	2,135	2,5
Legacy Silverton Med Ctr	3,560	3,923	4,092	4,982	2,5
Providence Newberg Med Center	3,576	3,675	2,502	2,578	2,4
Samaritan Pacific Comm Hospital	1,855	1,946	2,288	2,426	2,4
Mid-Columbia Med Center			1,900		2,0
Ashland Comm Hasnital	2,012	2,023		2,153	
Ashland Comm Hospital Providence Hood River Hospital Santiam Memorial Hospital Page Health Pages Harbor	1,738	1,752	1,712	2,027	1,9
Providence Hood River Hospital	2,229	2,197	1,370	1,965	1,8
Santiam Memorial Hospital PeaceHealth Peace Harbor	1,156	1,169	1,208	1,297	1,3
reacericalur reace Harbor	1,088	1,313	1,467	1,411	1,2
Samaritan North Lincoln Hospital	940	1,035	1,211	1,181	1,:
St Charles - Prineville	726	813	812	849	
i iovidence deaside nospital	877	848	414	696	
West Valley Hospital	393	523	585	670	
Coquille Valley Hospital	839	337	432	469	
Lower Umpqua Hospital	538	484	513	473	4
Southern Coos Hospital	178	229	269	343	4
St Charles - Madras	428	401	447	401	;
PeaceHealth Cottage Grove	0	0	0	0	