

Klamath: A Large County

Cascade Health Alliance
Diane Barr, RN

By the Numbers

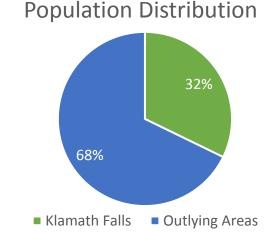


- 5941 square miles
- 65,848 population
 - 11.2 persons per square mile
 - 21,207 in Klamath Falls

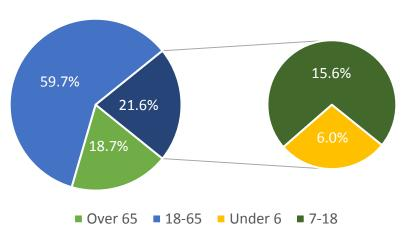
- 18.7% population above age 65
- 21.6% population below age 18
 - 6% below age 6

Source: US Census

http://quickfacts.census.gov/qfd/states/41/41035.html







Challenges



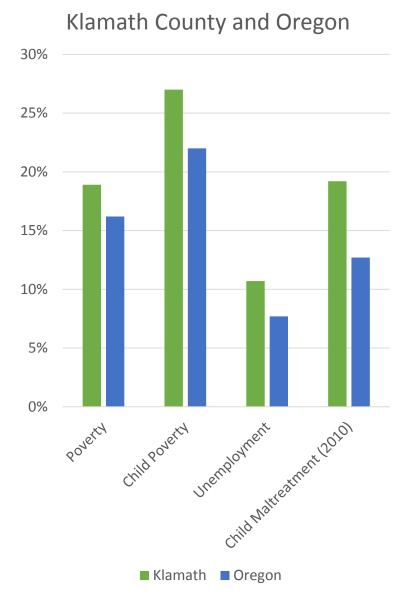
- 2013-2014: unhealthiest county
- 18.9% in poverty
 - Child poverty far above state average
- High unemployment
- Domestic abuse
 - Child abuse rate more than 6% higher than OR
- Other challenges:
 - Substance abuse
 - Housing safety and affordability

Sources:

US Census http://quickfacts.census.gov/qfd/states/41/41035.html

County Health Rankings http://www.countyhealthrankings.org/

Child Abuse and Neglect in Klamath County, Oregon http://ruralstudies.oregonstate.edu/sites/default/files/pub/pdf/RSP 11 2.pdf



Opportunities



Transformation Fund Projects

- Pineview
 - Adolescent Behavioral Health Respite facility
- Jefferson Health Information Exchange (JHIE)
- Mobile Crisis Team for Behavioral Health
- Non-Emergent Medical Transportation
 - Community Health Navigators
- Coordinated Care Management
 - Essette Software
 - MOU for Behavioral Health and APD

Non-Emergent Medical Transformation



- In-home support and transportation
- Community Health Worker/Case Manager coordination
 - Health Improvement Strategies
 - Health Care System Navigation
 - Treatment Goal Success
- Advocacy
- Pharmacy
- Special Dietary Needs



 Frequent and preventable hospital admissions and ER visits

Medication adherence issues

Limited social support

Non-traditional barriers to health

Objectives



• Increase healthcare appointment attendance

Improve medication compliance

Reduce emergency department utilization



Sept 2014

Launched

30 pilot members

3 vans

3 CHWs

August 2015

Expanded

145 Active Cases

4 vans

4 CHWs (including English/Spanish bilingual)

RN Case Manager

Scheduling Coordinator

Future

Case Management

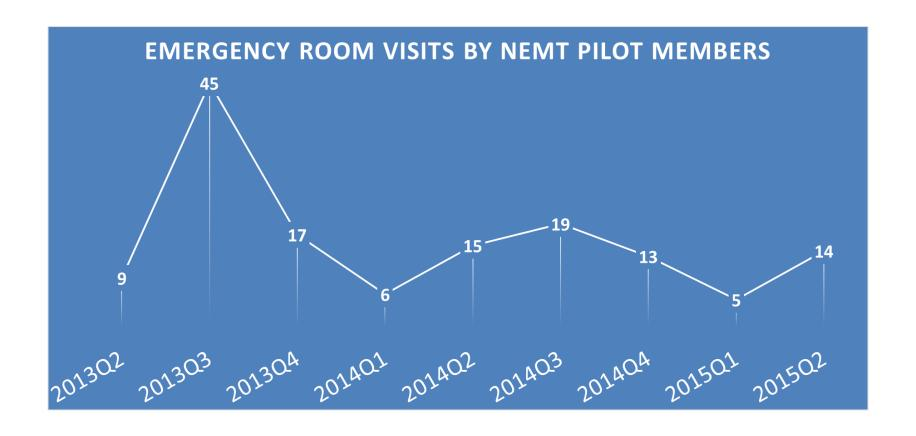
500+ Case Capacity

Mobile Medical Unit

Increase CHW cultural diversity

Serve all of Klamath County regardless of payor







Questions?