Oregon's Weekly Respiratory Syncytial Virus Surveillance Report

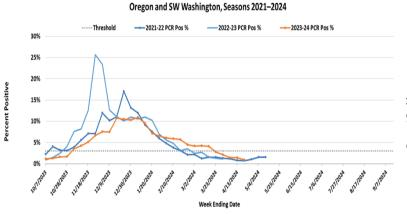
Oregon Public Health Division
Acute & Communicable Disease Prevention Program



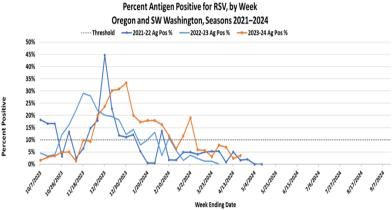
Published April 24, 2024

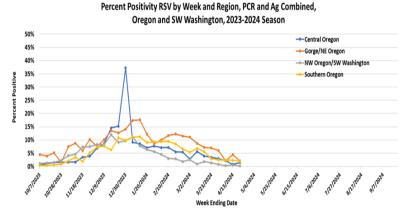
Week 16: April 14, 2024 – April 20, 2024								
	PCR 1	<u> Festing</u>	Ag T	Ag Testing		<u>Week Totals</u>		
Region	# Performed	# Positive (%)	# Performed	# Positive (%)	# of RSV Tests Performed	# of RSV Tests Positive (%)		
NW OR/SW WA	1,107	2 (0.2%)	0	0 (0.0%)	1,107	2 (0.2%)		
CENTRAL OR	444	6 (1.4%)	28	1 (3.6%)	472	7 (1.5%)		
GORGE/NE OR	145	3 (2.1%)	0	0 (0.0%)	145	3 (2.1%)		
SOUTHERN OR	361	7 (1.9%)	0	0 (0.0%)	361	7 (1.9%)		
Totals:	2,057	18 (0.9%)	28	1 (3.6%)	2,085	19 (0.9%)		

Week 16 data: 18 (0.9%) PCR tests and 1 (3.6%) Ag tests detected RSV. 14 out of 24 sentinel laboratories reported in week 16.



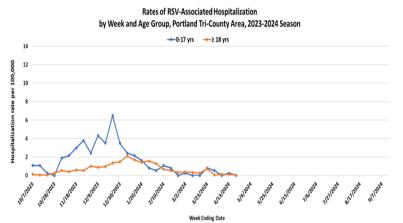
Percent PCR Positive for RSV, by Week

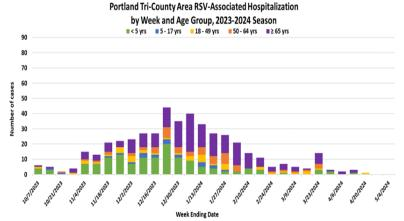




2023-2024 RSV surveillance in Oregon began on October 1, 2023. On November 11, 2023, Oregon met criteria for RSV season onset. **Oregon met criteria for season offset on March 30, 2024**. As defined by CDC, the RSV season onset is the first of 2 consecutive weeks during which the mean percentage of specimens testing positive for RSV antigen is $\geq \! 10\%$ or the mean percentage of specimens testing positive for RSV by PCR is $\geq \! 3\%$, whichever occurs first. 24 laboratories in Oregon and southwest Washington participate in sentinel laboratory surveillance by reporting the numbers of RSV tests conducted and the number positive.

460 residents of the Portland Tri-County area have been hospitalized with RSV to date this season; of these, 141 (31%) have been children <5 years old, and 202 (44%) have been adults ≥65 years old. RSV-associated hospitalizations and rates reflect data from the Respiratory Syncytial Virus Hospitalization Surveillance Network (RSV-NET). In Oregon, RSV-NET conducts population-based RSV surveillance in Clackamas, Multnomah, and Washington counties. For more information regarding Oregon RSV surveillance,





Oregon's Weekly Respiratory Syncytial Virus Surveillance Report

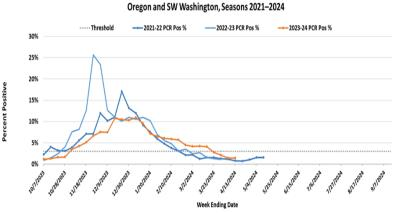
Oregon Public Health Division
Acute & Communicable Disease Prevention Program



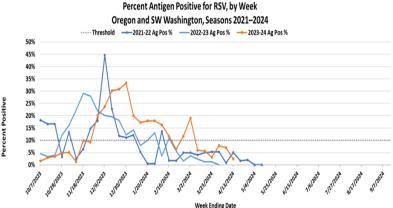
Published April 17, 2024

Week 15: April 7, 2024 – April 13, 2024								
	PCR T	<u> Festing</u>	Ag T	Ag Testing		Week Totals		
Region	# Performed	# Positive (%)	# Performed	# Positive (%)	# of RSV Tests Performed	# of RSV Tests Positive (%)		
NW OR/SW WA	901	5 (0.6%)	0	0 (0.0%)	901	5 (0.6%)		
CENTRAL OR	475	3 (0.6%)	30	1 (3.3%)	505	4 (0.8%)		
GORGE/NE OR	212	10 (4.7%)	12	0 (0.0%)	224	10 (4.5%)		
SOUTHERN OR	425	10 (2.4%)	0	0 (0.0%)	425	10 (2.4%)		
Totals:	2,013	28 (1.4%)	42	1 (2.4%)	2,055	29 (1.4%)		

Week 15 data: 28 (1.4%) PCR tests and 1 (2.4%) Ag tests detected RSV. 14 out of 24 sentinel laboratories reported in week 15.

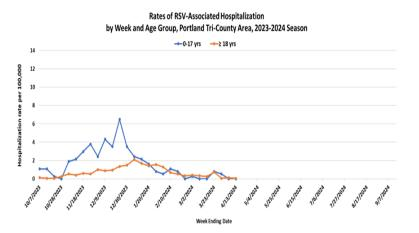


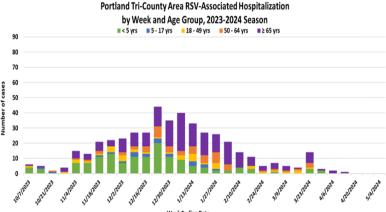
Percent PCR Positive for RSV, by Week



2023-2024 RSV surveillance in Oregon began on October 1, 2023. On November 11, 2023, Oregon met criteria for RSV season onset. **Oregon met criteria for season offset on March 30, 2024**. As defined by CDC, the RSV season onset is the first of 2 consecutive weeks during which the mean percentage of specimens testing positive for RSV antigen is ≥10% or the mean percentage of specimens testing positive for RSV by PCR is ≥3%, whichever occurs first. 24 laboratories in Oregon and southwest Washington participate in sentinel laboratory surveillance by reporting the numbers of RSV tests conducted and the number positive.

457 residents of the Portland Tri-County area have been hospitalized with RSV to date this season; of these, 140 (31%) have been children <5 years old, and 201 (44%) have been adults ≥65 years old. RSV-associated hospitalizations and rates reflect data from the Respiratory Syncytial Virus Hospitalization Surveillance Network (RSV-NET). In Oregon, RSV-NET conducts population-based RSV surveillance in Clackamas, Multnomah, and Washington counties. For more information regarding Oregon RSV surveillance,





Oregon's Weekly Respiratory Syncytial Virus Surveillance Report

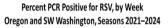
Oregon Public Health Division
Acute & Communicable Disease Prevention Program

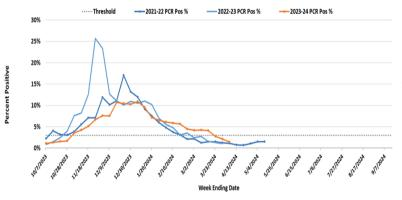


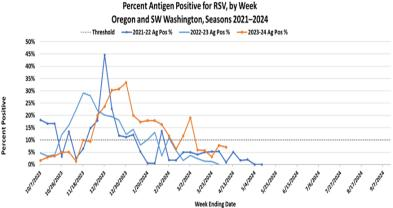
Published April 10, 2024

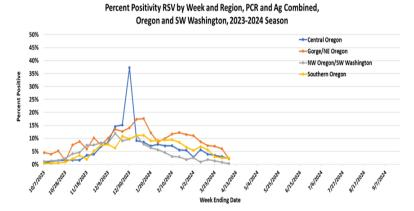
Week 14: March 31, 2024 – April 6, 2024								
	PCR T	<u> Festing</u>	Ag Testing		Week Totals			
Region	# Performed	# Positive (%)	# Performed	# Positive (%)	# of RSV Tests Performed	# of RSV Tests Positive (%)		
NW OR/SW WA	664	2 (0.3%)	0	0 (0.0%)	664	2 (0.3%)		
CENTRAL OR	506	8 (1.6%)	43	4 (9.3%)	549	12 (2.2%)		
GORGE/NE OR	226	5 (2.2%)	14	0 (0.0%)	240	5 (2.1%)		
SOUTHERN OR	463	11 (2.4%)	0	0 (0.0%)	463	11 (2.4%)		
Totals:	1,859	26 (1.4%)	57	4 (7.0%)	1,916	30 (1.6%)		

Week 14 data: 26 (1.4%) PCR tests and 4 (7.0%) Ag tests detected RSV. 11 out of 24 sentinel laboratories reported in week 14.



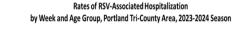


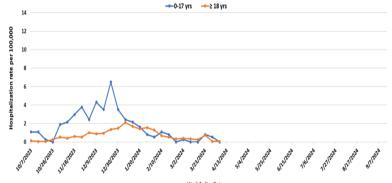


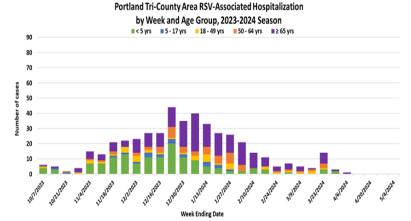


2023-2024 RSV surveillance in Oregon began on October 1, 2023. On November 11, 2023, Oregon met criteria for RSV season onset. **Oregon met criteria for season offset on March 30, 2024**. As defined by CDC, the RSV season onset is the first of 2 consecutive weeks during which the mean percentage of specimens testing positive for RSV antigen is ≥10% or the mean percentage of specimens testing positive for RSV by PCR is ≥3%, whichever occurs first. 24 laboratories in Oregon and southwest Washington participate in sentinel laboratory surveillance by reporting the numbers of RSV tests conducted and the number positive.

455 residents of the Portland Tri-County area have been hospitalized with RSV to date this season; of these, 140 (31%) have been children <5 years old, and 199 (44%) have been adults ≥65 years old. RSV-associated hospitalizations and rates reflect data from the Respiratory Syncytial Virus Hospitalization Surveillance Network (RSV-NET). In Oregon, RSV-NET conducts population-based RSV surveillance in Clackamas, Multnomah, and Washington counties. For more information regarding Oregon RSV surveillance,







Oregon's Weekly Respiratory Syncytial Virus Surveillance Report

Oregon Public Health Division
Acute & Communicable Disease Prevention Program

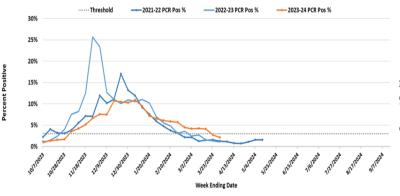



Published April 3, 2024

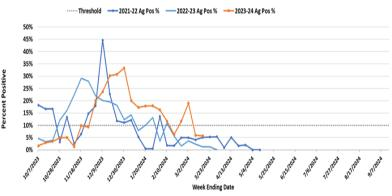
Week 13: March 24, 2024 – March 30, 2024								
	PCR T	<u> Testing</u>	Ag To	Ag Testing		<u>Totals</u>		
Region	# Performed	# Positive (%)	# Performed	# Positive (%)	# of RSV Tests Performed	# of RSV Tests Positive (%)		
NW OR/SW WA	1,036	8 (0.8%)	0	0 (0.0%)	1,036	8 (0.8%)		
CENTRAL OR	519	13 (2.5%)	54	4 (7.4%)	573	17 (3.0%)		
GORGE/NE OR	256	15 (5.9%)	10	1 (10.0%)	266	16 (6.0%)		
SOUTHERN OR	602	15 (2.5%)	0	0 (0.0%)	602	15 (2.5%)		
Totals:	2,413	51 (2.1%)	64	5 (7.8%)	2,477	56 (2.3%)		

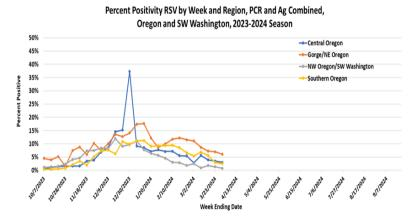
Week 13 data: 51 (2.1%) PCR tests and 5 (7.8%) Ag tests detected RSV. 13 out of 24 sentinel laboratories reported in week 13.

Percent PCR Positive for RSV, by Week
Oregon and SW Washington, Seasons 2021–2024



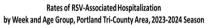


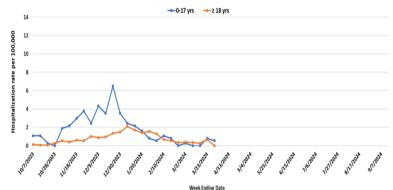


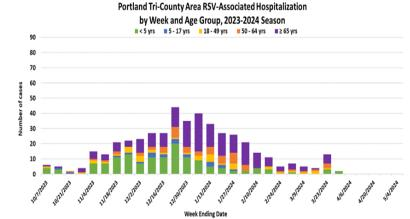


2023-2024 RSV surveillance in Oregon began on October 1, 2023. On November 11, 2023, Oregon met criteria for RSV season onset. **Oregon met criteria for season offset on March 30, 2024**. As defined by CDC, the RSV season onset is the first of 2 consecutive weeks during which the mean percentage of specimens testing positive for RSV antigen is ≥10% or the mean percentage of specimens testing positive for RSV by PCR is ≥3%, whichever occurs first. 24 laboratories in Oregon and southwest Washington participate in sentinel laboratory surveillance by reporting the numbers of RSV tests conducted and the number positive.

452 residents of the Portland Tri-County area have been hospitalized with RSV to date this season; of these, 140 (31%) have been children <5 years old, and 196 (43%) have been adults ≥65 years old. RSV-associated hospitalizations and rates reflect data from the Respiratory Syncytial Virus Hospitalization Surveillance Network (RSV-NET). In Oregon, RSV-NET conducts population-based RSV surveillance in Clackamas, Multnomah, and Washington counties. For more information regarding Oregon RSV surveillance,







Oregon's Weekly Respiratory Syncytial Virus Surveillance Report

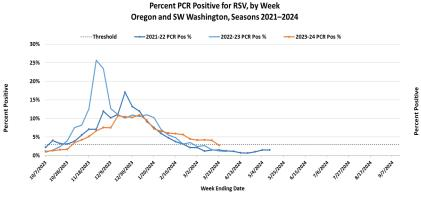
Oregon Public Health Division
Acute & Communicable Disease Prevention Program

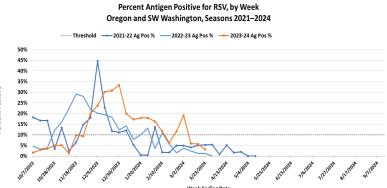


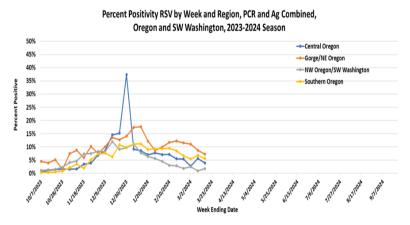
Published March 27, 2024

Week 12: March 17, 2024 – March 23, 2024								
	PCR T	<u> Festing</u>	Ag T	Ag Testing		Week Totals		
Region	# Performed	# Positive (%)	# Performed	# Positive (%)	# of RSV Tests Performed	# of RSV Tests Positive (%)		
NW OR/SW WA	905	12 (1.3%)	0	0 (0.0%)	905	12 (1.3%)		
CENTRAL OR	0	0 (0%)	87	3 (3.4%)	87	3 (3.4%)		
GORGE/NE OR	263	19 (7.2%)	9	0 (0.0%)	272	19 (7.0%)		
SOUTHERN OR	375	11 (2.9%)	0	0 (0.0%)	375	11 (2.9%)		
Totals:	1,543	42 (2.7%)	96	3 (3.1%)	1,639	45 (2.7%)		

Week 12 data: 42 (2.7%) PCR tests and 3 (3.1%) Ag tests detected RSV. 12 out of 24 sentinel laboratories reported in week 12.

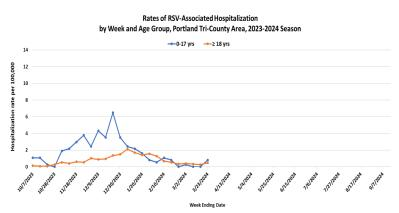


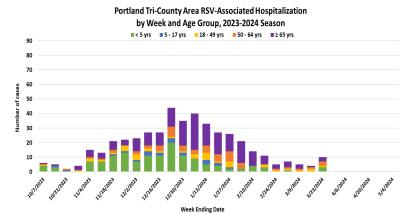




2023-2024 RSV surveillance in Oregon began on October 1, 2023. On November 11, 2023, Oregon met criteria for RSV season onset. As defined by CDC, the RSV season onset is the first of 2 consecutive weeks during which the mean percentage of specimens testing positive for RSV antigen is ≥10% or the mean percentage of specimens testing positive for RSV by PCR is ≥3%, whichever occurs first. 24 laboratories in Oregon and southwest Washington participate in sentinel laboratory surveillance by reporting the numbers of RSV tests conducted and the number positive.

447 residents of the Portland Tri-County area have been hospitalized with RSV to date this season; of these, 138 (31%) have been children <5 years old, and 193 (43%) have been adults ≥65 years old. RSV-associated hospitalizations and rates reflect data from the Respiratory Syncytial Virus Hospitalization Surveillance Network (RSV-NET). In Oregon, RSV-NET conducts population-based RSV surveillance in Clackamas, Multnomah, and Washington counties. For more information regarding Oregon RSV surveillance, please see: www.oregon.gov/rsvdata





Oregon's Weekly Respiratory Syncytial Virus Surveillance Report

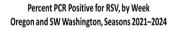
Oregon Public Health Division
Acute & Communicable Disease Prevention Program

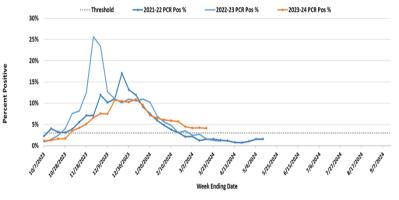


Published March 20, 2024

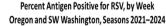
Week 11: March 10, 2024 – March 16, 2024								
	PCR T	<u> Festing</u>	Ag T	Ag Testing		Week Totals		
Region	# Performed	# Positive (%)	# Performed	# Positive (%)	# of RSV Tests Performed	# of RSV Tests Positive (%)		
NW OR/SW WA	770	14 (1.8%)	0	0 (0.0%)	770	14 (1.8%)		
CENTRAL OR	570	22 (3.9%)	92	4 (4.3%)	662	26 (3.9%)		
GORGE/NE OR	332	23 (6.9%)	14	2 (14.3%)	346	25 (7.2%)		
SOUTHERN OR	603	34 (5.6%)	0	0 (0.0%)	603	34 (5.6%)		
Totals:	2,275	93 (4.1%)	106	6 (5.7%)	2,381	99 (4.2%)		

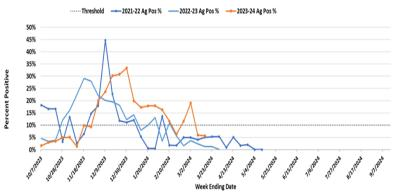
Week 11 data: 93 (4.1%) PCR tests and 6 (5.7%) Ag tests detected RSV. 15 out of 24 sentinel laboratories reported in week 11.





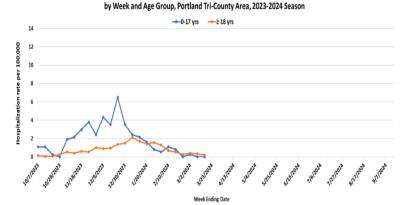
Percent Positivity RSV by Week and Region, PCR and Ag Combined,





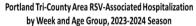
Oregon and SW Washington, 2023-2024 Season 50% 45% 4-Central Oregon 40% 40W Oregon/SW Washington 30% 5outhern Oregon

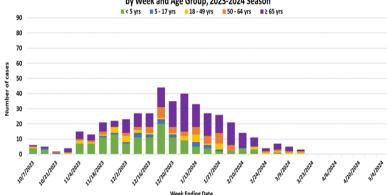
Rates of RSV-Associated Hospitalization



2023-2024 RSV surveillance in Oregon began on October 1, 2023. On November 11, 2023, Oregon met criteria for RSV season onset. As defined by CDC, the RSV season onset is the first of 2 consecutive weeks during which the mean percentage of specimens testing positive for RSV antigen is ≥10% or the mean percentage of specimens testing positive for RSV antigen is ≥10% or the mean percentage of specimens testing positive for RSV by PCR is ≥3%, whichever occurs first. 24 laboratories in Oregon and southwest Washington participate in sentinel laboratory surveillance by reporting the numbers of RSV tests conducted and the number positive.

435 residents of the Portland Tri-County area have been hospitalized with RSV to date this season; of these, 135 (31%) have been children <5 years old, and 189 (43%) have been adults ≥65 years old. RSV-associated hospitalizations and rates reflect data from the Respiratory Syncytial Virus Hospitalization Surveillance Network (RSV-NET). In Oregon, RSV-NET conducts population-based RSV surveillance in Clackamas, Multnomah, and Washington counties. For more information regarding Oregon RSV surveillance, please see: www.oregon.gov/rsvdata





Oregon's Weekly Respiratory Syncytial Virus Surveillance Report

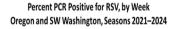
Oregon Public Health Division
Acute & Communicable Disease Prevention Program

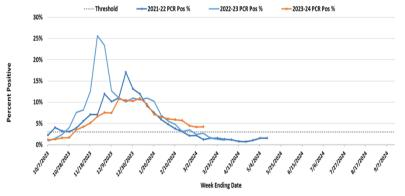


Published March 13, 2024

Week 10: March 3, 2024 – March 9, 2024								
	PCR Testing		Ag Testing		Week Totals			
Region	# Performed	# Positive (%)	# Performed	# Positive (%)	# of RSV Tests Performed	# of RSV Tests Positive (%)		
NW OR/SW WA	1,096	10 (0.9%)	0	0 (0.0%)	1,096	10 (0.9%)		
CENTRAL OR	616	36 (5.8%)	97	4 (4.1%)	713	40 (5.6%)		
GORGE/NE OR	290	24 (8.3%)	20	3 (15.0%)	310	27 (8.7%)		
SOUTHERN OR	542	37 (6.8%)	1	0 (0.0%)	543	37 (6.8%)		
Totals:	2,544	107 (4.2%)	118	7 (5.9%)	2,662	114 (4.3%)		

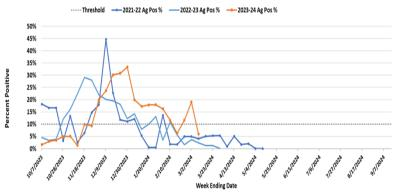
Week 10 data: 107 (4.2%) PCR tests and 7 (5.9%) Ag tests detected RSV. 15 out of 24 sentinel laboratories reported in week 10.





Percent Positivity RSV by Week and Region, PCR and Ag Combined,

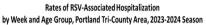


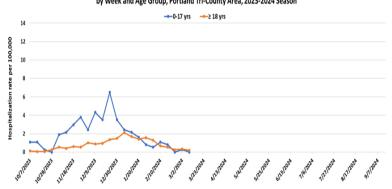


vember 11, 2023, Oregon met criteria for RSV season onset. As defined by CDC, the RSV season onset is the first of 2 consecutive weeks during which the mean percentage of specimens testing positive for RSV antigen is ≥10% or the mean percentage of specimens testing positive for RSV by PCR is ≥3%, whichever occurs first. 24 laboratories in Oregon and southwest Washington participate in sentinel laboratory surveillance by reporting the numbers of RSV tests conducted and the number positive.

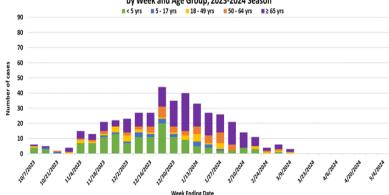
2023-2024 RSV surveillance in Oregon began on October 1, 2023. On No-

429 residents of the Portland Tri-County area have been hospitalized with RSV to date this season; of these, 135 (31%) have been children <5 years old, and 186 (43%) have been adults ≥65 years old. RSV-associated hospitalizations and rates reflect data from the Respiratory Syncytial Virus Hospitalization Surveillance Network (RSV-NET). In Oregon, RSV-NET conducts population-based RSV surveillance in Clackamas, Multnomah, and Washington counties. For more information regarding Oregon RSV surveillance, please see: www.oregon.gov/rsvdata





Portland Tri-County Area RSV-Associated Hospitalization by Week and Age Group, 2023-2024 Season



Oregon's Weekly Respiratory Syncytial Virus Surveillance Report

Oregon Public Health Division
Acute & Communicable Disease Prevention Program

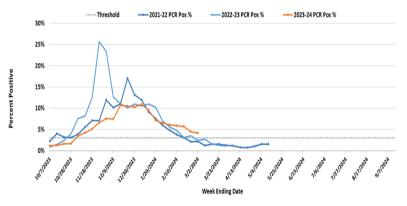


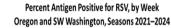
Published March 6, 2024

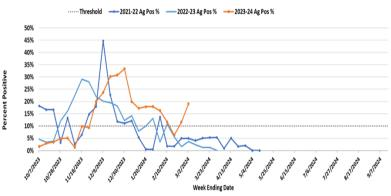
Week 9: February 25, 2024 – March 2, 2024								
	PCR T	<u> Festing</u>	Ag T	Ag Testing		<u>Week Totals</u>		
Region	# Performed	# Positive (%)	# Performed	# Positive (%)	# of RSV Tests Performed	# of RSV Tests Positive (%)		
NW OR/SW WA	1,153	29 (2.5%)	0	0 (0.0%)	1,153	29 (2.5%)		
CENTRAL OR	650	18 (2.8%)	0	0 (0.0%)	650	18 (2.8%)		
GORGE/NE OR	306	34 (11.1%)	19	2 (10.5%)	325	36 (11.1%)		
SOUTHERN OR	666	34 (5.1%)	2	2 (100.0%)	668	36 (5.4%)		
Totals:	2,775	115 (4.1%)	21	4 (19.0%)	2,796	119 (4.3%)		

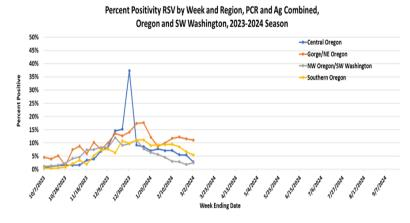
Week 9 data: 115 (4.1%) PCR tests and 4 (19.0%) Ag tests detected RSV. 15 out of 24 sentinel laboratories reported in week 9.

Percent PCR Positive for RSV, by Week
Oregon and SW Washington, Seasons 2021–2024



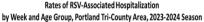


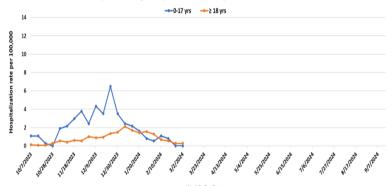




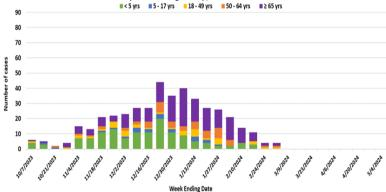
2023-2024 RSV surveillance in Oregon began on October 1, 2023. On November 11, 2023, Oregon met criteria for RSV season onset. As defined by CDC, the RSV season onset is the first of 2 consecutive weeks during which the mean percentage of specimens testing positive for RSV antigen is ≥10% or the mean percentage of specimens testing positive for RSV by PCR is ≥3%, whichever occurs first. 24 laboratories in Oregon and southwest Washington participate in sentinel laboratory surveillance by reporting the numbers of RSV tests conducted and the number positive.

424 residents of the Portland Tri-County area have been hospitalized with RSV to date this season; of these, 134 (32%) have been children <5 years old, and 183 (43%) have been adults ≥65 years old. RSV-associated hospitalizations and rates reflect data from the Respiratory Syncytial Virus Hospitalization Surveillance Network (RSV-NET). In Oregon, RSV-NET conducts population-based RSV surveillance in Clackamas, Multnomah, and Washington counties. For more information regarding Oregon RSV surveillance, please see: www.oregon.gov/rsvdata





Portland Tri-County Area RSV-Associated Hospitalization by Week and Age Group, 2023-2024 Season ■ < 5 yrs ■ 5 - 17 yrs ■ 18 - 49 yrs ■ 50 - 64 yrs ■ ≥ 65 yrs



Oregon's Weekly Respiratory Syncytial Virus Surveillance Report

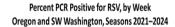
Oregon Public Health Division
Acute & Communicable Disease Prevention Program

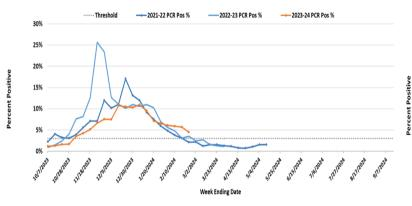


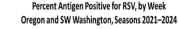
Published February 28, 2024

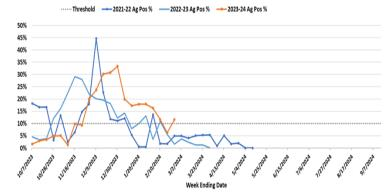
Week 8: February 18, 2024 – February 24, 2024								
	PCR T	<u> </u>	Ag T	Ag Testing		<u>Week Totals</u>		
Region	# Performed	# Positive (%)	# Performed	# Positive (%)	# of RSV Tests Performed	# of RSV Tests Positive (%)		
NW OR/SW WA	1,427	26 (1.8%)	0	0 (0.0%)	1,427	26 (1.8%)		
CENTRAL OR	612	30 (4.9%)	107	9 (8.4%)	719	39 (5.4%)		
GORGE/NE OR	310	37 (11.9%)	11	0 (0.0%)	321	37 (11.5%)		
SOUTHERN OR	787	47 (6.0%)	11	6 (54.5%)	798	53 (6.6%)		
Totals:	3,136	140 (4.5%)	129	15 (11.6%)	3,265	155 (4.7%)		

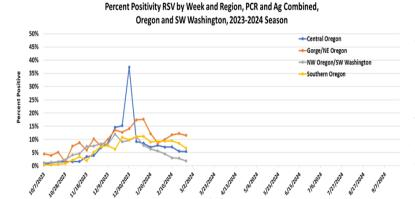
Week 8 data: 140 (4.5%) PCR tests and 15 (11.6%) Ag tests detected RSV. 17 out of 24 sentinel laboratories reported in week 8.







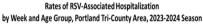


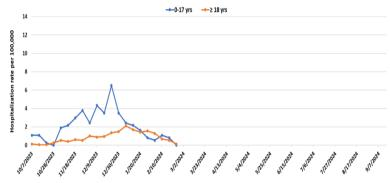


2023-2024 RSV surveillance in Oregon began on October 1, 2023. On November 11, 2023, Oregon met criteria for RSV season onset. As defined by CDC, the RSV season onset is the first of 2 consecutive weeks during which the mean percentage of specimens testing positive for RSV antigen is ≥10% or the mean percentage of specimens testing positive for RSV antigen is ≥10% or the mean percentage of specimens testing positive for RSV by PCR is ≥3%, whichever occurs first. 24 laboratories in Oregon and southwest Washington participate in sentinel laboratory surveillance by reporting the numbers of RSV tests conducted and the number positive.

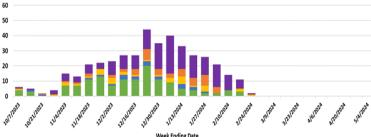
418 residents of the Portland Tri-County area have been hospitalized with RSV to date this season; of these, 134 (32%) have been children <5 years old, and 180 (43%) have been adults ≥65 years old. RSV-associated hospitalizations and rates reflect data from the Respiratory Syncytial Virus Hospitalization Surveillance Network (RSV-NET). In Oregon, RSV-NET conducts population-based RSV surveillance in Clackamas, Multnomah, and Washington counties. For more information regarding Oregon RSV surveillance, please see: www.oregon.gov/rsvdata

Portland Tri-County Area RSV-Associated Hospitalization





by Week and Age Group, 2023-2024 Season ■ < 5 yrs ■ 5 - 17 yrs ■ 18 - 49 yrs ■ 50 - 64 yrs ■ ≥ 65 yrs



Oregon's Weekly Respiratory Syncytial Virus Surveillance Report

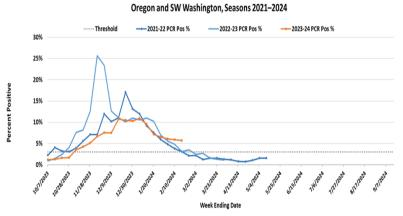
Oregon Public Health Division
Acute & Communicable Disease Prevention Program



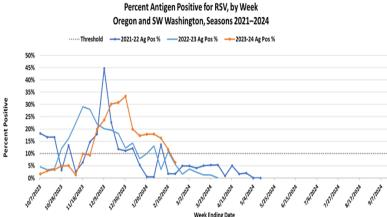
Published February 21, 2024

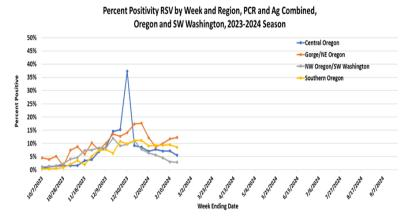
Week 7: February 11, 2024 – February 17, 2024								
	PCR '	<u>Testing</u>	Ag To	Ag Testing		<u>Totals</u>		
Region	# Performed	# Positive (%)	# Performed	# Positive (%)	# of RSV Tests Performed	# of RSV Tests Positive (%)		
NW OR/SW WA	1,216	35 (2.9%)	0	0 (0.0%)	1,216	35 (2.9%)		
CENTRAL OR	555	32 (5.8%)	96	4 (4.2%)	651	36 (5.5%)		
GORGE/NE OR	229	28 (12.2%)	8	1 (12.5%)	237	29 (12.2%)		
SOUTHERN OR	696	58 (8.3%)	7	2 (28.6%)	703	60 (8.5%)		
Totals:	2,696	153 (5.7%)	111	7 (6.3%)	2,807	160 (5.7%)		

Week 7 data: 153 (5.7%) PCR tests and 7 (6.3%) Ag tests detected RSV. 16 out of 24 sentinel laboratories reported in week 7.



Percent PCR Positive for RSV, by Week

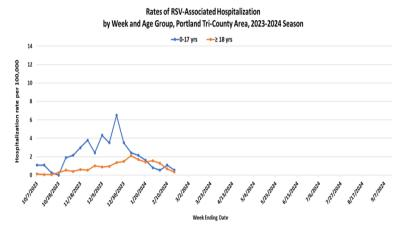


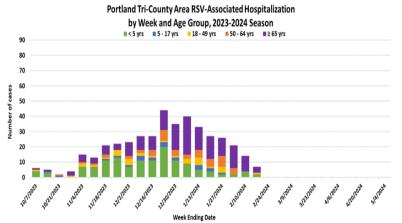


vember 11, 2023, Oregon met criteria for RSV season onset. As defined by CDC, the RSV season onset is the first of 2 consecutive weeks during which the mean percentage of specimens testing positive for RSV antigen is ≥10% or the mean percentage of specimens testing positive for RSV by PCR is ≥3%, whichever occurs first. 24 laboratories in Oregon and southwest Washington participate in sentinel laboratory surveillance by reporting the numbers of RSV tests conducted and the number positive.

2023-2024 RSV surveillance in Oregon began on October 1, 2023. On No-

412 residents of the Portland Tri-County area have been hospitalized with RSV to date this season; of these, 133 (32%) have been children <5 years old, and 177 (43%) have been adults ≥65 years old. RSV-associated hospitalizations and rates reflect data from the Respiratory Syncytial Virus Hospitalization Surveillance Network (RSV-NET). In Oregon, RSV-NET conducts population-based RSV surveillance in Clackamas, Multnomah, and Washington counties. For more information regarding Oregon RSV surveillance,





Oregon's Weekly Respiratory Syncytial Virus Surveillance Report

Oregon Public Health Division
Acute & Communicable Disease Prevention Program

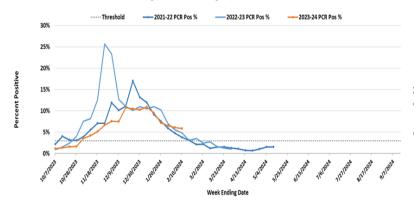


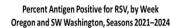
Published February 14, 2024

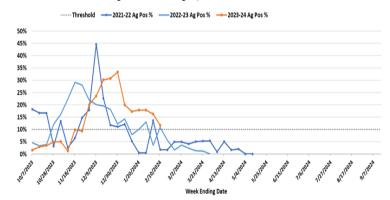
Week 6: February 4, 2024 – February 10, 2024								
	PCR T	<u>Testing</u>	Ag To	Ag Testing		Week Totals		
Region	# Performed	# Positive (%)	# Performed	# Positive (%)	# of RSV Tests Performed	# of RSV Tests Positive (%)		
NW OR/SW WA	1,352	41 (3.0%)	0	0 (0.0%)	1,352	41 (3.0%)		
CENTRAL OR	559	34 (6.1%)	97	13 (13.4%)	656	47 (7.2%)		
GORGE/NE OR	259	32 (12.4%)	23	1 (4.3%)	282	33 (11.7%)		
SOUTHERN OR	560	53 (9.5%)	0	0 (0.0%)	560	53 (9.5%)		
Totals:	2,730	160 (5.9%)	120	14 (11.7%)	2,850	174 (6.1%)		

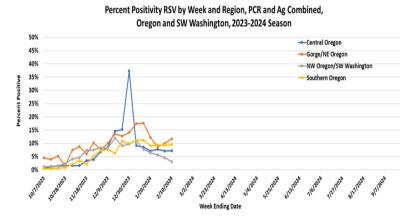
Week 6 data: 160 (5.9%) PCR tests and 14 (11.7%) Ag tests detected RSV. 17 out of 24 sentinel laboratories reported in week 6.

Percent PCR Positive for RSV, by Week
Oregon and SW Washington, Seasons 2021–2024






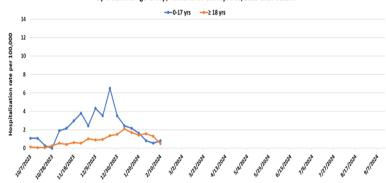




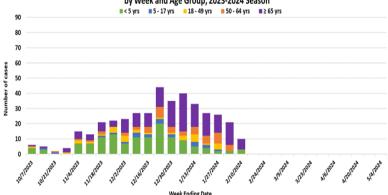
2023-2024 RSV surveillance in Oregon began on October 1, 2023. On November 11, 2023, Oregon met criteria for RSV season onset. As defined by CDC, the RSV season onset is the first of 2 consecutive weeks during which the mean percentage of specimens testing positive for RSV antigen is ≥10% or the mean percentage of specimens testing positive for RSV by PCR is ≥3%, whichever occurs first. 24 laboratories in Oregon and southwest Washington participate in sentinel laboratory surveillance by reporting the numbers of RSV tests conducted and the number positive.

401 residents of the Portland Tri-County area have been hospitalized with RSV to date this season; of these, 130 (32%) have been children <5 years old, and 170 (42%) have been adults ≥65 years old. RSV-associated hospitalizations and rates reflect data from the Respiratory Syncytial Virus Hospitalization Surveillance Network (RSV-NET). In Oregon, RSV-NET conducts population-based RSV surveillance in Clackamas, Multnomah, and Washington counties. For more information regarding Oregon RSV surveillance, please see: www.oregon.gov/rsvdata





Portland Tri-County Area RSV-Associated Hospitalization by Week and Age Group, 2023-2024 Season



Oregon's Weekly Respiratory Syncytial Virus Surveillance Report

Oregon Public Health Division
Acute & Communicable Disease Prevention Program



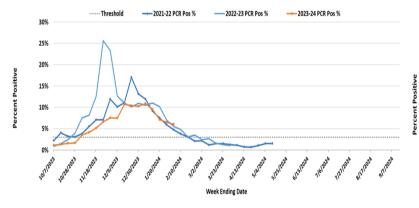
Published February 7, 2024

Week 5: January 28, 2024 – February 3, 2024								
	PCR '	<u>Testing</u>	Ag To	Ag Testing		<u>Week Totals</u>		
Region	# Performed	# Positive (%)	# Performed	# Positive (%)	# of RSV Tests Performed	# of RSV Tests Positive (%)		
NW OR/SW WA	1,493	68 (4.6%)	0	0 (0.0%)	1,493	68 (4.6%)		
CENTRAL OR	497	29 (5.8%)	94	13 (13.8%)	591	42 (7.1%)		
GORGE/NE OR	175	18 (10.3%)	26	2 (7.7%)	201	20 (10.0%)		
SOUTHERN OR	654	56 (8.6%)	9	6 (66.7%)	663	62 (9.4%)		
Totals:	2,819	171 (6.1%)	129	21 (16.3%)	2,948	192 (6.5%)		

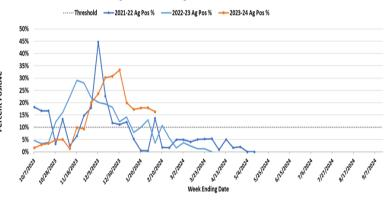
Week 5 data: 171 (6.1%) PCR tests and 21 (16.3%) Ag tests detected RSV. 17 out of 24 sentinel laboratories reported in week 5.

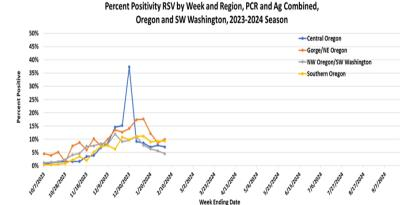
ຶ 50

Percent PCR Positive for RSV, by Week
Oregon and SW Washington, Seasons 2021–2024



Percent Antigen Positive for RSV, by Week
Oregon and SW Washington, Seasons 2021–2024



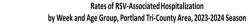


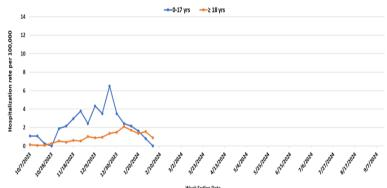
CDC, the RSV season onset is the first of 2 consecutive weeks during which the mean percentage of specimens testing positive for RSV antigen is ≥10% or the mean percentage of specimens testing positive for RSV by PCR is ≥3%, whichever occurs first. 24 laboratories in Oregon and southwest Washington participate in sentinel laboratory surveillance by reporting the numbers of RSV tests conducted and the number positive.

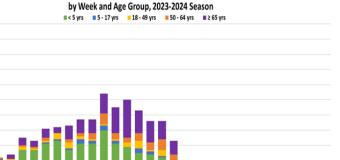
2023-2024 RSV surveillance in Oregon began on October 1, 2023. On No-

vember 11, 2023, Oregon met criteria for RSV season onset. As defined by

382 residents of the Portland Tri-County area have been hospitalized with RSV to date this season; of these, 125 (33%) have been children <5 years old, and 156 (41%) have been adults ≥65 years old. RSV-associated hospitalizations and rates reflect data from the Respiratory Syncytial Virus Hospitalization Surveillance Network (RSV-NET). In Oregon, RSV-NET conducts population-based RSV surveillance in Clackamas, Multnomah, and Washington counties. For more information regarding Oregon RSV surveillance, please see: www.oregon.gov/rsvdata







Oregon's Weekly Respiratory Syncytial Virus Surveillance Report

Oregon Public Health Division
Acute & Communicable Disease Prevention Program

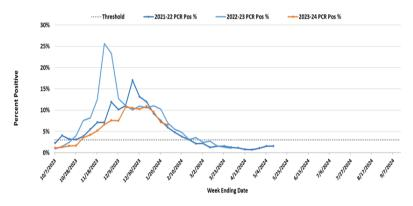


Published January 31, 2024

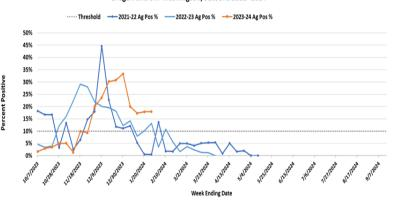
Week 4: January 21, 2024 – January 27, 2024								
	PCR '	<u>Testing</u>	Ag T	Ag Testing		<u>Totals</u>		
Region	# Performed	# Positive (%)	# Performed	# Positive (%)	# of RSV Tests Performed	# of RSV Tests Positive (%)		
NW OR/SW WA	1,139	64 (5.6%)	0	0 (0.0%)	1,139	64 (5.6%)		
CENTRAL OR	510	26 (5.1%)	85	20 (23.5%)	595	46 (7.7%)		
GORGE/NE OR	214	18 (8.4%)	18	2 (11.1%)	232	20 (8.6%)		
SOUTHERN OR	557	50 (9.0%)	59	7 (11.9%)	616	57 (9.3%)		
Totals:	2,420	158 (6.5%)	162	29 (17.9%)	2,582	187 (7.2%)		

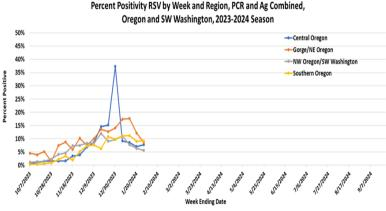
Week 4 data: 158 (6.5%) PCR tests and 29 (17.9%) Ag tests detected RSV. 15 out of 24 sentinel laboratories reported in week 4.

Percent PCR Positive for RSV, by Week
Oregon and SW Washington, Seasons 2021–2024



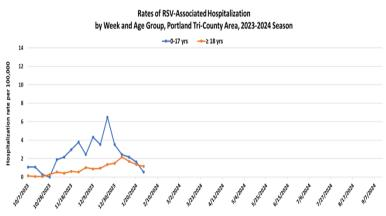
Percent Antigen Positive for RSV, by Week
Oregon and SW Washington, Seasons 2021–2024

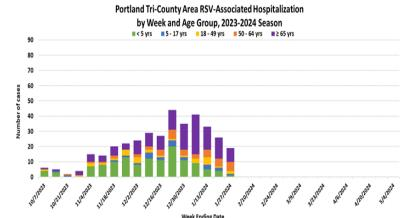




2023-2024 RSV surveillance in Oregon began on October 1, 2023. On November 11, 2023, Oregon met criteria for RSV season onset. As defined by CDC, the RSV season onset is the first of 2 consecutive weeks during which the mean percentage of specimens testing positive for RSV antigen is ≥10% or the mean percentage of specimens testing positive for RSV by PCR is ≥3%, whichever occurs first. 24 laboratories in Oregon and southwest Washington participate in sentinel laboratory surveillance by reporting the numbers of RSV tests conducted and the number positive.

366 residents of the Portland Tri-County area have been hospitalized with RSV to date this season; of these, 126 (34%) have been children <5 years old, and 145 (40%) have been adults ≥65 years old. RSV-associated hospitalizations and rates reflect data from the Respiratory Syncytial Virus Hospitalization Surveillance Network (RSV-NET). In Oregon, RSV-NET conducts population-based RSV surveillance in Clackamas, Multnomah, and Washington counties. For more information regarding Oregon RSV surveillance, please see: www.oregon.gov/rsvdata





Oregon's Weekly Respiratory Syncytial Virus Surveillance Report

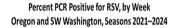
Oregon Public Health Division
Acute & Communicable Disease Prevention Program

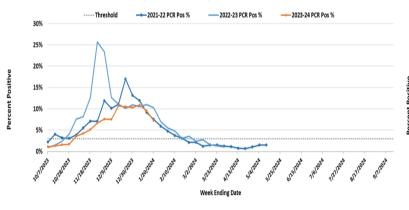


Published January 24, 2024

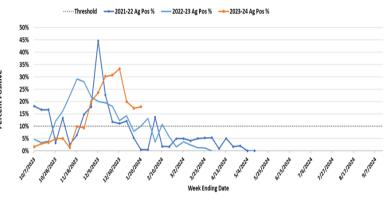
Week 3: January 14, 2024 – January 20, 2024								
	PCR T	<u>Testing</u>	Ag To	Ag Testing		<u>Totals</u>		
Region	# Performed	# Positive (%)	# Performed	# Positive (%)	# of RSV Tests Performed	# of RSV Tests Positive (%)		
NW OR/SW WA	2,145	137 (6.4%)	0	0 (0.0%)	2,145	137 (6.4%)		
CENTRAL OR	565	28 (5.0%)	72	17 (23.6%)	637	45 (7.1%)		
GORGE/NE OR	240	32 (13.3%)	23	0 (0.0%)	263	32 (12.2%)		
SOUTHERN OR	774	70 (9.0%)	0	0 (0.0%)	774	70 (9.0%)		
Totals:	3,724	267 (7.2%)	95	17 (17.9%)	3,819	284 (7.4%)		

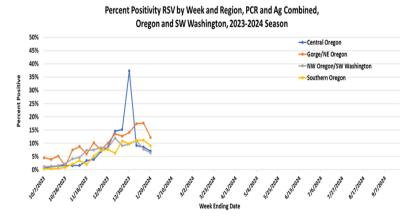
Week 3 data: 267 (7.2%) PCR tests and 17 (17.9%) Ag tests detected RSV. 18 out of 24 sentinel laboratories reported in week 3.





Percent Antigen Positive for RSV, by Week
Oregon and SW Washington, Seasons 2021–2024



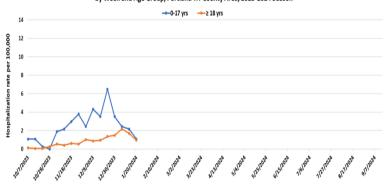


vember 11, 2023, Oregon met criteria for RSV season onset. As defined by CDC, the RSV season onset is the first of 2 consecutive weeks during which the mean percentage of specimens testing positive for RSV antigen is ≥10% or the mean percentage of specimens testing positive for RSV by PCR is ≥3%, whichever occurs first. 24 laboratories in Oregon and southwest Washington participate in sentinel laboratory surveillance by reporting the numbers of RSV tests conducted and the number positive.

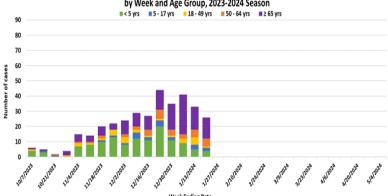
2023-2024 RSV surveillance in Oregon began on October 1, 2023. On No-

339 residents of the Portland Tri-County area have been hospitalized with RSV to date this season; of these, 125 (37%) have been children <5 years old, and 131 (39%) have been adults ≥65 years old. RSV-associated hospitalizations and rates reflect data from the Respiratory Syncytial Virus Hospitalization Surveillance Network (RSV-NET). In Oregon, RSV-NET conducts population-based RSV surveillance in Clackamas, Multnomah, and Washington counties. For more information regarding Oregon RSV surveillance, please see: www.oregon.gov/rsvdata





Portland Tri-County Area RSV-Associated Hospitalization by Week and Age Group, 2023-2024 Season



Oregon's Weekly Respiratory Syncytial Virus Surveillance Report

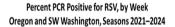
Oregon Public Health Division
Acute & Communicable Disease Prevention Program

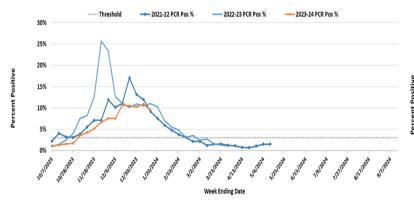


Published January 17, 2024

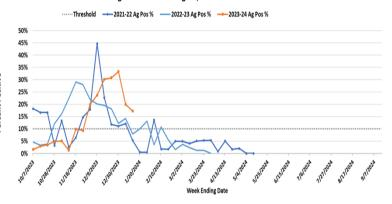
Week 2: January 7, 2024 – January 13, 2024								
	PCR '	<u>Testing</u>	Ag To	Ag Testing		<u>Totals</u>		
Region	# Performed	# Positive (%)	# Performed	# Positive (%)	# of RSV Tests Performed	# of RSV Tests Positive (%)		
NW OR/SW WA	1,301	101 (7.8%)	0	0 (0.0%)	1,301	101 (7.8%)		
CENTRAL OR	601	43 (7.2%)	66	14 (21.2%)	667	57 (8.5%)		
GORGE/NE OR	292	51 (17.5%)	20	4 (20.0%)	312	55 (17.6%)		
SOUTHERN OR	718	82 (11.4%)	24	1 (4.2%)	742	83 (11.2%)		
Totals:	2,912	277 (9.5%)	110	19 (17.3%)	3,022	296 (9.8%)		

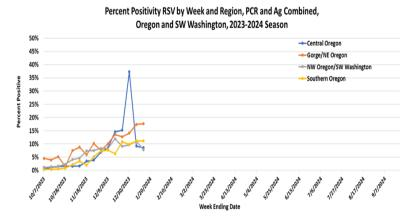
Week 2 data: 277 (9.5%) PCR tests and 19 (17.3%) Ag tests detected RSV. 15 out of 24 sentinel laboratories reported in week 2.





Percent Antigen Positive for RSV, by Week
Oregon and SW Washington, Seasons 2021–2024

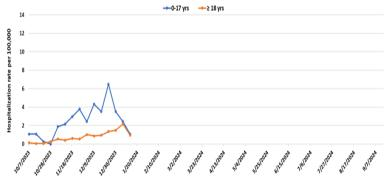




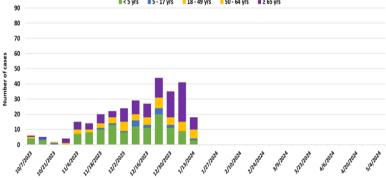
2023-2024 RSV surveillance in Oregon began on October 1, 2023. On November 11, 2023, Oregon met criteria for RSV season onset. As defined by CDC, the RSV season onset is the first of 2 consecutive weeks during which the mean percentage of specimens testing positive for RSV antigen is ≥10% or the mean percentage of specimens testing positive for RSV by PCR is ≥3%, whichever occurs first. 24 laboratories in Oregon and southwest Washington participate in sentinel laboratory surveillance by reporting the numbers of RSV tests conducted and the number positive.

306 residents of the Portland Tri-County area have been hospitalized with RSV to date this season; of these, 119 (39%) have been children <5 years old, and 115 (38%) have been adults ≥65 years old. RSV-associated hospitalizations and rates reflect data from the Respiratory Syncytial Virus Hospitalization Surveillance Network (RSV-NET). In Oregon, RSV-NET conducts population-based RSV surveillance in Clackamas, Multnomah, and Washington counties. For more information regarding Oregon RSV surveillance, please see: www.oregon.gov/rsvdata





Portland Tri-County Area RSV-Associated Hospitalization by Week and Age Group, 2023-2024 Season ■ < 5 yrs ■ 5 - 17 yrs ■ 18 - 49 yrs ■ 50 - 64 yrs ■ 2 65 yrs



Oregon's Weekly Respiratory Syncytial Virus Surveillance Report

Oregon Public Health Division
Acute & Communicable Disease Prevention Program

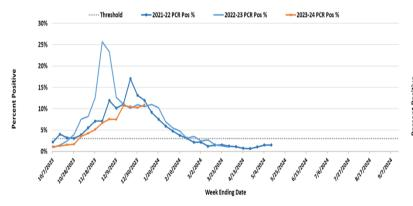


Published January 10, 2024

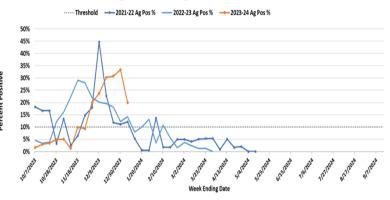
Week 1: December 31, 2023 – January 6, 2024								
	PCR T	<u>Testing</u>	Ag To	Ag Testing		<u>Week Totals</u>		
Region	# Performed	# Positive (%)	# Performed	# Positive (%)	# of RSV Tests Performed	# of RSV Tests Positive (%)		
NW OR/SW WA	2,997	333 (11.1%)	0	0 (0.0%)	2,997	333 (11.1%)		
CENTRAL OR	716	57 (8.0%)	92	17 (18.5%)	808	74 (9.2%)		
GORGE/NE OR	232	38 (16.4%)	27	7 (25.9%)	259	45 (17.4%)		
SOUTHERN OR	782	87 (11.1%)	1	0 (0.0%)	783	87 (11.1%)		
Totals:	4,727	515 (10.9%)	120	24 (20.0%)	4,847	539 (11.1%)		

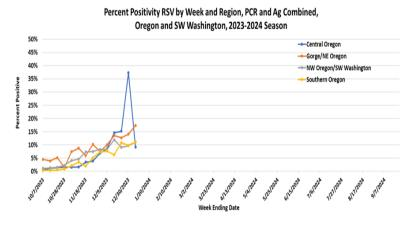
Week 1 data: 515 (10.9%) PCR tests and 24 (20.0%) Ag tests detected RSV. 16 out of 24 sentinel laboratories reported in week 1.

Percent PCR Positive for RSV, by Week
Oregon and SW Washington, Seasons 2021–2024



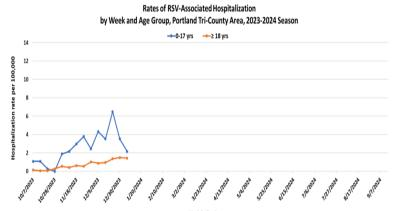
Percent Antigen Positive for RSV, by Week
Oregon and SW Washington, Seasons 2021–2024

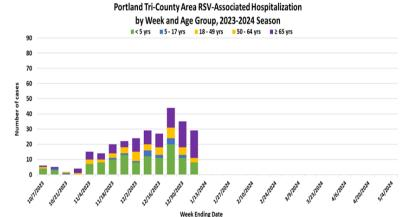




2023-2024 RSV surveillance in Oregon began on October 1, 2023. On November 11, 2023, Oregon met criteria for RSV season onset. As defined by CDC, the RSV season onset is the first of 2 consecutive weeks during which the mean percentage of specimens testing positive for RSV antigen is ≥10% or the mean percentage of specimens testing positive for RSV by PCR is ≥3%, whichever occurs first. 24 laboratories in Oregon and southwest Washington participate in sentinel laboratory surveillance by reporting the numbers of RSV tests conducted and the number positive.

276 residents of the Portland Tri-County area have been hospitalized with RSV to date this season; of these, 115 (42%) have been children <5 years old, and 99 (36%) have been adults ≥65 years old. RSV-associated hospitalizations and rates reflect data from the Respiratory Syncytial Virus Hospitalization Surveillance Network (RSV-NET). In Oregon, RSV-NET conducts population-based RSV surveillance in Clackamas, Multnomah, and Washington counties. For more information regarding Oregon RSV surveillance, please see: www.oregon.gov/rsvdata





Oregon's Weekly Respiratory Syncytial Virus Surveillance Report

Oregon Public Health Division
Acute & Communicable Disease Prevention Program

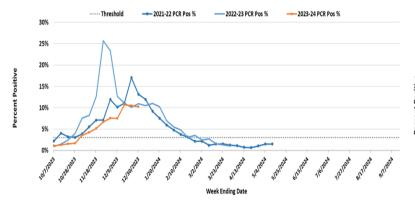


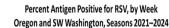
Published January 3, 2024

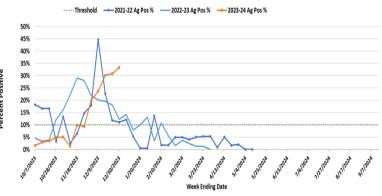
Week 52: December 24, 2023 –December 30, 2023								
	PCR '	<u>Testing</u>	Ag To	Ag Testing		<u>Totals</u>		
Region	# Performed	# Positive (%)	# Performed	# Positive (%)	# of RSV Tests Performed	# of RSV Tests Positive (%)		
NW OR/SW WA	1,462	142 (9.7%)	0	0 (0.0%)	1,462	142 (9.7%)		
CENTRAL OR	0	0 (0.0%)	110	41 (37.3%)	110	41 (37.3%)		
GORGE/NE OR	274	39 (14.2%)	17	2 (11.8%)	291	41 (14.1%)		
SOUTHERN OR	749	74 (9.9%)	2	0 (0.0%)	751	74 (9.9%)		
Totals:	2,485	255 (10.3%)	129	43 (33.3%)	2,614	298 (11.4%)		

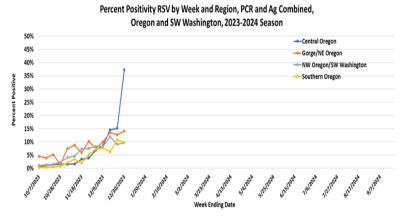
Week 52 data: 255 (10.3%) PCR tests and 43 (33.3%) Ag tests detected RSV. 14 out of 24 sentinel laboratories reported in week 52.

Percent PCR Positive for RSV, by Week
Oregon and SW Washington, Seasons 2021–2024



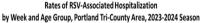


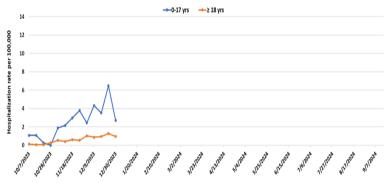


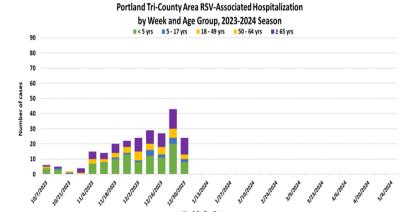


2023-2024 RSV surveillance in Oregon began on October 1, 2023. On November 11, 2023, Oregon met criteria for RSV season onset. As defined by CDC, the RSV season onset is the first of 2 consecutive weeks during which the mean percentage of specimens testing positive for RSV antigen is ≥10% or the mean percentage of specimens testing positive for RSV by PCR is ≥3%, whichever occurs first. 24 laboratories in Oregon and southwest Washington participate in sentinel laboratory surveillance by reporting the numbers of RSV tests conducted and the number positive.

235 residents of the Portland Tri-County area have been hospitalized with RSV to date this season; of these, 104 (44%) have been children <5 years old, and 75 (32%) have been adults ≥65 years old. RSV-associated hospitalizations and rates reflect data from the Respiratory Syncytial Virus Hospitalization Surveillance Network (RSV-NET). In Oregon, RSV-NET conducts population-based RSV surveillance in Clackamas, Multnomah, and Washington counties. For more information regarding Oregon RSV surveillance, please see: www.oregon.gov/rsvdata







Oregon's Weekly Respiratory Syncytial Virus Surveillance Report

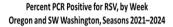
Oregon Public Health Division
Acute & Communicable Disease Prevention Program

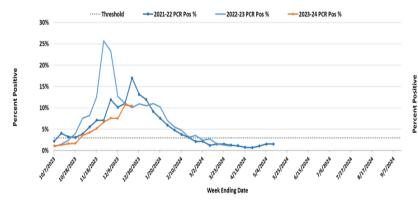


Published December 27, 2023

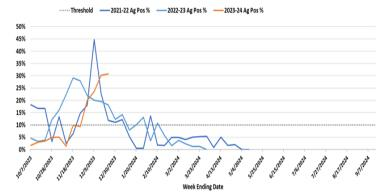
Week 51: December 17, 2023 –December 23, 2023								
	PCR T	<u>Testing</u>	Ag To	Ag Testing		<u>Week Totals</u>		
Region	# Performed	# Positive (%)	# Performed	# Positive (%)	# of RSV Tests Performed	# of RSV Tests Positive (%)		
NW OR/SW WA	939	85 (9.1%)	0	0 (0.0%)	939	85 (9.1%)		
CENTRAL OR	620	70 (11.3%)	137	45 (32.8%)	757	115 (15.2%)		
GORGE/NE OR	304	38 (12.5%)	19	3 (15.8%)	323	41 (12.7%)		
SOUTHERN OR	517	56 (10.8%)	0	0 (0.0%)	517	56 (10.8%)		
Totals:	2,380	249 (10.5%)	156	48 (30.8%)	2,536	297 (11.7%)		

Week 51 data: 249 (10.5%) PCR tests and 48 (30.8%) Ag tests detected RSV. 11 out of 24 sentinel laboratories reported in week 51.

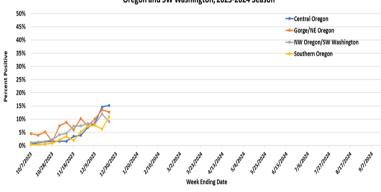




Percent Antigen Positive for RSV, by Week
Oregon and SW Washington, Seasons 2021–2024



Percent Positivity RSV by Week and Region, PCR and Ag Combined, Oregon and SW Washington, 2023-2024 Season



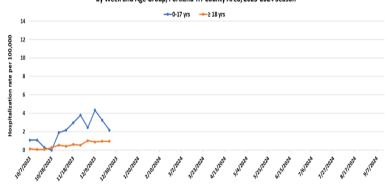
CDC, the RSV season onset is the first of 2 consecutive weeks during which the mean percentage of specimens testing positive for RSV antigen is ≥10% or the mean percentage of specimens testing positive for RSV by PCR is ≥3%, whichever occurs first. 24 laboratories in Oregon and southwest Washington participate in sentinel laboratory surveillance by reporting the numbers of RSV tests conducted and the number positive.

2023-2024 RSV surveillance in Oregon began on October 1, 2023. On No-

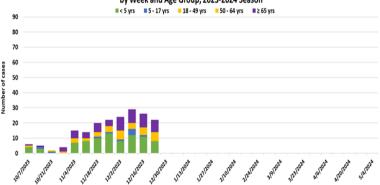
vember 11, 2023, Oregon met criteria for RSV season onset. As defined by

189 residents of the Portland Tri-County area have been hospitalized with RSV to date this season; of these, 84 (44%) have been children <5 years old, and 59 (31%) have been adults ≥65 years old. RSV-associated hospitalizations and rates reflect data from the Respiratory Syncytial Virus Hospitalization Surveillance Network (RSV-NET). In Oregon, RSV-NET conducts population-based RSV surveillance in Clackamas, Multnomah, and Washington counties. For more information regarding Oregon RSV surveillance,

Rates of RSV-Associated Hospitalization by Week and Age Group, Portland Tri-County Area, 2023-2024 Season



Portland Tri-County Area RSV-Associated Hospitalization by Week and Age Group, 2023-2024 Season



Oregon's Weekly Respiratory Syncytial Virus Surveillance Report

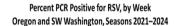
Oregon Public Health Division Acute & Communicable Disease Prevention Program

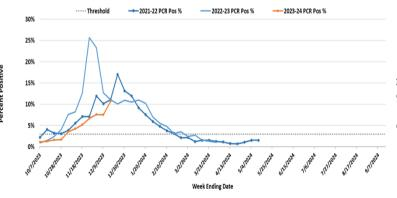


Published December 20, 2023

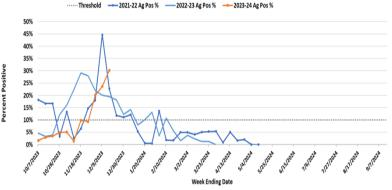
Week 50: December 10, 2023 –December 16, 2023								
	PCR '	<u>Testing</u>	Ag Testing		<u>Week Totals</u>			
Region	# Performed	# Positive (%)	# Performed	# Positive (%)	# of RSV Tests Performed	# of RSV Tests Positive (%)		
NW OR/SW WA	2,174	260 (12.0%)	0	0 (0.0%)	2,174	260 (12.0%)		
CENTRAL OR	497	45 (9.1%)	140	48 (34.3%)	637	93 (14.6%)		
GORGE/NE OR	243	35 (14.4%)	15	0 (0.0%)	258	35 (13.6%)		
SOUTHERN OR	636	40 (6.3%)	4	0 (0.0%)	640	40 (6.3%)		
Totals:	3,550	380 (10.7%)	159	48 (30.2%)	3,709	428 (11.5%)		

Week 50 data: 380 (10.7%) PCR tests and 48 (30.2%) Ag tests detected RSV. 17 out of 24 sentinel laboratories reported in week 50.



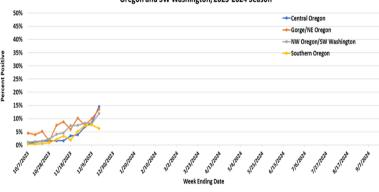






Percent Antigen Positive for RSV, by Week

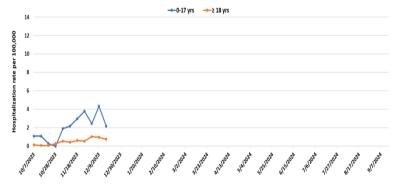
Percent Positivity RSV by Week and Region, PCR and Ag Combined, Oregon and SW Washington, 2023-2024 Season

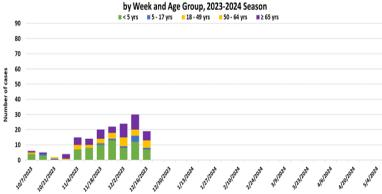


2023-2024 RSV surveillance in Oregon began on October 1, 2023. On November 11, 2023, Oregon met criteria for RSV season onset. As defined by CDC, the RSV season onset is the first of 2 consecutive weeks during which the mean percentage of specimens testing positive for RSV antigen is ≥10% or the mean percentage of specimens testing positive for RSV by PCR is ≥3%, whichever occurs first. 24 laboratories in Oregon and southwest Washington participate in sentinel laboratory surveillance by reporting the numbers of RSV tests conducted and the number positive.

161 residents of the Portland Tri-County area have been hospitalized with RSV to date this season; of these, 72 (45%) have been children <5 years old, and 49 (30%) have been adults ≥65 years old. RSV-associated hospitalizations and rates reflect data from the Respiratory Syncytial Virus Hospitalization Surveillance Network (RSV-NET). In Oregon, RSV-NET conducts population-based RSV surveillance in Clackamas, Multnomah, and Washington counties. For more information regarding Oregon RSV surveillance, please see: www.oregon.gov/rsvdata

Rates of RSV-Associated Hospitalization by Week and Age Group, Portland Tri-County Area, 2023-2024 Season





Oregon's Weekly Respiratory Syncytial Virus Surveillance Report

Oregon Public Health Division
Acute & Communicable Disease Prevention Program

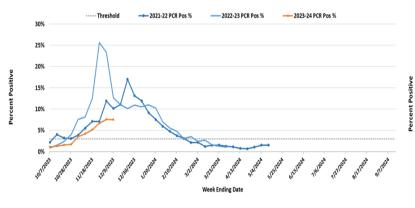


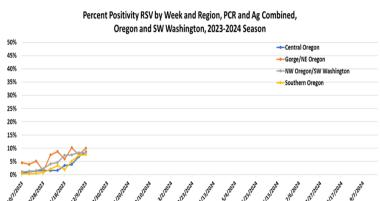
Published December 13, 2023

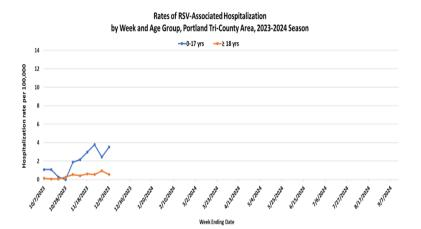
Week 49: December 3, 2023 –December 9, 2023								
	PCR '	<u>Testing</u>	Ag T	Ag Testing		<u>Totals</u>		
Region	# Performed	# Positive (%)	# Performed	# Positive (%)	# of RSV Tests Performed	# of RSV Tests Positive (%)		
NW OR/SW WA	1,055	87 (8.2%)	0	0 (0.0%)	1,055	87 (8.2%)		
CENTRAL OR	441	18 (4.1%)	119	30 (25.2%)	560	48 (8.6%)		
GORGE/NE OR	239	24 (10.0%)	10	1 (10.0%)	249	25 (10.0%)		
SOUTHERN OR	612	47 (7.7%)	2	0 (0.0%)	614	47 (7.7%)		
Totals:	2,347	176 (7.5%)	131	31 (23.7%)	2,478	207 (8.4%)		

Week 49 data: 176 (7.5%) PCR tests and 31 (23.7%) Ag tests detected RSV. 15 out of 24 sentinel laboratories reported in week 49.

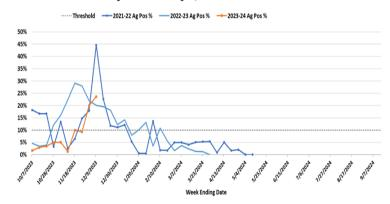
Percent PCR Positive for RSV, by Week
Oregon and SW Washington, Seasons 2021–2024







Percent Antigen Positive for RSV, by Week
Oregon and SW Washington, Seasons 2021–2024

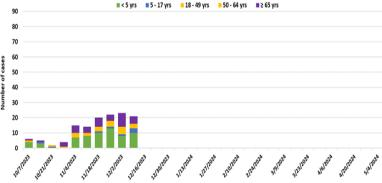


2023-2024 RSV surveillance in Oregon began on October 1, 2023. On November 11, 2023, Oregon met criteria for RSV season onset. As defined by CDC, the RSV season onset is the first of 2 consecutive weeks during which the mean percentage of specimens testing positive for RSV antigen is ≥10% or the mean percentage of specimens testing positive for RSV by PCR is ≥3%, whichever occurs first. 24 laboratories in Oregon and southwest Washington participate in sentinel laboratory surveillance by reporting the numbers of RSV tests conducted and the number positive.

RSV-associated hospitalizations and rates reflect data from the Respiratory Syncytial Virus Hospitalization Surveillance Network (RSV-NET). In Oregon, RSV-NET conducts population-based RSV surveillance in Clackamas, Multnomah, and Washington counties. For more information regarding Oregon RSV surveillance, please see: www.oregon.gov/rsvdata

Portland Tri-County Area RSV-Associated Hospitalization
by Week and Age Group, 2023-2024 Season

■ < 5 yrs ■ 5 - 17 yrs ■ 18 - 49 yrs ■ 50 - 64 yrs ■ 2 65 yrs



Oregon's Weekly Respiratory Syncytial Virus Surveillance Report

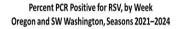
Oregon Public Health Division
Acute & Communicable Disease Prevention Program

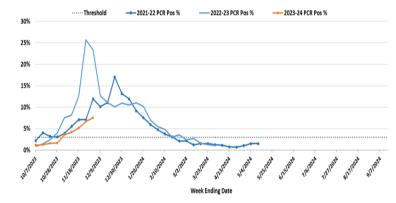


Published December 6, 2023

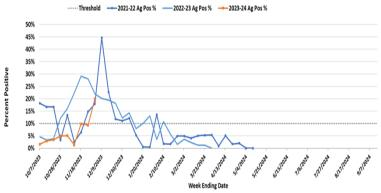
Week 48: November 26, 2023 –December 2, 2023								
	PCR T	<u>Testing</u>	Ag To	Ag Testing		<u>Totals</u>		
Region	# Performed	# Positive (%)	# Performed	# Positive (%)	# of RSV Tests Performed	# of RSV Tests Positive (%)		
NW OR/SW WA	2,339	195 (8.3%)	0	0 (0.0%)	2,339	195 (8.3%)		
CENTRAL OR	429	16 (3.7%)	95	20 (21.1%)	524	36 (6.9%)		
GORGE/NE OR	270	21 (7.8%)	9	0 (0.0%)	279	21 (7.5%)		
SOUTHERN OR	533	38 (7.1%)	1	1 (100.0%)	534	39 (7.3%)		
Totals:	3,571	270 (7.6%)	105	21 (20.0%)	3,676	291 (7.9%)		

Week 48 data: 270 (7.6%) PCR tests and 21 (20.0%) Ag tests detected RSV. 19 out of 24 sentinel laboratories reported in week 48.





Percent Antigen Positive for RSV, by Week Oregon and SW Washington, Seasons 2021–2024



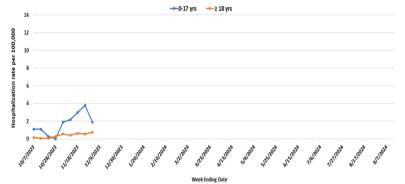
Percent Positivity RSV by Week and Region, PCR and Ag Combined, Oregon and SW Washington, 2023-2024 Season

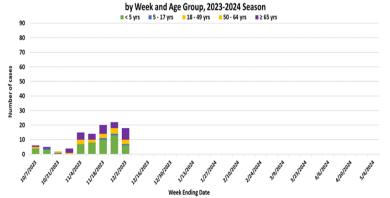


2023-2024 RSV surveillance in Oregon began on October 1, 2023. On November 11, 2023, Oregon met criteria for RSV season onset. As defined by CDC, the RSV season onset is the first of 2 consecutive weeks during which the mean percentage of specimens testing positive for RSV antigen is ≥10% or the mean percentage of specimens testing positive for RSV by PCR is ≥3%, whichever occurs first. 24 laboratories in Oregon and southwest Washington participate in sentinel laboratory surveillance by reporting the numbers of RSV tests conducted and the number positive.

RSV-associated hospitalizations and rates reflect data from the Respiratory Syncytial Virus Hospitalization Surveillance Network (RSV-NET). In Oregon, RSV-NET conducts population-based RSV surveillance in Clackamas, Multnomah, and Washington counties. For more information regarding Oregon RSV surveillance, please see: www.oregon.gov/rsvdata

Rates of RSV-Associated Hospitalization by Week and Age Group, Portland Tri-County Area, 2023-2024 Season





Oregon's Weekly Respiratory Syncytial Virus Surveillance Report

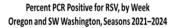
Oregon Public Health Division
Acute & Communicable Disease Prevention Program

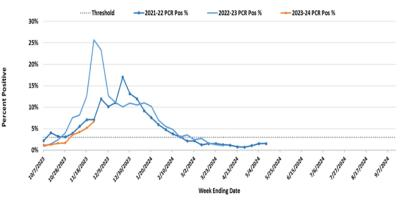



Published November 29, 2023

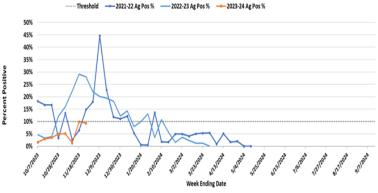
Week 47: November 19, 2023 –November 25, 2023								
	PCR T	<u>Testing</u>	Ag To	Ag Testing		<u>Week Totals</u>		
Region	# Performed	# Positive (%)	# Performed	# Positive (%)	# of RSV Tests Performed	# of RSV Tests Positive (%)		
NW OR/SW WA	1,777	133 (7.5%)	0	0 (0.0%)	1,777	133 (7.5%)		
CENTRAL OR	371	11 (3.0%)	68	6 (8.8%)	439	17 (3.9%)		
GORGE/NE OR	131	13 (9.9%)	6	1 (16.7%)	137	14 (10.2%)		
SOUTHERN OR	366	19 (5.2%)	1	0 (0.0%)	367	19 (5.2%)		
Totals:	2,645	176 (6.7%)	75	7 (9.3%)	2,720	183 (6.7%)		

Week 47 data: 176 (6.7%) PCR tests and 7 (9.3%) Ag tests detected RSV. 15 out of 24 sentinel laboratories reported in week 47.










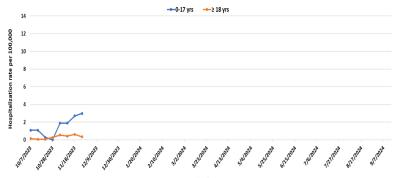
Percent Positivity RSV by Week and Region, PCR and Ag Combined, Oregon and SW Washington, 2023-2024 Season

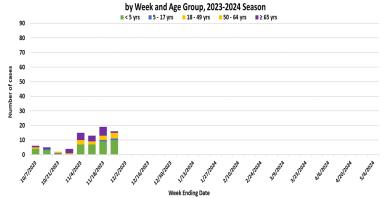


2023-2024 RSV surveillance in Oregon began on October 1, 2023. On November 11, 2023, Oregon met criteria for RSV season onset. As defined by CDC, the RSV season onset is the first of 2 consecutive weeks during which the mean percentage of specimens testing positive for RSV antigen is ≥10% or the mean percentage of specimens testing positive for RSV by PCR is ≥3%, whichever occurs first. 24 laboratories in Oregon and southwest Washington participate in sentinel laboratory surveillance by reporting the numbers of RSV tests conducted and the number positive.

RSV-associated hospitalizations and rates reflect data from the Respiratory Syncytial Virus Hospitalization Surveillance Network (RSV-NET). In Oregon, RSV-NET conducts population-based RSV surveillance in Clackamas, Multnomah, and Washington counties. For more information regarding Oregon RSV surveillance, please see: www.oregon.gov/rsvdata

Rates of RSV-Associated Hospitalization by Week and Age Group, Portland Tri-County Area, 2023-2024 Season





Oregon's Weekly Respiratory Syncytial Virus Surveillance Report

Oregon Public Health Division
Acute & Communicable Disease Prevention Program

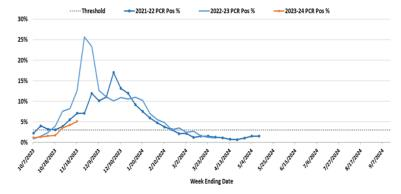


Published November 21, 2023

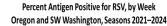
Week 46: November 12, 2023 –November 18, 2023								
	PCR '	<u>Testing</u>	Ag T	Ag Testing		Week Totals		
Region	# Performed	# Positive (%)	# Performed	# Positive (%)	# of RSV Tests Performed	# of RSV Tests Positive (%)		
NW OR/SW WA	1,237	91 (7.4%)	0	0 (0.0%)	1,237	91 (7.4%)		
CENTRAL OR	440	11 (2.5%)	80	7 (8.8%)	520	18 (3.5%)		
GORGE/NE OR	179	9 (5.0%)	7	2 (28.6%)	186	11 (5.9%)		
SOUTHERN OR	506	10 (2.0%)	4	0 (0.0%)	510	10 (2.0%)		
Totals:	2,362	121 (5.1%)	91	9 (9.9%)	2,453	130 (5.3%)		

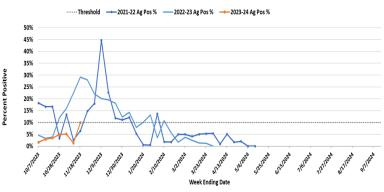
Week 46 data: 121 (5.1%) PCR tests and 9 (9.9%) Ag tests detected RSV. 18 out of 24 sentinel laboratories reported in week 46.

Percent PCR Positive for RSV, by Week
Oregon and SW Washington, Seasons 2021–2024

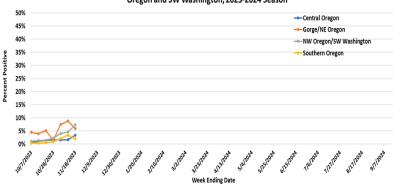


Percent Positive





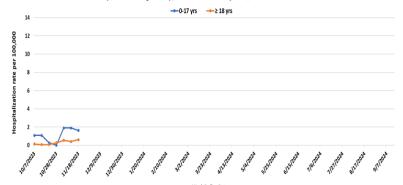
Percent Positivity RSV by Week and Region, PCR and Ag Combined, Oregon and SW Washington, 2023-2024 Season



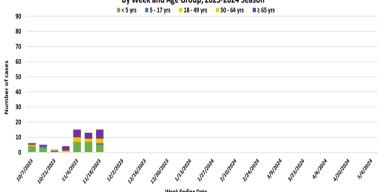
2023-2024 RSV surveillance in Oregon began on October 1, 2023. On November 11, 2023, Oregon met criteria for RSV season onset. As defined by CDC, the RSV season onset is the first of 2 consecutive weeks during which the mean percentage of specimens testing positive for RSV antigen is ≥10% or the mean percentage of specimens testing positive for RSV by PCR is ≥3%, whichever occurs first. 24 laboratories in Oregon and southwest Washington participate in sentinel laboratory surveillance by reporting the numbers of RSV tests conducted and the number positive.

RSV-associated hospitalizations and rates reflect data from the Respiratory Syncytial Virus Hospitalization Surveillance Network (RSV-NET). In Oregon, RSV-NET conducts population-based RSV surveillance in Clackamas, Multnomah, and Washington counties. For more information regarding Oregon RSV surveillance, please see: www.oregon.gov/rsvdata

Rates of RSV-Associated Hospitalization by Week and Age Group, Portland Tri-County Area, 2023-2024 Season



Portland Tri-County Area RSV-Associated Hospitalization by Week and Age Group, 2023-2024 Season



Oregon's Weekly Respiratory Syncytial Virus Surveillance Report

Oregon Public Health Division
Acute & Communicable Disease Prevention Program

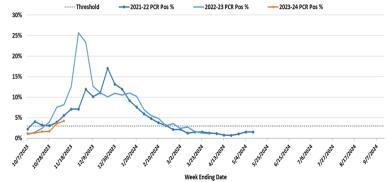


Published November 15, 2023

Week 45: November 5, 2023 –November 11, 2023								
	PCR '	<u>Testing</u>	Ag T	Ag Testing		Week Totals		
Region	# Performed	# Positive (%)	# Performed	# Positive (%)	# of RSV Tests Performed	# of RSV Tests Positive (%)		
NW OR/SW WA	1,683	78 (4.6%)	0	0 (0.0%)	1,683	78 (4.6%)		
CENTRAL OR	490	9 (1.8%)	62	0 (0.0%)	552	9 (1.6%)		
GORGE/NE OR	168	15 (8.9%)	14	1 (7.1%)	182	16 (8.8%)		
SOUTHERN OR	463	16(3.5%)	0	0 (0.0%)	463	16 (3.5%)		
Totals:	2,804	118 (4.2%)	76	1 (1.3%)	2,880	119 (4.1%)		

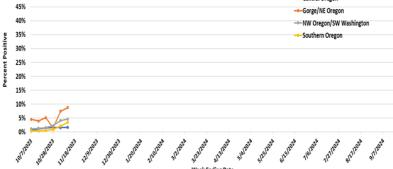
Week 45 data: 118 (4.2%) PCR tests and 1 (1.3%) Ag tests detected RSV. 16 out of 24 sentinel laboratories reported in week 45.


Percent PCR Positive for RSV, by Week
Oregon and SW Washington, Seasons 2021–2024

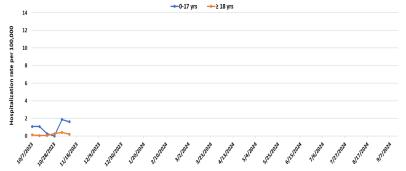


Percent Positive

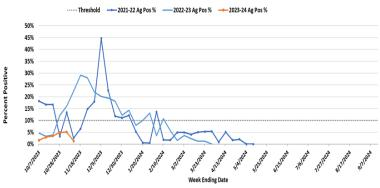






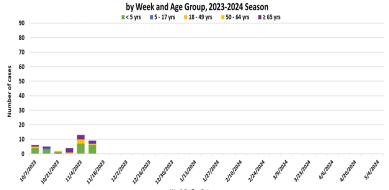


Percent Antigen Positive for RSV, by Week
Oregon and SW Washington, Seasons 2021–2024



2023-2024 RSV surveillance in Oregon began on October 1, 2023. On November 11, 2023, Oregon met criteria for RSV season onset. As defined by CDC, the RSV season onset is the first of 2 consecutive weeks during which the mean percentage of specimens testing positive for RSV antigen is $\geq\!10\%$ or the mean percentage of specimens testing positive for RSV by PCR is $\geq\!3\%$, whichever occurs first. 24 laboratories in Oregon and southwest Washington participate in sentinel laboratory surveillance by reporting the numbers of RSV tests conducted and the number positive.

RSV-associated hospitalizations and rates reflect data from the Respiratory Syncytial Virus Hospitalization Surveillance Network (RSV-NET). In Oregon, RSV-NET conducts population-based RSV surveillance in Clackamas, Multnomah, and Washington counties. For more information regarding Oregon RSV surveillance, please see: www.oregon.gov/rsvdata



Oregon's Weekly Respiratory Syncytial Virus Surveillance Report

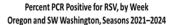
Oregon Public Health Division
Acute & Communicable Disease Prevention Program

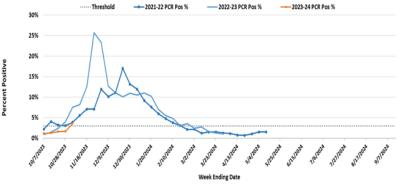


Published November 8, 2023

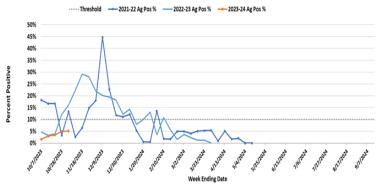
Week 44: October 29, 2023 –November 4, 2023							
	PCR Testing		Ag Testing		Week Totals		
Region	# Performed	# Positive (%)	# Performed	# Positive (%)	# of RSV Tests Performed	# of RSV Tests Positive (%)	
NW OR/SW WA	1,624	66 (4.1%)	0	0 (0.0%)	1,624	66 (4.1%)	
CENTRAL OR	445	7 (1.6%)	51	1 (2.0%)	496	8 (1.6%)	
GORGE/NE OR	184	14 (7.6%)	4	0 (0.0%)	188	14 (7.4%)	
SOUTHERN OR	372	6 (1.6%)	4	2 (50.0%)	376	8 (2.1%)	
Totals:	2,625	93 (3.5%)	59	3 (5.1%)	2,684	96 (3.6%)	

Week 44 data: 93 (3.5%) PCR tests and 3 (5.1%) Ag tests detected RSV. 18 out of 24 sentinel laboratories reported in week 44.

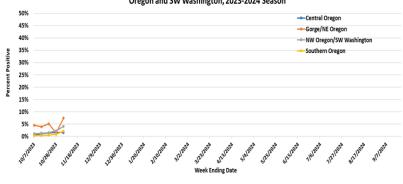




Percent Antigen Positive for RSV, by Week Oregon and SW Washington, Seasons 2021–2024



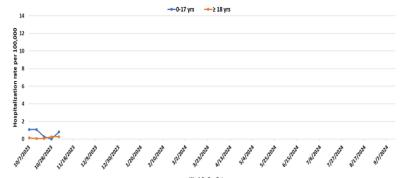
Percent Positivity RSV by Week and Region, PCR and Ag Combined, Oregon and SW Washington, 2023-2024 Season

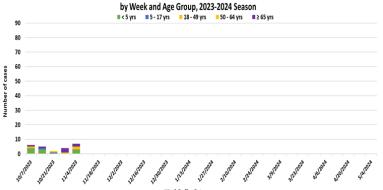


2023-2024 RSV surveillance in Oregon began on October 1, 2023. As defined by CDC, the RSV season onset is the first of 2 consecutive weeks during which the mean percentage of specimens testing positive for RSV antigen is ≥10% or the mean percentage of specimens testing positive for RSV by PCR is ≥3%, whichever occurs first. 24 laboratories in Oregon and southwest Washington participate in sentinel laboratory surveillance by reporting the numbers of RSV tests conducted and the number positive.

RSV-associated hospitalizations and rates reflect data from the Respiratory Syncytial Virus Hospitalization Surveillance Network (RSV-NET). In Oregon, RSV-NET conducts population-based RSV surveillance in Clackamas, Multnomah, and Washington counties. For more information regarding Oregon RSV surveillance, please see: www.oregon.gov/rsvdata

Rates of RSV-Associated Hospitalization by Week and Age Group, Portland Tri-County Area, 2023-2024 Season





Oregon's Weekly Respiratory Syncytial Virus Surveillance Report

Oregon Public Health Division Acute & Communicable Disease Prevention Program

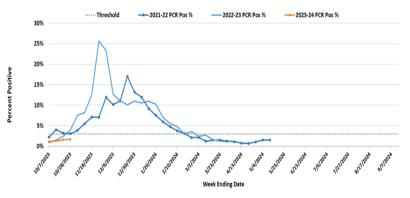


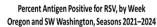
Published November 1, 2023

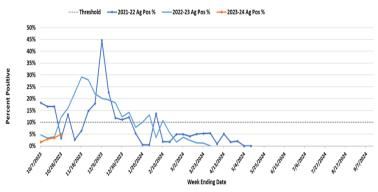
Week 43: October 22, 2023 –October 28, 2023							
	PCR Testing		Ag Testing		Week Totals		
Region	# Performed	# Positive (%)	# Performed	# Positive (%)	# of RSV Tests Performed	# of RSV Tests Positive (%)	
NW OR/SW WA	873	20 (2.3%)	0	0 (0.0%)	873	20 (2.3%)	
CENTRAL OR	445	6 (1.3%)	54	2 (3.7%)	499	8 (1.6%)	
GORGE/NE OR	133	2 (1.5%)	5	0 (0.0%)	138	2 (1.4%)	
SOUTHERN OR	343	2 (0.6%)	2	1 (50.0%)	345	3 (0.9%)	
Totals:	1,794	30 (1.7%)	61	3 (4.9%)	1,855	33 (1.8%)	

Week 43 data: 30 (1.7%) PCR tests and 3 (4.9%) Ag tests detected RSV. 15 out of 24 sentinel laboratories reported in week 43.

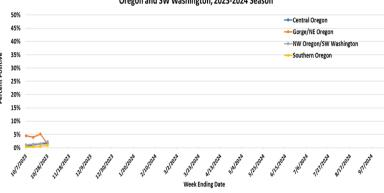
Percent PCR Positive for RSV, by Week Oregon and SW Washington, Seasons 2021-2024








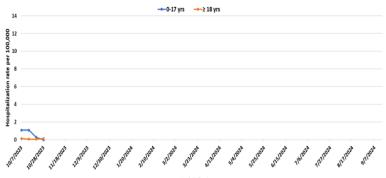
Percent Positivity RSV by Week and Region, PCR and Ag Combined, Oregon and SW Washington, 2023-2024 Season

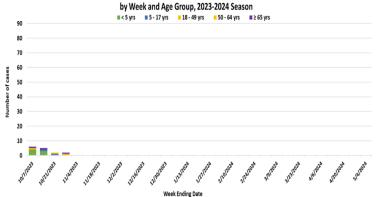


2023-2024 RSV surveillance in Oregon began on October 1, 2023. As defined by CDC, the RSV season onset is the first of 2 consecutive weeks during which the mean percentage of specimens testing positive for RSV antigen is ≥10% or the mean percentage of specimens testing positive for RSV by PCR is ≥3%, whichever occurs first. 24 laboratories in Oregon and southwest Washington participate in sentinel laboratory surveillance by reporting the numbers of RSV tests conducted and the number positive.

RSV-associated hospitalizations and rates reflect data from the Respiratory Syncytial Virus Hospitalization Surveillance Network (RSV-NET). In Oregon, RSV-NET conducts population-based RSV surveillance in Clackamas, Multnomah, and Washington counties. For more information regarding Oregon RSV surveillance, please see: www.oregon.gov/rsvdata







Oregon's Weekly Respiratory Syncytial Virus Surveillance Report

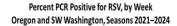
Oregon Public Health Division
Acute & Communicable Disease Prevention Program

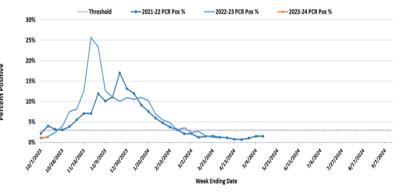


Published October 25, 2023

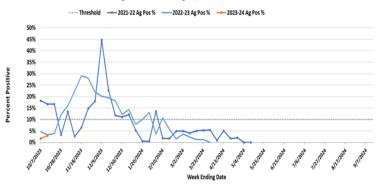
Week 42: October 15, 2023 –October 21, 2023							
	PCR Testing		Ag Testing		Week Totals		
Region	# Performed	# Positive (%)	# Performed	# Positive (%)	# of RSV Tests Performed	# of RSV Tests Positive (%)	
NW OR/SW WA	858	13 (1.5%)	0	0 (0.0%)	858	13 (1.5%)	
CENTRAL OR	510	7 (1.4%)	54	1 (1.9%)	564	8 (1.4%)	
GORGE/NE OR	170	8 (4.7%)	4	1 (25.0%)	174	9 (5.2%)	
SOUTHERN OR	370	2 (0.5%)	0	0 (0.0%)	370	2 (0.5%)	
Totals:	1,908	30 (1.6%)	58	2 (3.4%)	1,966	32 (1.6%)	

Week 42 data: 30 (1.6%) PCR tests and 2 (3.4%) Ag tests detected RSV. 15 out of 24 sentinel laboratories reported in week 42.





Percent Antigen Positive for RSV, by Week Oregon and SW Washington, Seasons 2021–2024



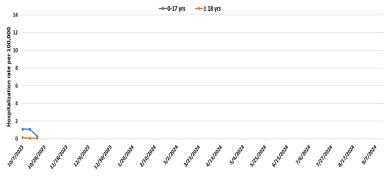
Percent Positivity RSV by Week and Region, PCR and Ag Combined, Oregon and SW Washington, 2023-2024 Season

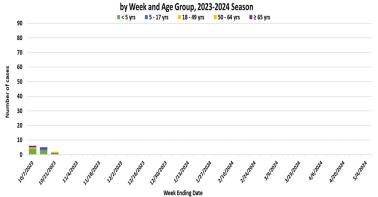


2023-2024 RSV surveillance in Oregon began on October 1, 2023. As defined by CDC, the RSV season onset is the first of 2 consecutive weeks during which the mean percentage of specimens testing positive for RSV antigen is $\geq\!10\%$ or the mean percentage of specimens testing positive for RSV by PCR is $\geq\!3\%$, whichever occurs first. 24 laboratories in Oregon and southwest Washington participate in sentinel laboratory surveillance by reporting the numbers of RSV tests conducted and the number positive.

RSV-associated hospitalizations and rates reflect data from the Respiratory Syncytial Virus Hospitalization Surveillance Network (RSV-NET). In Oregon, RSV-NET conducts population-based RSV surveillance in Clackamas, Multnomah, and Washington counties. For more information regarding Oregon RSV surveillance, please see: www.oregon.gov/rsvdata

Rates of RSV-Associated Hospitalization by Week and Age Group, Portland Tri-County Area, 2023-2024 Season





Oregon's Weekly Respiratory Syncytial Virus Surveillance Report

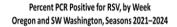
Oregon Public Health Division Acute & Communicable Disease Prevention Program

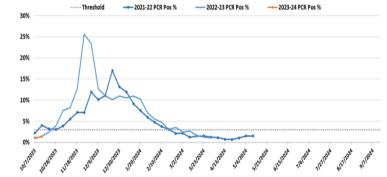


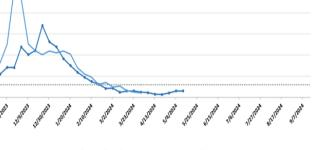
Published October 18, 2023

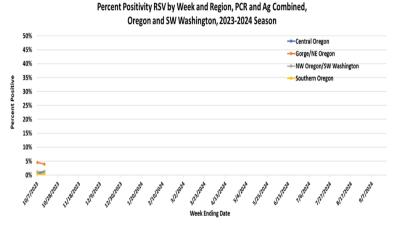
Week 41: October 8, 2023 –October 14, 2023							
	PCR Testing		Ag Testing		Week Totals		
Region	# Performed	# Positive (%)	# Performed	# Positive (%)	# of RSV Tests Performed	# of RSV Tests Positive (%)	
NW OR/SW WA	901	12 (1.3%)	0	0 (0.0%)	901	12 (1.3%)	
CENTRAL OR	564	5 (0.9%)	65	2 (3.1%)	629	7 (1.1%)	
GORGE/NE OR	176	7 (4.0%)	2	0 (0.0%)	178	7 (3.9%)	
SOUTHERN OR	271	1 (0.4%)	1	0 (0.0%)	272	1 (0.4%)	
Totals:	1,912	25 (1.3%)	68	2 (2.9%)	1,980	27 (1.4%)	

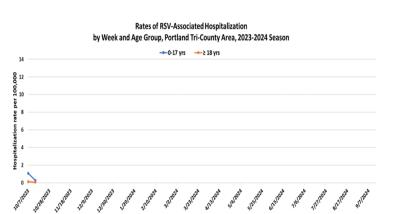
Week 41 data: 25 (1.3%) PCR tests and 2 (2.9%) Ag tests detected RSV. 15 out of 24 sentinel laboratories reported in week 41.

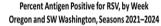


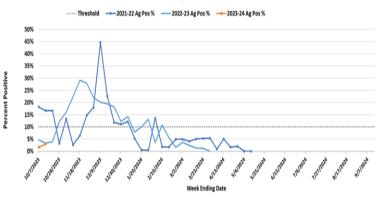








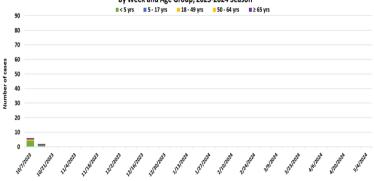




2023-2024 RSV surveillance in Oregon began on October 1, 2023. As defined by CDC, the RSV season onset is the first of 2 consecutive weeks during which the mean percentage of specimens testing positive for RSV antigen is ≥10% or the mean percentage of specimens testing positive for RSV by PCR is ≥3%, whichever occurs first. 24 laboratories in Oregon and southwest Washington participate in sentinel laboratory surveillance by reporting the numbers of RSV tests conducted and the number positive.

RSV-associated hospitalizations and rates reflect data from the Respiratory Syncytial Virus Hospitalization Surveillance Network (RSV-NET). In Oregon, RSV-NET conducts population-based RSV surveillance in Clackamas, Multnomah, and Washington counties. For more information regarding Oregon RSV surveillance, please see: www.oregon.gov/rsvdata

Portland Tri-County Area RSV-Associated Hospitalization by Week and Age Group, 2023-2024 Season



Oregon's Weekly Respiratory Syncytial Virus Surveillance Report

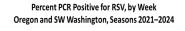
Oregon Public Health Division
Acute & Communicable Disease Prevention Program

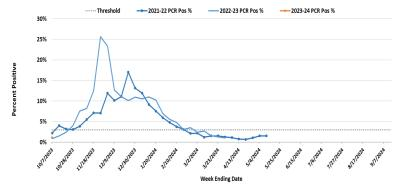


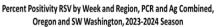
Published October 11, 2023

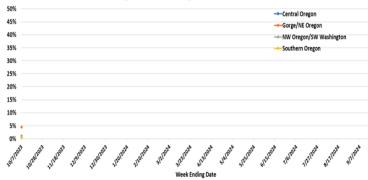
Week 40: October 1, 2023 –October 7, 2023							
	PCR Testing		Ag Testing		Week Totals		
Region	# Performed	# Positive (%)	# Performed	# Positive (%)	# of RSV Tests Performed	# of RSV Tests Positive (%)	
NW OR/SW WA	1,532	17 (1.1%)	0	0 (0.0%)	1,532	17 (1.1%)	
CENTRAL OR	608	4 (0.7%)	59	0 (0.0%)	667	4 (0.6%)	
GORGE/NE OR	176	8 (4.5%)	1	0 (0.0%)	177	8 (4.5%)	
SOUTHERN OR	257	0 (0.0%)	1	1 (100.0%)	258	1 (0.4%)	
Totals:	2,573	29 (1.1%)	61	1 (1.6%)	2,634	30 (1.0%)	

Week 40 data: 29 (1.1%) PCR tests and 1 (1.6%) Ag tests detected RSV. 16 out of 24 sentinel laboratories reported in week 40.

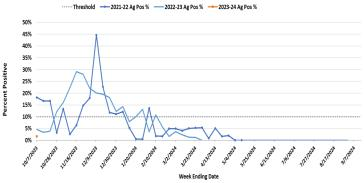








Percent Antigen Positive for RSV, by Week Oregon and SW Washington, Seasons 2021–2024



2023-2024 RSV surveillance in Oregon began on October 1, 2023. As defined by CDC, the RSV season onset is the first of 2 consecutive weeks during which the mean percentage of specimens testing positive for RSV antigen is ≥10% or the mean percentage of specimens testing positive for RSV by PCR is ≥3%, whichever occurs first. 24 laboratories in Oregon and southwest Washington participate in sentinel laboratory surveillance by reporting the numbers of RSV tests conducted and the number positive.

RSV-associated hospitalizations and rates reflect data from the Respiratory Syncytial Virus Hospitalization Surveillance Network (RSV-NET). In Oregon, RSV-NET conducts population-based RSV surveillance in Clackamas, Multnomah, and Washington counties. For more information regarding Oregon RSV surveillance, please see: www.oregon.gov/rsvdata

Rates of RSV-Associated Hospitalization by Week and Age Group, Portland Tri-County Area, 2023-2024 Season

