

# Oregon Licensed Facility Statistics Report

Department of Human Services Public Health Division Office of Environmental Public Health 800 NE Oregon St, Suite 640 Portland, OR 97232

# LICENSED FACILITY STATISTICS REPORT 2006

#### TABLE OF CONTENTS

Introduction	1
Oregon's Licensed Facilities	3
Statistics By County	
Baker County	4
Benton County	5
Clackamas County	6
Clatsop County	7
Columbia County	8
Coos County	9
Crook County	10
Curry County	11
Deschutes County	12
Douglas County	13
Gilliam County	14
Grant County	15
Harney County	16
Hood River County	17
Jackson County	18
Jefferson County	19
Josephine County	20
Klamath County	21
Lake County	22
Lane County	23
Lincoln County	24
Linn County	25
Malheur County	26
Marion County	27
Morrow County	28
Multnomah County	29

# LICENSED FACILITY STATISTICS REPORT 2006

### TABLE OF CONTENTS

Polk County	30
Sherman County	31
Tillamook County	32
Umatilla County	33
Union County	34
Wallowa County	35
Wasco County	36
Washington County	37
Wheeler County	38
Yamhill County	39
Annex A	
Triennial Review Results 2006	40
Annex B	
Customer Satisfaction Survey 2006	43
Annex C	
Raw Data	48

## INTRODUCTION

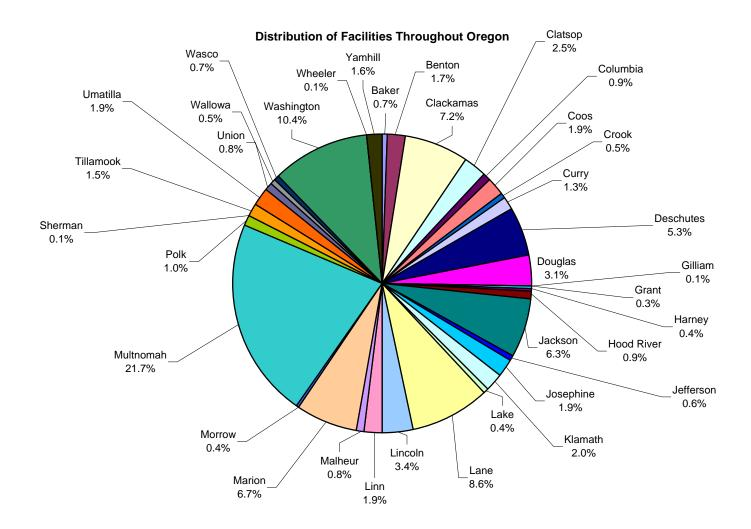
The 2006 Oregon Licensed Facilities Report provides statewide licensing and inspection information for all food service establishments, public pools, public spas and tourist accommodations. Each local public health authority provides their data annually to the Department of Human Services' (DHS) Food, Pool & Lodging Health and Safety Section for this report. Counties that did not submit data show information pulled directly from the statewide inspection software.

Data regarding standardized county staff and CPO-equivalent certifications is from the DHS database only. Some counties may have taken their pool operator courses from a private contractor.

This year's report has been drastically changed to a more user-friendly format with a page per county instead of the pages of Excel charts included historically. The raw data in the previous format are included in the annex of this report. It is also available online at: <a href="www.healthoregon.org/foodsafety">www.healthoregon.org/foodsafety</a>. All graphs included in this report are informational and not designed to draw specific conclusions about the data represented.

If you need this document in an alternate format, call 971-673-0451.


## INTRODUCTION



The above graph shows how Oregon's licensed facilities are distributed statewide. It is interesting to note that Harney county is the largest county geographically in Oregon with only 70 facilities, while Multnomah county is the smallest, but has the most facilities at 3,924.

## OREGON'S LICENSED FACILITIES

Facility Type	Number	<b>Inspections Completed</b>
Restaurants	10, 507	100%
Mobile Units	1, 286	100%
Commissaries	74	100%
Warehouses	166	100%
Vending	71	85%
Pools/Spas	3, 429	100%
Traveler's Accommodations	1, 321	100%
Bed and Breakfasts	166	88%
RV Parks	635	93%
Organizational Camps	149	83%



#### **Additional Statewide Totals:**

#### **Total Facilities**

17,678

- Oregon Department of Human Services contracts annually with local county health departments to license all facilities listed above.
- Local county health departments license and inspect food service facilities that provide food for immediate consumption.
- Oregon Department of Agriculture licenses and inspects retail grocery stores, bakeries, meat markets, egg handlers, food processors, food storage warehouses, home kitchens, beverage processors and locker plants.



Foodhandler Cards Issued*	20, 895
Failure to Comply Notices*	94
Summary Closure Notices*	5
Voluntary Closures*	54
Temporary Restaurants*	5, 322
State-Standardized Inspectors	35
FDA-Standardized Inspectors	3
Staff with Current NSPF Pool Operator Certification	60
Field FTE*	62
EH Clerical FTE*	17
EH Supervisor FTE*	12

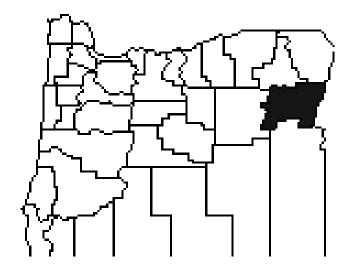
<sup>\*</sup> Based on data submitted

# BAKER COUNTY

<b>Facility Type</b>	Number	<b>Inspections Completed</b>
Restaurants	58	96%
Mobile Units	9	81%
Commissaries	0	_
Warehouses	2	50%
Vending	0	_
Pools/Spas	11	100%
Traveler's Accommodations	24	100%
Bed and Breakfasts	3	100%
RV Parks	13	100%
Organizational Camps	0	
Total Facilities	120	

- Baker County is inspected under contract with Malheur County Environmental Health staff.
- It is named after Col. Edward D. Baker, a U.S. Senator from Oregon. A Union officer and close friend of President Lincoln, Colonel Baker was the only member of Congress to die in the Civil War.





Foodhandler Cards Issued	*
Failure to Comply Notices	1
Summary Closure Notices	0
Voluntary Closures	1
Temporary Restaurants	56
State-Standardized Inspectors	1
Staff with Current NSPF Pool Operator Certification	1
Field FTE	*
EH Clerical FTE	*
EH Supervisor FTE	*
EHS 1 Salary	_
EHS 2 Salary	\$2808-\$3715
EHS 3 Salary	_
EHS Supervisor Salary	\$3260-\$4314

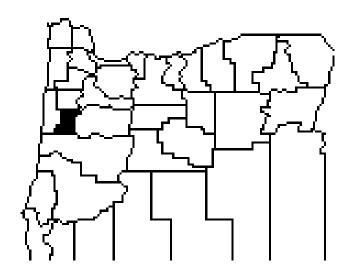
- \* Data not submitted
- \*\*See Malheur County page for data

# BENTON COUNTY

Facility Type	Number	<b>Inspections Completed</b>
Restaurants	191	100%
Mobile Units	19	100%
Commissaries	1	50%
Warehouses	1	100%
Vending	2	100%
Pools/Spas	74	100%
Traveler's Accommodations	15	100%
Bed and Breakfasts	2	100%
RV Parks	5	100%
Organizational Camps	2	100%
<b>Total Facilities</b>	312	

• Benton County was created in 1847. At that time, the boundaries began at the intersection of Polk County and the Willamette River, ran as far south as the California border and as far west as the Pacific Ocean. Later, portions of Benton County were taken to form Coos, Curry, Douglas, Jackson, Josephine, Lane and Lincoln Counties.






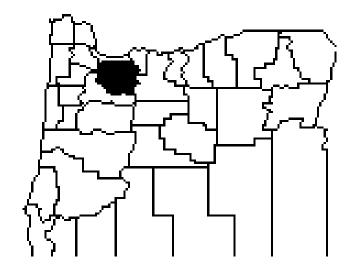
Foodhandler Cards Issued	318
Failure to Comply Notices	3
Summary Closure Notices	0
Voluntary Closures	0
Temporary Restaurants	312
State-Standardized Inspectors	1
Staff with Current NSPF Pool Operator Certification	3
Field FTE	1.3
EH Clerical FTE	.32
EH Supervisor FTE	.28
EHS 1 Salary	\$2972-\$3793
EHS 2 Salary	\$3501-\$4468
EHS 3 Salary	\$3670-\$4684
EHS Supervisor Salary	\$4531-\$5785

## CLACKAMAS COUNTY

Facility Type	Number	<b>Inspections Completed</b>
Restaurants	753	100%
Mobile Units	58	99%
Commissaries	5	100%
Warehouses	14	100%
Vending	10	100%
Pools/Spas	373	100%
Traveler's Accommodations	49	96%
Bed and Breakfasts	4	100%
RV Parks	10	100%
Organizational Camps	24	100%
<b>Total Facilities</b>	1, 300	

Oregon City, the county seat, was the first incorporated city west of the Rockies, the first capital of Oregon Territory, and the site of the first legislative session.





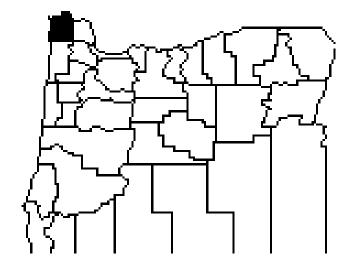
Foodhandler Cards Issued	979
Failure to Comply Notices	6
Summary Closure Notices	1
Voluntary Closures	12
Temporary Restaurants	634
State-Standardized Inspectors	3
Staff with Current NSPF Pool Operator Certification	1
Field FTE	4
EH Clerical FTE	1.25
EH Supervisor FTE	.5
EHS 1 Salary	\$2941-\$3706
EHS 2 Salary	\$3376-\$4278
EHS 3 Salary	_
EHS Supervisor Salary	\$4442-\$5998

# CLATSOP COUNTY

Facility Type	Number	<b>Inspections Completed</b>
Restaurants	227	100%
Mobile Units	13	100%
Commissaries	*	
Warehouses	1	100%
Vending	*	_
Pools/Spas	78	100%
Traveler's Accommodations	99	100%
Bed and Breakfasts	13	100%
RV Parks	15	59%
Organizational Camps	2	100%
Total Facilities	448	

- Astoria, Oregon's oldest city, was established as a fur trading post in 1811 and named after John Jacob Astor.
- The first U.S. Post Office west of the Rocky Mountains was also established in Astoria in 1847.





Foodhandler Cards Issued	242
Failure to Comply Notices	0
Summary Closure Notices	0
Voluntary Closures	0
Temporary Restaurants	23
State-Standardized Inspectors	1
Staff with Current NSPF Pool Operator Certification	1
Field FTE	1.37
EH Clerical FTE	.28
EH Supervisor FTE	.06
EHS 1 Salary	*
EHS 2 Salary	*
EHS 3 Salary	\$3954-\$4807
EHS Supervisor Salary	*

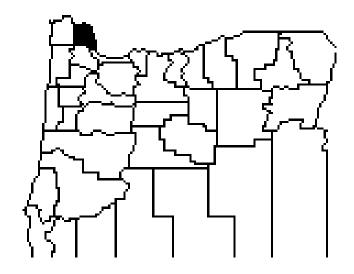
<sup>\*</sup>Data not submitted

# COLUMBIA COUNTY

Facility Type	Number	<b>Inspections Completed</b>
Restaurants	109	95%
Mobile Units	10	74%
Commissaries	1	0%
Warehouses	1	100%
Vending	0	_
Pools/Spas	11	100%
Traveler's Accommodations	10	90%
Bed and Breakfasts	3	100%
RV Parks	11	91%
Organizational Camps	2	100%
Total Facilities	158	

Columbia County has 62 miles of Columbia riverfront and contains deep water ports and some of the finest industrial property in the Pacific Northwest.





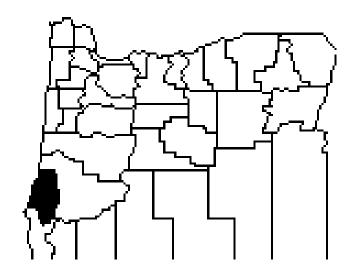
O	
Foodhandler Cards Issued	366
Failure to Comply Notices	0
Summary Closure Notices	0
Voluntary Closures	0
Temporary Restaurants	189
State-Standardized Inspectors	1
Staff with Current NSPF Pool Operator Certification	1
Field FTE*	.8
EH Clerical FTE*	.5
EH Supervisor FTE*	.04
EHS 1 Salary	_
EHS 2 Salary	_
EHS 3 Salary	_
EHS Supervisor Salary	\$2848-\$3750

# Coos County

Facility Type	Number	Inspections Completed
Restaurants	203	100%
Mobile Units	19	100%
Commissaries	3	100%
Warehouses	5	100%
Vending	1	85%
Pools/Spas	26	100%
Traveler's Accommodations	47	100%
Bed and Breakfasts	6	88%
RV Parks	39	93%
Organizational Camps	3	83%
<b>Total Facilities</b>	352	

The International Port of Coos Bay, considered the best natural harbor between Puget Sound and San Francisco, is the world's largest forest products shipping port.





Foodhandler Cards Issued	630
Failure to Comply Notices	*
Summary Closure Notices	*
Voluntary Closures	*
Temporary Restaurants	22
State-Standardized Inspectors	0
Staff with Current NSPF Pool Operator Certification	1
Field FTE*	*
EH Clerical FTE*	*
EH Supervisor FTE*	*
EHS 1 Salary	*
EHS 2 Salary	*
EHS 3 Salary	*
EHS Supervisor Salary	*

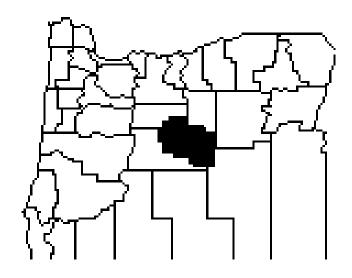
<sup>\*</sup>Data not submitted

# CROOK COUNTY

Facility Type	Number	<b>Inspections Completed</b>
Restaurants	48	64%
Mobile Units	14	100%
Commissaries	1	100%
Warehouses	5	40%
Vending	2	25%
Pools/Spas	11	87%
Traveler's Accommodations	8	75%
Bed and Breakfasts	0	_
RV Parks	9	53%
Organizational Camps	*	_
<b>Total Facilities</b>	98	

• Crook County is unique in that it has only one incorporated population center, the city of Prineville, founded in 1868. Prineville's colorful past was the scene of Indian raids, range wars between sheepmen and cattlemen and vigilante justice.



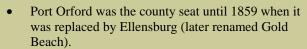


Foodhandler Cards Issued	175
Failure to Comply Notices	*
Summary Closure Notices	*
Voluntary Closures	*
Temporary Restaurants	22
State-Standardized Inspectors	1
Staff with Current NSPF Pool Operator Certification	1
Field FTE*	.39
EH Clerical FTE*	.32
EH Supervisor FTE*	.28
EHS 1 Salary	_
EHS 2 Salary	\$3436-\$4986
EHS 3 Salary	\$4048-\$6547
EHS Supervisor Salary	*

<sup>\*</sup> Data not submitted

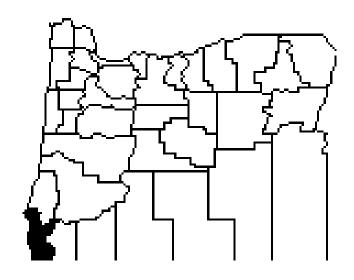
# CURRY COUNTY

Facility Type	Number	<b>Inspections Completed</b>
Restaurants	107	100%
Mobile Units	10	100%
Commissaries	1	100%
Warehouses	0	
Vending	1	100%
Pools/Spas	21	100%
Traveler's Accommodations	38	100%
Bed and Breakfasts	5	100%
RV Parks	58	99%
Organizational Camps	2	100%
Total Facilities	243	



• The Port of Brookings is considered one of the safest harbors on the coast.





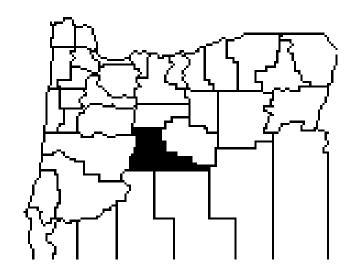
Foodhandler Cards Issued	381
Failure to Comply Notices	0
Summary Closure Notices	0
Voluntary Closures	0
Temporary Restaurants	88
State-Standardized Inspectors	1
Staff with Current NSPF Pool Operator Certification	0
Field FTE	1
EH Clerical FTE	.25
EH Supervisor FTE	.35
EHS 1 Salary	\$2502-\$3193
EHS 2 Salary	_
EHS 3 Salary	_
EHS Supervisor Salary	\$3041-\$3880

# DESCHUTES COUNTY

Facility Type	Number	<b>Inspections Completed</b>
Restaurants	520	*
Mobile Units	92	*
Commissaries	5	*
Warehouses	7	*
Vending	2	*
Pools/Spas	234	*
Traveler's Accommodations	77	*
Bed and Breakfasts	4	100%
RV Parks	20	*
Organizational Camps	1	0%
<b>Total Facilities</b>	962	

• During the past ten years, Deschutes County has experienced the most rapid growth of any county in the state.





Foodhandler Cards Issued	1334
Failure to Comply Notices	20
Summary Closure Notices	2
Voluntary Closures	1
Temporary Restaurants	213
State-Standardized Inspectors	1
Staff with Current NSPF Pool Operator Certification	1
Field FTE	3.6
EH Clerical FTE	1
EH Supervisor FTE	.8
EHS 1 Salary	\$2816-\$3854
EHS 2 Salary	\$3205-\$4387
EHS 3 Salary	\$3870-\$5200
EHS Supervisor Salary	*

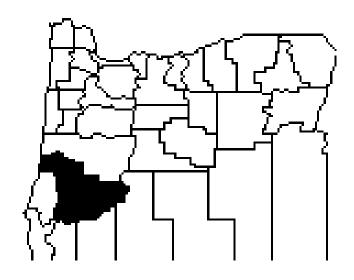
<sup>\*</sup> Data not submitted

# DOUGLAS COUNTY

Facility Type	Number	<b>Inspections Completed</b>
Restaurants	313	100%
Mobile Units	64	74%
Commissaries	0	_
Warehouses	4	75%
Vending	3	33%
Pools/Spas	52	100%
Traveler's Accommodations	58	100%
Bed and Breakfasts	3	10%
RV Parks	59	90%
Organizational Camps	4	50%
<b>Total Facilities</b>	560	

- Douglas County contains nearly 2.8 million acres of commercial forest lands and the largest stand of old growth timber in the world.
- This county extends from sea level at the Pacific Ocean to 9,182-foot Mt. Thielsen in the Cascade Range.





Foodhandler Cards Issued	984
Failure to Comply Notices	2
Summary Closure Notices	0
Voluntary Closures	17
Temporary Restaurants	325
State-Standardized Inspectors	1
Staff with Current NSPF Pool Operator Certification	1
Field FTE	3
EH Clerical FTE	.7
EH Supervisor FTE	.55
EHS 1 Salary	*
EHS 2 Salary	\$2984-\$3941
EHS 3 Salary	_
EHS Supervisor Salary	_

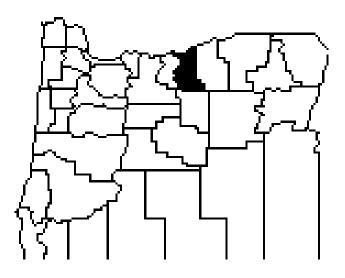
<sup>\*</sup> Data not submitted

# GILLIAM COUNTY

Facility Type	Number	<b>Inspections Completed</b>
Restaurants	9	100%
Mobile Units	0	_
Commissaries	0	_
Warehouses	0	_
Vending	0	_
Pools/Spas	2	100%
Traveler's Accommodations	0	_
Bed and Breakfasts	0	_
RV Parks	2	50%
Organizational Camps	0	_
<b>Total Facilities</b>	13	

- Gilliam County is inspected under contract with Wasco-Sherman Environmental Health staff.
- Gilliam County is in the heart of the Columbia Plateau wheat area, with an average farm size of about 4,200 acres.



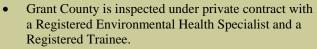


Foodhandler Cards Issued	*
Failure to Comply Notices	0
Summary Closure Notices	0
Voluntary Closures	0
Temporary Restaurants	*
State-Standardized Inspectors	2
Staff with Current NSPF Pool Operator Certification	1
Field FTE	*
EH Clerical FTE	*
EH Supervisor FTE	*
EHS 1 Salary	*
EHS 2 Salary	*
EHS 3 Salary	*
EHS Supervisor Salary	*

<sup>\*</sup> See Wasco County page for data

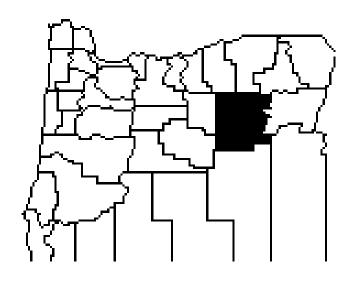
# GRANT COUNTY

Facility Type	Number**	Inspections Completed**
Restaurants	30	100%
Mobile Units	2	100%
Commissaries	0	_
Warehouses	0	_
Vending	0	_
Pools/Spas	6	60%
Traveler's Accommodations	16	100%
Bed and Breakfasts	2	100%
RV Parks	3	50%
Organizational Camps	1	100%
<b>Total Facilities</b>	60	



- Grant County was named for Gen. Ulysses S. Grant.
- It shares boundaries with more counties (eight) than any other county in Oregon.





Foodhandler Cards Issued	*
Failure to Comply Notices	*
Summary Closure Notices	*
Voluntary Closures	*
Temporary Restaurants	*
State-Standardized Inspectors	0
Staff with Current NSPF Pool Operator Certification	1
Field FTE	*
EH Clerical FTE	*
EH Supervisor FTE	*
EHS 1 Salary	*
EHS 2 Salary	*
EHS 3 Salary	*
EHS Supervisor Salary	*

<sup>\*</sup>Data not submitted

<sup>\*\*</sup>Data pulled from statewide database

# HARNEY COUNTY

Facility Type	Number**	Inspections Completed**
Restaurants	27	100%
Mobile Units	7	93%
Commissaries	0	
Warehouses	0	_
Vending	0	_
Pools/Spas	5	50%
Traveler's Accommodations	19	100%
Bed and Breakfasts	2	100%
RV Parks	8	100%
Organizational Camps	2	100%

 Harney County is inspected under private contract with a Registered Environmental Health Specialist and a Registered Trainee.

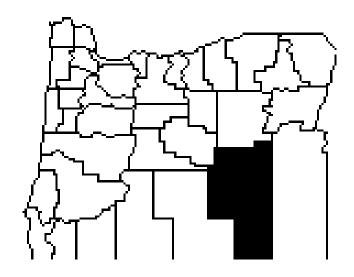
**70** 

• It is the largest county in Oregon.

**Total Facilities** 

• A fierce political battle, with armed night riders who spirited county records from Harney to Burns, ended with Burns as the county seat in 1890.





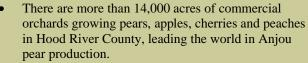
Foodhandler Cards Issued	*
Failure to Comply Notices	*
Summary Closure Notices	*
Voluntary Closures	*
Temporary Restaurants	*
State-Standardized Inspectors	0
Staff with Current NSPF Pool Operator Certification	1
Field FTE	*
EH Clerical FTE	*
EH Supervisor FTE	*
EHS 1 Salary	*
EHS 2 Salary	*
EHS 3 Salary	*
EHS Supervisor Salary	*

<sup>\*</sup>Data not submitted

<sup>\*\*</sup>Data pulled from statewide database

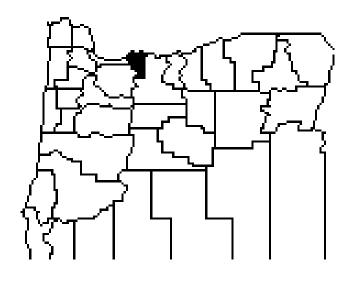
# HOOD RIVER COUNTY

Facility Type	Number	<b>Inspections Completed</b>
Restaurants	91	94%
Mobile Units	9	90%
Commissaries	4	0%
Warehouses	2	0%
Vending	1	0%
Pools/Spas	17	39%
Traveler's Accommodations	17	50%
Bed and Breakfasts	12	0%
RV Parks	2	25%
Organizational Camps	3	17%
<b>Total Facilities</b>	158	



• Windsurfing on the Columbia River is a popular sport and attracts windsurfers from all over the world.





Foodhandler Cards Issued	286
Failure to Comply Notices	0
Summary Closure Notices	0
Voluntary Closures	0
Temporary Restaurants	64
State-Standardized Inspectors	1
Staff with Current NSPF Pool Operator Certification	2
Field FTE	1
EH Clerical FTE	1
EH Supervisor FTE	1
EHS 1 Salary	\$2300-\$3156
EHS 2 Salary	\$2758-\$3750
EHS 3 Salary	_
EHS Supervisor Salary	\$3398-\$4776

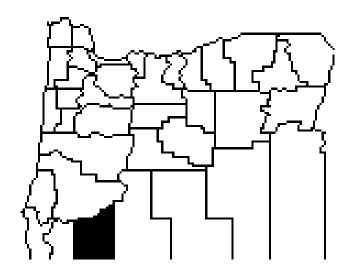
# JACKSON COUNTY

Facility Type	Number	<b>Inspections Completed</b>
Restaurants	636	74%
Mobile Units	92	*
Commissaries	1	*
Warehouses	19	100%
Vending	3	50%
Pools/Spas	208	68%
Traveler's Accommodations	101	100%
Bed and Breakfasts	33	84%
RV Parks	34	58%
Organizational Camps	9	100%
<b>Total Facilities</b>	1, 136	

**Total Facilities** 

- Named for President Andrew Jackson, Jackson County was formed in 1852.
- The discovery of gold near Jacksonville in 1852 and completion of a wagon road, brought many pioneers.





Foodhandler Cards Issued	3065
Failure to Comply Notices	9
Summary Closure Notices	0
Voluntary Closures	1
Temporary Restaurants	84
State-Standardized Inspectors	3
Staff with Current NSPF Pool Operator Certification	1
Field FTE	3.72
EH Clerical FTE	.65
EH Supervisor FTE	.5
EHS 1 Salary	\$2725-\$3581
EHS 2 Salary	\$3260-\$4295
EHS 3 Salary	*
EHS Supervisor Salary	\$5848-\$6770**

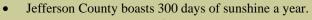
<sup>\*</sup> Data not submitted

<sup>\*</sup> Data not submitted

<sup>\*\*</sup>Supervisor also responsible for other programs

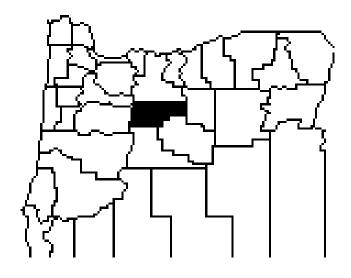
# JEFFERSON COUNTY

<b>Facility Type</b>	Number	<b>Inspections Completed</b>
Restaurants	48	100%
Mobile Units	11	100%
Commissaries	0	_
Warehouses	0	_
Vending	1	0%
Pools/Spas	11	100%
Traveler's Accommodations	19	100%
Bed and Breakfasts	2	100%
RV Parks	14	100%
Organizational Camps	5	100%
<b>Total Facilities</b>	111	



<sup>•</sup> The county owes much of its agricultural prosperity to the railroad, which arrived in 1911, and to the development of irrigation projects in the late 1930s.





Foodhandler Cards Issued	302
Failure to Comply Notices	0
Summary Closure Notices	0
Voluntary Closures	0
Temporary Restaurants	*
State-Standardized Inspectors	1
Staff with Current NSPF Pool Operator Certification	0
Field FTE	*
EH Clerical FTE	*
EH Supervisor FTE	*
EHS 1 Salary	*
EHS 2 Salary	*
EHS 3 Salary	*
EHS Supervisor Salary	*

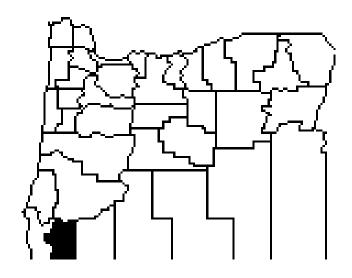
<sup>\*</sup> Data not submitted

# JOSEPHINE COUNTY

Facility Type	Number	<b>Inspections Completed</b>
Restaurants	221	100%
Mobile Units	22	82%
Commissaries	2	100%
Warehouses	4	100%
Vending	2	100%
Pools/Spas	34	100%
Traveler's Accommodations	33	100%
Bed and Breakfasts	6	100%
RV Parks	20	100%
Organizational Camps	1	100%
<b>Total Facilities</b>	345	

- Josephine County was named for Virginia "Josephine" Rollins, the first white woman to make this county her home.
- Grants Pass is now the departure point for most Rogue River scenic waterway guided fishing and boat trips.





Foodhandler Cards Issued	761?
Failure to Comply Notices	4
Summary Closure Notices	*
Voluntary Closures	4
Temporary Restaurants	336
State-Standardized Inspectors	**
Staff with Current NSPF Pool Operator Certification	1
Field FTE	1.5
EH Clerical FTE	.5
EH Supervisor FTE	1
EHS 1 Salary	\$2759-\$3805
EHS 2 Salary	\$2913-\$4018
EHS 3 Salary	_
EHS Supervisor Salary	\$4028-\$5378

<sup>\*</sup>Data not submitted

<sup>\*\*</sup>Training plan submitted

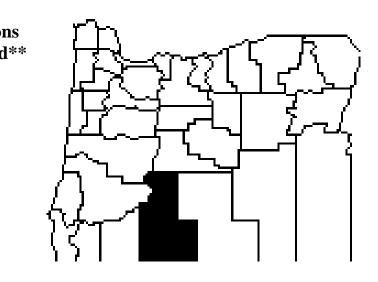
# KLAMATH COUNTY

Facility Type	Number**	Inspections Completed**
Restaurants	200	76%
Mobile Units	31	80%
Commissaries	0	_
Warehouses	7	60%
Vending	1	50%
Pools/Spas	35	61%
Traveler's Accommodations	51	77%
Bed and Breakfasts	2	100%
RV Parks	33	80%
Organizational Camps	6	_

#### **Total Facilities** 366

- The Klamath or "Clamitte" tribe of Indians, for which Klamath County was named, has had a presence for 10,000 years.
- This county had one of the most successful of all federal reclamation projects—the Klamath Project, which drained much of the 128 square mile Lower Klamath Lake to provide 188,000 acres of irrigable land.





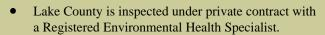
Foodhandler Cards Issued	*
Failure to Comply Notices	*
Summary Closure Notices	*
Voluntary Closures	*
Temporary Restaurants	*
State-Standardized Inspectors	2
Staff with Current NSPF Pool Operator Certification	2
Field FTE	*
EH Clerical FTE	*
EH Supervisor FTE	*
EHS 1 Salary	*
EHS 2 Salary	*
EHS 3 Salary	*
EHS Supervisor Salary	*

<sup>\*</sup>Data not submitted

<sup>\*\*</sup>Data pulled from statewide database

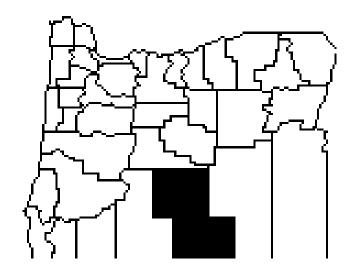
## LAKE COUNTY

Facility Type	Number	<b>Inspections Completed</b>
Restaurants	35	58%
Mobile Units	4	75%
Commissaries	*	_
Warehouses	*	_
Vending	*	_
Pools/Spas	5	63%
Traveler's Accommodations	13	67%
Bed and Breakfasts	2	50%
RV Parks	16	50%
Organizational Camps	1	0%
<b>Total Facilities</b>	76	



- Lakeview has been deemed the hang gliding capital of the West.
- The Hart Mountain Antelope Refuge is a 270,000 acre wildlife haven for antelope, mule deer, bighorn sheep and upland birds.





Foodhandler Cards Issued	34
Failure to Comply Notices	0
Summary Closure Notices	0
Voluntary Closures	0
Temporary Restaurants	23
State-Standardized Inspectors	0
Staff with Current NSPF Pool Operator Certification	0
Field FTE	.5
EH Clerical FTE	.05
EH Supervisor FTE	.02
EHS 1 Salary	*
EHS 2 Salary	*
EHS 3 Salary	*
EHS Supervisor Salary	*

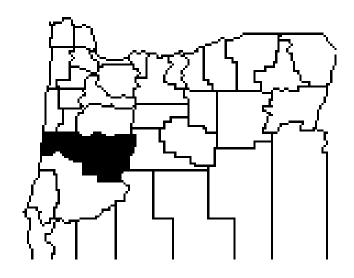
<sup>\*</sup> Data not submitted

# LANE COUNTY

Facility Type	Number	<b>Inspections Completed</b>
Restaurants	913	100%
Mobile Units	127	100%
Commissaries	6	100%
Warehouses	24	100%
Vending	*	_
Pools/Spas	292	100%
Traveler's Accommodations	100	60%
Bed and Breakfasts	13	92%
RV Parks	66	100%
Organizational Camps	16	100%
<b>Total Facilities</b>	1, 557	

- Lane County was named for Gen. Joseph Lane, a rugged frontier hero who was Oregon's first territorial governor.
- Although 90 percent of Lane County is forestland, Eugene and Springfield comprise the second largest urban area in Oregon.





Foodhandler Cards Issued	1, 929
Failure to Comply Notices	0
Summary Closure Notices	0
Voluntary Closures	0
Temporary Restaurants	*
State-Standardized Inspectors	1
Staff with Current NSPF Pool Operator Certification	1
Field FTE	5
EH Clerical FTE	1.43
EH Supervisor FTE	.81
EHS 1 Salary	\$2834-\$3924
EHS 2 Salary	\$3207-\$4443
EHS 3 Salary	\$4186-\$5803
EHS Supervisor Salary	\$4290-\$5949

<sup>\*</sup> Data not submitted

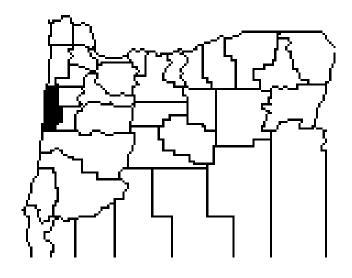
# LINCOLN COUNTY

Facility Type	Number	<b>Inspections Completed</b>
Restaurants	285	100%
Mobile Units	13	100%
Commissaries	1	100%
Warehouses	3	100%
Vending	0	85%
Pools/Spas	127	100%
Traveler's Accommodations	127	100%
Bed and Breakfasts	7	88%
RV Parks	41	93%
Organizational Camps	3	83%
<b>Total Facilities</b>	607	

Lincoln County is one of the most popular visitor destinations on the Oregon Coast, offering more than 2,000 hotel/motel/bed and breakfast rooms, and resorts.

Depoe Bay is known as "the whale watching capital of the world."





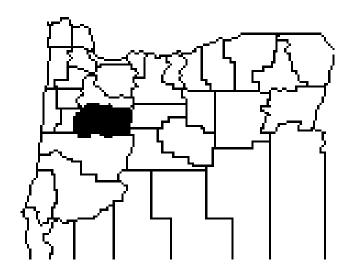
O	
Foodhandler Cards Issued	740
Failure to Comply Notices	0
Summary Closure Notices	0
Voluntary Closures	0
Temporary Restaurants	165
State-Standardized Inspectors	1
Staff with Current NSPF Pool Operator Certification	1
Field FTE	2
EH Clerical FTE	1
EH Supervisor FTE	1
EHS 1 Salary	\$2558-\$3411
EHS 2 Salary	\$2985-\$3952
EHS 3 Salary	_
EHS Supervisor Salary	\$3760-\$5011

# LINN COUNTY

Facility Type	Number	<b>Inspections Completed</b>
Restaurants	237	100%
Mobile Units	18	96%
Commissaries	0	_
Warehouses	2	100%
Vending	5	83%
Pools/Spas	44	100%
Traveler's Accommodations	20	100%
Bed and Breakfasts	1	100%
RV Parks	10	90%
Organizational Camps	7	75%
Total Facilities	344	

- Linn County is in the center of the Willamette Valley, with the Willamette River as its western boundary and the crest of the Cascades as its eastern boundary.
- The climate and soil conditions provide one of Oregon's most diversified agricultural areas.





Foodhandler Cards Issued	393
Failure to Comply Notices	6
Summary Closure Notices	0
Voluntary Closures	*
Temporary Restaurants	*
State-Standardized Inspectors	2
Staff with Current NSPF Pool Operator Certification	2
Field FTE	*
EH Clerical FTE	*
EH Supervisor FTE	*
EHS 1 Salary	*
EHS 2 Salary	*
EHS 3 Salary	*
EHS Supervisor Salary	*

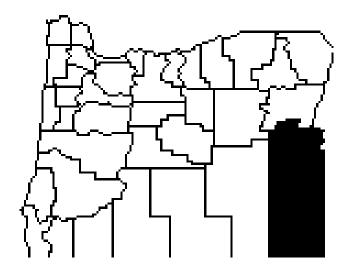
<sup>\*</sup> Data not submitted

# MALHEUR COUNTY

Facility Type	Number	<b>Inspections Completed</b>
Restaurants	89	92%
Mobile Units	6	100%
Commissaries	0	_
Warehouses	1	50%
Vending	0	_
Pools/Spas	18	96%
Traveler's Accommodations	21	40%
Bed and Breakfasts	1	100%
RV Parks	13	100%
Organizational Camps	0	_
<b>Total Facilities</b>	149	

- Malheur County derives its name from the "Riviere au Malheur" or "Unfortunate River" (later changed to "Malheur River"), named by French trappers whose property and furs were stolen from their river encampment.
- The county is 94 percent rangeland.





Foodhandler Cards Issued	415
Failure to Comply Notices	6
Summary Closure Notices	0
Voluntary Closures	2
Temporary Restaurants	100
State-Standardized Inspectors	1
Staff with Current NSPF Pool Operator Certification	1
Field FTE	*
EH Clerical FTE	*
EH Supervisor FTE	*
EHS 1 Salary	_
EHS 2 Salary	\$2808-\$3715
EHS 3 Salary	_
EHS Supervisor Salary	\$3260-\$4314

<sup>\*</sup> Data not submitted

# MARION COUNTY

Facility Type	Number	<b>Inspections Completed</b>
Restaurants	712	100%
Mobile Units	110	100%
Commissaries	9	100%
Warehouses	11	100%
Vending	6	85%
Pools/Spas	273	100%
Traveler's Accommodations	42	100%
Bed and Breakfasts	5	88%
RV Parks	25	93%
Organizational Camps	12	83%



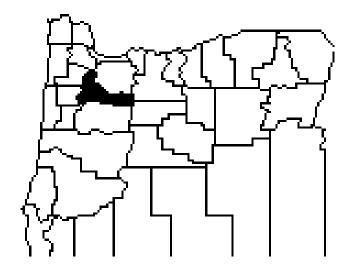
**Total Facilities** 

• Marion County, then called Champooick, was created 16 years before Oregon gained statehood. In 1849 the name was changed to Marion in honor of Gen. Francis Marion.

1, 205

• Salem, the county seat, is one of the valley's oldest cities.





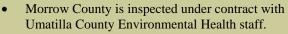
Foodhandler Cards Issued	17, 655
Failure to Comply Notices	19
Summary Closure Notices	0
Voluntary Closures	3
Temporary Restaurants	800
State-Standardized Inspectors	4
Staff with Current NSPF Pool Operator Certification	4
Field FTE	3.55
EH Clerical FTE	.5
EH Supervisor FTE	.45
EHS 1 Salary	*
EHS 2 Salary	*
EHS 3 Salary	*
EHS Supervisor Salary	*

<sup>\*</sup> Data not submitted

**Total Facilities** 

# MORROW COUNTY

Facility Type	Number	<b>Inspections Completed</b>
Restaurants	47	100%
Mobile Units	5	100%
Commissaries	1	0%
Warehouses	1	100%
Vending	2	50%
Pools/Spas	6	100%
Traveler's Accommodations	7	100%
Bed and Breakfasts	0	_
RV Parks	5	60%
Organizational Camps	0	_

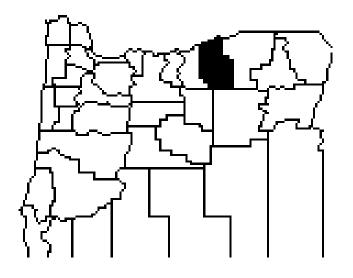


• Morrow County contains more than one million acres of gently rolling plains and broad plateaus.

**74** 

• The Port of Morrow, second largest in the state in terms of tonnage, serves as a gateway to Pacific Northwest and Pacific Rim markets.

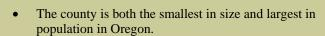




0	
Foodhandler Cards Issued	28
Failure to Comply Notices	0
Summary Closure Notices	0
Voluntary Closures	2
Temporary Restaurants	12
State-Standardized Inspectors	0
Staff with Current NSPF Pool Operator Certification	2
Field FTE	.21
EH Clerical FTE	.25
EH Supervisor FTE	.04
EHS 1 Salary	\$3254
EHS 2 Salary	_
EHS 3 Salary	_
EHS Supervisor Salary	\$3504

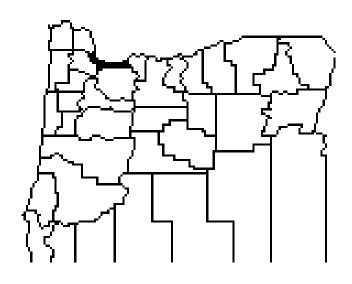
# MULTNOMAH COUNTY

Facility Type	Number	<b>Inspections Completed</b>
Restaurants	2, 766	92%
Mobile Units	325	90%
Commissaries	18	89%
Warehouses	32	87%
Vending	14	100%
Pools/Spas	584	96%
Traveler's Accommodations	152	95%
Bed and Breakfasts	13	100%
RV Parks	12	96%
Organizational Camps	8	88%
<b>Total Facilities</b>	3, 924	



Multnomah County was created from parts of Washington and Clackamas Counties because citizens found it inconvenient to travel to Hillsboro to conduct county business.





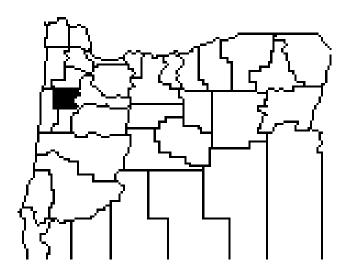
Foodhandler Cards Issued	17, 760
Failure to Comply Notices	25
Summary Closure Notices	0
Voluntary Closures	6
Temporary Restaurants	1125
State-Standardized Inspectors	5
Staff with Current NSPF Pool Operator Certification	7
Field FTE	16.4
EH Clerical FTE	3.5
EH Supervisor FTE	1
EHS 1 Salary	\$3092-\$3805
EHS 2 Salary	\$3805-\$5589
EHS 3 Salary	_
EHS Supervisor Salary	\$4800-\$6720

# POLK COUNTY

Facility Type	Number	<b>Inspections Completed</b>
Restaurants	114	99%
Mobile Units	14	100%
Commissaries	1	100%
Warehouses	1	100%
Vending	3	100%
Pools/Spas	27	100%
Traveler's Accommodations	3	100%
Bed and Breakfasts	1	100%
RV Parks	9	100%
Organizational Camps	4	67%
<b>Total Facilities</b>	177	

 Polk County was the primary destination of early wagon trains which took the southern route to Oregon.



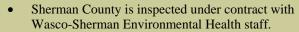


Foodhandler Cards Issued	96
Failure to Comply Notices	1
Summary Closure Notices	0
Voluntary Closures	2
Temporary Restaurants	120
State-Standardized Inspectors	1
Staff with Current NSPF Pool Operator Certification	2
Field FTE	.75
EH Clerical FTE	.25
EH Supervisor FTE	.5
EHS 1 Salary	*
EHS 2 Salary	*
EHS 3 Salary	*
EHS Supervisor Salary	*

<sup>\*</sup> Data not submitted

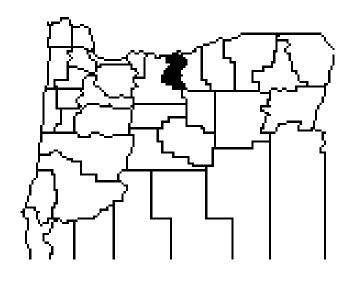
# SHERMAN COUNTY

Facility Type	Number	<b>Inspections Completed</b>
Restaurants	7	78%
Mobile Units	0	_
Commissaries	0	_
Warehouses	0	_
Vending	0	_
Pools/Spas	1	100%
Traveler's Accommodations	0	_
Bed and Breakfasts	0	_
RV Parks	4	25%
Organizational Camps	0	_
<b>Total Facilities</b>	12	



- It was separated from Wasco County as much for its unique geological setting as for the settlers' desire to have their own political process.
- The total absence of timber in the county exemplifies the true meaning of the "wide open spaces of the West."



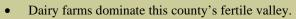


Foodhandler Cards Issued	*
Failure to Comply Notices	0
Summary Closure Notices	0
Voluntary Closures	0
Temporary Restaurants	*
State-Standardized Inspectors	2
Staff with Current NSPF Pool Operator Certification	1
Field FTE	*
EH Clerical FTE	*
EH Supervisor FTE	*
EHS 1 Salary	*
EHS 2 Salary	*
EHS 3 Salary	*
EHS Supervisor Salary	*

<sup>\*</sup> See Wasco County page for data

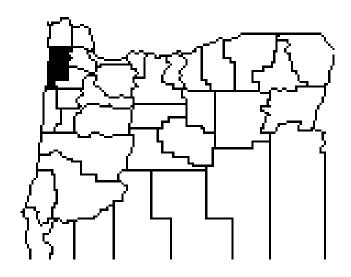
# TILLAMOOK COUNTY

Facility Type	Number	<b>Inspections Completed</b>
Restaurants	122	100%
Mobile Units	24	100%
Commissaries	0	_
Warehouses	6	92%
Vending	0	_
Pools/Spas	25	100%
Traveler's Accommodations	60	100%
Bed and Breakfasts	4	100%
RV Parks	33	100%
Organizational Camps	6	100%
Total Facilities	280	



<sup>•</sup> It is the home of the world-famous Tillamook Cheese Factory.





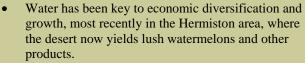
# **Additional Food Service Facility Information:**

Foodhandler Cards Issued	116
Failure to Comply Notices	1
Summary Closure Notices	0
Voluntary Closures	1
Temporary Restaurants	225
State-Standardized Inspectors	*
Staff with Current NSPF Pool Operator Certification	1
Field FTE	1
EH Clerical FTE	.4
EH Supervisor FTE	.45
EHS 1 Salary	\$2849-\$3636
EHS 2 Salary	\$3141-\$4009
EHS 3 Salary	_
EHS Supervisor Salary	\$3936-\$5024

<sup>\*</sup> Training plan in place

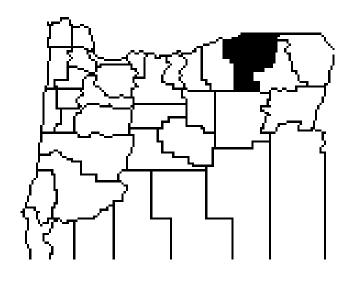
# UMATILLA COUNTY

Facility Type	Number	<b>Inspections Completed</b>
Restaurants	172	100%
Mobile Units	32	79%
Commissaries	2	50%
Warehouses	6	100%
Vending	3	50%
Pools/Spas	59	100%
Traveler's Accommodations	33	100%
Bed and Breakfasts	2	100%
RV Parks	26	71%
Organizational Camps	5	56%
<b>Total Facilities</b>	340	



• Tourism is also increasingly important to Umatilla County where "Let-er-Buck" is heard by Pendleton Round-Up crowds.





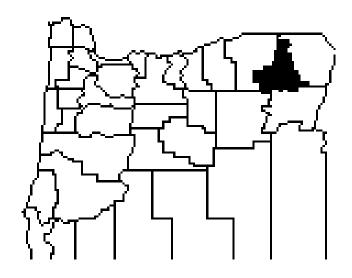
Foodhandler Cards Issued	560
Failure to Comply Notices	1
Summary Closure Notices	2
Voluntary Closures	3
Temporary Restaurants	133
State-Standardized Inspectors	0
Staff with Current NSPF Pool Operator Certification	2
Field FTE	1.02
EH Clerical FTE	.75
EH Supervisor FTE	.23
EHS 1 Salary	\$3254
EHS 2 Salary	_
EHS 3 Salary	_
EHS Supervisor Salary	\$3504

# UNION COUNTY

Facility Type	Number**	Inspections Completed**
Restaurants	83	100%
Mobile Units	16	72%
Commissaries	0	_
Warehouses	0	_
Vending	0	_
Pools/Spas	25	88%
Traveler's Accommodations	14	100%
Bed and Breakfasts	1	100%
RV Parks	5	100%
Organizational Camps	5	20%
<b>Total Facilities</b>	141	

- The Grande Ronde Valley in Union County is nearly table flat and is covered with the rich silt of an old lake bed.
- The valley boasts of never having had a general crop failure.





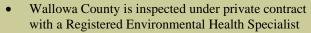
Foodhandler Cards Issued	*
Failure to Comply Notices	*
Summary Closure Notices	*
Voluntary Closures	*
Temporary Restaurants	*
State-Standardized Inspectors	1
Staff with Current NSPF Pool Operator Certification	1
Field FTE	*
EH Clerical FTE	*
EH Supervisor FTE	*
EHS 1 Salary	*
EHS 2 Salary	*
EHS 3 Salary	*
EHS Supervisor Salary	*

<sup>\*</sup>Data not submitted

<sup>\*\*</sup>Data pulled from statewide database

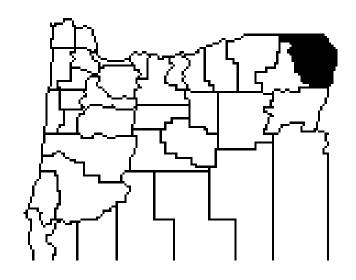
# WALLOWA COUNTY

Facility Type	Number	<b>Inspections Completed</b>
Restaurants	50	64%
Mobile Units	5	78%
Commissaries	0	_
Warehouses	0	_
Vending	0	_
Pools/Spas	3	100%
Traveler's Accommodations	21	100%
Bed and Breakfasts	5	20%
RV Parks	12	67%
Organizational Camps	2	50%
<b>Total Facilities</b>	98	



- The Nez Perce used the word "wallowa" to designate a tripod of poles used to support fish nets.
- Hells Canyon, carved by the Snake, is the nation's deepest gorge, averaging 5,500 feet from rim to river.





Foodhandler Cards Issued	*
Failure to Comply Notices	*
Summary Closure Notices	*
Voluntary Closures	*
Temporary Restaurants	*
State-Standardized Inspectors	0
Staff with Current NSPF Pool Operator Certification	1
Field FTE	*
EH Clerical FTE	*
EH Supervisor FTE	*
EHS 1 Salary	*
EHS 2 Salary	*
EHS 3 Salary	*
EHS Supervisor Salary	*

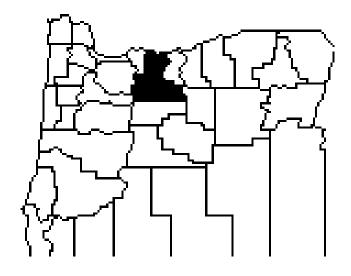
<sup>\*</sup> Data not submitted

# WASCO COUNTY

Facility Type	Number	<b>Inspections Completed</b>
Restaurants	79	91%
Mobile Units	11	78%
Commissaries	0	_
Warehouses	2	75%
Vending	0	_
Pools/Spas	16	100%
Traveler's Accommodations	0	_
Bed and Breakfasts	1	100%
RV Parks	6	83%
Organizational Camps	3	100%
<b>Total Facilities</b>	118	

- Now the trading hub of north-central Oregon, The Dalles gained earlier fame as the town at the end of the Oregon Trail.
- Thousands of years before that, humans scratched pictographs on rocks overlooking the Columbia River in this area.





Foodhandler Cards Issued	273
Failure to Comply Notices	0
Summary Closure Notices	0
Voluntary Closures	0
Temporary Restaurants	*
State-Standardized Inspectors	2
Staff with Current NSPF Pool Operator Certification	1
Field FTE	2.5
EH Clerical FTE	.46
EH Supervisor FTE	1
EHS 1 Salary	*
EHS 2 Salary	*
EHS 3 Salary	*
EHS Supervisor Salary	*

<sup>\*</sup> Data not submitted

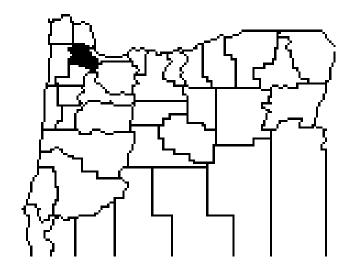
# WASHINGTON COUNTY

Facility Type	Number	<b>Inspections Completed</b>
Restaurants	1058	100%
Mobile Units	92	100%
Commissaries	11	100%
Warehouses	6	100%
Vending	9	100%
Pools/Spas	642	100%
Traveler's Accommodations	47	100%
Bed and Breakfasts	0	_
RV Parks	8	100%
Organizational Camps	7	100%



- Now one of the state's fastest developing areas, the fertile Tualatin Valley was once filled with beaver and a favorite hunting ground for Hudson's Bay Company trappers.
- Pacific University, founded as Tualatin Academy in 1849, is one of the oldest colleges in the West.

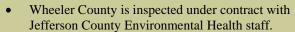




Foodhandler Cards Issued	3720
Failure to Comply Notices	18
Summary Closure Notices	1
Voluntary Closures	0
Temporary Restaurants	439
State-Standardized Inspectors	2
Staff with Current NSPF Pool Operator Certification	8
Field FTE	7.27
EH Clerical FTE	1.96
EH Supervisor FTE	.99
EHS 1 Salary	\$3488-\$4238
EHS 2 Salary	\$4044-\$4915
EHS 3 Salary	\$4146-\$5038
EHS Supervisor Salary	\$5575-\$6777

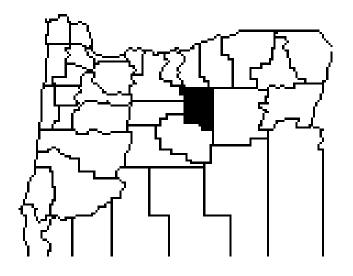
# WHEELER COUNTY

Facility Type	Number	<b>Inspections Completed</b>
Restaurants	5	100%
Mobile Units	3	80%
Commissaries	0	_
Warehouses	0	_
Vending	0	_
Pools/Spas	0	_
Traveler's Accommodations	5	100%
Bed and Breakfasts	0	_
RV Parks	2	100%
Organizational Camps	2	100%
<b>Total Facilities</b>	17	



- Named for Henry H. Wheeler, who operated the first mail stage line from The Dalles to Canyon City.
- The area is probably best known as one of the most outstanding depositories of prehistoric fossils on the North American continent.





Foodhandler Cards Issued	2
Failure to Comply Notices	1
Summary Closure Notices	0
Voluntary Closures	0
Temporary Restaurants	*
State-Standardized Inspectors	1
Staff with Current NSPF Pool Operator Certification	0
Field FTE	*
EH Clerical FTE	*
EH Supervisor FTE	*
EHS 1 Salary	*
EHS 2 Salary	*
EHS 3 Salary	*
EHS Supervisor Salary	*

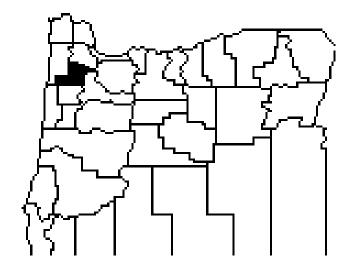
<sup>\*</sup> Data not submitted

# YAMHILL COUNTY

Facility Type	Number	<b>Inspections Completed</b>
Restaurants	197	99%
Mobile Units	27	85%
Commissaries	2	100%
Warehouses	2	100%
Vending	2	75%
Pools/Spas	32	100%
Traveler's Accommodations	14	100%
Bed and Breakfasts	13	100%
RV Parks	5	100%
Organizational Camps	3	60%
<b>Total Facilities</b>	297	

- Yamhill County was created in 1843 as one of Oregon's original four districts.
- Thirty-six wineries represent the largest concentration of wineries in any county and produce the greatest number of award-winning wines in the state.



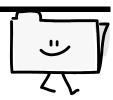


Foodhandler Cards Issued	168
Failure to Comply Notices	0
Summary Closure Notices	0
Voluntary Closures	1
Temporary Restaurants	193
State-Standardized Inspectors	0
Staff with Current NSPF Pool Operator Certification	1
Field FTE	1.3
EH Clerical FTE	.35
EH Supervisor FTE	.25
EHS 1 Salary	\$2805-\$3688
EHS 2 Salary	\$3085-\$4016
EHS 3 Salary	\$3378-\$4357
EHS Supervisor Salary	_

# ANNEX A

## Foodborne Illness Prevention Program Triennial Review Results 2006

This year, we reviewed eight counties (Marion, Benton, Polk, Jackson, Morrow, Douglas, Crook, Wallowa, Grant, Jefferson and Columbia) and accompanied 6 inspectors during their routine food service inspections. If county staff are state-standardized, they are not required to complete the field part of the review, since the standardization process is so rigorous.



#### **Program Review Summary:**

Category	In Compliance
Licensing and Fees	96%
Inspection Standards	79%
Staffing and Training	100%
Food Handler Training	88%
Record Keeping and Reporting	97%
Epidemiology and Accident Investigation and Reporting	100%
Enforcement Procedures	94%
Minimum Standards, Program Review and Penalties	96%

#### Areas that still need improvement statewide are:

#### **Inspection Standards:**

- Inspection rates for all licensed facilities should be 100%
- Problem and correction statements for violations noted on restaurant inspection reports must be clear and distinct
- OAR references for violations must be included on all hand-written inspection reports
- If a critical violation has been corrected, it must be clearly stated on the inspection report
- If a critical violation is not corrected, a recheck inspection must be conducted
- Light meter must be provided for each office

#### **Minimum Standards:**

• All field staff must comply with minimum requirements of the Field Review protocol

## **Field Review Summary:**

## **Percent In Compliance**

Terent in Complainte							
Category	2000	2001	2002	2003	2004	2005	2006
Introduced self to the operator prior to starting the inspection and provided business card	83%	100%	97%	100%	100%	100%	83%
Washed their hands at the beginning and as needed during the inspection	100%	100%	97%	100%	100%	100%	100%
Checked each hand sink for accessibility, hot & cold water, soap and paper towels	89%	96%	97%	100%	100%	100%	100%
Took temperatures on the cook line, hot holding units, and cold holding units	94%	96%	90%	94%	97%	94%	67%
Asked open-ended questions and listened to the operator	89%	96%	100%	98%	100%	100%	83%
Observed food handlers for handling of raw product, personal hygiene and hand washing	83%	79%	93%	98%	95%	95%	83%
Asked operators about the availability, use, calibration, and cleaning of probe thermometers	78%	88%	80%	96%	93%	93%	83%
Checked for refrigerator thermometers	83%	100%	100%	100%	100%	100%	83%
Checked wipe cloths for sanitizer residual	94%	100%	87%	100%	100%	100%	100%
Asked operators about their use of sanitizer test strips	94%	100%	97%	94%	96%	96%	83%
Asked about cleaning procedures of in-place equipment	72%	96%	97%	84%	100%	94%	83%
Asked how and where food is prepared	89%	92%	97%	100%	100%	100%	100%
Asked cooks how they know when an item is cooked to proper temperature	83%	92%	90%	100%	100%	100%	83%
Asked cooks how they cool food items prepared in advance and in large quantities	94%	100%	97%	100%	100%	100%	100%
Asked cooks about their procedures on how foods are reheated	89%	92%	97%	100%	100%	100%	100%
Asked operators about their hand washing and ill employee policies	61%	92%	86%	100%	96%	96%	67%
Asked about catering activities	56%	88%	78%	94%	96%	100%	67%
Asked about menu changes	44%	88%	87%	100%	96%	100%	100%
Verified that critical violations were corrected or an approved alternative was in place before leaving the facility	61%	100%	100%	100%	96%	100%	100%
Asked questions regarding food handler cards	72%	100%	100%	100%	96%	94%	67%

#### **Specific areas for improvement statewide are:**

- Introducing self to the operator prior to starting inspection and providing a business card
- Taking temperatures of food products in both hot and cold holding units
- Asking open-ended questions and listening carefully to the operator
- Observing the food handlers during the inspection to be sure they are washing their hands and handling foods appropriately
- Asking about procedures for cleaning in place equipment such as slicers, cutting boards and culinary sinks
- Asking about availability, use, calibration and cleaning of probe thermometers
- Checked refrigerators for thermometers
- Asking operators about their use of sanitizer test strips
- Asking about the facility's procedures for cleaning equipment
- Taking final cooking temperatures of food along the cookline
- Asking about glove use, employee illness policies and watch for proper habits
- Asking about catering activities in the facility
- Asking the PIC if they have access to the Oregon Sanitation Rules
- Checking that food service workers have a food handler card onsite



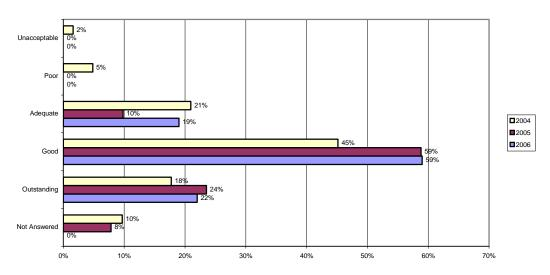
# Annex b

# **Foodborne Illness Prevention Program Customer Satisfaction Survey 2006**

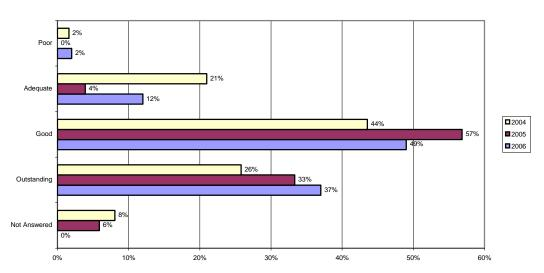


In August 2006, a web-based satisfaction survey was sent out to County Health Administrators, Environmental Health Supervisors, and Environmental Health Specialists. This survey asked for feedback regarding the services provided by the Foodborne Illness Prevention and Swimming Pool and Tourist Accommodation Programs.

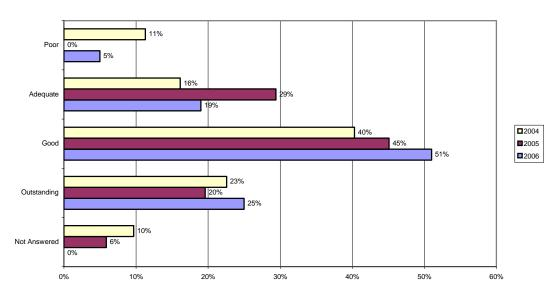
# Please rate the overall performance of the Foodborne Illness Prevention Program consultation unit



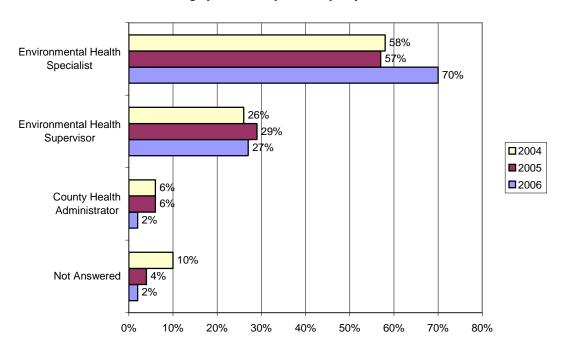
# 2. Please rate the quality of technical advice you receive from the food consultation staff



#### 3. Please rate the response time of the food consultation unit to your requests

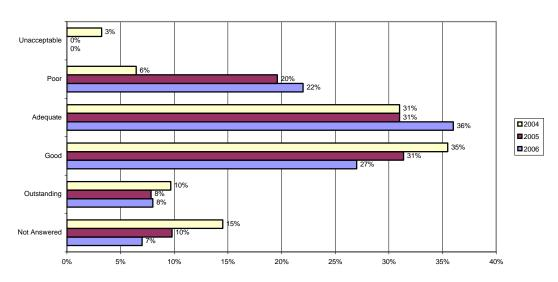


#### 19. Which category most closely matches your job classification?

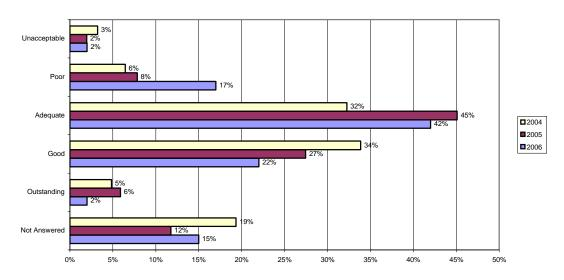


# Public Pool and Tourist Accommodation Program Customer Satisfaction Survey 2006

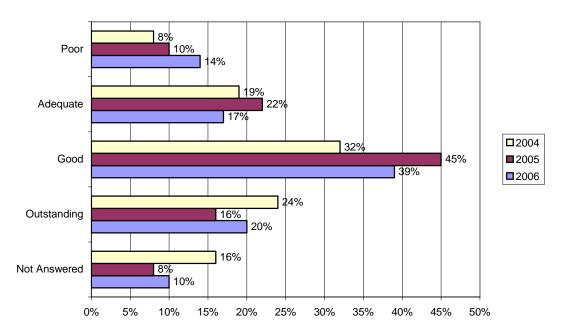
# 9. Please rate the overall performance of the swimming pool program consultation staff



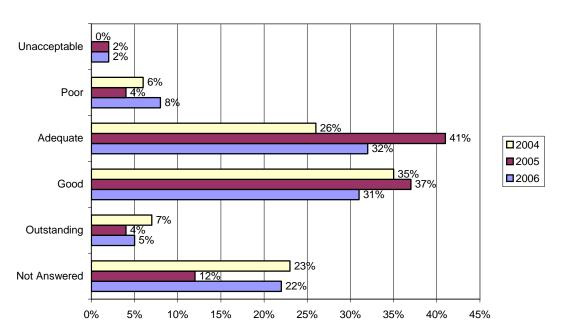
# 10. Please rate the overall performance of the tourist accommodation program consultation staff



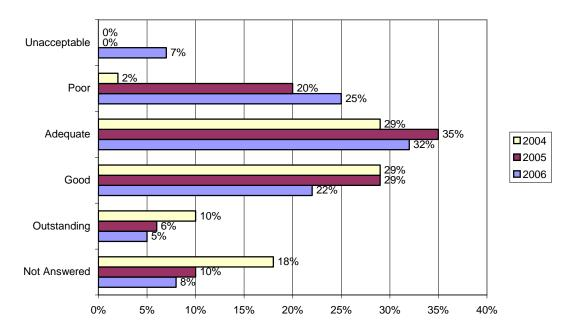
# 11. How do you rate the quality of technical advice you receive from the swimming pool consultation staff?



# 12. How do you rate the quality of technical advice you receive from the tourist accommodation consultation staff?



# 13. How do you rate the response time from the swimming pool and tourist accommodation consultation staff?



# ANNEX C

# **2006 Licensed Facility Report Raw Data Spreadsheets**



The following is the 'old' format of the statistics report that includes additional fee information, county staff FTE, county salaries and more.

## **Statewide Licensed Facility Count**

County	Restau- rants	Mobile Units	Com- mis.	Whse	Vend- ing	Temp Restau- rant	Pools/ Spas	Trav- eler's Accom.	B&B	RV Parks	Org. Camps	TO- TALS
Baker	58	9	-	2	-	56	11	24	3	13	-	125
Benton	191	19	1	1	2	312	74	15	2	5	2	526
Clackamas	753	58	5	14	10	634	373	49	4	10	24	1,474
Clatsop	227	13		1		23	78	99	13	15	2	264
Columbia	109	10	1	1	-	189	11	10	3	11	2	310
Coos	203	19	3	5	1	22	26	47	6	39	3	253
Crook	48	14	1	5	2	9	11	8	-	9	*	79
Curry	107	10	1	-	1	88	21	38	5	58	2	207
Deschutes	520	92	5	7	2	213	234	77	4	20	1	839
Douglas	313	64	-	4	3	325	52	58	3	59	4	709
Gilliam	9	0	-	-	-	*	2	-	-	2	-	9
Grant**	30	2	-	-	-	*	6	16	2	3	1	32
Harney**	27	7	-	-	-	*	5	19	2	8	2	34
Hood River	91	9	4	2	1	64	17	17	12	2	3	171
Jackson	636	92	1	19	3	84	208	101	33	34	9	835
Jefferson	48	11	=.	-	1	*	11	19	2	14	5	60
Josephine	221	22	2	4	2	336	34	33	6	20	1	587
Klamath* *	200	31	-	7	1	*	35	51	2	33	6	239
Lake	35	4	*	*	*	23	5	13	2	16	1	62
Lane	913	127	6	24	*	*	418	100	13	66	16	1,070
Lincoln	285	13	1	3	-	165	127	127	7	41	3	467
Linn	237	18	-	2	5	*	44	20	1	10	7	262
Malheur	89	6	-	1	-	100	18	21	1	13	-	196
Marion	712	110	9	11	6	800	273	42	5	25	12	1,648
Morrow	47	5	1	1	2	12	6	7	-	5	-	68
Mult- nomah	2,766	325	18	32	14	1,125	584	152	13	12	8	4,280
Polk	114	14	1	1	3	120	27	3	1	9	4	253
Sherman	7	0	-	-	-	*	1	-	-	4	-	7
Tillamook	122	24	-	6	-	225	25	60	4	33	6	377
Umatilla	172	32	2	6	3	133	59	33	2	26	5	348
Union**	77	14	-	-	-	*	25	14	1	5	5	91
Wallowa	50	5	-	-	-	*	3	21	5	12	2	55
Wasco	79	11	-	2	-	*	16	-	1	6	3	92
Washing- ton	1,058	94	11	6	9	439	642	47	-	8	7	1,617
Wheeler	5	3	-	-	-	*	0	5	1	2	2	8
Yamhill	197	27	2	2	2	193	32	14	13	5	3	423
TOTALS	10,507	1,286	74	166	71	5,322	3,429	1,321	166	635	149	17,426

## **Statewide Licensed Facility Count - Food Service**

County	Food	Food	Food	Food	Food	Mobile					Whse.		Temp	ТО-
	0-15	16-50	51-150	150+	Lim-	Unit Class 1	Unit Class 2	Unit Class 3	Unit Class 4	mis.		ing	Restau- rant	TALS
	seats	seats	seats	seats	ited	Cluss 1	Cluss 2	Clubb 5	Class 4				Tunt	
Baker	11	16	25	3	3	1	-	3	5	-	2	=	56	125
Benton	33	55	82	19	2	-	1	17	1	1	1	2	312	526
Clacka- mas	136	247	272	81	17	2	1	23	32	5	14	10	634	1,474
Clatsop	59	77	78	4	9	4		2	7		1		23	264
Columbia	20	41	33	10	5	=	-	6	4	1	1	=	189	310
Coos	35	75	80	6	7	-	-	8	11	3	5	1	22	253
Crook	12	15	15	5	1	-	-	7	7	1	5	2	9	79
Curry	31	45	27	ı	4	-	-	i	10	1	-	1	88	207
Deschute s	89	194	163	68	6	8	1	73	10	5	7	2	213	839
Douglas	55	106	121	13	18	-	-	50	14	-	4	3	325	709
Gilliam	2	5	-	2	-	-	-	-	-	-	-	-	*	9
Grant**	7	11	10	-	2	-	-	1	1	-	-	=.	*	32
Harney**	2	12	10	-	3	-	-	4	3	-	-	-	*	34
Hood River	16	32	34	9	-	8	-	1	1	4	2	1	64	171
Jackson	130	200	229	49	28	2	5	42	43	1	19	3	84	835
Jefferson	8	21	15	ı	4	-	-	ı	11	-	-	1	*	60
Josephine	56	71	66	20	8	10	1	-	11	2	4	2	336	587
Klamath **	35	66	68	23	8	10	-	11	10	-	7	1	*	239
Lake	3	23	9	-	-	*	*	2	2	*	*	*	23	62
Lane	156	314	365	72	6	-	-	-	127	6	24	*	*	1,070
Lincoln	65	105	81	17	17	1		3	9	1	3	=.	165	467
Linn	36	81	92	23	5	1	-	13	4	-	2	5	*	262
Malheur	15	23	43	5	3	1	-	2	3	-	1	-	100	196
Marion	152	227	253	67	13	10	5	53	42	9	11	6	800	1,648
Morrow	6	9	6	-	26	3	-	1	1	1	1	2	12	68
Mult- nomah	537	1,050	902	232	45	9	8	181	127	18	32	14	1,125	4,280
Polk	19	44	40	9	2	2	1	9	2	1	1	3	120	253
Sherman	1	3	3	-	-	-	-	-	-	-	-	-	*	7
Tilla- mook	26	49	42	5	-	1	-	9	14	-	6	=	225	377
Umatilla	32	55	73	8	4	1	-	20	11	2	6	3	133	348
Union**	19	23	26	3	6	2	1	3	8	-	-	-	*	91
Wallowa	8	29	11	-	2	-	-	3	2	-	-	-	*	55
Wasco	14	33	27	3	2	-	-	-	11	-	2	-	*	92
Washing- ton	168	381	129	375	5	2	-	47	45	11	6	9	439	1,617
Wheeler	*	3	2	*	-	*	*	*	3	-	-	-	*	8
Yamhill	45	67	64	18	3	2	-	21	4	2	2	2	193	423
TOTALS	1,995	3,737	3,389	1,127	259	79	23	594	590	74	166	71	5,322	17,426

## **Statewide Licensed Facility Count - Pool and Tourist Programs**

County	1st Pool	1st Pool	Addit.	Addit.	1st Spa	1st Spa	Addit.	Addit.		В&В		Org.	то-
	Vacu	Cas	Pool	Pool	Vaan	Cas	Spa Vaar	Spa	eler's		Parks	Camp	TALS
	Year Round	Sea- sonal	Year Round	Seasonal	Year Round	Sea- sonal	Year Round	Seasonal	Accom.				
Baker	2	5	1	-	3	-	-	-	24	3	13	-	51
Benton	11	35	3	8	3	1	10	3	15	2	5	2	98
Clacka-	51	205	5	7	51	3	40	11	49	4	10	24	460
mas													
Clatsop	31	6	4	*	5	1	31		99	13	15	2	207
Colum-	2	4	2	1	2	-	-	-	10	3	11	2	37
bia G		1	2						477		20	2	101
Coos	6	1	3	1	7	- *	8	*	47	6	39	3	121
Crook	2	5		1			3		8		9		28
Curry	5	6	- 10	-	7	3	-	- 1.6	38	5	58	2	124
Deschute	32	55	10	37	15	3	66	16	77	4	20	1	336
s Douglas	11	24	2	-	1	1	11	2	58	3	59	4	176
Gilliam	-	2	<del>_</del>	_		-	-	-	-	-	2	-	4
Grant**	2	2		-		-	2	_	16	2	3	1	28
Har-	3	2	-	-	-	-	-	_	19	2	8	2	36
ney**	-								,				
Hood	1	1	5	2	3	-	4	1	17	12	2	3	51
River								_					
Jackson	28	118	1	10	8	-	36	7	101	33	34	9	385
Jefferson	-	8	-	1	-	2	-	-	19	2	14	5	51
Jose-	4	14	1	5	3	4	1	2	33	6	20	1	94
phine Klamath	9	15	1	-	2	2	4	2	51	2	33	6	127
**	,	13	1	_	2	2	4	2	31	2	33	U	127
Lake	3	1	*	*	*	*	1	*	13	2	16	1	37
Lane	181	127	*	*	101	9	*	*	100	13	66	16	613
Lincoln	42	12	5	1	11	5	48	3	127	7	41	3	305
Linn	12	16	1	-	2	*	12	1	20	1	10	7	82
Malheur	5	6	1	-	6	-	-	-	21	1	13	-	53
Marion	38	106	3	8	1	106	3	8	42	5	25	12	357
Morrow	-	6	*	*	*	*	*	*	7	-	5	-	18
Mult-	95	311	8	8	144	7	10	1	152	13	12	8	769
nomah											_		
Polk	4	15	4	-	3	-	1	-	3	1	9	4	44
Sherman	- 10	1	-	-	-	-	-	-	-	-	4	-	5
Tilla-	10	4	1	1	1	-	6	2	60	4	33	6	128
mook Umatilla	10	31	1	3	2	-	8	4	33	2	26	5	125
Union**	6	9	1	1	-	-	5	3	14	1	5	5	50
Wallowa	2	-	-	-	1	-	-	-	21	5	12	2	43
Wasco	2	9		1	1	3	<u> </u>	-	-	1	6	3	26
Washing-	57	225	27	144	107	19	53	10	47	_	8	7	704
ton	57	223			107		55		.,				, 54
Wheeler	-	-	-	-	-	-	-	-	5	-	2	2	9
Yamhill	7	13	2	1	3	-	5	1	14	13	5	3	67
TOTALS	661	1,360	88	233	487	168	358	74	1,321	166	635	149	5,700

## **Food Program-Licensed Facility Inspections**

#### Food Service--Full Service

#### **Bed and Breakfast**

County	Restaurant	Required	Percent	Reinspections	B&B	Required	Percent	Reinspections
	Inspections	Inspections	Inspections	Conducted	Inspections	Inspections	Inspections	Conducted
	Conducted		Completed		Conducted		Completed	
Baker	105	109	96%	16	3	3	100%	0
Benton	391	386	100%	96	2	2	100%	0
Clackamas	1,505	1,506	100%	135	5	5	100%	0
Clatsop	442	436	100%	30	6	13	46%	0
Columbia	207	218	95%	10	3	3	100%	0
Coos	401	387	100%	113	6	6	100%	0
Crook	60	94	64%	13	-	-	-	-
Curry	183	183	100%	7	5	5	100%	0
Deschutes	923	*	*	237	4	4	100%	0
Douglas	658	656	100%	27	3	3	100%	0
Gilliam	22	22	100%	1	-	-	-	-
Grant**	71	67	106%	1	3	2	100%	0
Harney**	58	56	104%	3	3	3	100%	0
Hood River	*	*	*	5	0	12	0%	0
Jackson	898	1,211	74%	188	32	39	82%	0
Jefferson	76	76	100%	0	2	2	100%	0
Josephine	442	432	100%	141	12	12	100%	0
Klamath**	313	410	76%	27	2	2	100%	0
Lake	38	66	58%	0	1	2	50%	0
Lane	1,875	1,866	100%	319	12	13	92%	0
Lincoln	572	565	100%	180	6	7	86%	0
Linn	553	471	100%	124	1	1	100%	0
Malheur	158	171	92%	18	1	1	100%	0
Marion	1,452	1,383	100%	73	9	5	180%	0
Morrow	56	52	100%	2	-	-	-	-
Multnomah	5,040	5,488	92%	648	13	13	100%	0
Polk	213	216	99%	15	1	1	100%	0
Sherman	14	18	78%	4	-	-	-	-
Tillamook	291	241	100%	80	6	4	100%	0
Umatilla	367	356	100%	27	4	2	100%	0
Union**	215	166	100%	5	1	1	100%	0
Wallowa	60	94	64%	1	1	5	20%	0
Wasco	142	156	91%	8	2	1	100%	0
Washington	2,162	2,106	100%	348	-	-	-	-
Wheeler	10	10	100%	1	2	2	100%	0
Yamhill	388	391	99%	9	13	13	100%	0
TOTALS	16,888	16,647	100%	2,428	140	160	88%	0

## **Food Program-Licensed Facility Inspections**

#### **Mobile Food Unit**

#### Commissary

County	Inspections	Required	Percent	Reinsp	Inspections	Required	Percent	Reinsp
	Conducted	Inspections	Inspections	Conducted	Conducted	Inspections	Inspections	Conducted
			Completed				Completed	
Baker	13	16	81%	0	-	-	-	-
Benton	29	28	100%	1	1	2	50%	0
Clackamas	115	116	99%	2	10	10	100%	0
Clatsop	31	24	100%	3	*	*	*	*
Columbia	14	19	74%	0	0	2	0%	0
Coos	40	38	100%	3	6	6	100%	0
Crook	11	28	39%	0	=	-	-	-
Curry	17	15	100%	0	2	2	100%	0
Deschutes	139	*	*	21	7	*	*	*
Douglas	94	127	74%	4	=	-	-	-
Gilliam	=	-	-	=	=	-	-	-
Grant**	7	6	100%	0	-	-	-	-
Harney**	13	14	93%	0	-	-	-	-
Hood River	9	10	90%	0	0	8	0%	
Jackson	*	*	*	*	*	*	*	*
Jefferson	17	17	100%	1	-	-	-	-
Josephine	36	44	82%	6	4	4	100%	0
Klamath**	51	64	80%	2	=	-	-	-
Lake	3	4	75%	0	*	*	*	*
Lane	270	244	100%	25	20	12	100%	0
Lincoln	18	23	78%	2	2	2	100%	0
Linn	49	51	96%	6	-	-	-	-
Malheur	14	10	100%	1	-	-	-	-
Marion	227	210	100%	18	28	18	100%	0
Morrow	9	7	100%	0	0	2	0%	0
Multnomah	558	622	90%	65	31	35	89%	3
Polk	25	25	100%	1	2	2	100%	0
Sherman	0	2	0%	0	-	-	-	-
Tillamook	32	26	100%	9	-	-	-	-
Umatilla	49	62	79%	3	2	4	50%	0
Union**	23	32	72%	0	-	-	-	-
Wallowa	2	8	25%	0	-	-	-	-
Wasco	14	18	78%	0	-	-	-	-
Washington	206	188	100%	9	20	20	100%	4
Wheeler	4	5	80%	0	*	*	*	*
Yamhill	45	53	85%	1	2	2	100%	0
TOTALS	1,848	1,808	100%	172	114	107	100%	3

## **Food Program-Licensed Facility Inspections**

Warehouse

#### Vending

County	Inspections	Required	Percent	Reinsp	Inspections	Required	Percent	Reinsp
	Conducted	Inspections	Inspections	Conducted	Conducted	Inspections	Inspections	Conducted
		-	Completed			-	Completed	
Baker	2	4	50%	0	-	-	-	-
Benton	2	2	100%	0	2	2	100%	0
Clackamas	28	28	100%	0	20	20	100%	0
Clatsop	2	2	100%	0	*	*	*	*
Columbia	3	2	100%	0	=	-	-	-
Coos	9	10	90%	0	2	2	100%	0
Crook	4	10	40%	0	1	4	25%	0
Curry	-	-	-	-	2	2	100%	0
Deschutes	11	*	*	3	4	*	*	1
Douglas	6	8	75%	0	2	6	33%	0
Gilliam	-	-	-	-	-	-	-	-
Grant**	-	-	-	-	-	-	-	-
Harney**	-	-	_	-	-	-	-	-
Hood River	0	1	0%	0	0	2	0%	0
Jackson	36	18	-	0	3	6	-	0
Jefferson	-	-	-	-	0	1	0%	0
Josephine	4	4	100%	0	4	4	100%	0
Klamath**	7	12	58%	0	1	2	50%	0
Lake	*	*	*	*	*	*	*	*
Lane	56	47	100%	0	12	10	100%	0
Lincoln	6	6	100%	0	-	-	-	-
Linn	4	4	100%	0	5	6	83%	0
Malheur	1	2	50%	0	-	-	-	-
Marion	23	21	110%	0	9	12	75%	0
Morrow	1	1	100%	0	2	4	50%	0
Multnomah	54	62	87%	4	28	28	100%	0
Polk	2	2	100%	0	2	2	100%	0
Sherman	-	-	-	-	-	-	-	-
Tillamook	12	13	92%	0	-	-	-	-
Umatilla	11	10	100%	0	3	6	50%	0
Union**	-	-	-	-	-	-	-	-
Wallowa	-	-	-	-	-	-	-	-
Wasco	3	4	75%	0	1	2	50%	0
Washington	11	11	100%	0	18	18	100%	0
Wheeler	-	-	-	-	-	-	-	-
Yamhill	4	4	100%	0	3	4	75%	0
TOTALS	280	263	100%	7	100	117	85%	1

## **Food Program-Licensing Fees**

#### **Full Service Restaurants**

#### **Other Food Service**

	1	1			1			1
County	0-15	16-50	51-150	151+	Limited	В&В	Commissary	Warehouse
	seats	seats	seats	seats	Service			
Baker	\$367.50	\$414.75	\$472.50	\$525.00	\$210.00	\$157.50	\$262.50	\$105.00
Benton	*	*	*	*	*	*	*	*
Clackamas	\$395.00	\$455.00	\$525.00	\$595.00	\$235.00	\$175.00	\$300.00	\$100.00
Clatsop	\$395.00	\$440.00	\$510.00	\$555.00	\$225.00	\$170.00	\$280.00	\$115.00
Columbia	\$374.00	\$425.00	\$491.00	\$546.00	\$231.00	\$165.00	\$241.00	\$118.00
Coos	\$411.00	\$509.00	\$586.00	\$631.00	\$262.00	\$263.00	\$290.00	\$109.00
Crook	\$375.00	\$425.00	\$475.00	\$525.00	\$210.00	\$160.00	\$265.00	\$105.00
Curry	\$645.00	\$760.00	\$875.00	\$875+\$4.5/seat	\$440.00	\$250.00	\$385.00	\$260.00
Deschutes	\$540.00	\$565.00	\$690.00	\$770.00	\$440.00	\$310.00	\$305.00	\$160.00
Douglas	\$385.00	\$413.00	\$450.00	\$500.00	\$220.00	\$220.00	\$250.00	\$100.00
Gilliam	*	*	*	*	*	*	*	*
Grant**	\$367.50	\$414.75	\$472.50	\$525.00	\$210.00	\$157.50	\$262.50	\$105.00
Harney**	\$367.50	\$414.75	\$472.50	\$525.00	\$210.00	\$157.50	\$262.50	\$105.00
Hood River	\$350.00	\$395.00	\$450.00	\$500.00	\$200.00	\$150.00	\$225.00	\$100.00
Jackson	\$450.00	\$500.00	\$550.00	\$600.00	\$275.00	\$180.00	\$275.00	\$200.00
Jefferson	*	*	*	*	*	*	*	*
Josephine	\$441.00	\$498.00	\$567.00	\$600.00	*	\$189.00	\$315.00	\$126.00
Klamath**	\$391.00	\$440.00	\$502.00	\$559.00	\$222.00	\$167.00	\$278.00	\$111.00
Lake	\$367.50	\$414.75	\$472.50	\$525.00	\$210.00	\$157.50	*	*
Lane	\$465.00	\$515.00	\$590.00	\$690.00	\$465.00	\$140.00	\$190.00	\$95.00
Lincoln	*	*	*	*	*	*	*	*
Linn	\$375.00	\$450.00	\$500.00	\$550.00	\$160.00	\$160.00	\$330.00	\$80-\$160
Malheur	\$367.50	\$414.75	\$472.50	\$525.00	\$210.00	\$157.50	\$262.50	\$105.00
Marion	*	*	*	*	*	*	*	*
Morrow	\$405.00	\$455.00	\$520.00	\$575.00	\$230.00	\$175.00	\$290.00	\$115.00
Multnomah	\$350.00	\$465.00	\$555.00	\$650.00	\$220.00	\$170.00	\$335.00	\$190.00
Polk	\$345.00	\$375.00	\$440.00	\$500.00	\$200.00	\$155.00	\$250.00	\$120.00
Sherman	*	*	*	*	*	*	*	*
Tillamook	\$367.50	\$414.75	\$472.50	\$525.00	*	\$345.00	\$180.00	\$125.00
Umatilla	\$405.00	\$455.00	\$520.00	\$575.00	\$230.00	\$175.00	\$290.00	\$115.00
Union**	\$422.63	\$476.96	\$543.38	\$603.75	\$241.50	\$181.13	\$301.88	\$120.75
Wallowa	\$367.50	\$414.75	\$472.50	\$525.00	\$210.00	\$157.50	\$262.50	\$105.00
Wasco	*	*	*	*	*	*	*	*
Washington	\$450.00	\$507.00	\$564.00	\$677.00	\$337.00	\$285.00	\$398.00	\$288.00
Wheeler	*	*	*	*	*	*	* *	*
Yamhill	\$415.00	\$468.00	\$533.00	\$592.00	\$237.00	\$176.00	\$237.00	\$108.00

## **Food Program-Licensing Fees**

#### **Mobile Food Unit**

#### **Temporary Restaurant**

County	Class I	Class II	Class III	Class IV	Benevolent	For	Two + Day
					(Admin. Fee)	Profit	Event
Baker	\$131.50	\$131.50	\$131.50	\$131.50	\$0.00	\$36.75	\$52.50
Benton	*	*	*	*	*	*	*
Clackamas	\$155.00	\$210.00	\$220.00	\$230.00	*	\$99.00	-
Clatsop	\$140.00	\$140.00	\$140.00	\$140.00	\$45.00	\$55.00	\$55.00
Columbia	\$144.00	\$147.00	\$159.00	\$176.00	\$29.00	\$69.00	\$77.00
Coos	\$165.00	\$165.00	\$219.00	\$219.00	\$0.00	\$118.00	\$118.00
Crook	\$135.00	\$135.00	\$135.00	\$135.00	\$5.00	\$40.00	\$55.00
Curry	\$300.00	\$300.00	\$300.00	\$645.00	\$50.00	\$175.00	-
Deschutes	\$170.00	\$195.00	\$250.00	\$280.00	\$15.00	\$120.00	\$120.00
Douglas	\$165.00	\$165.00	\$165.00	\$165.00	*	\$66.00	\$66.00
Gilliam	*	*	*	*	*	*	*
Grant**	\$131.50	\$131.50	\$131.50	\$131.50	\$0.00	\$36.75	\$52.50
Harney**	\$131.50	\$131.50	\$131.50	\$131.50	\$0.00	\$36.75	\$52.50
Hood River	\$125.00	\$125.00	\$125.00	\$125.00	\$10.00	\$65.00	\$65.00
Jackson	\$245.00	\$245.00	\$290.00	\$290.00	\$11.00	\$100.00	\$100.00
Jefferson	*	*	*	*	*	*	*
Josephine	\$158.00	\$158.00	\$158.00	\$158.00	\$0.00	\$60.00	\$60.00
Klamath**	\$140.00	\$140.00	\$140.00	\$140.00	*	\$79.00	\$79.00
Lake	\$131.50	\$131.50	\$131.50	\$131.50	*	\$36.75	\$52.50
Lane	\$190.00	\$190.00	\$190.00	\$190.00	*	\$75.00	\$75.00
Lincoln	\$250.00	\$250.00	\$250.00	\$250.00	*	\$105.00	\$160.00
Linn	\$160.00	\$160.00	\$265.00	\$375.00	\$10.00	\$90-\$130	*
Malheur	\$131.50	\$131.50	\$131.50	\$131.50	\$0.00	\$36.75	\$52.50
Marion	*	*	*	*	*	*	*
Morrow	\$145.00	\$145.00	\$145.00	\$145.00	\$40.00	\$55.00	\$55.00
Multnomah	\$250.00	\$250.00	\$250.00	\$250.00	\$50.00	\$105.00	\$160.00
Polk	\$145.00	\$145.00	\$145.00	\$145.00	\$15.00	\$100.00	\$100.00
Sherman	*	*	*	*	*	*	*
Tillamook	\$131.50	\$131.50	\$131.50	\$131.50	\$0.00	\$95.00	\$95.00
Umatilla	\$145.00	\$145.00	\$145.00	\$145.00	\$40.00	\$55.00	\$55.00
Union**	\$151.23	\$151.23	\$151.23	\$151.23	*	\$42.26	\$60.38
Wallowa	\$131.50	\$131.50	\$131.50	\$131.50	*	\$36.75	\$52.50
Wasco	*	*	*	*	*	*	*
Washington	\$333.00	\$333.00	\$388.00	\$443.00	\$33.00	\$152.00	\$152.00
Wheeler	*	*	*	*	*	*	*
Yamhill	\$173.00	\$173.00	\$200.00	\$220.00	\$30.00	\$118.00	*

## **Food Program-Licensing Fees**

#### Vending

County	1-10	11-20	21-30	31-40	41-50	51-75	76-100	101-250	251-500	501-750	751-1000	1001-1500
	units	units	units	units	units	units						
Baker	\$26.25	-	-	-	-	-	-	-	-	-	-	-
Benton	*	*	*	*	*	*	*	*	*	*	*	*
Clackamas	\$31.00	\$63.00	\$94.00	\$125.00	\$150.00	\$188.00	\$252.00	\$441.00	\$693.00	\$920.00	\$1,159.00	\$1,500.00
Clatsop	\$26.25	\$52.50	\$78.75	\$105.00	\$131.25	\$157.50	\$210.00	\$367.50	\$577.50	\$787.50	-	-
Columbia	\$60.00	\$101.00	-	-	-	-	-	-	-	-	-	-
Coos	*	*	*	*	*	*	*	*	*	*	*	*
Crook	\$25.00	\$50.00	\$75.00	\$100.00	\$125.00	-	-	-	-	-	-	-
Curry	\$128.00	\$225.00	\$260.00	\$327.00	\$456.00	\$620.00	\$1,050.00	-	-	-	-	-
Deschutes	\$100.00	\$130.00	\$160.00	\$200.00	\$230.00	-	-	-	-	-	-	-
Douglas	\$110.00	\$110.00	\$110.00	\$110.00	\$220.00	\$220.00	\$275.00	\$375.00	\$575.00	-	-	-
Gilliam	*	*	*	*	*	*	*	*	*	*	*	*
Grant**	\$26.25	\$52.50	\$78.75	\$105.00	\$131.25	\$157.50	\$210.00	\$367.50	\$577.50	\$787.50	-	-
Harney**	\$26.25	\$52.50	\$78.75	\$105.00	\$131.25	\$157.50	\$210.00	\$367.50	\$577.50	\$787.50	-	-
Hood River	\$25.00	\$50.00	\$75.00	\$100.00	\$125.00	\$150.00	\$200.00	\$350.00	\$550.00	\$750.00	-	-
Jackson	\$200.00	\$200.00	\$200.00	\$200.00	\$305.00	\$305.00	\$375.00	\$375.00	\$375.00	\$375.00	\$375.00	\$375.00
Jefferson	*	*	*	*	*	*	*	*	*	*	*	*
Josephine	\$32.00	\$63.00	-	-	-	-	-	-	-	-	-	-
Klamath**	\$91.00	\$179.00	\$270.00	\$361.00	\$450.00	\$540.00	\$722.00	\$1,266.00	\$1,701.00	\$1,926.00	-	-
Lake	\$26.50	\$52.50	\$78.31	\$105.00	\$131.25	-	-	-	-	-	-	-
Lane	\$65.00	\$75.00	\$110.00	\$120.00	\$145.00	\$175.00	\$230.00	\$400.00	\$610.00	\$830.00	\$1,015.00	\$1,330.00
Lincoln	*	*	*	*	*	*	*	*	*	*	*	*
Linn	\$125.00	\$180.00	\$220.00	\$265.00	\$315.00	\$375.00	\$420.00	-	-	-	-	-
Malheur	\$26.25	-	-	-	-	-	-	-	-	-	-	-
Marion	*	*	*	*	*	*	*	*	*	*	*	*
Morrow	\$30.00	\$60.00	\$85.00	\$115.00	\$140.00	\$170.00	\$230.00	\$400.00	\$635.00	\$865.00	-	-
Multnomah	\$45.00	\$90.00	\$135.00	\$180.00	\$220.00	\$265.00	\$355.00	\$620.00	\$970.00	\$1,325.00	\$1,680.00	\$2,295.00
Polk	\$30.00	\$57.00	\$86.00	\$115.00	\$145.00	\$170.00	-	-	-	-	-	-
Sherman	*	*	*	*	*	*	*	*	*	*	*	*
Tillamook	*	*	*	*	*	*	*	*	*	*	*	*
Umatilla	\$30.00	\$60.00	\$85.00	\$115.00	\$140.00	\$170.00	\$230.00	\$400.00	\$635.00	\$865.00	-	-
Union**	\$52.50	\$78.75	\$105.00	\$131.25	\$157.50	\$210.00	\$367.50	\$577.50	\$787.50	-	-	-
Wallowa	\$26.25	\$52.50	\$78.75	\$105.00	\$131.25	\$157.50	\$210.00	\$367.50	\$577.50	\$787.50	-	-
Wasco	*	*	*	*	*	*	*	*	*	*	*	*
Washington	\$288.00	\$398.00	\$509.00	\$619.00	\$730.00	\$840.00	\$951.00	\$1,062.00	\$1,172.00	\$1,283.00	\$1,393.00	\$1,504.00
Wheeler	*	*	*	*	*	*	*	*	*	*	*	*
Yamhill	\$185.00	*	*	*	*	\$275.00	*	*	*	*	*	*

## **Food Program-Plan Review Fees**

County	Full Service	Limited Service	Remodel	Mobile Unit	Commissary	Warehouse
Baker	\$250	\$75	\$100	\$75	\$125	\$50
Benton	*	*	*	*	*	*
Clackamas	\$250-\$450	\$250	\$250	\$150-\$250	\$150	\$99
Clatsop	\$270	\$85	\$110	\$85	\$135	\$60
Columbia	\$268	\$114	\$137	\$132	\$171	\$84
Coos	\$260	\$150	\$195	\$179	\$200	\$50
Crook	\$275	\$100	\$125	\$100	\$125	\$50
Curry	\$450.00	\$450.00	\$450.00	\$450.00	\$450.00	\$450.00
Deschutes	\$410	*	\$240	\$175-\$240	*	*
Douglas	\$60	\$75	\$100	\$75	\$75	\$75
Gilliam	*	*	*	*	*	*
Grant**	\$250	\$75	\$100	\$75	\$125	\$50
Harney**	\$250	\$75	\$100	\$75	\$125	\$50
Hood River	\$225	\$100	\$100	\$100	\$100	\$50
Jackson	\$250	*	\$95	\$250	\$250	\$250
Jefferson	*	*	*	*	*	*
Josephine	\$300	*	*	\$90	\$150	\$60
Klamath**	\$287	\$120	\$160	\$120	\$145	\$80
Lake	\$250.00	\$75.00	\$100.00	\$75.00	\$125.00	\$50.00
Lane	\$165	\$165	\$165	\$165	\$165	
Lincoln	*	*	*	*	*	*
Linn	\$265	\$130	\$75-\$130	\$265	\$265	\$75
Malheur	\$250	\$75	\$100	\$75	\$125	\$50
Marion	*	*	*	*	*	*
Morrow	\$275	\$80	\$110	\$80	\$135	\$55
Multnomah	\$375	*	\$310	\$290	\$375	*
Polk	\$210	\$75	\$80	\$75	\$125	\$50
Sherman	*	*	*	*	*	*
Tillamook	\$250	\$250	\$100	\$130	\$130	\$130
Umatilla	\$275	\$80	\$110	\$80	\$135	\$55
Union**	\$287.50	\$86.25	\$115.00	\$86.25	\$143.75	\$57.50
Wallowa	\$250	\$75	\$100	\$75	\$125	\$50
Wasco	*	*	*	*	*	*
Washington	\$449-\$576	\$298	\$270-\$298	\$298-\$383	\$449	\$298
Wheeler	*	*	* ¢120	* ¢120	* *	*
Yamhill	\$300	*	\$120	\$120	\$300	*

## **Food Program-General Information**

**Enforcement** 

Foodborne Illness (FBI)

County	Failure to	Summary	Voluntary	Total	FBI	FBI	FBI	Number
	Comply	Closure	Closures	Food	Complaints	Outbreaks	Outbreaks	of
	Notices	Notices		Complaints	_	Investigated	Confirmed	Cases
Baker	1	0	1	2	0	0	0	0
Benton	3	1	0	19	20	0	0	0
Clackamas	6	1	12	37	17	17	2	30
Clatsop	0	0	0	50	24	0	0	0
Columbia	0	0	0	10	5	1	0	0
Coos	*	*	*	17	9	*	0	*
Crook	*	*	*	7	4	1	*	*
Curry	0	0	0	0	6	0	0	0
Deschutes	20	2	1	275	220	3	1	15
Douglas	2	0	17	16	11	3	1	1
Gilliam	0	0	0	0	0	0	0	0
Grant	*	*	*	*	*	*	*	*
Harney	*	*	*	*	*	*	*	*
Hood River	0	0	0	*	4	0	0	*
Jackson	9	0	1	180	15	1	1	26
Jefferson	0	0	0	0	0	0	0	0
Josephine	4		4	25	9	9	1	37
Klamath	*	*	*	*	*	*	*	*
Lake	0	0	0	3	1	1	1	6
Lane	0	0	0	177	126	0	0	0
Lincoln	0	0	0	59	*	*	2	*
Linn	*	*	*	*	*	*	*	*
Malheur	6	0	2	9	1	1	1	1
Marion	19	0	3	182	81	22	4	43
Morrow	0	0	2	1	1	0	0	0
Multnomah	25	0	6	359	238	238	9	21
Polk	1	0	2	5	9	0	0	0
Sherman	0	0	0	0	0	0	0	0
Tillamook	1	0	1	5	6	1	1	7
Umatilla	1	2	3	15	20	2	2	2
Union	*	*	*	*	*	*	*	*
Wallowa	*	*	*	*	*	*	*	*
Wasco	0	0	0	1	13	0	0	0
Washington	18	1	0	196	87	18	0	0
Wheeler	1	0	0	0	0	0	0	0
Yamhill	0	0	1	24	8	3	2	35
TOTALS	94	5	54	1,432	807	300	26	189

## **Food Program-Food Handler Information**

#### **Food Handler Training Format**

#### Food Manager

County	# Cards	# Cards	Man-	Video	DHS	Other	Internet	Computer	EHS	Training	# Managers
	Issued Onsite	Issued Online	ual		Slides	Slides	Testing	Testing	Present	Offered	Trained
Baker	*	*	*	*	*	*	*	*	*	*	*
Benton	318	0	Y	Y	N	N	N	N	N	N	0
Clackamas	979	0	Y	Y	N	N	N	N	Y	N	0
Clatsop	242	0	Y	Y	N	N	N	N	Y	N	0
Columbia	366	0	Y	N	N	N	N	N	N	N	0
Coos	630	0	Y	Y	Y	N	N	N	Y	Y	27
Crook	175	0	Y	N	N	N	N	N	N	N	0
Curry	381	0	Y	Y	Y	Y	N	N	Y	N	0
Deschutes	1,334	0	Y	N	Y	N	N	Y	Y	N	0
Douglas	984	0	Y	Y	N	N	N	N	Y	N	0
Gilliam	*	*	Y	Y	Y	Y	Y	N	Y	N	0
Grant	*	*	*	*	*	*	*	*	*	*	*
Harney	*	*	*	*	*	*	*	*	*	*	*
Hood River	286	0	N	N	N	Y	N	N	Y	N	0
Jackson	*	*	*	*	*	*	*	*	*	*	*
Jefferson	302	0	Y	N	Y	N	N	N	Y	N	0
Josephine	761	0	Y	N	N	N	N	N	N	N	0
Klamath	*	*	*	*	*	*	*	*	*	*	*
Lake	34	0	Y	Y	Y	N	N	N	Y	N	0
Lane	1,929	6,110	Y	N	N	N	Y	N	N	N	0
Lincoln	740	0	Y	N	Y	Y	N	N	Y	N	0
Linn	402	0	Y	N	Y	N	N	N	Y	N	0
Malheur	415	0	Y	Y	N	N	N	N	N	N	0
Marion	0	17,655	Y	N	N	N	Y	Y	Y	Y	66
Morrow	28	0	Y	N	N	N	N	N	N	N	0
Multnomah	5,972	11,788	Y	Y	N	N	Y	Y	Y	Y	52
Polk	96	0	Y	N	Y	N	N	N	Y	N	0
Sherman	*	*	Y	Y	Y	Y	Y	N	Y	N	0
Tillamook	116	0	N	Y	Y	N	N	N	Y	N	0
Umatilla	560	0	Y	N	N	N	N	N	N	N	0
Union	*	*	*	*	*	*	*	*	*	*	*
Wallowa	*	*	*	*	*	*	*	*	*	*	*
Wasco	273	0	Y	Y	Y	Y	Y	N	Y	N	0
Washington	3,720	0	Y	Y	N	Y	N	N	N	N	0
Wheeler	2	0	Y	N	Y	N	N	N	Y	N	0
Yamhill	168	0	Y	N	N	Y	N	N	Y	Y	17
TOTALS	20,895		-	•	•	•	•				162

#### **Food Program-Food Handler Information**

	English				Spanish				Chinese			
County	# Tests	# Tests	Avg	Test	# Tests	# Tests	Avg	Test	# Tests	# Tests	Avg	Test
	Taken	Passed	Score	Version	Taken	Passed	Score	Version	Taken	Passed	Score	Version
Baker	*	*	*	*	*	*	*	*	*	*	*	*
Benton	*	*	*	*	*	*	*	*	*	*	*	*
Clackamas	631	548	23	1,2,3,4	332	170	23	2	3	2	23	2
Clatsop	242	242	*	*	-	-	-	=	8	*	*	*
Columbia	356	151	28	1,2,3,4	16	16	28	2	1	1	32	2
Coos	615	615	*	*	10	10	*	*	5	5	*	*
Crook	176	174	30	1	1	*	*	*	*	*	*	*
Curry	361	361	*	1	15	15	*	2	5	5	*	2
Deschutes	1,250	*	*	*	130	*	*	*	14	*	*	*
Douglas	1,009	956	28	1,2	35	28	30	1,2	-	-	-	-
Gilliam	*	*	*	*	*	*	*	*	*	*	*	*
Grant	*	*	*	*	*	*	*	*	*	*	*	*
Harney	*	*	*	*	*	*	*	*	*	*	*	*
Hood River	*	*	27	3	*	*	29	3	-	-	-	-
Jackson	*	*	*	*	*	*	*	*	*	*	*	*
Jefferson	*	*	*	*	*	*	*	*	*	*	*	*
Josephine	828	740	24	1,2,3,4	21	21	*	*	*	*	*	*
Klamath	*	*	*	*	*	*	*	*	*	*	*	*
Lake	34	34	30	1	*	*	8	*	*	*	*	*
Lane	1,747	1,702	30	1,2,3,4	259	218	*	1	10	9	28	1
Lincoln	661	661	*	*	79	79	*	*	*	*	*	*
Linn	374	363	*	*	19	17	*	*	*	*	*	*
Malheur	390	386	30	1,2,3,4	29	29	28	A,B	-	-	-	-
Marion	17,036	*	*	1,2	575	*	*	1,2	21	*	*	1
Morrow	24	20	26	1,4	4	4	30	2	*	*	*	*
Multnomah	7,375	*	*	2	1,484	*	*	2	116	*	*	2
Polk	92	92	29	1,2,3,4	4	4	28	1	*	*	*	*
Sherman	*	*	*	*	*	*	*	*	*	*	*	*
Tillamook	106	106	30	1,3	10	10	29	1,3	*	*	*	*
Umatilla	490	341	*	1,3,4	58	44	80	2	12	12	81	2
Union	*	*	*	*	*	*	*	*	*	*	*	*
Wallowa	*	*	*	*	*	*	*	*	*	*	*	*
Wasco	221	219	30	*	37	37	29	*	-	-	-	-
Washington	2,394	*	*	1,2,3,4	1,297	*	*	1,2,3,4	7	7	82	1
Wheeler	*	*	*	*	*	*	*	*	*	*	*	*
Yamhill	137	137	*	*	43	41	*	*	-	-	-	-
TOTALS	36,549	7,848			4,458	743			202	41		

#### **Food Program-Food Handler Information**

	Vietnamese				Russian				Korean			
County	# Tests	# Tests	Avg	Test	# Tests	# Tests	Avg	Test	# Tests	# Tests	Avg	Test
	Taken	Passed	Score	Version	Taken	Passed	Score	Version	Taken	Passed	Score	Version
Baker	*	*	*	*	*	*	*	*	*	*	*	*
Benton	*	*	*	*	*	*	*	*	*	*	*	*
Clackamas	1	1	24	1	2	2	25	1	10	9	24	1
Clatsop	*	*	*	*	*	*	*	*	*	*	*	*
Columbia	-	-	-	-	-	-	-	-	-	-	-	-
Coos	*	*	*	*	*	*	*	*	*	*	*	*
Crook	*	*	*	*	*	*	*	*	*	*	*	*
Curry	*	*	*	*	*	*	*	*	*	*	*	*
Deschutes	-	-	-	-	-	-	-	-	*	*	*	*
Douglas	-	-	-	-	-	-	-	-	-	-	-	-
Gilliam	-	-	-	-	-	-	-	-	-	-	-	-
Grant	*	*	*	*	*	*	*	*	*	*	*	*
Harney	*	*	*	*	*	*	*	*	*	*	*	*
Hood River	-	-	-	-	-	-	-	-	-	-	-	-
Jackson	*	*	*	*	*	*	*	*	*	*	*	*
Jefferson	*	*	*	*	*	*	*	*	*	*	*	*
Josephine	*	*	*	*	*	*	*	*	*	*	*	*
Klamath	*	*	*	*	*	*	*	*	*	*	*	*
Lake	*	*	*	*	*	*	*	*	*	*	*	*
Lane	-	-	-	-	-	-	-	-	-	-	-	-
Lincoln	-	-	-	-	-	-	-	-	-	-	-	-
Linn	*	*	*	*	*	*	*	*	*	*	*	*
Malheur	-	-	-	-	-	-	-	-	-	-	-	-
Marion	12			1	5			1	6			1
Morrow	-	-	-	-	-	-	-	-	-	-	-	-
Multnomah	128			2	94			2	56			2
Polk	*	*	*	*	*	*	*	*	*	*	*	*
Sherman	-	-	-	-	-	-	-	-	-	-	-	-
Tillamook	*	*	*	*	*	*	*	*	*	*	*	*
Umatilla	-	-	-	-	-	-	-	-	-	-	-	-
Union	*	*	*	*	*	*	*	*	*	*	*	*
Wallowa	*	*	*	*	*	*	*	*	*	*	*	*
Wasco	-	-	-	-	-	-	-	-	-	-	-	-
Washington	8	8	26	1	-	-	-	-	27	25	31	1
Wheeler	*	*	*	*	*	*	*	*	*	*	*	*
Yamhill	-	-	-	-	-	-	-	-	-	-	-	-
TOTALS	149	*			101	*			99	*		

## **Tourist Program-Licensed Facility Inspections**

Pool/Spa

#### **Organizational Camp**

County	Inspections	Required	Percent	Reinsp	Closures	Inspections	Required	Percent
	Conducted	Inspections	Inspections	Conducted		Conducted	Inspections	Inspections
			Completed					Completed
Baker	18	17	100%	0	0	-	-	-
Benton	104	101	100%	24	7	2	2	100%
Clackamas	518	520	100%	81	99	24	24	100%
Clatsop	158	151	105%	0	6	2	2	100%
Columbia	17	17	100%	2	5	4	4	100%
Coos	47	50	94%	5	3	5	5	100%
Crook	13	15	87%	4	0	*	*	*
Curry	16	16	100%	0	0	2	2	100%
Deschutes	352	*	*	22	*	0	1	0%
Douglas	84	78	100%	1	0	3	6	50%
Gilliam	2	2	100%	0	*	-	-	-
Grant**	4	6	67%	1	*	1	1	100%
Harney**	9	18	50%	2	*	2	2	100%
Hood River	12	31	39%	*	*	1	6	17%
Jackson	193	283	68%	4	*	8	8	100%
Jefferson	11	11	100%	0	0	4	4	100%
Josephine	50	49	100%	8	*	1	1	100%
Klamath**	44	72	61%	16	*	6	12	50%
Lake	5	8	63%	*	*	0	1	0%
Lane	452	430	100%	38	*	18	16	100%
Lincoln	238	240	99%	57	57	4	4	100%
Linn	49	43	100%	5	*	6	8	75%
Malheur	30	31	97%	1	0	-	-	-
Marion	357	317	100%	36	32	16	17	94%
Morrow	9	9	100%	0	1	-	-	-
Multnomah	805	837	96%	237	98	7	8	88%
Polk	39	39	100%	2	2	4	6	67%
Sherman	1	1	100%	0	*	-	-	-
Tillamook	52	44	100%	14	1	7	6	100%
Umatilla	86	80	100%	1	4	5	9	56%
Union**	35	40	88%	0	*	1	5	20%
Wallowa	3	5	60%	1	*	1	2	50%
Wasco	14	14	100%	1	*	3	3	100%
Washington	910	886	100%	166	16	7	7	100%
Wheeler	-	-	-	-	-	-	-	-
Yamhill	31	31	100%	4	1	3	5	60%
TOTALS	4,646	4,374	100%	709	325	145	175	83%

## **Tourist Program-Licensed Facility Inspections**

**Traveler's Accommodation** 

**RV** Park

County	Inspections	Required	Percent	Inspections	Required	Percent
	Conducted	Inspections	Inspections	Conducted	Inspections	Inspections
			Completed			Completed
Baker	16	12	100%	21	21	100%
Benton	15	15	100%	8	8	100%
Clackamas	47	49	96%	20	20	100%
Clatsop	51	50	100%	17	29	59%
Columbia	9	10	90%	20	22	91%
Coos	47	47	100%	77	77	100%
Crook	3	4	75%	8	15	53%
Curry	38	38	100%	113	114	99%
Deschutes	82	*	*	20	*	*
Douglas	31	29	100%	104	115	90%
Gilliam	*	*	*	2	4	50%
Grant**	8	8	100%	3	6	50%
Harney**	12	9	100%	16	16	100%
Hood River	4	8	50%	1	4	25%
Jackson	84	50	100%	37	64	58%
Jefferson	10	10	100%	19	19	100%
Josephine	23	20	100%	42	37	100%
Klamath**	20	26	77%	52	65	80%
Lake	8	12	67%	13	26	50%
Lane	30	50	60%	118	117	100%
Lincoln	54	64	84%	81	78	100%
Linn	29	10	100%	18	20	90%
Malheur	4	10	40%	27	23	100%
Marion	82	84	98%	47	42	100%
Morrow	7	4	100%	6	10	60%
Multnomah	144	152	95%	23	24	96%
Polk	3	3	100%	18	18	100%
Sherman	*	*	*	2	8	25%
Tillamook	64	60	100%	67	61	100%
Umatilla	19	17	100%	36	51	71%
Union**	27	7	100%	14	10	100%
Wallowa	10	10	100%	12	18	67%
Wasco	*	*	*	10	12	83%
Washington	47	47	100%	16	16	100%
Wheeler	1	1	100%	3	3	100%
Yamhill	26	26	100%	7	7	100%
TOTALS	870	759	100%	935	1003	93%

## **Tourist Program-Licensing Fees**

#### Traveler's Accommodation

County	0-10	11-25	26-50	51-75	76-100	101+	Org
	units	units	units	units	units	units	Camps
Baker	\$80.00	\$80.00	\$80.00	\$80.00	\$80.00	\$80.00	\$80.00
Benton	*	*	*	*	*	*	*
Clackamas	\$200	\$220	\$250	\$250	\$250	\$250	\$80-\$250
Clatsop	\$70	\$70	\$70	\$70	\$70	\$70	\$70
Columbia	\$110	\$110	\$110	\$130	\$130	\$150	\$80-\$137
Coos	\$154	\$179	\$206	\$241	\$267	\$274+\$1.25	*
Crook	\$75	\$75	\$75	\$75	\$75	\$75	\$75
Curry	\$325.00	\$385.00	\$455.00	\$515.00	\$645.00	\$645-\$1.80/unit	\$300.00
Deschutes	\$110+3/unit	\$110+3/unit	\$110+3/unit	\$110+2/unit	\$110+2/unit	\$110+1/unit	\$110
Douglas	\$110	\$110	\$110	\$110	\$110	\$110	\$110
Gilliam	*	*	*	*	*	*	*
Grant**	\$60	\$60	\$60	\$60	\$60	\$60	\$60
Harney**	\$60	\$60	\$60	\$60	\$60	\$60	\$60
Hood River	\$75	\$75	\$75	\$75	\$75	\$75	\$75
Jackson	\$85	\$85	\$105	\$165	\$165	\$235	\$235+\$1.80
Jefferson	*	*	*	*	*	*	*
Josephine	*	*	*	*	*	*	*
Klamath**	\$140	\$140	\$171	\$242	\$311	\$311	\$255
Lake	\$60.00	\$60.00	\$60.00	\$60.00	\$60.00	\$60.00	\$60.00
Lane	\$180	\$180	\$250	\$310	\$370	\$370+2.75/unit	\$205
Lincoln	*	*	*	*	*	*	*
Linn	\$235	*	\$290	\$340	\$395	\$395	\$395
Malheur	\$80.00	\$80.00	\$80.00	\$80.00	\$80.00	\$80.00	\$80.00
Marion	*	*	*	*	*	*	*
Morrow	\$65	\$65	\$65	\$65	\$65	\$65	\$65
Multnomah	\$220	\$220	\$255	\$315	\$330	\$330+1/unit	\$165
Polk	\$60+\$2/unit	\$60+\$2/unit	\$60+\$2/unit	\$160+\$1.5/unit	\$160+\$1.5/unit	\$235+\$1/unit	\$125
Sherman	*	*	*	*	*	*	*
Tillamook	\$215	\$215	\$300	\$350	\$350	\$465+\$4.5/unit	\$175
Umatilla	\$65	\$65	\$65	\$65	\$65	\$65	\$65
Union**	\$69	\$69	\$69	\$69	\$69	\$69	\$69
Wallowa	\$60	\$60	\$60	\$60	\$60	\$60	\$60
Wasco	*	*	*	*	*	*	*
Washington	\$108	\$108	\$108	\$161	\$215	\$269	\$215-\$430
Wheeler	*	*	*	*	*	*	*
Yamhill	\$95+\$2.5/unit	\$95+\$2.5/unit	\$95+\$2.5/unit	\$95+\$2/unit	\$95+\$2/unit	\$95+\$1.5/unit	\$155
4		1	l	<u> </u>		l	I .

## **Tourist Program-Licensing Fees**

Pool/ RV Park Spa

County	First	Addit'l	First	Addit'l	0-10	11-25	26-50	51-75	76-100	101+
			Seas.	Seas.						
	Pool/ Spa	Pool/ Spa	Pool/Spa	Pool/Spa	spaces	spaces	spaces	spaces	spaces	spaces
Baker	\$120	<b>\$80</b>	_	_	\$80+\$2/sp	\$80+\$2/sp	\$80±\$2/sn	\$80+\$1.5/sp	\$80±\$1 5/sr	\$80+\$1/sp
Benton	*	*	*	*	*	*	*	*	*	*
Clacka-	\$300	\$250	\$250	\$200	\$200-\$220	\$250	\$250	\$250	\$250	\$250
mas	7000	7-2-3	7-2-0	7-00	, , , , , , , , , , , , , , , , , , , ,	7-20	7 - 2 3	1	1-00	7-00
Clatsop	\$110	\$70	\$110	\$70	\$70	\$70	\$70	\$70	\$70	\$70
Columbia	\$225	\$145	\$209	\$209	\$98+\$2/sp	\$98+\$2/sp	\$98+\$2/sp	\$200+\$1.5/	\$200+\$1.5/	\$228+\$1/sp
G	Φ210	<b>#170</b>	<b>#210</b>	<b>0.150</b>	Φ100	Ф212	Ф227	sp	sp #207	Φ211 Φ1 25
Coos	\$318	\$179	\$318 *	\$179 *	\$198	\$212	\$237	\$263	\$285	\$311+\$1.25
Crook	\$225	\$140			\$75+\$2.5	\$75+\$2.5	\$75+\$2.5	\$75+\$1.5	\$75+\$1.5	\$75+\$1
Curry	\$515	\$315	\$515	\$315	\$325.00	\$385.00	\$455.00	\$515.00	\$465.00	\$465+\$5/sp
Deschutes	\$480	\$250	\$480	\$250	\$110+3/sp	\$110+3/sp	\$110+3/sp	\$110+2/sp	\$110+2/sp	\$110+1/sp
Douglas	\$200	\$110	\$200	\$110	\$110+\$2/sp	\$110+\$2/sp	\$160+\$2/sp	\$210+\$1.5/		\$260+\$1/sp
Gilliam	*	*	*	*	*	*	*	sp *	sp *	*
Grant**	\$100	\$60	\$100	\$60	\$60	\$60	\$60	\$60	\$60	\$60
Harney**	\$100	\$60	\$100	\$60	\$60	\$60	\$60	\$60	\$60	\$60
Hood	\$150	\$100	\$150	\$100	\$75+\$2/sp	\$75+\$2/sp	·	\$75+\$1.5/sp		· ·
River										1
Jackson	\$320	\$225	\$320	\$225	\$130	\$130	\$150	\$210	\$265	\$265+\$1.80/ sp
Jefferson	*	*	*	*	*	*	*	*	*	*
Josephine	\$100	\$60	\$100	\$60	\$60+\$2/sp	\$60+\$2/sp	\$60+\$2/sp	\$60+\$2/sp	\$60+\$2/sp	\$60+\$2/sp
Klamath*	\$213	\$125	\$213	\$125	\$140	\$140	\$171	\$242	\$311	\$311
Lake	\$60.00	\$60.00	\$60.00	\$60.00	\$60+\$2/sp	\$60+\$2/sp	\$60+\$2/sp	\$60+\$1.5/sp	\$60+\$1.5/sp	\$60+\$1/sp
Lane	\$240	\$240	\$240	\$240	\$180+\$.40/	\$180+\$.40/		\$310+\$.30/		\$260+\$3/sp
					sp	sp	sp	sp	sp	
Lincoln	*	*	*	*	*	*	*	*	*	*
Linn	\$210	\$175	\$210	\$175	\$235	*	\$290	\$340	\$395	\$395
Malheur	\$120	\$80	-	-	\$80+\$2/sp	\$80+\$2/sp	-	\$80+\$1.5/sp	-	-
Marion	*	*	*	*	*	*	*	*	*	*
Morrow	\$110	\$65	\$110	\$65	\$65	\$65	\$65	\$65	\$65	\$65
Mult-	\$315	\$160	\$315	\$160	\$220	\$220	\$255	\$315	\$330	\$330+1/sp
nomah Polk	\$200	\$150	\$200	\$150	\$60+\$2/sp	\$60+\$2/sp	\$60+\$2/sp	\$160+\$1.5/		\$235+\$1/sp
Charren	*	*	*	*	*	*	*	sp *	sp *	*
Sherman	\$355	\$135	\$355	\$135	\$215	\$215	\$300	\$350	\$350	\$435+\$4.50/
Tillamook	\$333	\$133		\$133	\$213	\$213	\$300	\$330	\$330	\$433+\$4.30/ sp
Umatilla	\$110	\$65	\$110	\$65	\$65	\$65	\$65	\$65	\$65	\$65
Union**	\$172	\$126	\$172	\$126	\$69	\$69	\$69	\$69	\$69	\$69
Wallowa	\$100	\$60	\$100	\$60	\$60+\$2/sp	\$60+\$2/sp	\$60+\$2/sp		\$60+\$1.5/sp	-
Wasco	*	*	*	*	*	*	*	*	*	*
Washing-	\$333	\$247	\$167	\$124	\$108-\$215	\$108-\$215	\$108-\$215	\$108-\$215	\$108-\$215	\$108-\$215
ton Wheeler	*	*	*	*	*	*	*	*	*	*
Yamhill	\$305	\$153	\$305	\$153	Ф93+2.5/sp	\$95+2.5/sp	ф90+2.5/sp	\$95+2/sp	\$95+2/sp	\$95+1.5/sp

#### **Miscellaneous Plan Review Fees**

County	B&B	Pool/Spa Plan	Pool/Spa	Plan Review
		Review &	Remodel	New Org
		Construction		Camps
Baker	\$75	***	***	*
Benton	*	*	*	*
Clackamas	\$250	\$550	\$100	\$295
Clatsop	\$85	***	***	*
Columbia	\$165	***	***	\$143
Coos	\$165	***	***	*
Crook	\$75	***	***	*
Curry	\$450	***	***	\$450
Deschutes	*	\$355	*	*
Douglas	\$75	***	***	*
Gilliam	*	*	*	*
Grant	\$85	***	***	*
Harney	\$85	***	***	*
Hood River	\$50	***	***	*
Jackson	\$250	\$500	*	\$110
Jefferson	*	*	*	*
Josephine	\$90	***	***	\$75
Klamath**	\$120	***	***	-
Lake	\$75.00	***	***	\$50
Lane	\$110	***	***	\$165
Lincoln	*	*	*	*
Linn	\$245	*	*	*
Malheur	\$75	***	***	*
Marion	*	*	*	*
Morrow	\$80	***	***	*
Multnomah	*	\$935-\$1175	\$190	*
Polk	\$75	***	***	*
Sherman	*	*	*	*
Tillamook	\$250	\$250	\$100	\$250
Umatilla	\$80	***	***	*
Union**	\$86.25	***	***	*
Wallowa	\$75	***	***	*
Wasco	*	*	*	*
Washington	*	\$1,095	\$776-\$900	*
Wheeler	*	*	*	*
Yamhill	\$176	***	***	-

## **Staffing-Environmental Health Staff FTE Counts**

Field FTE

**Clerical Support FTE** 

**EH Supervisor FTE** 

	rieia r			01011000	Support F 11	-		Dervisor F I E		
County	Food	Pools/Spas	Tourist Facilities	Food	Pools/Spas	Tourist Facilities	Food	Pools/Spas	Tourist Facilities	Totals
Baker	*	*	*	*	*	*	*	*	*	*
Benton	1.17	0.11	0.02	0.28	0.03	0.01	0.25	0.02	0.01	1.90
Clackamas	3.00	0.75	0.25	0.75	0.25	0.25	0.30	0.15	0.05	5.75
Clatsop	0.91	0.33	0.13	0.18	0.05	0.05	0.06			1.71
Columbia	0.70	0.05	0.05	0.40	0.05	0.05	0.02	0.01	0.01	1.34
Coos	*	*	*	*	*	*	*	*	*	*
Crook	0.25	0.04	0.10	0.25	0.02	0.05	0.20	0.03	0.05	0.99
Curry	0.60	0.10	0.30	0.15	0.05	0.05	0.15	0.100	0.100	1.60
Deschutes	2.95	0.50	0.15	0.75	0.20	0.05	0.50	0.20	0.10	5.40
Douglas	1.75	0.25	1.00	0.60	0.05	0.05	0.45	0.05	0.05	4.25
Gilliam	*	*	*	*	*	*	*	*	*	*
Grant	*	*	*	*	*	*	*	*	*	*
Harney	*	*	*	*	*	*	*	*	*	*
Hood River	1.00	-	-	1.00	-	-	1.00	-	-	3.00
Jackson	3.20	0.32	0.20	0.55	0.06	0.04	0.43	0.04	0.03	4.87
Jefferson	*	*	*	*	*	*	*	*	*	*
Josephine	1.50	-	-	0.50	-	-	1.00	-	-	3.00
Klamath	*	*	*	*	*	*	*	*	*	*
Lake	0.20	0.10	0.20	0.05	0.00	0.00	0.02	0.00	0.00	0.57
Lane	3.80	0.70	0.50	1.07	0.21	0.15	0.61	0.12	0.08	7.24
Lincoln	2.00	0.00	0.00	1.000	0.000	0.000	1.00	0.00	0.00	4.00
Linn	*	*	*	*	*	*	*	*	*	*
Malheur	*	*	*	*	*	*	*	*	*	*
Marion	2.80	0.50	0.25	0.25	0.15	0.10	0.25	0.10	0.10	4.50
Morrow	0.16	0.02	0.03	0.20	0.02	0.03	0.02	0.01	0.01	0.50
Multnomah	13.94	1.64	0.82	3.00	0.40	0.10	0.75	0.20	0.05	20.90
Polk	0.60	0.10	0.05	0.15	0.05	0.05	0.30	0.10	0.10	1.50
Sherman	*	*	*	*	*	*	*	*	*	*
Tillamook	0.60	0.20	0.20	0.30	0.05	0.05	0.30	0.10	0.05	1.85
Umatilla	0.82	0.12	0.08	0.60	0.10	0.05	0.10	0.08	0.05	2.00
Union	*	*	*	*	*	*	*	*	*	*
Wallowa	*	*	*	*	*	*	*	*	*	*
Wasco	2.50	-	-	0.46	-	-	1.00	-	-	3.96
Washington	5.81	1.17	0.29	1.58	0.30	0.08	0.80	0.15	0.04	10.22
Wheeler	*	*	*	*	*	*	*	*	*	*
Yamhill	1.10	0.12	0.08	0.28	0.04	0.03	0.20	0.03	0.02	1.90
TOTALS	50.19	7.01	4.68	14.07	2.05	1.23	9.46	1.47	0.89	91.05

## **Staffing-Environmental Health Salary Schedules-Monthly**

County	EHS I	EHS II	EHS III	EHS
				Supervisor
Baker	-	\$2808-\$3715	-	\$3260-\$4314
Benton	\$2972-\$3793	\$3501-\$4468	\$3670-\$4684	\$4531-\$5785
Clackamas	\$2941-\$3706	\$3376-\$4278	-	\$4442-\$5998
Clatsop	*	*	\$3954-\$4807	*
Columbia	-	-	-	\$2848-\$3750
Coos	*	*	*	*
Crook	-	\$3436-\$4986	\$4048-\$6547	*
Curry	\$2502-\$3193	-	-	\$3041-\$3880
Deschutes	\$2816-\$3854	\$3205-\$4387	\$3870-\$5200	*
Douglas	*	\$2984-\$3941	-	-
Gilliam	*	*	*	*
Grant	*	*	*	*
Harney	*	*	*	*
Hood River	\$2300-\$3156	\$2758-\$3750	-	\$3398-\$4776
Jackson	\$2725-\$3581	\$3260-\$4295	*	\$5848-\$6770**
Jefferson	*	*	*	*
Josephine	\$2759-\$3805	\$2913-\$4018	-	\$4028-\$5378
Klamath	*	*	*	*
Lake	****	****	****	****
Lane	\$2834-\$3924	\$3207-\$4443	\$4186-\$5803	\$4290-\$5949
Lincoln	\$2558-\$3411	\$2985-\$3952	-	\$3760-\$5011
Linn	*	*	*	*
Malheur	-	\$2808-\$3715	-	\$3260-\$4314
Marion	*	*	*	*
Morrow	\$3254	-	-	\$3504
Multnomah	\$3092-\$3805	\$3805-\$5589	-	\$4800-\$6720
Polk	*	*	*	*
Sherman				
Tillamook	\$2849-\$3636	\$3141-\$4009	-	\$3936-\$5024
Umatilla	\$3254	-	-	\$3504
Union	*	*	*	*
Wallowa	****	****	****	****
Wasco				
Washington	\$3488-\$4238	\$4044-\$4915	\$4146-\$5038	\$5575-\$6777
Wheeler	*	*	*	*
Yamhill	\$2805-\$3688	\$3085-\$4016	\$3378-\$4357	*

