Food, Pool and Lodging Health & Safety Section

> 5 N N



Oregon Licensed Facility Statistics Report

Department of Human Services Public Health Division Office of Environmental Public Health 800 NE Oregon St, Suite 640 Portland, OR 97232

#34-239

Food, Pool and Lodging Health & Safety Section

LICENSED FACILITY STATISTICS REPORT 2009

TABLE OF CONTENTS

Introduction	1
Oregon's Licensed Facilities	3
Statistics By County	
Baker County	4
Benton County	5
Clackamas County	6
Clatsop County	7
Columbia County	8
Coos County	9
Crook County	10
Curry County	11
Deschutes County	12
Douglas County	13
Gilliam County	14
Grant County	15
Harney County	16
Hood River County	17
Jackson County	18
Jefferson County	19
Josephine County	20
Klamath County	21
Lake County	22
Lane County	23
Lincoln County	24
Linn County	25
Malheur County	26
Marion County	27
Morrow County	28
Multnomah County	29

Food, Pool and Lodging Health & Safety Section

LICENSED FACILITY STATISTICS REPORT 2009

TABLE OF CONTENTS

Polk County	30
Sherman County	31
Tillamook County	32
Umatilla County	33
Union County	34
Wallowa County	35
Wasco County	36
Washington County	37
Wheeler County	38
Yamhill County	39
Annex A	
Triennial Review Results 2009	40
Annex B	
Customer Satisfaction Survey 2009	43
Annex C	
Raw Data	48

INTRODUCTION

The 2009 Oregon Licensed Facilities Report provides statewide licensing and inspection information for all food service establishments, public pools, public spas and tourist accommodations. Each local public health authority provides their data annually to the Department of Human Services' (DHS) Food, Pool & Lodging Health and Safety Section for this report. Data not submitted is reflected with an asterisk (*). Data that does not apply or is zero, is reflected with a dash (-). Public pool plan reviews conducted by DHS staff are noted by a triple-asterisk (***).

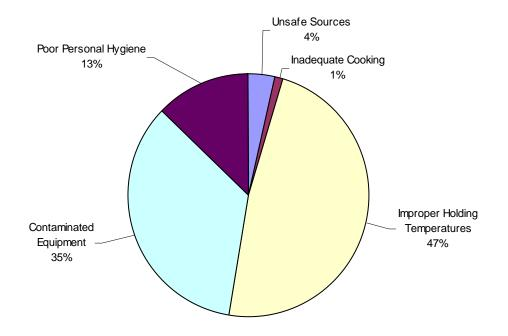
Data regarding standardized county staff and CPO-equivalent certifications is from the DHS database only. Some counties may have taken their pool operator courses from a private contractor.

The raw data in the previous format are included in the annex of this report. It is also available online at: <u>www.healthoregon.org/foodsafety</u>. All graphs included in this report are informational and not designed to draw specific conclusions about the data represented.

If you need this document in an alternate format, call 971-673-0451.

INTRODUCTION

CDC Risk Factor Violations in Oregon for 2009



The percentages shown are out of the total number of risk factor violations cited statewide.

The Centers for Disease Control have developed five categories of foodborne illness risk factors. These are: Food from Unsafe Sources; Inadequate Cooking; Improper Holding Temperature; Contaminated Equipment; and Poor Personal Hygiene. The chart above shows the breakdown of these violations cited in restaurants statewide in 2009. These results are almost identical to those shown for 2008 and 2007.

OREGON'S LICENSED FACILITIES

Facility Type	Number	Inspections Completed
Restaurants	11, 171	100%
Mobile Units	1, 387	99%
Commissaries	186	100%
Warehouses	163	93%
Vending	70	96%
Pools/Spas	3, 273	99%
Traveler's Accommodations	1, 473	97%
Bed and Breakfasts	173	91%
Recreational Parks	630	99%
Organizational Camps	144	100%



Additional Statewide Totals:

Foodhandler Cards Issued*	106, 387
Failure to Comply Notices*	112
Summary Closure Notices*	29
Voluntary Closures*	43
Temporary Restaurants*	10, 087
State-Standardized Inspectors	41
FDA-Standardized Inspectors	3
Staff with Current NSPF Pool Operator Certification	46
Field FTE*	76
EH Clerical FTE*	21
EH Supervisor FTE*	17

* Based on data submitted. Foodhandler card data includes **all** DHS-approved providers.

Total Facilities

18, 670

- Oregon Department of Human Services contracts annually with local county health departments to license all facilities listed above.
- Local county health departments license and inspect food service facilities that provide food for immediate consumption.
- Oregon Department of Agriculture licenses and inspects retail grocery stores, bakeries, meat markets, egg handlers, food processors, food storage warehouses, home kitchens, beverage processors and locker plants.

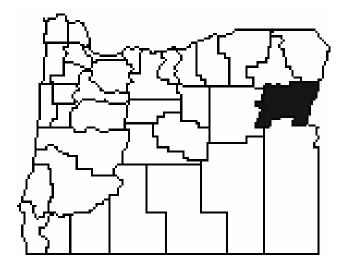


BAKER COUNTY

Facility Type	Number	Inspections Completed
Restaurants	59	100%
Mobile Units	8	100%
Commissaries	—	
Warehouses	1	100%
Vending	_	_
Pools/Spas	11	100%
Traveler's Accommodations	17	100%
Bed and Breakfasts	3	100%
Recreational Parks	13	100%
Organizational Camps		—
Total Facilities	112	

- Real Market Value: \$1,354,508,658
- Baker County is inspected under contract with Malheur County Environmental Health staff.





Foodhandler Cards Issued	172
Failure to Comply Notices	0
Summary Closure Notices	0
Voluntary Closures	3
Total Food Complaints	1
Foodborne Illness Complaints	0
Foodborne Illness Outbreaks Investigated	0
Foodborne Illness Outbreaks Confirmed	0
Number of Cases	0
Temporary Restaurants	44
State-Standardized Inspectors	1
Staff with Current NSPF Pool Operator Certification	1
Field FTE	0
EH Clerical FTE	.2
EH Supervisor FTE	.67

BENTON COUNTY

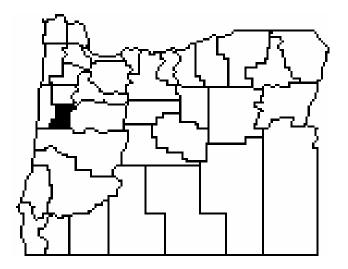
Facility Type	Number	Inspections Completed
Restaurants	194	100%
Mobile Units	14	100%
Commissaries	3	
Warehouses	1	100%
Vending	3	100%
Pools/Spas	72	100%
Traveler's Accommodations	11	100%
Bed and Breakfasts	2	100%
Recreational Parks	4	100%
Organizational Camps	2	100%

Total Facilities

306

• Real Market Value: \$8,779,568,585





Foodhandler Cards Issued	1, 756
Failure to Comply Notices	2
Summary Closure Notices	1
Voluntary Closures	2
Total Food Complaints	46
Foodborne Illness Complaints	30
Foodborne Illness Outbreaks Investigated	1
Foodborne Illness Outbreaks Confirmed	0
Number of Cases	0
Temporary Restaurants	331
State-Standardized Inspectors	2
Staff with Current NSPF Pool Operator Certification	2
Field FTE	1.07
EH Clerical FTE	.33
EH Supervisor FTE	.17

CLACKAMAS COUNTY

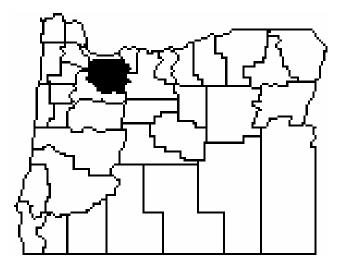
Facility Type	Number	Inspections Completed
Restaurants	862	100%
Mobile Units	80	100%
Commissaries	12	100%
Warehouses	7	86%
Vending	9	100%
Pools/Spas	386	100%
Traveler's Accommodations	44	98%
Bed and Breakfasts	1	100%
Recreational Parks	10	100%
Organizational Camps	24	100%
	1 425	

Total Facilities

1, 435

• Real Market Value: \$57,192,695,090





Foodhandler Cards Issued	5, 792
Failure to Comply Notices	1
Summary Closure Notices	2
Voluntary Closures	7
Total Food Complaints	30
Foodborne Illness Complaints	58
Foodborne Illness Outbreaks Investigated	0
Foodborne Illness Outbreaks Confirmed	0
Number of Cases	0
Temporary Restaurants	642
State-Standardized Inspectors	5
Staff with Current NSPF Pool Operator Certification	5
Field FTE	5.2
EH Clerical FTE	1
EH Supervisor FTE	.5

CLATSOP COUNTY

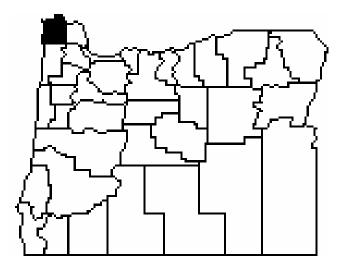
Facility Type	Number	Inspections Completed
Restaurants	265	98%
Mobile Units	19	100%
Commissaries	2	100%
Warehouses		
Vending	—	—
Pools/Spas	82	100%
Traveler's Accommodations	105	100%
Bed and Breakfasts	9	100%
Recreational Parks	15	97%
Organizational Camps	2	100%

Total Facilities

499

• Real Market Value: \$8,530,548,818





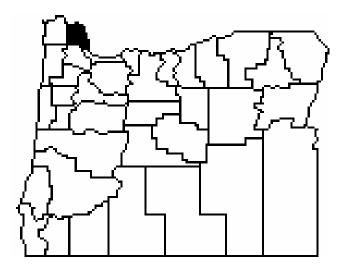
Foodhandler Cards Issued	885
Failure to Comply Notices	0
Summary Closure Notices	0
Voluntary Closures	0
Total Food Complaints	21
Foodborne Illness Complaints	10
Foodborne Illness Outbreaks Investigated	0
Foodborne Illness Outbreaks Confirmed	0
Number of Cases	0
Temporary Restaurants	212
State-Standardized Inspectors	1
Staff with Current NSPF Pool Operator Certification	1
Field FTE	1.5
EH Clerical FTE	.4
EH Supervisor FTE	.2

COLUMBIA COUNTY

Facility Type	Number	Inspections Completed
Restaurants	97	95%
Mobile Units	5	80%
Commissaries	1	50%
Warehouses	2	50%
Vending		—
Pools/Spas	11	100%
Traveler's Accommodations	9	100%
Bed and Breakfasts	4	100%
Recreational Parks	11	91%
Organizational Camps	3	100%
Total Facilities	143	

• Real Market Value: \$6,988,042,581





Foodhandler Cards Issued	883
Failure to Comply Notices	0
Summary Closure Notices	0
Voluntary Closures	0
Total Food Complaints	6
Foodborne Illness Complaints	4
Foodborne Illness Outbreaks Investigated	0
Foodborne Illness Outbreaks Confirmed	0
Number of Cases	0
Temporary Restaurants	199
State-Standardized Inspectors	1
Staff with Current NSPF Pool Operator Certification	1
Field FTE	.85
EH Clerical FTE	.25
EH Supervisor FTE	.05

COOS COUNTY

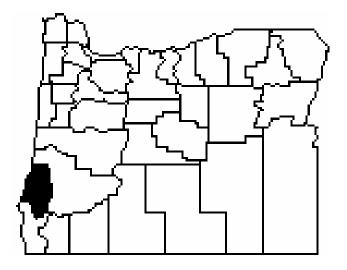
Facility Type	Number	Inspections Completed
Restaurants	190	100%
Mobile Units	21	100%
Commissaries	3	100%
Warehouses	3	100%
Vending	1	100%
Pools/Spas	23	95%
Traveler's Accommodations	112	100%
Bed and Breakfasts	5	80%
Recreational Parks	40	99%
Organizational Camps	3	100%

Total Facilities

401

• Real Market Value: \$8,169,780,442

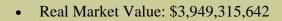




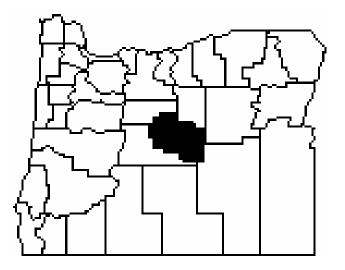
Foodhandler Cards Issued	1, 261
Failure to Comply Notices	2
Summary Closure Notices	0
Voluntary Closures	2
Total Food Complaints	6
Foodborne Illness Complaints	12
Foodborne Illness Outbreaks Investigated	0
Foodborne Illness Outbreaks Confirmed	0
Number of Cases	0
Temporary Restaurants	277
State-Standardized Inspectors	1
Staff with Current NSPF Pool Operator Certification	1
Field FTE	1.5
EH Clerical FTE	.9
EH Supervisor FTE	.9

CROOK COUNTY

Facility Type	Number	Inspections Completed
Restaurants	52	93%
Mobile Units	5	80%
Commissaries	4	33%
Warehouses	4	100%
Vending	2	25%
Pools/Spas	19	100%
Traveler's Accommodations	8	100%
Bed and Breakfasts	_	
Recreational Parks	8	100%
Organizational Camps	3	67%
Total Facilities	105	







Additional Program Information:

Foodhandler Cards Issued	364
Failure to Comply Notices	0
Summary Closure Notices	0
Voluntary Closures	0
Total Food Complaints	1
Foodborne Illness Complaints	4
Foodborne Illness Outbreaks Investigated	1
Foodborne Illness Outbreaks Confirmed	1
Number of Cases	40
Temporary Restaurants	71
State-Standardized Inspectors	0*
Staff with Current NSPF Pool Operator Certification	1
Field FTE	.34
EH Clerical FTE	.29
EH Supervisor FTE	.21

* Training plan submitted

CURRY COUNTY

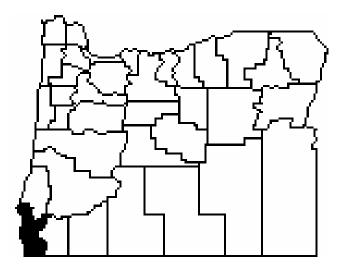
Facility Type	Number	Inspections Completed
Restaurants	110	99%
Mobile Units	9	100%
Commissaries	1	100%
Warehouses	_	
Vending	1	100%
Pools/Spas	23	97%
Traveler's Accommodations	39	100%
Bed and Breakfasts	3	100%
Recreational Parks	58	100%
Organizational Camps	2	100%

Total Facilities

246

• Real Market Value: \$4,440,517,915





Foodhandler Cards Issued	488
Failure to Comply Notices	0
Summary Closure Notices	0
Voluntary Closures	0
Total Food Complaints	2
Foodborne Illness Complaints	2
Foodborne Illness Outbreaks Investigated	0
Foodborne Illness Outbreaks Confirmed	0
Number of Cases	0
Temporary Restaurants	89
State-Standardized Inspectors	1
Staff with Current NSPF Pool Operator Certification	0
Field FTE	1
EH Clerical FTE	.25
EH Supervisor FTE	.35

DESCHUTES COUNTY

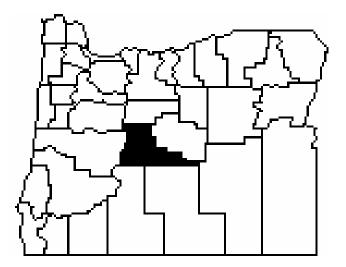
Facility Type	Number	Inspections Completed
Restaurants	530	97%
Mobile Units	89	95%
Commissaries	24	81%
Warehouses	10	84%
Vending	2	75%
Pools/Spas	251	100%
Traveler's Accommodations	71	88%
Bed and Breakfasts	6	83%
Recreational Parks	18	100%
Organizational Camps	1	0%

Total Facilities

1,002

• Real Market Value: \$36,916,443,882





Foodhandler Cards Issued	3, 343
Failure to Comply Notices	8
Summary Closure Notices	0
Voluntary Closures	0
Total Food Complaints	220
Foodborne Illness Complaints	118
Foodborne Illness Outbreaks Investigated	0
Foodborne Illness Outbreaks Confirmed	0
Number of Cases	0
Temporary Restaurants	610
State-Standardized Inspectors	1
Staff with Current NSPF Pool Operator Certification	1
Field FTE	3.6
EH Clerical FTE	1
EH Supervisor FTE	.8

DOUGLAS COUNTY

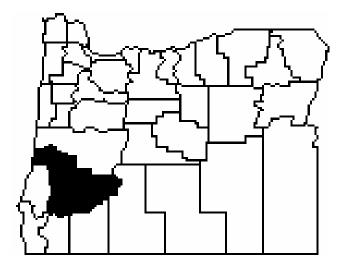
Facility Type	Number	Inspections Completed
Restaurants	307	100%
Mobile Units	41	95%
Commissaries	4	81%
Warehouses	4	100%
Vending	2	100%
Pools/Spas	50	100%
Traveler's Accommodations	52	88%
Bed and Breakfasts	1	100%
Recreational Parks	59	100%
Organizational Camps	4	100%

Total Facilities

524

• Real Market Value: \$15,627,693,847





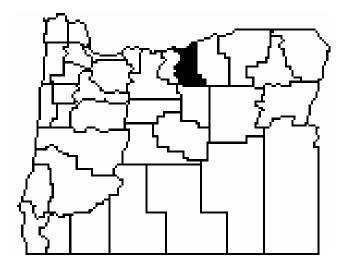
Foodhandler Cards Issued	2,011
Failure to Comply Notices	4
Summary Closure Notices	0
Voluntary Closures	0
Total Food Complaints	2
Foodborne Illness Complaints	5
Foodborne Illness Outbreaks Investigated	2
Foodborne Illness Outbreaks Confirmed	1
Number of Cases	1
Temporary Restaurants	480
State-Standardized Inspectors	1
Staff with Current NSPF Pool Operator Certification	1
Field FTE	1.8
EH Clerical FTE	.6
EH Supervisor FTE	.43

GILLIAM COUNTY

Facility Type	Number	Inspections Completed
Restaurants	10	100%
Mobile Units	1	100%
Commissaries		—
Warehouses	_	_
Vending	_	_
Pools/Spas	2	100%
Traveler's Accommodations	2	100%
Bed and Breakfasts	_	_
Recreational Parks	2	100%
Organizational Camps		—
Total Facilities	17	

- Real Market Value: \$428,395,461
- Gilliam County is inspected by North Central Public Health District staff.





Foodhandler Cards Issued	0
Failure to Comply Notices	1
Summary Closure Notices	0
Voluntary Closures	1
Total Food Complaints	2
Foodborne Illness Complaints	0
Foodborne Illness Outbreaks Investigated	0
Foodborne Illness Outbreaks Confirmed	0
Number of Cases	0
Temporary Restaurants	7
State-Standardized Inspectors	2
Staff with Current NSPF Pool Operator Certification	1
Field FTE	.5
EH Clerical FTE	.07
EH Supervisor FTE	.12

GRANT COUNTY

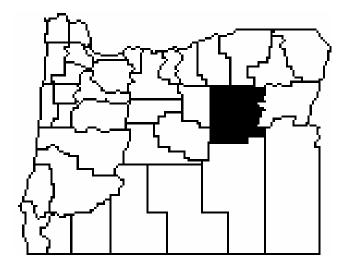
Facility Type	Number	Inspections Completed
Restaurants	28	100%
Mobile Units	2	75%
Commissaries		
Warehouses		
Vending		
Pools/Spas	6	100%
Traveler's Accommodations	16	100%
Bed and Breakfasts	3	100%
Recreational Parks	8	100%
Organizational Camps	1	100%

Total Facilities

64

- Real Market Value: \$1,117,328,790
- Grant County is inspected under contract with a Registered Environmental Health Specialist and a Registered Trainee.

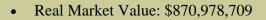




Foodhandler Cards Issued	16
Failure to Comply Notices	0
Summary Closure Notices	0
Voluntary Closures	0
Total Food Complaints	2
Foodborne Illness Complaints	1
Foodborne Illness Outbreaks Investigated	0
Foodborne Illness Outbreaks Confirmed	0
Number of Cases	0
Temporary Restaurants	9
State-Standardized Inspectors	0
Staff with Current NSPF Pool Operator Certification	1
Field FTE	.2
EH Clerical FTE	0
EH Supervisor FTE	.12

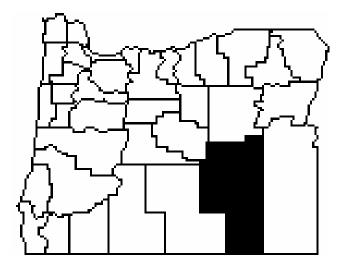
HARNEY COUNTY

Facility Type	Number	Inspections Completed
Restaurants	33	100%
Mobile Units	10	100%
Commissaries		
Warehouses		
Vending		
Pools/Spas	10	100%
Traveler's Accommodations	17	63%
Bed and Breakfasts	2	100%
Recreational Parks	11	100%
Organizational Camps	1	100%
Total Facilities	84	



• Harney County is inspected under contract with a Registered Environmental Health Specialist and a Registered Trainee.





Foodhandler Cards Issued	45
Failure to Comply Notices	0
Summary Closure Notices	0
Voluntary Closures	0
Total Food Complaints	2
Foodborne Illness Complaints	1
Foodborne Illness Outbreaks Investigated	0
Foodborne Illness Outbreaks Confirmed	0
Number of Cases	0
Temporary Restaurants	15
State-Standardized Inspectors	0
Staff with Current NSPF Pool Operator Certification	1
Field FTE	.2
EH Clerical FTE	0
EH Supervisor FTE	.12

HOOD RIVER COUNTY

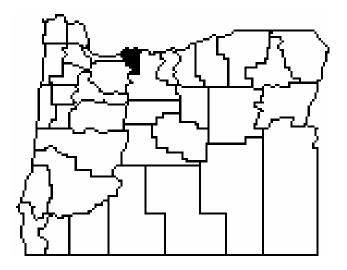
Facility Type	Number	Inspections Completed
Restaurants	88	100%
Mobile Units	13	100%
Commissaries	1	100%
Warehouses	2	50%
Vending	1	50%
Pools/Spas	16	100%
Traveler's Accommodations	29	100%
Bed and Breakfasts	12	63%
Recreational Parks	3	100%
Organizational Camps	1	100%

Total Facilities

166

• Real Market Value: \$3,403,320,580





Foodhandler Cards Issued	626
Failure to Comply Notices	7
Summary Closure Notices	2
Voluntary Closures	0
Total Food Complaints	23
Foodborne Illness Complaints	8
Foodborne Illness Outbreaks Investigated	0
Foodborne Illness Outbreaks Confirmed	0
Number of Cases	0
Temporary Restaurants	114
State-Standardized Inspectors	1
Staff with Current NSPF Pool Operator Certification	1
Field FTE	1.6
EH Clerical FTE	1.3
EH Supervisor FTE	.25

JACKSON COUNTY

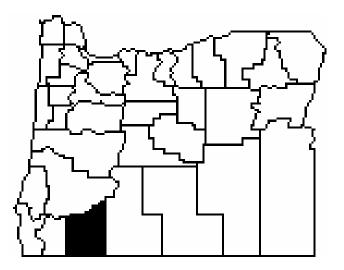
Facility Type	Number	Inspections Completed
Restaurants	629	100%
Mobile Units	92	96%
Commissaries	13	100%
Warehouses	13	100%
Vending	2	100%
Pools/Spas	211	100%
Traveler's Accommodations	138	100%
Bed and Breakfasts	30	100%
Recreational Parks	34	100%
Organizational Camps	7	100%

Total Facilities

1, 169

• Real Market Value: \$29,354,005,069





Foodhandler Cards Issued	5,005
Failure to Comply Notices	2
Summary Closure Notices	0
Voluntary Closures	0
Total Food Complaints	134
Foodborne Illness Complaints	40
Foodborne Illness Outbreaks Investigated	0
Foodborne Illness Outbreaks Confirmed	0
Number of Cases	0
Temporary Restaurants	372
State-Standardized Inspectors	3
Staff with Current NSPF Pool Operator Certification	1
Field FTE	3.9
EH Clerical FTE	.8
EH Supervisor FTE	.5

JEFFERSON COUNTY

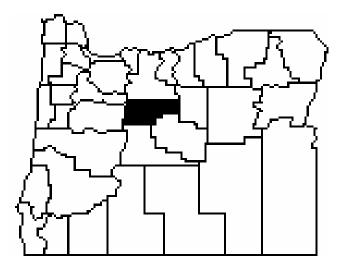
Facility Type	Number	Inspections Completed
Restaurants	51	91%
Mobile Units	8	92%
Commissaries	1	100%
Warehouses	—	
Vending	1	50%
Pools/Spas	15	100%
Traveler's Accommodations	21	100%
Bed and Breakfasts	1	100%
Recreational Parks	13	81%
Organizational Camps	4	100%

Total Facilities

115

• Real Market Value: \$2,978,015,608





Foodhandler Cards Issued	425
Failure to Comply Notices	0
Summary Closure Notices	0
Voluntary Closures	0
Total Food Complaints	4
Foodborne Illness Complaints	5
Foodborne Illness Outbreaks Investigated	1
Foodborne Illness Outbreaks Confirmed	0
Number of Cases	0
Temporary Restaurants	43
State-Standardized Inspectors	1
Staff with Current NSPF Pool Operator Certification	0
Field FTE	.35
EH Clerical FTE	.10
EH Supervisor FTE	.07

JOSEPHINE COUNTY


Facility Type	Number	Inspections Completed
Restaurants	217	100%
Mobile Units	15	100%
Commissaries	1	*
Warehouses	2	100%
Vending	2	100%
Pools/Spas	39	63%
Traveler's Accommodations	36	100%
Bed and Breakfasts	3	100%
Recreational Parks	21	100%
Organizational Camps	1	100%

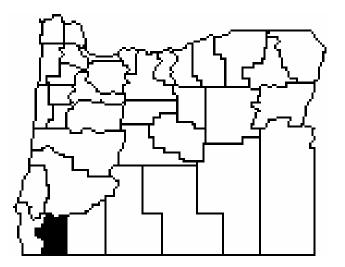
Total Facilities

337

* Data not submitted

• Real Market Value: \$10,626,563,720





Foodhandler Cards Issued	1, 538
Failure to Comply Notices	3
Summary Closure Notices	0
Voluntary Closures	1
Total Food Complaints	18
Foodborne Illness Complaints	11
Foodborne Illness Outbreaks Investigated	11
Foodborne Illness Outbreaks Confirmed	0
Number of Cases	0
Temporary Restaurants	412
State-Standardized Inspectors	1
Staff with Current NSPF Pool Operator Certification	1
Field FTE	4.5
EH Clerical FTE	3
EH Supervisor FTE	3

KLAMATH COUNTY

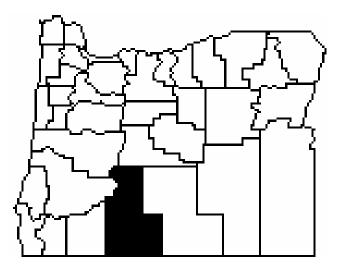
Facility Type	Number	Inspections Completed
Restaurants	187	100%
Mobile Units	20	100%
Commissaries	1	100%
Warehouses	7	100%
Vending	1	100%
Pools/Spas	37	100%
Traveler's Accommodations	54	100%
Bed and Breakfasts	2	100%
Recreational Parks	34	100%
Organizational Camps	6	100%

Total Facilities

349

• Real Market Value: \$9,592,511,328

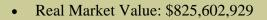




Foodhandler Cards Issued	149
Failure to Comply Notices	2
Summary Closure Notices	1
Voluntary Closures	1
Total Food Complaints	40
Foodborne Illness Complaints	27
Foodborne Illness Outbreaks Investigated	0
Foodborne Illness Outbreaks Confirmed	0
Number of Cases	0
Temporary Restaurants	297
State-Standardized Inspectors	1
Staff with Current NSPF Pool Operator Certification	1
Field FTE	1.42
EH Clerical FTE	.35
EH Supervisor FTE	.4

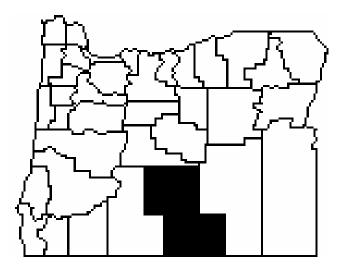
LAKE COUNTY

Facility Type	Number	Inspections Completed
Restaurants	32	22%
Mobile Units	56	50%
Commissaries	—	
Warehouses	—	
Vending	—	
Pools/Spas	5	50%
Traveler's Accommodations	15	63%
Bed and Breakfasts	2	0%
Recreational Parks	16	32%
Organizational Camps	1	100%
Total Facilities	127	



• Lake County is inspected under contract with two Registered Environmental Health Specialists.





Foodhandler Cards Issued	28
Failure to Comply Notices	0
Summary Closure Notices	0
Voluntary Closures	0
Total Food Complaints	7
Foodborne Illness Complaints	0
Foodborne Illness Outbreaks Investigated	0
Foodborne Illness Outbreaks Confirmed	0
Number of Cases	0
Temporary Restaurants	22
State-Standardized Inspectors	1
Staff with Current NSPF Pool Operator Certification	1
Field FTE	.55
EH Clerical FTE	.05
EH Supervisor FTE	0

LANE COUNTY

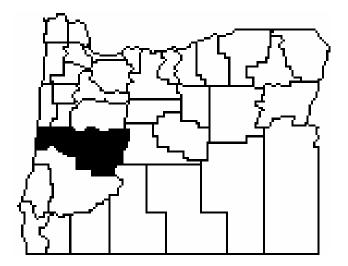
Facility Type	Number	Inspections Completed
Restaurants	939	100%
Mobile Units	138	99%
Commissaries	12	92%
Warehouses	23	80%
Vending	4	100%
Pools/Spas	312	88%
Traveler's Accommodations	113	100%
Bed and Breakfasts	13	100%
Recreational Parks	71	98%
Organizational Camps	13	100%

Total Facilities

1,638

• Real Market Value: \$42,267,721,854

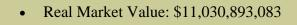





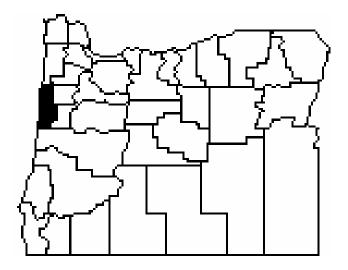
Foodhandler Cards Issued	50, 496
Failure to Comply Notices	6
Summary Closure Notices	1
Voluntary Closures	2
Total Food Complaints	152
Foodborne Illness Complaints	96
Foodborne Illness Outbreaks Investigated	2
Foodborne Illness Outbreaks Confirmed	0
Number of Cases	0
Temporary Restaurants	1,090
State-Standardized Inspectors	1
Staff with Current NSPF Pool Operator Certification	3
Field FTE	5
EH Clerical FTE	2.43
EH Supervisor FTE	.81

LINCOLN COUNTY

Facility Type	Number	Inspections Completed
Restaurants	279	100%
Mobile Units	5	100%
Commissaries	1	100%
Warehouses	2	100%
Vending	—	
Pools/Spas	135	100%
Traveler's Accommodations	124	74%
Bed and Breakfasts	8	100%
Recreational Parks	46	100%
Organizational Camps	3	100%
Total Facilities	603	







Foodhandler Cards Issued	1, 285
Failure to Comply Notices	0
Summary Closure Notices	0
Voluntary Closures	0
Total Food Complaints	30
Foodborne Illness Complaints	10
Foodborne Illness Outbreaks Investigated	2
Foodborne Illness Outbreaks Confirmed	2
Number of Cases	47
Temporary Restaurants	154
State-Standardized Inspectors	1
Staff with Current NSPF Pool Operator Certification	1
Field FTE	2.1
EH Clerical FTE	.25
EH Supervisor FTE	.25


LINN COUNTY

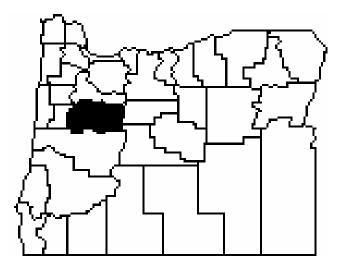
Facility Type	Number	Inspections Completed
Restaurants	247	95%
Mobile Units	27	94%
Commissaries	1	100%
Warehouses	5	100%
Vending	3	100%
Pools/Spas	42	98%
Traveler's Accommodations	17	95%
Bed and Breakfasts	2	100%
Recreational Parks	12	88%
Organizational Camps	7	86%

Total Facilities

363

• Real Market Value: \$10,398,773,238





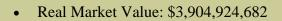
Additional Program Information:

Foodhandler Cards Issued	1, 808
Failure to Comply Notices	3
Summary Closure Notices	1
Voluntary Closures	0
Total Food Complaints	33
Foodborne Illness Complaints	7
Foodborne Illness Outbreaks Investigated	*
Foodborne Illness Outbreaks Confirmed	*
Number of Cases	*
Temporary Restaurants	242
State-Standardized Inspectors	2
Staff with Current NSPF Pool Operator Certification	2
Field FTE	*
EH Clerical FTE	*
EH Supervisor FTE	*

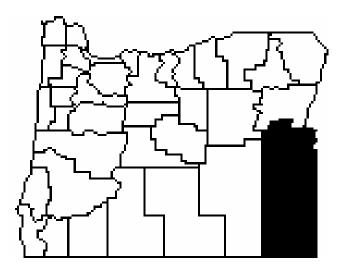
*Data not submitted

MALHEUR COUNTY

Facility Type	Number	Inspections Completed
Restaurants	95	99%
Mobile Units	10	86%
Commissaries	2	100%
Warehouses	—	
Vending	—	
Pools/Spas	20	100%
Traveler's Accommodations	17	100%
Bed and Breakfasts		—
Recreational Parks	13	100%
Organizational Camps	1	100%
Total Facilities	158	







Foodhandler Cards Issued	280
Failure to Comply Notices	0
Summary Closure Notices	0
Voluntary Closures	3
Total Food Complaints	6
Foodborne Illness Complaints	0
Foodborne Illness Outbreaks Investigated	0
Foodborne Illness Outbreaks Confirmed	0
Number of Cases	0
Temporary Restaurants	96
State-Standardized Inspectors	1
Staff with Current NSPF Pool Operator Certification	1
Field FTE	.49
EH Clerical FTE	.25
EH Supervisor FTE	.65

MARION COUNTY

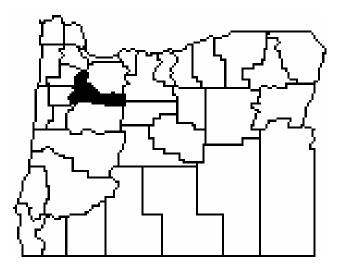
Facility Type	Number	Inspections Completed
Restaurants	780	99%
Mobile Units	128	100%
Commissaries	13	100%
Warehouses	3	100%
Vending	5	100%
Pools/Spas	195	100%
Traveler's Accommodations	37	100%
Bed and Breakfasts	1	100%
Recreational Parks	24	100%
Organizational Camps	12	100%

Total Facilities

1, 198

• Real Market Value: \$35,276,496,141





Foodhandler Cards Issued	5,054
Failure to Comply Notices	14
Summary Closure Notices	1
Voluntary Closures	8
Total Food Complaints	224
Foodborne Illness Complaints	85
Foodborne Illness Outbreaks Investigated	3
Foodborne Illness Outbreaks Confirmed	1
Number of Cases	10
Temporary Restaurants	894
State-Standardized Inspectors	3
Staff with Current NSPF Pool Operator Certification	2
Field FTE	6.4
EH Clerical FTE	.5
EH Supervisor FTE	.45

MORROW COUNTY

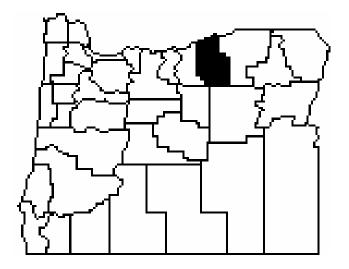
Facility Type	Number	Inspections Completed
Restaurants	21	100%
Mobile Units	5	100%
Commissaries	1	100%
Warehouses	—	
Vending	2	100%
Pools/Spas	9	100%
Traveler's Accommodations	5	100%
Bed and Breakfasts	_	
Recreational Parks	_	
Organizational Camps	—	—

Total Facilities

43

- Real Market Value: \$1,292,027,940
- Morrow County is inspected under contract with Umatilla County Environmental Health staff.





Additional Program Information:

Foodhandler Cards Issued	40
Failure to Comply Notices	0
Summary Closure Notices	0
Voluntary Closures	0
Total Food Complaints	*
Foodborne Illness Complaints	1
Foodborne Illness Outbreaks Investigated	0
Foodborne Illness Outbreaks Confirmed	0
Number of Cases	0
Temporary Restaurants	22
State-Standardized Inspectors	0
Staff with Current NSPF Pool Operator Certification	1
Field FTE	.15
EH Clerical FTE	.11
EH Supervisor FTE	.50

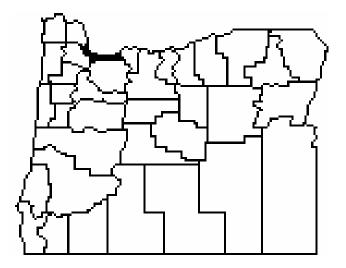
*Data not submitted

MULTNOMAH COUNTY

Facility Type	Number	Inspections Completed
Restaurants	2,962	96%
Mobile Units	437	94%
Commissaries	55	100%
Warehouses	58	94%
Vending	12	96%
Pools/Spas	566	100%
Traveler's Accommodations	159	95%
Bed and Breakfasts	9	100%
Recreational Parks	11	100%
Organizational Camps	8	100%
Total Facilities	4, 277	

• Real Market Value: \$130,045,431,296

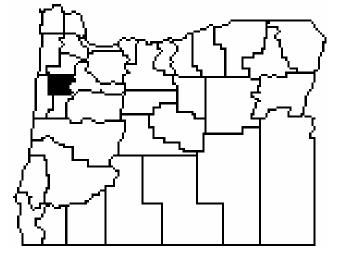




Foodhandler Cards Issued	13, 402
Failure to Comply Notices	24
Summary Closure Notices	3
Voluntary Closures	10
Total Food Complaints	257
Foodborne Illness Complaints	167
Foodborne Illness Outbreaks Investigated	14
Foodborne Illness Outbreaks Confirmed	6
Number of Cases	7
Temporary Restaurants	1, 743
State-Standardized Inspectors	4
Staff with Current NSPF Pool Operator Certification	5
Field FTE	17.8
EH Clerical FTE	3.2
EH Supervisor FTE	2.3

POLK COUNTY

Facility Type	Number	Inspections Completed
Restaurants	124	100%
Mobile Units	9	100%
Commissaries	—	
Warehouses	_	—
Vending	2	100%
Pools/Spas	26	100%
Traveler's Accommodations	3	100%
Bed and Breakfasts	3	100%
Recreational Parks	9	100%
Organizational Camps	3	100%
Total Facilities	179	



Additional Program Information:

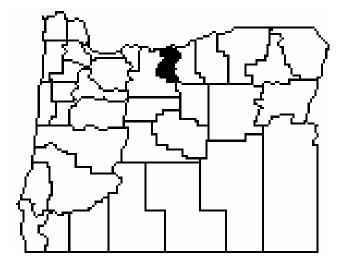
Foodhandler Cards Issued	1, 152
Failure to Comply Notices	2
Summary Closure Notices	0
Voluntary Closures	0
Total Food Complaints	8
Foodborne Illness Complaints	4
Foodborne Illness Outbreaks Investigated	0
Foodborne Illness Outbreaks Confirmed	0
Number of Cases	0
Temporary Restaurants	154
State-Standardized Inspectors	2
Staff with Current NSPF Pool Operator Certification	2
Field FTE	.75
EH Clerical FTE	.25
EH Supervisor FTE	.5

• Real Market Value: \$8,138,295,299



SHERMAN COUNTY

Facility Type	Number	Inspections Completed
Restaurants	10	100%
Mobile Units	1	100%
Commissaries	—	
Warehouses	—	
Vending	_	_
Pools/Spas	1	100%
Traveler's Accommodations	8	100%
Bed and Breakfasts	_	_
Recreational Parks	6	100%
Organizational Camps	—	—
Total Facilities	26	



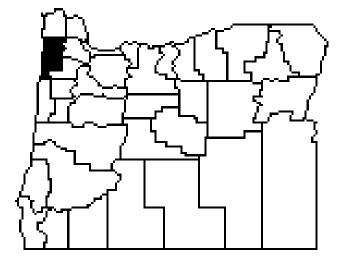
Foodhandler Cards Issued	0
Failure to Comply Notices	0
Summary Closure Notices	0
Voluntary Closures	0
Total Food Complaints	1
Foodborne Illness Complaints	0
Foodborne Illness Outbreaks Investigated	0
Foodborne Illness Outbreaks Confirmed	0
Number of Cases	0
Temporary Restaurants	5
State-Standardized Inspectors	2
Staff with Current NSPF Pool Operator Certification	1
Field FTE	.4
EH Clerical FTE	.07
EH Supervisor FTE	.12

- Real Market Value: \$925,957,593
- Sherman County is inspected by North Central Public Health District staff.



TILLAMOOK COUNTY

Facility Type	Number	Inspections Completed
Restaurants	114	100%
Mobile Units	15	100%
Commissaries	1	100%
Warehouses	7	93%
Vending	_	
Pools/Spas	26	100%
Traveler's Accommodations	60	100%
Bed and Breakfasts	4	100%
Recreational Parks	33	100%
Organizational Camps	7	100%
Total Facilities	267	



Additional Program Information:

Foodhandler Cards Issued	555
Failure to Comply Notices	1
Summary Closure Notices	0
Voluntary Closures	1
Total Food Complaints	36
Foodborne Illness Complaints	15
Foodborne Illness Outbreaks Investigated	0
Foodborne Illness Outbreaks Confirmed	0
Number of Cases	0
Temporary Restaurants	184
State-Standardized Inspectors	1
Staff with Current NSPF Pool Operator Certification	1
Field FTE	.8
EH Clerical FTE	.2
EH Supervisor FTE	.5

• Real Market Value: \$6,544,191,609



UMATILLA COUNTY

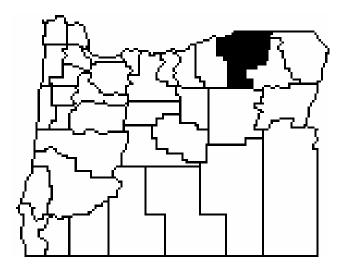
Facility Type	Number	Inspections Completed
Restaurants	157	100%
Mobile Units	30	100%
Commissaries	2	67%
Warehouses	2	0%
Vending	3	100%
Pools/Spas	42	100%
Traveler's Accommodations	31	6%
Bed and Breakfasts	3	67%
Recreational Parks	23	100%
Organizational Camps	5	100%

Total Facilities

298

• Real Market Value: \$5,850,138,868

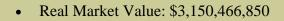




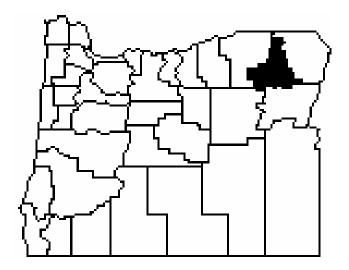
Foodhandler Cards Issued	1, 530
Failure to Comply Notices	2
Summary Closure Notices	1
Voluntary Closures	0
Total Food Complaints	18
Foodborne Illness Complaints	4
Foodborne Illness Outbreaks Investigated	2
Foodborne Illness Outbreaks Confirmed	0
Number of Cases	0
Temporary Restaurants	223
State-Standardized Inspectors	0
Staff with Current NSPF Pool Operator Certification	1
Field FTE	1.1
EH Clerical FTE	.4
EH Supervisor FTE	.2

UNION COUNTY

Facility Type	Number	Inspections Completed
Restaurants	79	97%
Mobile Units	10	100%
Commissaries		
Warehouses	_	
Vending	_	
Pools/Spas	22	100%
Traveler's Accommodations	16	100%
Bed and Breakfasts	1	100%
Recreational Parks	4	100%
Organizational Camps	5	60%
Total Facilities	137	







Additional Program Information:

Foodhandler Cards Issued	54
Failure to Comply Notices	0
Summary Closure Notices	0
Voluntary Closures	0
Total Food Complaints	2
Foodborne Illness Complaints	0
Foodborne Illness Outbreaks Investigated	0
Foodborne Illness Outbreaks Confirmed	0
Number of Cases	2
Temporary Restaurants	73
State-Standardized Inspectors	0*
Staff with Current NSPF Pool Operator Certification	1
Field FTE	.57
EH Clerical FTE	0
EH Supervisor FTE	0

*Training plan submitted

WALLOWA COUNTY

Number	Inspections Completed
*	*
*	*
*	*
*	*
*	*
*	*
*	*
*	*
*	*
*	*
	* * * * * * * *

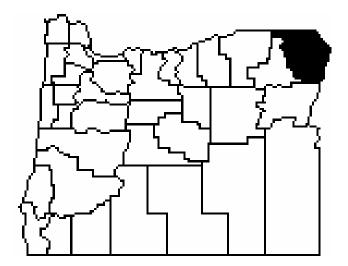
Total Facilities

* Data not submitted

- Real Market Value: \$1,416,198,475
- Wallowa County is inspected under contract with a Registered Environmental Health Specialist.

*





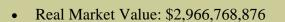
Additional Program Information:

Foodhandler Cards Issued	*
Failure to Comply Notices	*
Summary Closure Notices	*
Voluntary Closures	*
Total Food Complaints	*
Foodborne Illness Complaints	*
Foodborne Illness Outbreaks Investigated	*
Foodborne Illness Outbreaks Confirmed	*
Number of Cases	*
Temporary Restaurants	*
State-Standardized Inspectors	1
Staff with Current NSPF Pool Operator Certification	1
Field FTE	*
EH Clerical FTE	*
EH Supervisor FTE	*


* Data not submitted

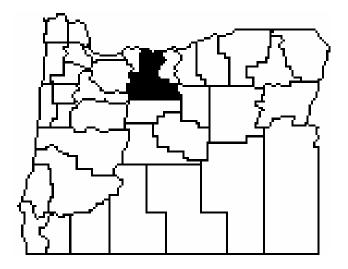
WASCO COUNTY

Facility Type	Number	Inspections Completed
Restaurants	84	100%
Mobile Units	5	100%
Commissaries	1	100%
Warehouses	2	100%
Vending	1	100%
Pools/Spas	17	100%
Traveler's Accommodations	15	100%
Bed and Breakfasts	1	100%
Recreational Parks	5	100%
Organizational Camps	3	100%
Total Facilities	134	



• Wasco County is inspected by North Central Public Health District staff.





Foodhandler Cards Issued	484
Failure to Comply Notices	2
Summary Closure Notices	0
Voluntary Closures	2
Total Food Complaints	0
Foodborne Illness Complaints	2
Foodborne Illness Outbreaks Investigated	0
Foodborne Illness Outbreaks Confirmed	0
Number of Cases	0
Temporary Restaurants	81
State-Standardized Inspectors	2
Staff with Current NSPF Pool Operator Certification	1
Field FTE	.9
EH Clerical FTE	.4
EH Supervisor FTE	.3

WASHINGTON COUNTY

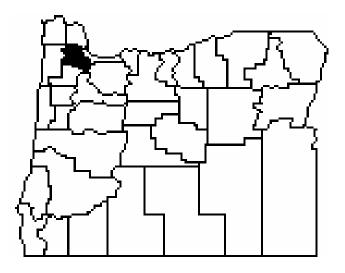
Facility Type	Number	Inspections Completed
Restaurants	1, 148	100%
Mobile Units	77	100%
Commissaries	17	100%
Warehouses	2	100%
Vending	9	94%
Pools/Spas	636	100%
Traveler's Accommodations	49	100%
Bed and Breakfasts	1	—
Recreational Parks	7	100%
Organizational Camps	5	100%

Total Facilities

1, 951

• Real Market Value: \$76,917,264,156

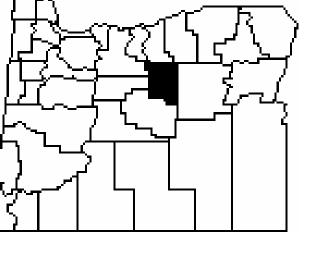




Foodhandler Cards Issued	2,069
Failure to Comply Notices	25
Summary Closure Notices	16
Voluntary Closures	0
Total Food Complaints	194
Foodborne Illness Complaints	114
Foodborne Illness Outbreaks Investigated	4
Foodborne Illness Outbreaks Confirmed	0
Number of Cases	0
Temporary Restaurants	626
State-Standardized Inspectors	2
Staff with Current NSPF Pool Operator Certification	7
Field FTE	7.89
EH Clerical FTE	1.43
EH Supervisor FTE	1.02

WHEELER COUNTY

Facility Type	Number	Inspections Completed
Restaurants	8	100%
Mobile Units	1	100%
Commissaries	1	100%
Warehouses		
Vending		
Pools/Spas	_	
Traveler's Accommodations	6	100%
Bed and Breakfasts	2	100%
Recreational Parks	3	100%
Organizational Camps	1	100%
Total Facilities	22	



Foodhandler Cards Issued	2
Failure to Comply Notices	0
Summary Closure Notices	0
Voluntary Closures	0
Total Food Complaints	0
Foodborne Illness Complaints	0
Foodborne Illness Outbreaks Investigated	0
Foodborne Illness Outbreaks Confirmed	0
Number of Cases	0
Temporary Restaurants	7
State-Standardized Inspectors	0
Staff with Current NSPF Pool Operator Certification	1
Field FTE	.1
EH Clerical FTE	0
EH Supervisor FTE	.02

- Real Market Value: \$581,569,907
- Wheeler County is inspected under contract with Grant County Environmental Health staff.



YAMHILL COUNTY

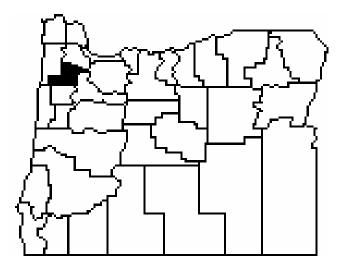
Facility Type	Number	Inspections Completed
Restaurants	203	84%
Mobile Units	34	58%
Commissaries	8	75%
Warehouses	3	67%
Vending	2	50%
Pools/Spas	35	100%
Traveler's Accommodations	17	94%
Bed and Breakfasts	15	53%
Recreational Parks	6	100%
Organizational Camps	3	67%

Total Facilities

326

• Real Market Value: \$10,321,298,356





Foodhandler Cards Issued	1, 691
Failure to Comply Notices	1
Summary Closure Notices	0
Voluntary Closures	0
Total Food Complaints	17
Foodborne Illness Complaints	5
Foodborne Illness Outbreaks Investigated	1
Foodborne Illness Outbreaks Confirmed	0
Number of Cases	0
Temporary Restaurants	241
State-Standardized Inspectors	1
Staff with Current NSPF Pool Operator Certification	1
Field FTE	1.3
EH Clerical FTE	.51
EH Supervisor FTE	.26

Food, Pool and Lodging Health & Safety Section

ANNEX A

Foodborne Illness Prevention Program Triennial Review Results 2009

This year, we reviewed 11 counties (Benton, Columbia, Crook, Douglas, Grant, Jackson, Jefferson, Marion, Morrow, Polk and Wallowa) and accompanied 7 inspectors during their routine food service inspections. If county staff are state-standardized, they are not required to complete the field part of the review, since the standardization process is so rigorous.



Program Review Summary:

Category	In Compliance
Licensing and Fees	98%
Inspection Standards	87%
Staffing and Training	100%
Food Handler Training	88%
Record Keeping and Reporting	100%
Epidemiology and Accident Investigation and Reporting	100%
Enforcement Procedures	94%
Minimum Standards, Program Review and Penalties	97%

Areas that still need improvement statewide are:

Licensing and Fees:

- Pro-ration of fees must be applied properly
- Fees for additional inspections must be charged properly

Inspection Standards:

- Inspection rates for all licensed facilities should be 100%
- Temporary restaurants must receive an inspection or a consultation (benevolent only)
- Problem and correction statements for violations noted on restaurant inspection reports must be clear and distinct
- OAR references for violations must be included on all hand-written inspection reports
- If a critical violation has been corrected, it must be clearly stated on the inspection report or a recheck inspection must be conducted

Enforcement Procedures:

• ORS 183 must be adopted for administrative hearings

Minimum Standards:

• All field staff must comply with minimum requirements of the Field Review protocol

Field Review Summary:

Percent In Compliance

Category	2002	2003	2004	2005	2006	2007	2008	2009
Introduced self to the operator prior to starting the inspection and provided business card	97%	100%	100%	100%	83%	100%	96%	100%
Washed their hands at the beginning and as needed during the inspection	97%	100%	100%	100%	100%	100%	100%	100%
Checked each hand sink for accessibility, hot & cold water, soap and paper towels	97%	100%	100%	100%	100%	100%	100%	100%
Took temperatures on the cook line, hot hold- ing units, and cold holding units	90%	94%	97%	94%	67%	100%	91%	100%
Asked open-ended questions and listened to the operator	100%	98%	100%	100%	83%	100%	100%	100%
Observed food handlers for handling of raw product, personal hygiene and hand washing	93%	98%	95%	95%	83%	100%	100%	100%
Asked operators about the availability, use, calibration, and cleaning of probe thermometers	80%	96%	93%	93%	83%	95%	96%	86%
Checked for refrigerator thermometers	100%	100%	100%	100%	83%	100%	100%	100%
Checked wipe cloths for sanitizer residual	87%	100%	100%	100%	100%	100%	100%	100%
Asked operators about their use of sanitizer test strips	97%	94%	96%	96%	83%	95%	100%	100%
Asked about cleaning procedures of in-place equipment	97%	84%	100%	94%	83%	100%	100%	100%
Asked how and where food is prepared	97%	100%	100%	100%	100%	100%	96%	100%
Asked cooks how they know when an item is cooked to proper temperature	90%	100%	100%	100%	83%	95%	96%	100%
Asked cooks how they cool food items pre- pared in advance and in large quantities	97%	100%	100%	100%	100%	95%	96%	86%
Asked cooks about their procedures on how foods are reheated	97%	100%	100%	100%	100%	95%	96%	86%
Asked operators about their hand washing and ill employee policies	86%	100%	96%	96%	67%	90%	100%	71%
Asked about catering activities	78%	94%	96%	100%	67%	95%	87%	100%
Asked about menu changes	87%	100%	96%	100%	100%	95%	100%	86%
Verified that critical violations were corrected or an approved alternative was in place before leaving the facility	100%	100%	96%	100%	100%	100%	96%	100%
Asked questions regarding food handler cards	100%	100%	96%	94%	67%	100%	96%	86%

Specific areas for field staff improvement statewide are:

- Asking the PIC if they have access to the Oregon Food Sanitation Rules
- Asking about cleaning of probe thermometers between uses
- Asking operators about raw vs. ready-to-eat wiping cloths
- Asking open-ended questions about cooling and reheating practices
- Asking about employee illness policies, cuts and burns, double handwash policy and glove use
- Asking about changes in menu and exotic meats
- Verifying food handler certification of all food workers



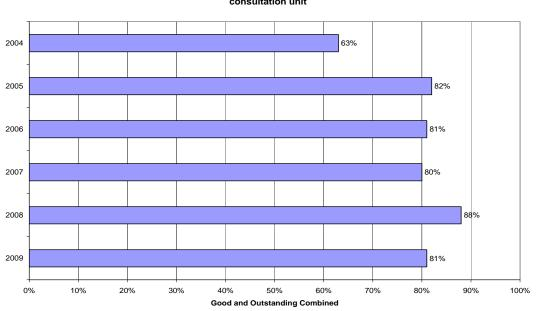
Food, Pool and Lodging Health & Safety Section

ANNEX B

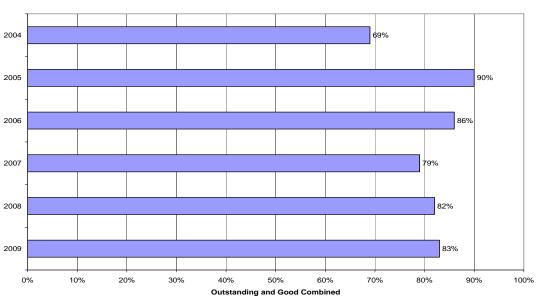
Foodborne Illness Prevention Program Customer Satisfaction Survey 2009



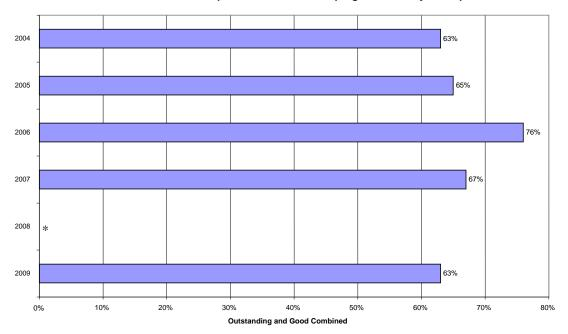
In July 2009, a web-based satisfaction survey was sent out to County Health Administrators, Environmental Health Supervisors, and Environmental Health Specialists. This survey asked for feedback regarding the services provided by the Foodborne Illness Prevention and Swimming Pool and Tourist Accommodation Programs.



1. Please rate the overall performance of the Foodborne Illness Prevention Program consultation unit



2. Please rate the quality of technical advice you receive from the food consultation unit

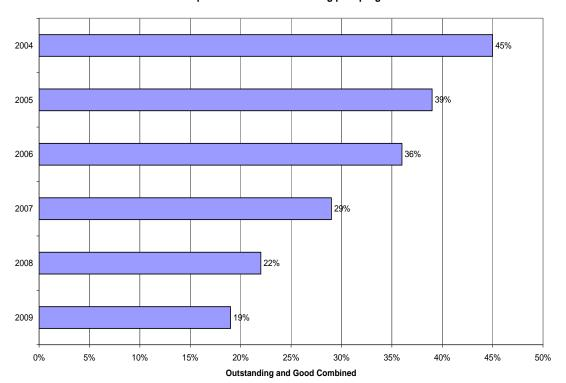


3. Please rate the response time of the food program staff to your requests

*Data not collected

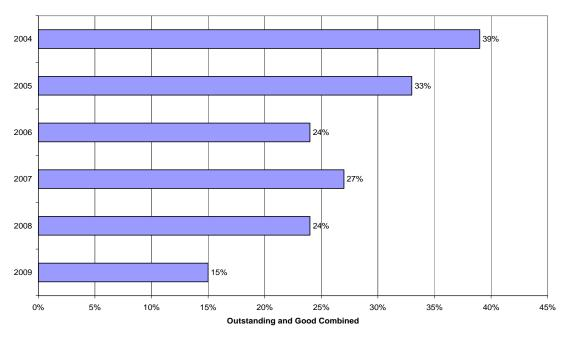
Public Pool and Tourist Accommodation Program Customer Satisfaction Survey 2009



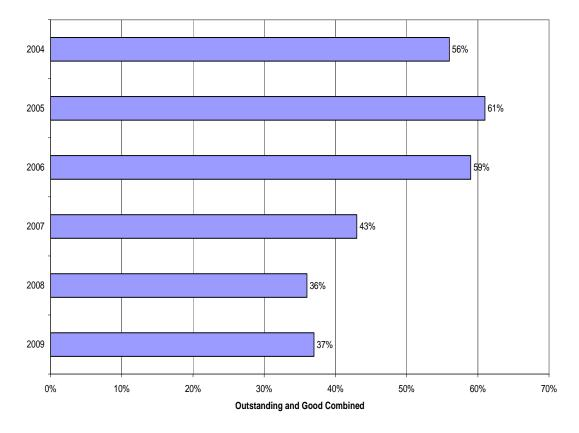


9. Please rate the overall perfomance of the swimming pool program consultation staff

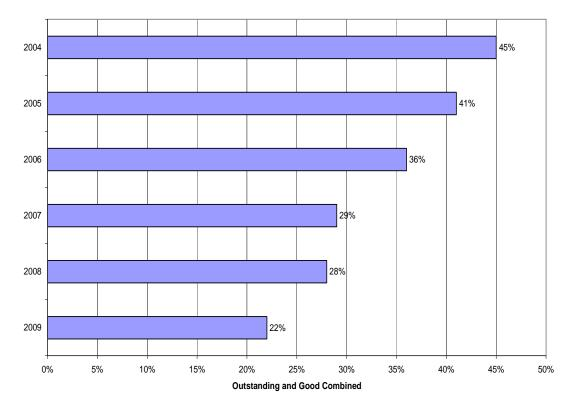
10. Please rate the overall performance of the tourist accommodation program consultation staff



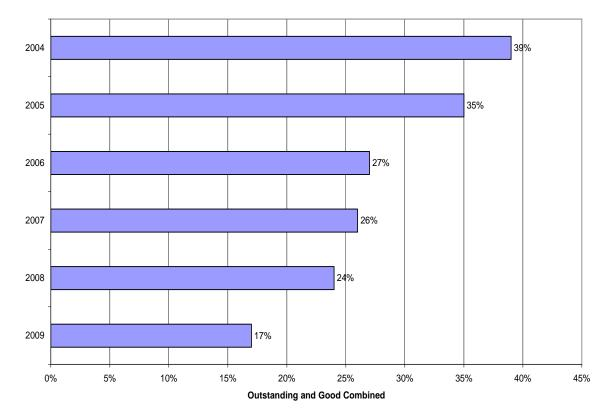
11. How do you rate the quality of technical advice you receive from the swimming pool consultation staff



12. How do you rate the quality of technical advice you receive from the tourist accommodation consultation staff



13. How do you rate the response time from the swimming pool and tourist accommodation consultation staff



Food, Pool and Lodging Health & Safety Section

ANNEX C

2009 Licensed Facility Report Raw Data Spreadsheets



The following is the 'old' format of the statistics report that includes additional fee information, county staff FTE, county salaries and more.

Each local public health authority provides their data annually to the Department of Human Services' (DHS) Food, Pool & Lodging Health and Safety Section for this report. Data not submitted is reflected with an asterisk (*). Data that does not apply or is zero, is reflected with a dash (-). Plan reviews conducted by DHS Public Pool Program are noted by a triple asterisk (***).

Statewide Licensed Facility Count - Food Service Program

County	Food	Food	Food	Food	Food	Mobile	Mobile	Mobile	Mobile	Commis.	Whse.	Vend.	Temp	TOTAL
	0-15	16-50	51-150	150+	Lim.	1	2	3	4				Rest.	
Baker	12	17	24	3	3	1	0	3	4	0	1	0	44	112
Benton	30	57	85	20	2	0	0	12	2	3	1	3	331	546
Clackamas	171	289	292	94	16	2	4	39	35	12	7	9	642	1,612
Clatsop	72	95	81	7	10	1	4	6	8	2	0	0	212	498
Columbia	20	32	37	5	3	0	0	4	1	1	2	0	199	304
Coos	34	70	76	5	5	0	0	11	10	3	3	1	277	495
Crook	13	18	14	5	2	0	0	3	2	4	4	2	71	138
Curry	32	45	28	0	5	0	0	0	9	1	0	1	95	216
Deschutes	96	209	160	63	2	3	0	75	11	24	10	2	610	1,265
Douglas	61	109	116	15	6	*	*	26	15	4	4	2	480	838
Gilliam	1	6	1	2	0	0	0	0	1	0	0	0	7	18
Grant	5	13	9	0	1	0	0	0	2	0	0	0	9	39
Harney	5	15	11	0	2	0	0	5	5	0	0	0	15	58
Hood River	17	30	32	9	0	0	0	1	12	1	2	1	114	219
Jackson	128	190	233	44	34	0	3	40	49	13	13	2	372	1,121
Jefferson	12	19	18	0	2	0	0	2	6	1	0	1	43	104
Josephine	56	68	68	16	9	1	1	4	9	1	2	2	412	649
Klamath	34	58	64	23	8	0	0	8	12	1	7	1	297	513
Lake	2	20	10	0	0	1	0	3	2	0	0	0	22	60
Lane	169	355	345	65	5	0	0	0	138	12	23	4	1,090	2,206
Lincoln	65	101	83	15	15	0	0	2	3	1	2	0	154	441
Linn	40	85	96	24	2	1	0	19	7	1	5	3	242	525
Malheur	15	29	44	5	2	0	0	3	7	2	0	0	96	203
Marion	161	259	262	66	12	3	15	57	53	13	3	5	894	1,803
Morrow	5	9	6	0	1	0	0	2	3	1	0	2	22	51
Multnomah	549	1,184	969	232	28	9	7	194	227	55	58	12	1,743	5,267
Polk	27	42	42	9	4	1	0	7	1	0	0	2	154	289
Sherman	1	6	3	0	0	0	0	0	1	0	0	0	5	16
Tillamook	20	47	39	6	2	1	0	11	3	1	7	0	184	321
Umatilla	21	51	73	7	5	1	6	6	17	2	2	3	223	417
Union	18	22	29	3	7	2	0	4	4	0	0	0	73	162
Wallowa	*	*	*	*	*	*	*	*	*	*	*	*	*	*
Wasco	20	30	29	4	1	0	0	2	3	1	2	1	81	174
Washington	186	434	393	131	4	1	2	39	32	17	2	9	626	1,876
Wheeler	0	6	2	0	0	0	0	1	0	1	0	0	7	17
Yamhill	44	73	67	16	3	2	1	24	7	8	3	2	241	491
TOTALS	2,142	4,093	3,841	894	201	30	43	613	701	186	163	70	10,087	23,064

Statewide Licensed Facility Count - Pool and Tourist Programs

	1st	1st	Add.	Add.	1st	1st	Add.	Add.					
County	Pool	Pool	Pool	Pool	Spa	Spa	Spa	Spa	Travel.	B&B	RV	Org.	TOTAL
	Yr Rnd	Seas.	Accom.		Park	Camp							
Baker	3	4	1	0	3	0	0	0	17	3	13	0	44
Benton	11	31	3	10	3	2	9	3	11	2	4	2	91
Clackamas	47	198	9	22	53	2	43	12	44	1	10	24	465
Clatsop	30	9	4	1	6	2	27	3	105	9	15	2	213
Columbia	3	5	0	1	2	0	0	0	9	4	11	3	38
Coos	6	2	2	0	5	0	8	0	112	5	40	3	183
Crook	3	7	1	3	1	2	2	0	8	0	8	3	38
Curry	4	6	1	0	3	2	6	1	39	3	58	2	125
Deschutes	28	56	12	55	22	3	55	20	71	6	18	1	347
Douglas	25	*	11	*	1	1	10	2	52	1	59	4	166
Gilliam	0	2	0	0	0	0	0	0	2	0	2	0	6
Grant	1	3	0	0	1	1	0	0	16	3	8	1	34
Harney	3	2	0	0	4	0	1	0	17	2	11	1	41
Hood River	2	2	1	1	3	1	5	1	29	12	3	1	61
Jackson	32	105	1	20	18	0	30	5	138	30	34	7	420
Jefferson	3	6	1	1	2	2	0	0	21	1	13	4	54
Josephine	5	17	1	3	6	3	2	2	36	3	21	1	100
Klamath	10	15	1	0	2	1	6	2	54	2	34	6	133
Lake	3	1	*	*	1	*	*	*	15	2	16	1	39
Lane	65	131	0	0	103	13	0	0	113	13	71	13	522
Lincoln	49	12	5	1	11	4	50	3	124	8	46	3	316
Linn	4	15	9	0	2	0	10	2	17	2	12	7	80
Malheur	6	6	1	0	7	0	0	0	17	0	13	1	51
Marion	36	109	4	9	3	0	31	3	37	1	24	12	269
Morrow	0	6	0	0	0	3	0	0	5	0	0	0	14
Multnomah	100	279	10	7	145	11	13	1	159	9	11	8	753
Polk	4	14	3	1	3	0	1	0	3	3	9	3	44
Sherman	0	1	0	0	0	0	0	0	8	0	6	0	15
Tillamook	12	3	0	1	0	0	8	2	60	4	33	7	130
Umatilla	3	22	8	1	1	2	2	3	31	24	2	5	104
Union	5	7	1	1	0	0	6	2	16	1	4	5	48
Wallowa	*	*	*	*	*	*	*	*	*	*	*	*	*
Wasco	2	10	0	0	2	0	3	0	15	1	5	3	41
Washington	53	222	21	150	107	18	52	13	49	1	7	5	698
Wheeler	0	0	0	0	0	0	0	0	6	2	3	1	12
Yamhill	9	12	2	1	2	1	8	0	17	15	6	3	76
TOTALS	567	1,320	113	289	522	74	388	80	1,473	173	630	142	5,771

Food Program-Licensed Facility Inspections

	Food ServiceFu	ll Service	1	1	Bed and Breakfast					
County	Restaurant	Required	Percent	Reinspections	B&B	Required	Percent	Reinspections		
	Inspections	Inspections	Inspections	Conducted	Inspections	Inspections	Inspections	Conducted		
	Conducted		Completed		Conducted		Completed			
Baker	95	95	100%	1	3	3	100%	0		
Benton	392	385	100%	71	2	2	100%	0		
Clackamas	1,716	1,658	100%	135	1	1	100%	0		
Clatsop	500	510	98%	19	9	9	100%	0		
Columbia	179	188	95%	19	5	4	100%	0		
Coos	404	370	100%	193	4	5	80%	1		
Crook	93	100	93%	3	-	-	-	-		
Curry	198	200	99%	25	3	3	100%	0		
Deschutes	940	972	97%	141	5	6	83%	0		
Douglas	633	602	100%	58	1	1	100%	0		
Gilliam	20	20	100%	10	-	-	-	-		
Grant	54	54	100%	5	3	3	100%	0		
Harney	63	62	100%	2	2	2	100%	0		
Hood River	194	174	100%	130	12	19	63%	3		
Jackson	1,175	1,177	100%	94	30	30	100%	3		
Jefferson	85	93	91%	18	1	1	100%	0		
Josephine	407	401	100%	37	5	4	100%	0		
Klamath	390	355	100%	125	4	4	100%	0		
Lake	14	64	22%	*	0	2	0%	*		
Lane	1,893	1,859	100%	235	14	13	100%	0		
Lincoln	539	525	100%	41	9	8	100%	0		
Linn	479	506	95%	170	1	1	100%	0		
Malheur	182	184	99%	6	-	-	-	-		
Marion	1,473	1,484	99%	102	2	2	100%	0		
Morrow	46	40	100%	5	-	-	-	-		
Multnomah	5,633	5,839	96%	799	9	9	100%	0		
Polk	243	237	100%	19	3	3	100%	0		
Sherman	20	20	100%	9	-	-	-	-		
Tillamook	230	222	100%	62	4	4	100%	0		
Umatilla	324	301	100%	42	2	3	67%	0		
Union	140	144	97%	12	2	2	100%	0		
Wallowa	*	*	*	*	*	*	*	*		
Wasco	165	163	100%	54	2	1	100%	0		
Washington	2,369	2,273	100%	693	1	1	100%	0		
Wheeler	16	16	100%	1	2	2	100%	0		
Yamhill	307	366	84%	14	8	15	53%	0		
TOTALS	21,611	21,659	100%	3,350	149	163	91%	7		

Food Program-Licensed Facility Inspections

	Mobile Food Uni	t						
County	Inspections Conducted	Required Inspections	Percent Inspections Completed	Reinsp Conducted	Inspections Conducted	Required Inspections	Percent Inspections Completed	Reinsp Conducted
Baker	13	13	100%	0	-	-	-	-
Benton	21	20	100%	1	3	3	100%	0
Clackamas	158	154	100%	6	24	22	100%	0
Clatsop	44	38	100%	1	2	2	100%	0
Columbia	8	10	80%	0	1	2	50%	0
Coos	45	40	100%	3	4	4	100%	0
Crook	8	10	80%	0	2	6	33%	0
Curry	11	11	100%	0	2	2	100%	0
Deschutes	122	128	95%	3	26	32	81%	0
Douglas	101	82	100%	2	8	8	100%	0
Gilliam	1	1	100%	0	-	-	-	-
Grant	3	4	75%	0	-	-	-	-
Harney	23	20	100%	3	-	-	-	-
Hood River	27	24	100%	2	3	2	100%	0
Jackson	158	165	96%	7	20	20	100%	0
Jefferson	11	12	92%	1	1	1	100%	0
Josephine	30	27	100%	1	-	-	-	-
Klamath	61	39	100%	10	2	2	100%	0
Lake	6	12	50%		-	-	-	-
Lane	254	256	99%	7	22	24	92%	0
Lincoln	-	-	-	-	2	2	100%	
Linn	44	47	94%	7	1	1	100%	0
Malheur	12	14	86%	0	4	4	100%	0
Marion	206	206	100%	9	26	26	100%	2
Morrow	11	9	100%	3	2	2	100%	0
Multnomah	789	839	94%	67	114	110	100%	2
Polk	18	18	100%	0	-	-	-	-
Sherman	2	2	100%	0	-	-	-	-
Tillamook	31	28	100%	6	1	1	100%	0
Umatilla	55	51	100%	2	2	3	67%	0
Union	20	20	100%	1	-	-	-	-
Wallowa	*	*	*	*	*	*	*	*
Wasco	9	9	100%	2	3	2	100%	*
Washington	165	147	100%	31	44	34	100%	12
Wheeler	3	2	100%	0	2	2	100%	0
Yamhill	35	60	58%	1	6	8	75%	0
TOTALS	2,505	2,518	99%	176	327	325	101%	16

Food Program-Licensed Facility Inspections

	Warehouse				Vending					
County	Inspections	Required	Percent	Reinsp	Inspections	Required	Percent	Reinsp		
	Conducted	Inspections	Inspections	Conducted	Conducted	Inspections	Inspections	Conducted		
			Completed				Completed			
Baker	2	2	100%	0	-	-	-	-		
Benton	2	2	100%	0	5	5	100%	0		
Clackamas	12	14	86%	0	19	18	100%	0		
Clatsop	-	-	-	-	-	-	-	-		
Columbia	2	4	50%	0	-	-	-	-		
Coos	4	4	100%	0	2	2	100%	0		
Crook	6	6	100%	0	1	4	25%	0		
Curry	-	-	-	-	2	2	100%	0		
Deschutes	16	19	84%	0	3	4	75%	0		
Douglas	8	8	100%	0	4	4	100%	0		
Gilliam	-	-	-	-	-	-	-	-		
Grant	-	-	-	-	-	-	-	-		
Harney	-	-	-	-	-	-	-	-		
Hood River	2	4	50%	0	1	2	50%	0		
Jackson	25	25	100%	0	4	4	100%	0		
Jefferson	-	-	-	-	1	2	50%	0		
Josephine	4	2	200%	0	5	4	100%	0		
Klamath	11	11	100%	1	3	2	100%	0		
Lake	-	-	-	-	-	-	-	-		
Lane	35	44	80%	0	8	8	100%	0		
Lincoln	6	4	100%	0	-	-	-	-		
Linn	6	6	100%	0	7	6	100%	0		
Malheur	-	-	-	-	-	-	-	-		
Marion	5	5	100%	0	10	10	100%	0		
Morrow	-	-	-	-	4	4	100%	0		
Multnomah	95	101	94%	3	24	25	96%	0		
Polk	-	-	-	-	5	4	100%	0		
Sherman	-	-	-	-	-	-	-	-		
Tillamook	13	14	93%	0	-	-	-	-		
Umatilla	0	3	0%	0	4	4	100%	0		
Union	-	-	-	-	-	-	-	-		
Wallowa	*	*	*	*	*	*	*	*		
Wasco	5	4	100%	2	2	2	100%	0		
Washington	8	4	100%	0	16	17	94%	0		
Wheeler	-	-	-	-	-	-	-	-		
Yamhill	4	6	67%	0	2	4	50%	0		
TOTALS	271	292	93%	6	132	137	96%	0		

Food Program-Licensing Fees

	Full Service Rest	aurants						
County	0-15	16-50	51-150	151+	Limited	B&B	Commissary	Warehouse
	seats	seats	seats	seats	Service			
Baker	\$405.00	\$457.00	\$520.00	\$578.00	\$231.00	\$174.00	\$289.00	\$116.00
Benton	\$486.00	\$554.00	\$621.00	\$756.00	\$423.00	\$257.00	216-297	\$203.00
Clackamas	\$441.00	\$498.00	\$567.00	\$630.00	\$252.00	\$189.00	\$315.00	\$113.00
Clatsop	\$440.00	\$495.00	\$565.00	\$630.00	\$250.00	\$185.00	\$315.00	\$125.00
Columbia	\$374.00	\$425.00	\$491.00	\$546.00	\$231.00	\$165.00	\$241.00	\$118.00
Coos	\$446.00	\$551.00	\$635.00	\$684.00	\$284.00	\$285.00	\$290.00	\$119.00
Crook	\$395.00	\$445.00	\$510.00	\$550.00	\$215.00	\$200.00	\$265.00	\$105.00
Curry	\$813.00	\$958.00	\$1,103.00	\$1103+\$6/seat	\$544.00	\$300.00	\$485.00	\$328.00
Deschutes	\$645.00	\$700.00	\$830.00	\$930.00	\$540.00	\$375.00	\$250.00	\$200.00
Douglas	\$385.00	\$413.00	\$450.00	\$500.00	\$220.00	\$220.00	\$250.00	\$100.00
Gilliam	\$440.00	\$495.00	\$565.00	\$630.00	\$250.00	\$190.00	\$315.00	\$126.00
Grant	\$367.50	\$414.75	\$472.50	\$525.00	\$210.00	\$157.50	\$262.50	\$105.00
Harney	\$367.50	\$414.75	\$472.50	\$525.00	\$210.00	\$157.50	\$262.50	\$105.00
Hood River	\$405.00	\$457.00	\$520.00	\$578.00	\$235.00	\$175.00	\$265.00	\$115.00
Jackson	\$510.00	\$580.00	\$645.00	\$725.00	\$405.00	\$215.00	\$315.00	\$345.00
Jefferson	\$440.00	\$505.00	\$575.00	\$635.00	\$255.00	\$237.00	\$320.00	\$127.00
Josephine	\$450.00	\$514.00	\$576.00	\$702.00	\$375.00	\$189.00	\$315.00	\$187.00
Klamath	\$439.00	\$495.00	\$564.00	\$627.00	\$250.00	\$188.00	\$312.00	\$125.00
Lake	\$367.50	\$414.75	\$472.50	\$525.00	\$210.00	\$157.50	\$262.50	\$105.00
Lane	\$510.00	\$560.00	\$645.00	\$745.00	\$250.00	\$209.00	\$205.00	\$105.00
Lincoln	\$430.00	\$464.00	\$552.00	\$622.00	\$192.00	\$161.00	\$313.00	\$90.00
Linn	\$435.00	\$525.00	\$575.00	\$635.00	\$190.00	\$190.00	\$380.00	\$190.00
Malheur	\$405.00	\$457.00	\$520.00	\$578.00	\$231.00	\$174.00	\$289.00	\$116.00
Marion	\$381.00	\$430.00	\$490.00	\$545.00	\$218.00	\$163.00	\$299.00	\$126.00
Morrow	\$405.00	\$455.00	\$520.00	\$575.00	\$230.00	\$175.00	\$290.00	\$115.00
Multnomah	\$475.00	\$535.00	\$590.00	\$705.00	\$375.00	\$190.00	\$345.00	\$260.00
Polk	\$367.50	\$414.75	\$472.50	\$525.00	\$210.00	\$95.00	\$260.00	\$130.00
Sherman	\$440.00	\$495.00	\$565.00	\$630.00	\$250.00	\$190.00	\$315.00	\$126.00
Tillamook	\$454.25	\$517.50	\$586.50	\$644.00	\$258.75	\$345.00	\$207.00	\$143.75
Umatilla	\$405.00	\$455.00	\$520.00	\$575.00	\$230.00	\$175.00	\$290.00	\$115.00
Union	\$422.63	\$476.96	\$543.38	\$603.75	\$241.50	\$181.13	\$301.88	\$120.75
Wallowa	\$367.50	\$414.75	\$472.50	\$525.00	\$210.00	\$157.50	\$262.50	\$105.00
Wasco	\$440.00	\$495.00	\$565.00	\$630.00	\$250.00	\$190.00	\$315.00	\$126.00
Washington	\$497.37	\$556.84	\$616.31	\$735.25	\$351.66	\$274.35	\$428.19	\$309.25
Wheeler	\$420.00	\$483.00	\$546.00	\$604.00	\$242.00	\$184.00	\$305.00	\$121.00
Yamhill	\$510.00	\$575.00	\$655.00	\$727.00	\$291.00	\$217.00	\$291.00	\$134.00

Food Program-Licensing Fees

	Mobile Food Unit				Temporary Restaurant		
County	Class I	Class II	Class III	Class IV	Benevolent	For	Two + Day
					(Admin. Fee)	Profit	Event
Baker	\$145.00	\$145.00	\$145.00	\$145.00	\$0.00	\$41.00	\$59.00
Benton	\$203.00	\$203.00	\$203.00	\$223.00	\$68.00	\$122.00	\$146.00
Clackamas	\$157.00	\$254.00	\$271.00	\$283.00	\$0.00	\$118.00	na
Clatsop	\$155.00	\$155.00	\$155.00	\$155.00	\$0.00	\$45.00	\$60.00
Columbia	\$144.00	\$147.00	\$159.00	\$176.00	\$29.00	\$69.00	\$77.00
Coos	\$165.00	\$165.00	\$219.00	\$219.00	\$0.00	\$118.00	\$118.00
Crook	\$155.00	\$155.00	\$155.00	\$155.00	\$5.00	\$40.00	\$55.00
Curry	\$378.00	\$378.00	\$378.00	\$813.00	\$60.00	\$210.00	-
Deschutes	\$215.00	\$240.00	\$300.00	\$345.00	\$40.00	\$125.00	\$125.00
Douglas	\$165.00	\$165.00	\$165.00	\$165.00	\$10.00	\$66.00	\$66.00
Gilliam	\$155.00	\$155.00	\$155.00	\$155.00	*	\$40.00	\$60.00
Grant	\$131.50	\$131.50	\$131.50	\$131.50	\$0.00	\$36.75	\$52.50
Harney	\$131.50	\$131.50	\$131.50	\$131.50	\$0.00	\$36.75	\$52.50
Hood River	\$160.00	\$160.00	\$160.00	\$160.00	\$11.00	\$75.00	\$75.00
Jackson	\$335.00	\$335.00	\$440.00	\$440.00	\$12.00	\$90.00	\$140.00
Jefferson	\$139.00	\$139.00	\$139.00	\$139.00	\$0.00	\$115.00	\$115.00
Josephine	\$187.00	\$187.00	\$187.00	\$187.00	\$15.00	\$60.00	\$75.00
Klamath	\$158.00	\$158.00	\$158.00	\$158.00	\$30.00	\$89.00	\$89.00
Lake	\$131.50	\$131.50	\$131.50	\$131.50	\$0.00	\$36.75	\$52.50
Lane	\$205.00	\$205.00	\$205.00	\$205.00	\$20.00	\$105.00	\$105.00
Lincoln	\$119.00	\$119.00	\$119.00	\$119.00	\$0.00	\$69.00	\$89.00
Linn	\$190.00	\$190.00	\$310.00	\$435.00	\$10.00	\$90-\$130	\$90-\$130
Malheur	\$145.00	\$145.00	\$145.00	\$145.00	\$0.00	\$41.00	\$59.00
Marion	\$179.00	\$179.00	\$179.00	\$179.00	\$91.00	\$114.00	\$114.00
Morrow	\$145.00	\$145.00	\$145.00	\$145.00	\$25.00	\$40.00	\$55.00
Multnomah	\$315.00	\$315.00	\$315.00	\$315.00	\$50.00	\$120.00	\$160.00
Polk	\$150.00	\$150.00	\$150.00	\$150.00	\$15.00	\$44.00	\$44.00
Sherman	\$155.00	\$155.00	\$155.00	\$155.00	*	\$40.00	\$60.00
Tillamook	\$208.73	\$208.73	\$208.73	\$208.73	\$0.00	\$95.00	\$95.00
Umatilla	\$145.00	\$145.00	\$145.00	\$145.00	\$25.00	\$40.00	\$55.00
Union	\$151.23	\$151.23	\$151.23	\$151.23	\$0.00	\$43.00	\$61.00
Wallowa	\$131.50	\$131.50	\$131.50	\$131.50	*	\$36.75	\$52.50
Wasco	\$155.00	\$155.00	\$155.00	\$155.00	*	\$40.00	\$60.00
Washington	\$378.42	\$378.42	\$437.90	\$497.37	\$35.54	\$163.55	\$163.55-\$735.25
Wheeler	\$132.00	\$132.00	\$132.00	\$132.00	*	\$110.00	\$110.00
Yamhill	\$214.00	\$214.00	\$246.00	\$270.00	\$30.00	\$131.25	\$131.25

Food Program-Licensing Fees

	Vending											
County	1-10	11-20	21-30	31-40	41-50	51-75	76-100	101-250	251-500	501-750	751-1000	1001-1500
	units	units	units	units	units	units						
Baker	*	-	-	-	-	-	-	-	-	-	-	-
Benton	\$141.00	\$169.00	\$212.00	\$282.00	\$338.00	-	-	-	-	-	-	-
Clackamas	\$31.00	\$64.00	\$95.00	\$126.00	\$157.00	\$190.00	\$252.00	\$441.00	\$693.00	\$946.00	\$1,159.00	\$1,512.00
Clatsop	\$26.25	\$52.50	\$78.75	\$105.00	\$131.25	\$157.50	\$210.00	\$367.50	\$577.50	\$787.50	-	-
Columbia	\$60.00	\$101.00	-	-	-	-	-	-	-	-	-	-
Coos	\$64	\$96	\$128	\$159	\$191	\$227	\$263	\$418	\$657	\$897	\$1,099	NA
Crook	\$25.00	\$50.00	\$75.00	\$100.00	\$125.00	-	-	-	-	-	-	-
Curry	\$261.00	\$404.00	\$530.00	\$600.00	\$675.00	\$725.00	\$781.00	\$1,323.00	-	-	-	-
Deschutes	\$120.00	\$160.00	\$200.00	\$240.00	\$280.00	-	-	-	-	-	-	-
Douglas	\$110.00	\$110.00	\$110.00	\$110.00	\$220.00	\$220.00	\$275.00	\$375.00	\$575.00	-	-	-
Gilliam	\$35.00	\$65.00	\$95.00	\$125.00	\$155.00	\$190.00	\$250.00	\$440.00	\$695.00	\$945.00	\$1,160.00	\$1,510.00
Grant	\$26.25	\$52.50	\$78.75	\$105.00	\$131.25	\$157.50	\$210.00	\$367.50	\$577.50	\$787.50	-	-
Harney	\$26.25	\$52.50	\$78.75	\$105.00	\$131.25	\$157.50	\$210.00	\$367.50	\$577.50	\$787.50	-	-
Hood River	\$32.00	\$58.00	\$90.00	\$115.00	\$147.00	\$174.00	\$231.00	\$405.00	\$635.00	\$866.00	-	-
Jackson	\$380.00	\$380.00	\$380.00	\$380.00	\$420.00	\$420.00	\$490.00	\$490.00	\$490.00	\$490.00	\$490.00	\$490.00
Jefferson	\$78.00	\$88.00	\$105.00	-	-	-	-	-	-	-	-	-
Josephine	\$125.00	\$150.00	\$187.00	\$250.00	\$300.00	\$300.00	\$300.00	\$350.00	\$550.00	\$750.00	-	-
Klamath	\$102.00	\$202.00	\$303.00	\$405.00	\$505.00	\$607.00	\$811.00	\$1,423.00	\$1,911.00	\$2,164.00	-	-
Lake	\$26.50	\$52.50	\$78.31	\$105.00	\$131.25	-	-	-	-	-	-	-
Lane	\$75.00	\$85.00	\$120.00	\$130.00	\$155.00	\$195.00	\$250.00	\$440.00	\$665.00	\$905.00	-	-
Lincoln	\$32.00	-	-	-	-	-	-	-	-	-	-	-
Linn	\$125.00	\$180.00	\$220.00	\$265.00	\$315.00	\$375.00	\$420.00	-	-	-	-	-
Malheur	*	-	-	-	-	-	-	-	-	-	-	-
Marion	\$30.00	\$59.00	\$90.00	\$120.00	\$149.00	\$179.00	\$240.00	\$419.00	\$659.00	\$898.00	\$1,103.00	\$1,438.00
Morrow	\$30.00	\$60.00	\$85.00	\$115.00	\$140.00	\$170.00	\$230.00	\$400.00	\$635.00	\$865.00	\$1,060.00	\$1,385.00
Multnomah	\$325.00	\$395.00	\$460.00	\$575.00	\$665.00	\$905.00	\$1,145.00	\$1,625.00	\$2,105.00	\$2,615.00	\$3,065.00	\$3,550.00
Polk	\$30.00	\$57.00	\$86.00	\$115.00	\$145.00	\$170.00	-	-	-	-	-	-
Sherman	\$35.00	\$65.00	\$95.00	\$125.00	\$155.00	\$190.00	\$250.00	\$440.00	\$695.00	\$945.00	\$1,160.00	\$1,510.00
Tillamook	-	-	-	-	-	-	-	-	-	-	-	-
Umatilla	\$30.00	\$60.00	\$85.00	\$115.00	\$140.00	\$170.00	\$230.00	\$400.00	\$635.00	\$865.00	\$1,060.00	\$1,385.00
Union	\$52.50	\$78.75	\$105.00	\$131.25	\$157.50	\$210.00	\$367.50	\$577.50	\$787.50	-	-	-
Wallowa	\$26.25	\$52.50	\$78.75	\$105.00	\$131.25	\$157.50	\$210.00	\$367.50	\$577.50	\$787.50	-	-
Wasco	\$35.00	\$65.00	\$95.00	\$125.00	\$155.00	\$190.00	\$250.00	\$440.00	\$695.00	\$945.00	\$1,160.00	\$1,510.00
Washington	\$309.25	\$428.19	\$547.14	\$666.08	\$785.02	\$903.96	\$1,022.91	\$1,141.85	\$1,260.79	\$1,379.74	\$1,498.68	\$1,617.62
Wheeler	\$74.00	\$84.00	\$100.00	-	-	-	-	-	-	-	-	-
Yamhill	\$229.00	*	*	*	*	\$323.00	*	*	*	*	*	*

Food Program-Plan Review Fees

County	Full	Limited	Remodel	Mobile	Commissary	Warehouse
	Service	Service		Unit		
Baker	\$275	\$83	\$110	\$83	\$138	\$75
Benton	\$353	*	\$212	\$141	\$141	\$141
Clackamas	297-534	\$297	\$297	178-295	\$297	\$118
Clatsop	\$160	\$100	\$120	\$100	\$160	\$70
Columbia	\$268	\$114	\$137	\$132	\$171	\$84
Coos	\$260	\$150	\$195	\$179	\$200	\$50
Crook	\$275	\$100	\$125	\$100	\$125	\$50
Curry	\$567.00	\$567.00	\$567.00	\$567.00	\$567.00	\$567.00
Deschutes	\$500	\$500	\$300	\$215-400	\$200	\$0
Douglas	\$60	\$75	\$100	\$75	\$75	\$75
Gilliam	\$300	\$90	\$120	\$90	\$150	\$60
Grant	\$250	\$75	\$100	\$75	\$125	\$50
Harney	\$250	\$75	\$100	\$75	\$125	\$50
Hood River	\$265	\$115	\$115	\$115	\$115	\$58
Jackson	\$405	\$405	\$245	\$265	\$265	\$180
Jefferson	\$331	\$110	\$166	\$110	\$166	\$110
Josephine	\$300	\$90	\$187	\$90	\$150	\$60
Klamath	\$322	\$134	\$180	\$134	\$163	\$90
Lake	\$250.00	\$75.00	\$100.00	\$75.00	\$125.00	\$50.00
Lane	\$185	\$185	\$185	\$185	\$55	\$0
Lincoln	\$309	\$93	\$124	\$93	\$155	\$62
Linn	\$310	\$150	\$150	\$310	\$310	\$90
Malheur	\$275	\$83	\$110	\$83	\$138	\$75
Marion	\$457	\$474	\$285	\$257	\$342	\$212
Morrow	\$275	\$80	\$110	\$80	\$135	\$55
Multnomah	\$375	\$375	\$310	\$290	\$375	\$125/hr
Polk	\$250	\$50	\$100	\$50	\$125	\$50
Sherman	\$300	\$90	\$120	\$90	\$150	\$60
Fillamook	\$250	\$125	\$100	\$125	\$125	\$125
U matilla	\$275	\$80	\$110	\$80	\$135	\$55
Union	\$287.50	\$86.25	\$115.00	\$86.25	\$143.75	\$57.50
Vallowa	\$250	\$75	\$100	\$75	\$125	\$50
Wasco	\$300	\$90	\$120	\$90	\$150	\$60
Washington	\$469-\$623	\$312	\$283-\$312	\$312-\$401	\$469	\$312
Wheeler	\$315	\$242	\$158	\$105	\$158	\$105
Yamhill	\$332	\$132	\$132	\$132	\$332	\$132

Food Program-Risk Factor Summary-Restaurants

County	Unsafe	Inadequate	Improper	Contaminated	Poor
	Sources	Cooking	Holding	Equipment	Personal
			Temperatures		Hygiene
Baker	13	1	20	24	1
Benton	5	4	186	93	18
Clackamas	7	9	497	249	48
Clatsop	4	3	160	108	35
Columbia	3	1	0	19	8
Coos	7	6	320	208	57
Crook	0	0	37	40	5
Curry	3	0	63	45	7
Deschutes	11	6	97	111	56
Douglas	24	4	259	197	60
Gilliam	3	0	5	9	0
Grant	0	0	2	3	1
Harney	0	0	5	4	0
Hood River	24	10	303	196	28
Jackson	12	13	637	252	194
Jefferson	0	3	35	23	2
Josephine	6	3	124	75	13
Klamath	4	15	295	230	63
Lake	0	0	0	0	0
Lane	21	5	468	350	102
Lincoln	152	1	127	186	13
Linn	24	1	325	170	36
Malheur	5	5	45	38	8
Marion	23	9	335	413	177
Morrow	0	0	33	12	0
Multnomah	138	44	1721	1409	665
Polk	8	1	52	51	14
Sherman	1	0	8	10	0
Tillamook	3	5	125	42	7
Umatilla	1	1	133	97	5
Union	1	0	27	62	23
Wallowa	*	*	*	*	*
Wasco	7	1	97	73	11
Washington	70	47	1,203	850	408
Wheeler	0	0	2	2	0
Yamhill	2	0	67	46	45
TOTALS	582	198	7813	5697	2110

Food Program-Risk Factor Summary-Mobile Units

County	Unsafe	Inadequate	Improper	Contaminated	Poor
	Sources	Cooking	Holding	Equip	Personal
			Temps		Hygiene
Baker	1	0	1	1	0
Benton	0	0	2	0	0
Clackamas	0	0	17	3	1
Clatsop	0	0	9	0	2
Columbia	0	0	1	0	0
Coos	1	0	3	4	0
Crook	0	0	2	1	2
Curry	0	0	2	1	0
Deschutes	1	0	11	7	6
Douglas	0	2	11	7	5
Gilliam	0	0	0	0	0
Grant	0	0	0	0	0
Harney	0	0	0	1	1
Hood River	0	0	11	0	2
Jackson	1	0	31	8	3
Jefferson	0	0	0	2	0
Josephine	0	1	4	2	1
Klamath	1	0	15	17	3
Lake	0	0	0	0	0
Lane	0	0	10	13	2
Lincoln	0	0	2	1	0
Linn	0	0	13	0	0
Malheur	0	0	1	0	0
Marion	2	0	37	13	12
Morrow	0	0	6	1	0
Multnomah	5	2	100	66	30
Polk	0	0	0	0	0
Sherman	0	0	0	0	0
Tillamook	0	0	6	2	0
Umatilla	0	0	12	9	2
Union	1	0	3	3	2
Wallowa	*	*	*	*	*
Wasco	0	0	4	2	0
Washington	2	9	75	52	20
Wheeler	0	0	0	0	0
Yamhill	0	0	3	4	1
TOTALS	15	14	392	220	95

Food Program-General Information

	Enforcement			Foodborne Illness	(FBI)			
County	Failure to	Summary	Voluntary	Total	FBI	FBI	FBI	Number
	Comply	Closure	Closures	Food	Complaints	Outbreaks	Outbreaks	of
	Notices	Notices		Complaints		Investigated	Confirmed	Cases
Baker	0	0	3	1	0	0	0	0
Benton	2	1	2	46	30	1	0	0
Clackamas	1	2	7	30	58	0	0	0
Clatsop	0	0	0	21	10	0	0	0
Columbia	0	0	0	6	4	0	0	0
Coos	2	0	2	6	12	0	0	0
Crook	0	0	0	1	4	1	1	40
Curry	0	0	0	2	2	0	0	0
Deschutes	8	0	0	220	118	0	0	0
Douglas	4	0	0	2	5	2	1	1
Gilliam	1	0	1	2	0	0	0	0
Grant	0	0	0	2	1	0	0	0
Harney	0	0	0	0	0	0	0	0
Hood River	7	2	0	23	8	0	0	0
Jackson	2	0	0	134	40	0	0	0
Jefferson	0	0	0	4	5	1	0	0
Josephine	3	0	1	18	11	11	0	0
Klamath	2	1	1	40	27	0	0	0
Lake	0	0	0	7	0	0	0	0
Lane	6	1	2	152	96	2	0	0
Lincoln	0	0	0	30	10	2	2	47
Linn	3	1	0	33	7	*	*	*
Malheur	0	0	3	6	0	0	0	0
Marion	14	1	8	224	85	3	1	10
Morrow	0	0	0		1	0	0	0
Multnomah	24	3	10	257	167	14	6	7
Polk	2	0	0	8	4	0	0	0
Sherman	0	0	0	0	0	0	0	0
Tillamook	1	0	1	36	15	0	0	0
Umatilla	2	1	0	18	4	2	0	0
Union	0	0	0	2	0	0	0	2
Wallowa	*	*	*	*	*	*	*	*
Wasco	2	0	2	0	2	0	0	0
Washington	25	16	0	194	114	4	0	0
Wheeler	0	0	0	0	0	0	0	0
Yamhill	1	0	0	17	5	1	0	0
TOTALS	112	29	43	1542	845	44	11	107

Food Program-Food Handler Information

62

			Food Ha	ndler T	raining	g Forma	t			Food Mar	ood Manager	
County	# Cards	# Cards	Manual	Video	DHS	Other	Internet	Computer	EHS	Training	# Managers	
	Issued Onsite	Issued Online			Slides	Slides	Testing	Testing	Present	Offered	Trained	
Baker	0	172					Y			Ν	0	
Benton	300	1456	Y	Y			Y			Y	28	
Clackamas	359	5,433	Y	Y			Y		Y	N	0	
Clatsop	285	600	Y	Y			Y		Y	N	0	
Columbia	207	676	Y				Y			N	0	
Coos	323	938		Y			Y		Y	Y	25	
Crook	73	291	Y				Y			N	0	
Curry	278	210	Y	Y	Y		Y		Y	N	0	
Deschutes	217	3,126			Y			Y	Y	N	0	
Douglas	398	1,613	Y	Y			Y		Y	N	0	
Gilliam	0	0								N	0	
Grant	16	0	Y				Y		Y	N	0	
Harney	45	0	Y				Y		Y	N	0	
Hood River	141	485			Y	Y	Y		Y	N	0	
Jackson	1,234	3,771	Y				Y			Y	49	
Jefferson	171	254	Y				Y			N	0	
Josephine	400	1,138	Y							N	0	
Klamath	149	0	Y		Y				Y	N	0	
Lake	28	0	Y			Y			Y	N	0	
Lane	1,557	28,939	Y				Y			Y	74	
Lincoln	293	992	Y			Y			Y	N	0	
Linn	133	1,675	Y				Y			N	0	
Malheur	*	280								N	0	
Marion	535	4,519	Y			Y			Y	Y	47	
Morrow	40	0			Y				Y	N	0	
Multnomah	3,781	9,621	Y	Y		Y	Y			N	0	
Polk	131	1,021	Y		Y		Y			N	0	
Sherman	0	0								N	0	
Tillamook	114	441		Y		Y				*	*	
Umatilla	522	1,008			Y		Y			*	*	
Union	54	0	Y		Y				Y	N	0	
Wallowa	*	0			ł					*	*	
Wasco	100	384			Y				Y	N	0	
Washington	2,069	0	Y	Y	ł	Y				Y	0	
Wheeler	2	0	Y				Y			N	0	
Yamhill	152	1,539	Y		Y	Y	Y	Y	Y	Y	0	
COUNTY TOTALS	14,107	70,582	By Mail:	1	1			I	I	1	223	
OREF CLASSES	0	19847	1851								-	
TOTALS	14,107	90,429	1,851							Total=	106,387	

Tourist Program-Licensed Facility Inspections

Pool/Spa

County	Inspections	Required	Percent	Reinsp	Closures	Inspections	Required	Percent
	Conducted	Inspections	Inspections	Conducted		Conducted	Inspections	Inspections
	Conducted	Inspections	Completed	Conducted		Conducted	Inspections	Completed
Daltan	18	18	100%	1	0		-	-
Baker	-				*	-		
Benton	98	98	100%	10		2	2	100%
Clackamas	559	541	100%	62	103	24	24	100%
Clatsop	156	153	102%	1	2	2	2	100%
Columbia	16	16	100%	2	1	4	3	100%
Coos	42	44	95%	2	3	5	5	100%
Crook	27	25	100%	0	0	2	3	67%
Curry	35	36	97%	0	0	2	2	100%
Deschutes	358	358	100%	16	21	0	1	0%
Douglas	2	2	100%	0	*	5	5	100%
Gilliam	2	2	100%	0	0	-	-	-
Grant	8	8	100%	3	2	1	1	100%
Harney	18	18	100%	1	1	1	1	100%
Hood River	31	27	100%	10	6	2	1	100%
Jackson	240	291	82%	4	28	7	7	100%
Jefferson	21	19	100%	3	3	4	4	100%
Josephine	34	54	63%	3	1	1	1	100%
Klamath	64	58	100%	6	6	6	6	100%
Lake	2	4	50%	*	*	1	1	100%
Lane	436	493	88%	9	5	13	13	100%
Lincoln	255	248	103%	15	15	6	3	100%
Linn	40	41	98%	9	7	6	7	86%
Malheur	33	33	100%	0	0	1	1	100%
Marion	271	271	100%	31	31	14	14	100%
Morrow	9	9	100%	*	*	_	_	_
Multnomah	860	832	100%	313	91	8	8	100%
Polk	37	37	100%	0	1	3	3	100%
Sherman	1	1	100%	0	1	-	-	-
Tillamook	47	46	100%	12	7	7	7	100%
Umatilla	57	56	100%	3	*	5	5	100%
Union	34	34	100%	3	2	3	5	60%
	*	*	*	*	*	3	*	*
Wallowa								
Wasco	23	23	100%	2	8	3	3	100%
Washington	875	846	100%	216	23	11	7	100%
Wheeler	0	-	-	-	-	1	1	100%
Yamhill TOTALS	56 4,765	54 4,796	100% 99%	2 739	2 370	2 152	3 149	67% 100%

Tourist Program-Licensed Facility Inspections

Traveler's Accommodation

Recreational Park

County	Traveler's Accommod	Required	Percent	Recreational Park Inspections	Required	Percent
County	Conducted	_		_	_	
	Conducted	Inspections	Inspections	Conducted	Inspections	Inspections
			Completed			Completed
Baker	13	12	100%	21	21	100%
Benton	11	11	100%	7	7	100%
Clackamas	43	44	98%	19	19	100%
Clatsop	62	52	100%	28	29	97%
Columbia	9	9	100%	20	22	91%
Coos	115	112	100%	79	80	99%
Crook	9	4	100%	13	13	100%
Curry	38	38	100%	115	115	100%
Deschutes	46	52	88%	18	18	100%
Douglas	23	26	88%	122	115	100%
Gilliam	2	2	100%	4	4	100%
Grant	8	8	100%	17	16	100%
Harney	5	8	63%	22	22	100%
Hood River	27	14	100%	7	7	100%
Jackson	60	60	100%	63	63	100%
Jefferson	12	11	100%	17	21	81%
Josephine	43	39	100%	28	28	100%
Klamath	34	33	100%	67	67	100%
Lake	5	8	63%	10	31	32%
Lane	75	56	100%	117	120	98%
Lincoln	46	62	74%	96	88	100%
Linn	18	19	95%	21	24	88%
Malheur	13	12	100%	21	21	100%
Marion	81	74	100%	46	45	100%
Morrow	9	9	100%	-	-	-
Multnomah	151	159	95%	22	22	100%
Polk	3	3	100%	18	18	100%
Sherman	8	8	100%	12	12	100%
Tillamook	64	60	100%	68	62	100%
Umatilla	4	62	6%	46	45	100%
Union	8	8	100%	8	8	100%
Wallowa	*	*	*	*	*	*
Wasco	15	15	100%	10	10	100%
Washington	49	49	100%	14	14	100%
Wheeler	5	3	100%	5	5	100%
Yamhill	16	17	94%	12	12	100%
TOTALS	1130	1159	97%	1193	1204	99%

Tourist Program-Licensing Fees

Traveler's Accommodation

County	0-10	11-25	26-50	51-75	76-100	101+	Org
County	units	units	units	units	units	units	Camps
Dalaan	\$88+\$1/unit	\$88+\$1/unit	\$88+\$1/unit	\$88+\$1/unit	\$88+\$1/unit	\$88+\$1/unit	\$88.00
Baker							
Benton	\$257	\$270	\$311	\$351	\$378	\$378+\$4	\$270
Clackamas	\$148	\$177	\$266	\$266	\$266	\$266	118-295
Clatsop	\$80	\$80	\$80	\$80	\$80	\$80	\$80
Columbia	\$110	\$110	\$110	\$130	\$130	\$150	\$80-\$137
Coos	\$154	\$179	\$206	\$241	\$267	\$274+\$1.25	\$374
Crook	\$95	\$95	\$95	\$95	\$95	\$95	\$95
Curry	\$49	\$485	\$573	\$649	\$817	\$817+\$8/unit	\$378
Deschutes	\$135	\$135	\$135	\$135	\$135	\$135	\$135
Douglas	\$110	\$110	\$110	\$110	\$110	\$110	\$110
Gilliam	\$72	\$72	\$72	\$72	\$72	\$72	\$72
Grant	\$60	\$60	\$60	\$60	\$60	\$60	\$60
Harney	\$60	\$60	\$60	\$60	\$60	\$60	\$60
Hood River	\$90	\$90	\$90	\$90	\$90	\$90	\$90
Jackson	\$200	\$200	\$220	\$235	\$255	\$270+\$1.80/unit	\$385
Jefferson	\$139-\$1.30/unit	\$139-\$1.30/unit	\$139-\$1.30/unit	\$139-\$1.30/unit	\$139-\$1.30/unit	\$139-\$1.30/unit	\$192
Josephine	\$125	\$125	\$225	\$262	\$300	\$300	\$125
Klamath	\$158	\$158	\$192	\$272	\$350	350 plus 4	\$287
Lake	\$60.00	\$60.00	\$60.00	\$60.00	\$60.00	\$60.00	\$60.00
Lane	\$190	\$190	\$260	\$260	\$385	\$385+2.85/unit	\$215
Lincoln	74-133	\$133	\$248	\$362	\$462	\$462+2.70/unit	\$74
Linn	\$270	\$270	\$335	\$395	\$455	\$455	\$455
Malheur	\$88+\$1/unit	\$88+\$1/unit	\$88+\$1/unit	\$88+\$1/unit	\$88+\$1/unit	\$88+\$1/unit	\$88.00
Marion	\$189	\$205	\$257	\$371	\$514	\$571	\$320
Morrow	\$65	\$65	\$65	\$65	\$65	\$65	\$65
Multnomah	\$225	\$225	\$255	\$315	\$330	\$330+1/unit	\$325
Polk	\$60+\$2/unit	\$60+\$2/unit	\$60+\$2/unit	\$160+\$1.5/unit	\$160+\$1.5/unit	\$235+\$1/unit	\$150
Sherman	\$72	\$72	\$72	\$72	\$72	\$72	\$72
Tillamook	\$215	\$215	\$300	\$350	\$350	\$465+\$4.5/unit	\$316
Umatilla	\$65	\$65	\$65	\$65	\$65	\$65	\$65
Union	\$69	\$69	\$69	\$69	\$69	\$69	\$69
Wallowa	\$60	\$60	\$60	\$60	\$60	\$60	\$60
Wasco	\$72	\$72	\$72	\$72	\$72	\$72	\$72
Washington	\$112	\$112	\$112	\$169	\$225	\$281+\$2/unit	\$225-\$440
Wheeler	\$132-\$1.25/unit	\$132-\$1.25/unit	\$132-\$1.25/unit	\$132-\$1.25/unit	\$132-\$1.25/unit	\$132-\$1.25/unit	\$183
Yamhill	\$117+\$2.8/unit	\$117+\$2.8/unit	\$117+\$2.8/unit	\$117+\$2.1/unit	\$117+\$2.1/unit	\$117+\$1.6/unit	\$192

Tourist Program-Licensing Fees

	Pool/Spa				RV Park					
County	First	Addit'l	First Seas.	Addit'l Seas.	0-10	11-25	26-50	51-75	76-100	101+
	Pool/Spa	Pool/Spa	Pool/ Spa	Pool/Spa	spaces	spaces	spaces	spaces	spaces	spaces
Baker	\$132	\$132	-	-	\$88+\$2/sp	\$88+\$2/sp	\$88+\$2/sp	\$88+\$1.5/sp	\$88+\$1.5/sp	\$88+\$1/sp
Benton	\$442	\$329	\$302	\$228	\$257	\$270	\$311	\$351	\$378	\$378+\$4/sp
Clackamas	\$354	\$236	\$207	\$148	1-5, \$260	6-9, \$271	10+, \$295	-	-	-
Clatsop	\$130	\$80	\$130	\$80	\$80+\$2.5/sp	\$80+\$2.5/sp	\$80+\$2.5/sp	\$80+\$2/sp	\$80+\$2/sp	\$80+\$1.5/sp
Columbia	\$225	\$145	\$209	\$209	\$98+\$2/sp	\$98+\$2/sp	\$98+\$2/sp	\$200+\$1.5/sp	\$200+\$1.5/sp	\$228+\$1/sp
Coos	\$318	\$179	\$318	\$179	\$198	\$212	\$237	\$263	\$285	\$311+\$1.25
Crook	\$275	\$175	\$190	\$130	\$95+\$2.5	\$95+\$2.5	\$95+\$2.5	\$95+\$1.5	\$95+\$1.5	\$95+\$1
Curry	\$668	\$416	\$668	\$416	\$410	\$485	\$573	\$649	\$817	\$817+\$7/sp
Deschutes	\$565	\$340	\$565	\$340	\$135+\$3/sp	\$135+\$3/sp	\$135+\$3/sp	\$135+\$2/sp	\$135+\$2/sp	\$135+\$1/sp
Douglas	\$200	\$110	\$200	\$110	\$110+\$2/sp	\$110+\$2/sp	\$160+\$2/sp	\$210+\$1.5/sp	\$210+\$1.5/sp	\$260+\$1/sp
Gilliam	\$120	\$72	\$120	\$72	\$72+\$2.4/sp	\$72+\$2.4/sp	\$72+\$2.4/sp	\$72+\$1.8/sp	\$72+\$1.8/sp	\$72+\$1.2/sp
Grant	\$100	\$60	\$100	\$60	\$60	\$60	\$60	\$60	\$60	\$60
Harney	\$100	\$60	\$100	\$60	\$60	\$60	\$60	\$60	\$60	\$60
Hood River	\$174	\$115	\$165	\$110	\$90+\$2.65/sp	\$90+\$2.65/sp	\$90+\$1.9/sp	\$90+\$1.9/sp	\$90+\$1.9/sp	\$90+\$1.5/sp
Jackson	\$395	\$320	\$275	\$190	\$405	\$405	\$425	\$450	\$470	\$490+\$1.8/sp
Jefferson	\$166	\$110	\$166	\$110	\$138	\$138	\$138	\$138	\$138	\$138+\$1.3/sp
Josephine	\$250	\$125	\$125	\$63	\$125+\$2/sp	\$125+\$2/sp	\$125+\$2/sp	\$125+\$1.5/sp	\$125+\$1.5/sp	\$125+\$1/sp
Klamath	\$479	\$281	\$239	\$141	\$158	\$158	\$192	\$272	\$350	350+ 4/sp
Lake	\$60.00	\$60.00	\$60.0 0	\$60.00	\$60+\$2/sp	\$60+\$2/sp	\$60+\$2/sp	\$60+\$1.5/sp	\$60+\$1.5/sp	\$60+\$1/sp
Lane	\$250	\$250	\$250	\$250	\$190+\$.45/sp	\$190+\$.45/sp	\$260+\$.45/sp	\$320+\$.35/sp	\$385+\$.35/sp	\$385+\$3.15/sp
Lincoln	\$253	\$180	\$253	\$180	74-133	\$133	\$248	\$362	\$462	\$462+2.70/unit
Linn	\$260	\$190	\$260	\$190	\$270	\$270	\$335	\$395	\$455	\$455+\$1/sp
Malheur	\$132	\$132	-	-	\$88+\$2/sp	\$88+\$2/sp	\$88+\$2/sp	\$88+\$1.5/sp	\$88+\$1.5/sp	\$88+\$1/sp
Marion	\$314	\$285	\$285	\$205	\$189	\$205	\$257	\$371	\$514	\$571
Morrow	\$110	\$65	\$110	\$65	\$65+2.2/sp	\$65+2.2/sp	\$65+2.2/sp	\$65+1.65/sp	\$65+1.65/sp	\$65+1.1/sp
Multnomah	\$560	\$200	\$390	\$205	\$380	\$380	\$530	\$540	\$550	\$560+ 1/sp
Polk	\$215	\$160	\$215	\$160	\$60+\$2/sp	\$60+\$2/sp	\$60+\$2/sp	\$160+\$1.5/sp	\$160+\$1.5/sp	\$235+\$1/sp
Sherman	\$120	\$72	\$120	\$72	\$72+\$2.4/sp	\$72+\$2.4/sp	\$72+\$2.4/sp	\$72+\$1.8/sp	\$72+\$1.8/sp	\$72+\$1.2/sp
Tillamook	\$355	\$135	\$355	\$135	\$215	\$215	\$300	\$350	\$350	\$435+\$4.50/sp
Umatilla	\$110	\$65	\$110	\$65	\$65+2.2/sp	\$65+2.2/sp	\$65+2.2/sp	\$65+1.65/sp	\$65+1.65/sp	\$65+1.1/sp
Union	\$187	\$141	\$187	\$141	\$65+2.3/sp	\$65+2.3/sp	\$65+2.3/sp	\$65+1.75/sp	\$65+1.75/sp	\$65+1.15/sp
Wallowa	\$100	\$60	\$100	\$60	\$60+\$2/sp	\$60+\$2/sp	\$60+\$2/sp	\$60+\$1.5/sp	\$60+\$1.5/sp	\$60+\$1/sp
Wasco	\$120	\$72	\$120	\$72	\$72+\$2.4/sp	\$72+\$2.4/sp	\$72+\$2.4/sp	\$72+\$1.8/sp	\$72+\$1.8/sp	\$72+\$1.2/sp
Washington	\$348	\$258	\$174	\$129	\$112-\$225	\$112-\$225	\$112-\$225	\$169-\$337	\$225-\$450	\$281-\$562+\$2/sp
Wheeler	\$158	\$105	\$158	\$105	\$132	\$132	\$132	\$132	\$132	\$132
Yamhill	\$375	\$189	\$375	\$189	\$117+2.8/sp	\$117+2.8/sp	\$117+2.8/sp	\$117+2.1/sp	\$117+2.1/sp	\$117+1.6/sp

Miscellaneous Plan Review Fees

County	B&B	Pool/Spa Plan	Pool/Spa	Plan Review
		Review &	Remodel	New Org
		Construction		Camps
Baker	\$83	***	***	*
Benton	\$203	\$270	\$270	\$338
Clackamas	\$297	\$649	\$118	\$354
Clatsop	\$100	***	***	*
Columbia	\$165	***	***	\$143
Coos	\$165	***	***	-
Crook	\$75	***	***	*
Curry	\$567	\$1,121	\$1,121	\$567
Deschutes	\$500	\$460	\$0	\$200
Douglas	\$75	***	***	*
Gilliam	\$90	***	***	*
Grant	\$85	***	***	\$50
Harney	\$85	***	***	\$50
Hood River	\$58	***	***	\$45
Jackson	*	*	*	*
Jefferson	\$139	***	***	\$331
Josephine	\$90	***	***	*
Klamath	\$134	***	***	\$158
Lake	\$75.00	***	***	\$50
Lane	\$115	***	***	\$165
Lincoln	\$309	***	***	*
Linn	\$150	***	***	-
Malheur	\$83	***	***	*
Marion	\$171	\$457	\$457	\$342
Morrow	\$80	***	***	*
Multnomah	\$125/hr	\$935-\$1175	\$190	\$125/hr
Polk	\$50	***	***	*
Sherman	\$90	***	***	*
Tillamook	\$100	***	*	\$250
Umatilla	\$80	***	***	*
Union	\$86.25	***	***	*
Wallowa	\$75	***	***	*
Wasco	\$90	***	***	*
Washington	\$486	\$1,133	\$803-\$877	\$312
Wheeler	*	***	***	*
Yamhill	\$217	\$1,188	***	-

Staffing-Environmental Health Staff FTE Counts

	Field FTE			Clerical Supp	ort FTE		EH Super	visor FTE		
County	Food	Pools/Spas	Tourist	Food	Pools/Spas	Tourist	Food	Pools/Spas	Tourist	Totals
			Facilities			Facilities			Facilities	
Baker	0	0	0	0.1	0.05	0.05	0.47	0.07	0.13	0.87
Benton	0.95	0.11	0.01	0.29	0.03	0.01	0.15	0.01	0.01	1.57
Clackamas	3.50	1.20	0.50	0.70	0.20	0.10	0.30	0.15	0.05	6.70
Clatsop	0.75	0.50	0.25	0.15	0.13	0.12	0.09	0.06	0.05	2.10
Columbia	0.75	0.05	0.05	0.25	0.00	0.00	0.05	0.00	0.00	1.15
Coos	0.50	0.50	0.50	0.30	0.30	0.30	0.30	0.30	0.30	3.30
Crook	0.20	0.08	0.06	0.15	0.08	0.06	0.15	0.03	0.03	0.84
Curry	0.63	0.08	0.29	0.15	0.02	0.08	0.22	0.02	0.11	1.60
Deschutes	2.70	0.75	0.15	0.75	0.20	0.05	0.50	0.20	0.10	5.40
Douglas	1.49	0.12	0.19	0.49	0.04	0.07	0.35	0.03	0.05	2.83
Gilliam	0.30	0.10	0.10	0.05	0.01	0.01	0.10	0.01	0.01	0.69
Grant	0.16	0.02	0.02	0.00	0.00	0.00	0.10	0.01	0.01	0.32
Harney	0.16	0.02	0.02	0.00	0.00	0.00	0.03	0.01	0.01	0.25
Hood River	0.60	0.50	0.50	0.30	0.50	0.50	0.15	0.05	0.05	3.15
Jackson	3.10	0.30	0.50	0.65	0.07	0.08	0.40	0.05	0.05	5.20
Jefferson	0.25	0.05	0.05	0.08	0.01	0.01	0.05	0.01	0.01	0.52
Josephine	1.50	1.50	1.50	1.00	1.00	1.00	1.00	1.00	1.00	10.50
Klamath	1.15	0.07	0.20	0.30	0.020	0.030	0.25	0.050	0.100	2.17
Lake	0.25	0.05	0.25	0.02	0.01	0.02	0.000	0.000	0.000	0.60
Lane	3.80	0.70	0.50	1.68	0.49	0.26	0.61	0.12	0.08	8.24
Lincoln	1.10	0.55	0.45	0.150	0.050	0.050	0.15	0.05	0.05	2.60
Linn	*	*	*	*	*	*	*	*	*	*
Malheur	0.27	0.12	0.10	0.150	0.050	0.050	0.56	0.050	0.04	1.39
Marion	5.60	0.50	0.30	0.25	0.15	0.10	0.25	0.10	0.10	7.35
Morrow	0.10	0.02	0.03	0.05	0.03	0.03	0.30	0.10	0.10	0.75
Multnomah	15.80	1.80	0.20	2.70	0.40	0.10	1.90	0.30	0.10	23.30
Polk	0.60	0.10	0.05	0.15	0.05	0.05	0.30	0.10	0.10	1.50
Sherman	0.30	0.10	0.10	0.05	0.01	0.01	0.10	0.01	0.01	0.69
Tillamook	0.70	0.05	0.05	0.10	0.05	0.05	0.40	0.05	0.05	1.50
Umatilla	0.85	0.15	0.10	0.30	0.05	0.05	0.15	0.03	0.02	1.70
Union	0.51	0.04	0.02	0.00	0.00	0.00	0.00	0.00	0.00	0.57
Wallowa	*	*	*	*	*	*	*	*	*	*
Wasco	0.70	0.20	0.20	0.30	0.05	0.05	0.24	0.03	0.03	1.80
Washington	6.47	1.28	0.14	1.08	0.31	0.04	0.94	0.07	0.01	10.34
Wheeler	0.07	0.00	0.03	0.00	0.00	0.00	0.01	0.00	0.01	0.12
Yamhill	1.10	0.10	0.10	0.37	0.08	0.06	0.17	0.04	0.05	2.06
TOTALS	56.91	11.71	7.51	13.06	4.43	3.38	10.74	3.11	2.82	113.67

Pictures provided by: <u>http://bluebook.state.or.us/default.htm</u>, Gary Halvorson, Oregon State Archives